

A Review of the Evidence for Impairment

1. Report No.	2. Government Accession No.	3. Recipient's Catalog No.
. DOT HS 809 714		
4. Title and Subtitle		5 Day and Dada
	IC DELATED DELLA VIOD	5. Report Date
ANTIHISTAMINES AND DRIVIN		May 2004
A REVIEW OF THE EVIDENCE	FOR IMPAIRMENT	6. Performing Organization Code
7. Author(s)		8. Performing Organization Report No.
Herbert Moskowitz, Ph.D. and Canda	ce Jeavons Wilkinson, Ph.D.	
9. Performing Organization Name and Address		10. Work Unit No. (TRAIS)
Herbert Moskowitz, Ph.D., Inc.		11. Contract or Grant No.
4138 Royal Crest Place, Encino, CA	91436	
12. Sponsoring Agency Name and Address'		13. Type of Report and Period Covered
U.S. Department of Transpor	rtation	Final Report
National Highway Traffic Sa	afety Administration	Period: September 2000-February 2003
400 Seventh Street, S.W	•	
Washington, D.C. 20590		14. Sponsoring Agency Code
8,2, =		
15. Supplementary Notes		<u> </u>

16. Abstract

A review of the scientific literature concerning the effects of antihistamines on driving-related skills was conducted. After reviewing all pertinent publications from 1998 and earlier, a total of 130 publications were found to meet criteria for inclusion in the data summaries. A data base was created with study results being indexed, and summarized, by specific drug, dose, dosing schedule (i.e., single versus repeated) and H1-antagonist generation as well as by behavioral area or subjective measure. For each H1-antagonist generation, five drugs were evaluated: chlorpheniramine, clemastine, diphenhydramine, hydroxyzine and tripolidine for the 1st-generation, and astemizole, cetirizine, fexofenadine, loratadine and terfenadine for the 2nd-generation. It was concluded that:

- 1. There is some slight, but ambiguous, evidence from epidemiological studies of a connection between antihistamine use and traffic collision rates. However, these studies were done primarily when use of only 1st-generation (but not 2nd- generation) antihistamines was prevalent; thus, more study is needed.
- 2. There is overwhelming evidence from the experimental literature that the 1st-generation antihistamines produce objective signs of skills performance impairment as well as subjective symptoms of sedation.
- 3. While 2nd-generation antihistamines represent a major triumph for the pharmaceutical industry in reducing potential side effects, there still remains some evidence that all antihistamines, even the 2nd- generation drugs, may cause sedation and objective skills impairment at least in some cases and for some individuals.
- 4. Within both the 1st- and 2nd-generation antihistamine groupings, there is considerable variation in objective evidence of impairment and in subjective effects such as sedation. Thus, there clearly are drugs that are to be preferred for use to avoid side effects such as sedation and driving-related performance impairment.
- 5. Methodologically, it is apparent that among the many diverse techniques for investigating driving-related impairment, some methods and behavioral domains are more sensitive to the effects of antihistamines. Future studies of antihistamines, therefore, must utilize the most methodologically-sound techniques so as to permit a better comparison between different drugs.

17. Key Word		18. Distribution Statement			
Antihistamines, Attention, Behavioral Imp	airment, Driving,	This document is available to the U.S. public through the			
1 2		National Technical Info	rmation Service		
		Springfield, Virginia 22161			
1 criormanee		Springricia, viiginia 22	101		
19. Security Classif. (of this report)	this page)	21. No. of Pages	22. Price		
Unclassified	Unclassifie	ed			

Form DOT F 1700.7 (8-72)

Reproduction of completed page authorized

TABLE OF CONTENTS

INTRODUCTION	
1.2 Limitations of Epidemiological Data	
1.3 Clinical Pharmacology & Issue of Drug Choice	
1.4 Prior Reviews of H ₁ -antagonists	
1.5 Focus of Current Review	5
2. METHOD	
Reasons for Study Exclusion (Table 1)	7
The Ten Drugs Selected for Review (Table 2) Number of Studies and Test Findings for each Skill Category and	9
Subjective Sedation: Acute and Repeated Dosing (Table 3)	10
Subjective Sedation. Acute and Nepeated Dosing (Table 3)	10
3. RESULTS	12
3.1. Overall Impairment	
3.2. Impairment by Individual Drugs as a Function of Acute Dose Level	
3.3. Acute Dose Impairment by Behavioral Categories	14
3.3.1. DRIVING AND PILOTING	
3.3.2. PSYCHOMOTOR SKILLS	
3.3.3. PERCEPTION	
3.3.4. VISUAL FUNCTIONS & CRITICAL FLICKER FUSION	_
3.3.5. COGNITIVE TASKS	
3.3.7. VIGILANCE TASKS	
3.3.8. TRACKING	
3.3.9. REACTION TIME	
3.3.10. PHYSIOLOGICAL MEASURES OF SEDATION	
4. SUMMARY AND DISCUSSION	20
5. CONCLUSIONS	24
DEFEDENCE LIOT A	
REFERENCE LIST A Articles Referenced in Report	25
Atticles herericed in heport	25
REFERENCE LIST B	
Articles Included in the Review	27
FIGURES	36
APPENDICES	57
Appendix A - Tables of Impairment Findings by Behavioral Category (Tables 4-15)	
Appendix B - Example of an Impairment Summary Sheet (YES/NO) by Behavioral Category	
Appendix C - Example of a Study Summary Sheet (n=138 studies from 130 references) Appendix D - Summary Table of Impairment Findings by Study (includes all 10 Drugs)	
ADDUNAN DE OUTHINGLY LADIE OF INDANTHENE FINDING DV OLUUY UNDAUGS AIFTO DIAUST	

LIST OF TABLES

1. Re	easons for S	Study Exclusion	7
2. Th	ne Ten Drug	s Selected for Review	. 9
3. Nu	umber of Stu	udies and Test Findings for each Skill Category and Subjective Sedation	10
4-14.	Table 4. Table 5. Table 6. Table 7. Table 8. Table 9. Table 10. Table 11. Table 12. Table 13.	of Test Results by Behavioral Category (Appendix A)	57

LIST OF FIGURES

(Appearing as a complete set at end of report, from pages 36 through 56.)

		Page
1.	Impairment Findings by Study for each Drug	37
2.	Impairment Findings as a Function of Objective/Subjective Measures and Drug Generation (Acute Doses Only)	38
3A.	Dose Response Curves for Objective Measures	39
3B.	Objective Measures: Impairment Findings by Drug and Generation	40
4A.	Dose Response Curves for Subjective Measures	41
4B.	Subjective Measures: Impairment Findings by Drug and Generation	42
5.	Summary of Impairment Results for DRIVING/PILOTING	43
6.	Summary of Impairment Results for PSYCHOMOTOR SKILLS	44
7.	Summary of Impairment Results for PERCEPTION	45
8A. 8B.	Summary of Impairment Results for VISUAL FUNCTIONS	46 47
9.	Summary of Impairment Results for COGNITIVE TASKS	48
10.	Summary of Impairment Results for DIVIDED ATTENTION	49
11.	Summary of Impairment Results for VIGILANCE TASKS	50
12A. 12B.	Summary of Impairment Results for TRACKING	51 52
13.	Summary of Impairment Results for REACTION TIME	53
14A. 14B.	Summary of Sedation Results for PHYSIOLOGICAL MEASURES	54 55
15.	Summary of Results across all Measures: OLD versus NEW Drugs	56

ANTIHISTAMINES AND DRIVING-RELATED BEHAVIOR: A REVIEW OF THE EVIDENCE FOR IMPAIRMENT BY FIRST- VERSUS SECOND-GENERATION H₁-ANTAGONISTS

Herbert Moskowitz, Ph.D. and Candace Jeavons Wilkinson, Ph.D.

1. INTRODUCTION

1.1 Statement of The Problem

The single largest contributing factor in fatal motor vehicle crashes in the United States is alcohol-induced impairment (AMA Council on Scientific Affairs, 1986). While this has been the case for many years, there also has been an increasing awareness of the traffic safety risks due to the behavioral toxicity of drugs other than alcohol. These include not only illicit drugs, such as cocaine and marijuana, but also medicinal drugs available by prescription or over the counter. In particular, the widespread use of antihistamines (i.e., histamine H₁-receptor antagonists, or H₁-antagonists for short) presents a particular focus for concern since the 1stgeneration H₁-antagonists are well recognized for often causing sedation and central nervous system (CNS) dysfunction which can jeopardize safe driving. Moreover, these drugs also have additive effects with alcohol and other CNS depressants. An awareness of such safety risks actually was known more than 50 years ago with the initial introduction of clinically-useful H₁antagonists. For example, in the same year that it received marketing approval by the Food and Drug Administration (FDA), 1946, diphenhydramine (Benadryl) was implicated as a contributing cause of a workplace accident involving impaired driving of a platform cargo truck (Slater & Francis, 1946). And more recently, a study of the association of 3,394 work-related injuries and prior usage of medication (as determined from actual pharmacy records) found a statistically significantly increased risk of injury (odds ratio = 1.5) among users of sedating antihistamines (Gilmore et al., 1996).

Currently, there are more than 60 antihistamines available for oral administration (Maibach, 1988) and many of these are freely available without prescription (i.e., over-the-counter). Commonly, antihistamines are the primary active ingredients in the myriad of cold and flu preparations. Antihistamines also are used individually as 1st-line treatment for the prevalent allergic conditions of rhinitis and chronic urticaria. Other treatment indications for these H₁-antagonists include motion sickness, vertigo associated with Meniere's disease, vascular headaches, and tremors of Parkinsonism. These drugs also are used for their antipruritic (i.e., for itching), antiemetic (i.e., for nausea), antitussive (i.e., for cough), anxiolytic (i.e., for anxiety) and sedative effects (i.e., for insomnia). Such widespread use underscores the increasing scope of the potential safety risks associated with their use by the driving population.

Notably, most states have enacted laws which prohibit driving under the influence of any drug that impairs driving (U.S. DOT, 1996); this, of course, would include sedating antihistamines that disrupt alertness, perception and performance. At the federal level, recent reports have focused on safety standards relating to the use of antihistamines both by workers in the transportation industry as well as by the driving public (cf. Office of the Assistant Secretary for Transportation Policy, Office of Environment, Energy and Safety, 1998). In brief, there have been increasing

traffic safety concerns about the possible detrimental effects of medicinal drugs including the widely used antihistamines. But what evidence is there? The answer requires an examination of the problem from several perspectives. As suggested in an early review of alcohol, drugs and traffic safety (Smiley & Brookhuis, 1987; p. 83), "epidemiological studies, laboratory tests of driving-related skills, simulator studies and on-road studies each provide a vital part of the evidence establishing the role of any given substance to traffic safety." The current review will focus on each of these perspectives, but will only provide a brief summary below of the epidemiological data and its limitations.

1.2 Limitations of Epidemiological Data

The scientific literature regarding impairment of driving-related skills performance by antihistamines consists primarily of experimental studies. These are studies where subjects or patients are administered known doses of antihistamines and then their performance is compared with that under placebo treatment or under comparable antihistamines. The emphasis on experimental studies in this report is due to the paucity of epidemiological studies and the difficulties in interpreting their results.

One of the earliest epidemiological studies of drugs and traffic safety was performed by Skegg, et al. (1979). The authors reviewed the prescription history for more than 43,000 patients over a two-year period. During that period, 57 people in the sample were injured or killed while driving either an automobile, motorcycle or bicycle. For these victims, the drugs prescribed in the preceding three months were compared with those in 1,425 control patients who were selected from the overall sample population as having the same gender, age and prescribing physician. Three of the crash-involved drivers, or 5.3% of the crash group, had been prescribed an antihistamine. Forty-three control drivers, or 3.0% of the control group, had received an antihistamine prescription. The relative risk is 1.8, but obviously this is not significant since it is based on only three injured drivers. It should be noted that in this study, tranquilizers and sedatives as a class showed a statistically significant, relative risk of 5.2.

Ray, et al. (1992) performed a similar study examining the relationship between psychoactive drugs and the risk of a motor vehicle injury crash in elderly drivers in a medicaid program. The advantage of using elderly drivers, over age 65, is that objective data were obtained from the Tennessee medicaid program regarding prescription drug use. Only drivers involved in an injury crash were included in the study, because it was believed that collisions involving only property damage are substantially under-reported and therefore would be less reliable. More than 16,000 people were in the study group which reported 495 injury crashes in a four-year period. Considerable information was available, both from the medical records and the drivers license records. The study employed a multiple regression analysis which controlled for many of these factors. The relative risk of involvement in an injury crash was 1.2 for current antihistamine use. The 95% confidence interval ranged from a relative risk of 0.6 to 2.4. Again there appears to be only a trend (i.e., statistically insignificant effect) to suggest that the use of antihistamines actually results in an increased crash rate. As noted, this study examined an elderly population. Whether or not an interaction exists between the effects of antihistamine use and age, however, has not been determined.

In a 1992 study by Terhune, et al., blood samples were collected from 1,882 fatally injured drivers from seven states during fourteen months in1990 and 1991. The prevalence of antihistamines in body fluid samples from these drivers was 0.6%. In order to determine the significance of the presence of antihistamines, since no comparable control group was available, the authors used a culpability/responsibility analysis which relied on expert raters

utilizing police reports of the crash to assign responsibility. Only six drivers had antihistamine present and the responsibility rate was not explicitly stated by the authors, except to indicate that it was not significant.

A 1993 study by Crouch, et al., of 168 fatally injured truck drivers failed to uncover any drivers with an antihistamine present. In contrast, in a study by Warren, et al. (1981) of 768 fatally injured drivers from Ontario, Canada in 1978 to 1979, nine drivers were found to be using antihistamines. A culpability rate analysis indicated a 1.5 culpability rate.

It should be noted that there is considerable difficulty inherent in the attempts to use culpability analysis to compensate for the difficulty of obtaining adequate control groups. Shinar, et al. (1983) compared traffic crash reports by the police with those generated by a university-based investigational team, for example, and found that the police reports frequently omitted important information especially with regard to human factors. In addition, Waller (1982) criticized epidemiological studies of drug effects in driving which relied on culpability/ responsibility analysis because they failed to control for important determinants of driving crash rates such as time and place of collision and characteristics of the drivers. Waller compared studies using culpability analysis with studies utilizing the data of the Grand Rapids alcohol study (Borkenstein, et al., 1964). The Grand Rapids study provided information regarding covariates from both the crash-involved and control groups. This enabled researchers examining the Grand Rapids findings to extract the specific effect of alcohol on crash probability from the influence of variables such as age, gender, drinking practices, etc., which all contribute to an overall crash probability.

It would appear that epidemiological studies involving known populations with verifiable drug use are more likely to produce secure information than epidemiological studies that begin with drivers injured or killed on the road. These latter types of epidemiological studies have no comparable control groups even were we to rush to the scene of crashes, such as was done in the Grand Rapids study. While the Grand Rapids study was able to obtain breath alcohol samples from both crash and control drivers, efforts to obtain blood or urine samples from drivers have been notably unsuccessful. Moreover, even if we had blood samples from both groups, crash and control drivers, interpreting the behavioral implications of plasma drug levels is extremely difficult, as others have already elucidated in detail (e.g., Chesher, 1985).

We typically know the most about drugs detected in fatally injured drivers. However, we also know from studies on alcohol that the probability of being involved in a fatal crash is highly dependent on the blood alcohol concentration (BAC). It is not merely the probability of being involved in a crash that increases with BAC level; but given that you are involved in a crash, there is an additional interacting factor that the probability of death increases with BAC. There is nothing about the studies on antihistamines, however, that would suggest that the magnitude of behavioral effects are comparable with those associated with moderate to higher BAC levels. Thus, the lower magnitude of impairment by the antihistamines would be unlikely to show up in studies of fatal crashes unless the numbers were huge.

We conclude that the epidemiological evidence obtained from studies where 1st-generation antihistamines were commonly used suggests a trend toward some impairment, but not of great magnitude compared with the increased risks associated with alcohol. In summary, given the limitations of epidemiological studies, we believe that experimental studies provide the fundamental method for investigating the direct relationship between a given medication dose and driving efficiency in actual practice. That is, our evaluation of the effects of antihistamines on driving must rest primarily on experimental laboratory studies where we have known dose levels, placebo controls and established experimental response measures. As a background for evaluating such experimental studies of the effects of antihistamines on driving-related performance, a brief description of the clinical pharmacology of the H₁-antagonists is presented next.

1.3 Clinical Pharmacology & Issue of Drug Choice

Although the exact mechanisms of action for the histamine H_1 -receptor antagonists remain unknown, the role of histamine as a neurotransmitter is now firmly established. Histaminergic pathways are widespread in the CNS and appear to be related to mechanisms that support alertness and vigilance during the wakeful state and the balance between wakefulness and slow-wave activity during sleep (Nicholson et al. 1985). Histamine, an endogenous substance first recognized in 1927, has strong vasodepressant and smooth muscle stimulant actions (Garrison, 1990). Considerable research since then has elucidated histamine's roles in mediating the immediate allergic response [via H_1 -receptors], regulating gastric acid secretion [via H_2 -receptors] and possibly functioning as a neurotransmitter [via H_3 -receptors] (White, 1990). The focus of the current review is limited to the H_1 -receptor antagonists.

The H₁-antagonists bind to peripheral and central H₁-receptors and thereby block or, more accurately, compete with histamine's effects. That is, the effectiveness of the H₁-antagonist medications is related to the relative concentrations of histamine and its antagonist at the receptor site: an adequately high and frequent enough dosage of the drug is required in order to maintain sufficient concentrations to compete with histamine. An effective dose, however, often is associated with deleterious side effects which include, at least for the classical or 1st-generation drugs, sedation and anticholinergic effects such as dry mouth, nose or throat. The sedative side effects of the 1st-generation H₁-antagonists are due to their affinity for central H₁-receptors and their liposolubility which enables them to cross the blood-brain barrier. The anticholinergic and other adverse side effects arise from the 1st-generation H₁-antagonists' affinity for muscarinic anticholinergic, "-adrenergic, and serotonin receptors.

Newer, 2nd-generation H₁-antagonists have been developed in the past decade. Their availability provides allergy patients the choice of new drugs which have little or no side effects such as the sedation and psychomotor impairment often found with the 1st-generation drugs. The 2nd-generation drugs penetrate poorly into the CNS and so are *relatively* non-sedating, in contrast to the 1st-generation drugs which readily penetrate the blood-brain barrier. Also, the newer drugs have little or no affinity for muscarinic cholinergic, "-adrenergic, and serotonin receptors. This is in contrast to the 1st-generation drugs which do possess such activity. These factors may contribute to the relative lack of adverse CNS or peripheral effects by the 2nd-generation drugs (Simons, 1994). Of note, in the 2nd-generation drugs, there appears to some difference in potential side effects associated with the piperidine class (e.g., astemizole, fexofenadine, loratadine, and terfenadine) versus the piperazine class (e.g., cetirizine).

In sum, the pharmacodynamics and side effects profiles of the 2nd-generation H₁-antagonists suggest that these newer drugs offer a safety advantage particularly for patients who drive, pilot

aircraft or operate machinery and must avoid the sedation and impaired performance which are commonly found with the 1st-generation drugs. Prior reviews of the experimental studies which have examined the effects of H₁-antagonists on performance measures from laboratory tests, driving simulators and on-road driving generally have concluded that the 2nd-generation drugs do pose little or no risk to safe driving. The major prior reviews of those findings are summarized below.

1.4 Prior Reviews of H₁-antagonists

Starmer (1985) provided the earliest review of the evidence concerning antihistamines and traffic safety. He concluded that experimental studies found sedation, impaired performance skills and additive effects with alcohol and other CNS-depressant drugs to be prominent within the heterogenous group of 1st-generation H₁-antagonists. He noted, however, that these drugs were seldom identified as causative factors in traffic crashes, possibly due to inadequate reporting. Finally, the several newer, or 2nd-generation H₁-antagonists available for study at that time all appeared to have little CNS effect and so presented less risk of impaired driving.

More recent reviews have included those by Rombaut & Hindmarch (1994), Hindmarch (1995), and Adelsberg (1997). The most comprehensive evaluation, however, is provided by Simons (1994) who reviewed the comparative safety of the 1st- and 2nd-generation H₁-antagonists in terms of CNS function as well as for cardiovascular adverse effects (specifically seen with some of the newer drugs). Simons, as other reviewers, concluded that the 2nd-generation H₁-antagonists are *relatively* devoid of sedation and CNS impairment, and so they clearly do provide a better "benefit-risk ratio" than do the 1st-generation drugs. Nonetheless, most reviewers also noted that the findings for cetirizine, a 2nd-generation drug, were rather mixed, with some reports of sedation and performance impairment on laboratory tasks as well as on actual driving. The prior reviews also emphasized the difficulty in evaluating the safety profiles of a given drug since the doses, tasks and measures across the studies varied widely.

1.5 Focus of Current Review

Over five years have passed since the most comprehensive review of antihistamines' effects was published (Simons, 1994). Thus, the present review was undertaken to provide a current status of the experimental evidence for impairment of driving-related skills by 1st- versus 2nd-generation H₁-antagonists. Importantly, many more studies of the 2nd-generation drugs have been published during this time. Hopefully, these newer studies have employed refined methods and more sensitive measures to detect drug-induced sedation and impairment. Also of note, Simons' (1994) review included approximately 50 controlled studies which compared drugs from the two generations in a single design. However, there are many more studies of the H₁-antagonists if one also considers experiments which only examined drugs from one generation or the other. For example, the 1st-generation H₁-antagonists often are included as a positive control drug in studies of various drugs other than the antihistamines. Also, some study designs test only a single drug, from the 1st- or 2nd-generation, against a placebo control.

The purpose of the current review is to summarize and evaluate the results of experimental studies measuring the effects of 1st- and/or 2nd -generation H₁-antagonists on behavioral and cognitive performance skills relevant for driving. Measures of subjective sedation also are evaluated but only if they were part of a study primarily investigating behavioral or cognitive effects. That is, this review did not include clinical trials which were limited only to reported

adverse effects or subjective ratings. Alcohol's effects on driving-related performance have been studied extensively and can be used as benchmark to evaluate the traffic safety profile of medicinal drugs. Thus, for consistency and comparison, the current review organized the performance measures generally within the same behavioral categories as employed in the first author's prior reviews on alcohol's driving-related effects (Moskowitz & Robinson, 1988; Moskowitz and Fiorentino, 2000). Finally, studies investigating acute and chronic doses were considered for this review, whereas studies of drug-alcohol (and drug-drug) interactions were not included since such studies were more limited in number.

2. METHOD

Computer-assisted searches of bibliographical data bases were conducted to identify scientific publications for the initial review. Specifically, MEDLINE and related search engines were used to identify well-designed human studies investigating the behavioral, cognitive and sedative effects of antihistamines. Search terms included: antihistamines, H1-antagonists, psychomotor performance, driving, performance impairment, and cognitive effects. Publications through the end of 1998 were included; no particular date limit was set regarding earlier publications, although it should be noted that MEDLINE typically does not include publications prior to 1966. This primary computer-assisted search was supplemented by review of the references cited in the retrieved publications as well as consideration of reports of pertinent studies known to the authors. Therefore, in addition to published journal articles, some abstracts, proceedings, and reports of conference presentations also were included. Although an extensive literature search was conducted, the results cannot be viewed as exhaustive.

The titles (or abstracts) of the identified references were evaluated for initial inclusion according to the following criteria: the article (or detailed abstract) was available in English, the study tested healthy human subjects (or allergy patients), measures included driving-related performance tasks, antihistamines were administered in an experimental setting, a placebo control treatment was included, and statistical tests compared the treatment(s) to placebo. All publications appearing to meet these initial criteria were indexed as the master reference set and copies of the articles were sought for intensive review. This master set included 386 references selected from more than 500 titles/abstracts reviewed in the initial focused search. Of the 386 references identified, 256 were excluded from the intensive review and analysis for the following reasons, as shown in Table 1 below:

EX#	TABLE 1. REASONS FOR STUDY EXCLUSION:	no.	%
1	NOT in English; OR English summary lacks sufficient detail to review	14	5.5
2	NOT adult subjects; OR not healthy volunteers or allergy patients; Excluded other clinical patients (e.g., abstinent alcoholics, depressed patients)	10	3.9
3	NO driving-related tasks used in the experiment; (but coded subjective sedation only from studies which tested at least one behavioral/cognitive measure)	42	16.4
4	NO key drugs included (per top 5 for each H1-antagonist generation; see lists)	67	26.2
5	Inadequate methodology (need at least Placebo; best if +Control also included) OR statistical tests only used baseline change, not comparison with Placebo	10	3.9
6	NOT an experiment; e.g., Review paper with no new experiments reported; or Review of pharmacology or clinical effects, epidemiology, or case report, etc.	80	31.2
7	Prior published data; (Note: included earliest publication unless later paper provided a more detailed report of the findings)	17	6.6
8	Unable to obtain copy of article for detailed review	13	5.1
9	Copy obtained, but article had insufficient detail to allow review of criteria	3	1.2
	TOTAL:	256	100%

The remaining 130 publications which met all inclusion criteria were then subjected to intensive review and the findings were coded and entered into the data base for summary and analysis. The complete citations for this final set of 130 publications appear as REFERENCE LIST B at the end of this report. Originally, 132 articles were deemed appropriate for the intensive review and so they are indexed in the data base (and in all appended Tables and listings) as Reference

Numbers 1-132 in alphabetical order by first author. Subsequently, four of these articles were excluded from the review set (Ref# 10, 52, 72, and 118) and two additional publications (published in late 1998) were identified and added to the data base. However, to avoid major recoding and reorganization of the data base, the two added articles simply were indexed as Reference #133 (Comer et al., 1998) and #134 (Scavone et al., 1998). As such, they appear at the end of the data base and reference list, rather than in alphabetical order.

A complete listing of the individual studies, with impairment findings grouped according to the behavioral skill categories (discussed in detail below), is presented in Appendix A. In addition, for each task category, an overall summary table of "Skills performance impairment as a function of antihistamine (Drug/Dose), task category and dosing (Acute/Repeated)" was generated to present the counts of YES and NO for significant impairment. An example of such a "YES/NO Counts" table is presented in Appendix B. The tables in Appendix A and B also summarize the findings by drug generation as a class.

Details of the data base coding system can be found in an example of one of the individual Study Summary Sheets which were generated for all 130 articles (see Appendix C for an example). In brief, each article was reviewed and the information for the Citation, Method, and Results of each reported study was entered in the data base. Of note, seven publications reported more than one experiment; in these cases, the data base includes the single Citation, but separate Methods and Results sections for each of the studies which are indexed by the single Reference number plus a letter; (e.g., Reference #18 reports two separate studies: these are indexed as Reference #18A and #18B). The 130 publications reflect a total of 138 separate studies; these are included in the data base for this review.

The results from each study were coded, at the level of drug dose and task measure, for evidence of significant impairment, i.e., YES or NO. With few exceptions, "significant" means that the study reported a statistical test of the given drug's dose versus placebo at p < 0.05.

Nearly 40 different antihistamines were represented in the master data set of publications which were identified in the initial, focused literature search. In many cases, only a few studies (and sometimes only one study) examined a given drug, and many of the drugs are (were) only available in Europe. Consequently, in order to ensure an adequate sample of studies for this review, and to be relevant to the medications available to the U.S. population of drivers, we decided to focus only on the five most widely prescribed and/or studied drugs from each generation. These 10 drugs are described in detail in Table 2, as shown on the next page.

A table which lists all of the studies in this review, presented with the YES/NO codes across all 10 drugs, is presented in Appendix D. This listing provides a concise overview of the specific drugs examined in a given study. Of note, the majority of studies focused on only one of the 10 drugs. Only 12 studies involved a comparison of two different 2nd-generation drugs, and only a single study (Simons, 1996) examined a group of 2nd-generation drugs in comparison to placebo and to a 1st-generation antihistamine as the positive control (e.g, diphenhydramine).

TABLE 2. THE TEN DRUGS SELECTED FOR REVIEW

N4

N5

loratadine

terfenadine

First-	generation H1-rece	eptor antagor	nists			
Code	generic name:	Trade name:	Drug CLASS	Indicated DOSE	<u>Tmax</u>	Steady State
D1	chlorpheniramine	Chlor-Trimeton	Alkylamines	4 mg tid, qid	2-6 hr	T1/2: 20-24hi
D2	clemastine	Tavist	Ethanolamines	1.34 bid - 2.68 tid	2-4 hr	
D3	diphenhydramine	Benadryl	Ethanolamines	25-50 mg tid,qid	2-4 hr	T1/2: 8 hr
D4	hydroxyzine	Atarax	Piperazines	25 mg tid, qid	2-3 hr	T1/2: 29 hr
D5	tripolidine	Actidil	Alkylamines	2.5 mg tid, qid	~ 2 hr	T1/2: ~2 hr
		grized shamical a		or 10 mg SR	ouetein	ad ralassa
Note: -	There are six generally reco antihistamines: Alkylamine Phenothiazines, Piperazine	es, Ethanolamines, s, and Piperidines.	lasses of Ethylenediamines	SR = :	sustain = Half-l	ed release ife
Note:	There are six generally reco antihistamines: Alkylamine Phenothiazines, Piperazine	es, Ethanolamines, s, and Piperidines.	lasses of Ethylenediamines	SR = :		
Note: Seco	There are six generally reco antihistamines: Alkylamine Phenothiazines, Piperazine and-generation H1-r	es, Ethanolamines, s, and Piperidines.	lasses of Ethylenediamines	SR = : S, T1/2 =	= Half-l	ife
Note: Seco	There are six generally reco antihistamines: Alkylamine Phenothiazines, Piperazine and-generation H1-r generic name:	eceptor antagerade name:	lasses of Ethylenediamines gonists: Drug CLASS	SR = 1 T1/2 =	= Half-l	Steady State 6-9 days
Note: -	There are six generally reconstitution and interest and provided the constitution of t	eceptor antagentum of the second of the seco	lasses of Ethylenediamines gonists: Drug CLASS Piperidines	SR = 1 T1/2 =	Tmax 1 hr	Steady State

Note: loratadine was derived from azatadine; cetirizine is the carboxylated metabolite of hydroxyzine; fexofenadine is the hydrochloride salt of terfenadine's active metabolite.

Claritin

Seldane

Each drug was indexed in the data base and in all generated figures and listings by a drug code number: D1-D5 and N1-N5, respectively, reflect the five drugs in the 1st-, and 2nd-, generations. Only one study of fexofenadine's effects on driving-related behavior has been published to date (i.e., through the end of 1998 in this review). Its inclusion in this review, however, is warranted by its current status as one of the most widely prescribed antihistamines and the fact that its chemical structure is identical to terfenadine's active metabolite, except that fexofenadine is the hydrochloride salt. Terfenadine was taken off the market in early 1998 after increased reports of cardiovascular adverse effects. Nonetheless, as the parent drug to fexofenadine, the many studies of terfenadine are included in this review for their continued relevance for understanding the drug mechanism and impairment effects of the 2nd generation drugs. In addition, astemizole recently was removed from the market due to safety concerns.

1-1.5

hr

10 mg qd

60 mg bid

Piperidines

Piperidines

5 days

2.5 hr | 2-3 days

In addition to the drug coding, the results for each study were entered in the data base according to the planned analysis of the **ten behavioral skill categories**, as shown in Table 3 below. In addition, as noted earlier, **subjective measures of sedation** were analyzed if the study also had tested at least one behavioral or cognitive measure.

Table 3. NUMBER OF STUDIES AND TEST FINDINGS FOR EACH SKILL CATEGORY AND SUBJECTIVE SEDATION: ACUTE (A) AND REPEATED (R) DOSING

SC SKILL CATEGORY		Examples of Measures Tested		Number of STUDIES		Number of Findings	
#		(with specific sub codes shown)		R	Α	R	
1	DRIVING & PILOTING	1R: on road, 1C: closed course, 1S: simulator	17	14	55	28	
2	PSYCHOMOTOR	2B: body sway, balance, hand steadiness, 2D: dexterity, 2T: finger tapping; 2: all others	35	9	70	17	
3	PERCEPTION	time perception, visual search tasks	14	7	26	13	
4	VISUAL FUNCTIONS	4: visual functions, 4C: critical flicker fusion	34	10	83	16	
5	COGNITIVE TASKS	5D: digit symbol substitution test, 5M: memory tasks, 5T: trail-making, 5: all other cognitive tasks	63	20	201	61	
6	DIVIDED ATTENTION	typically visual search performed with tracking task	28	8	52	14	
7	VIGILANCE	sustained attention; lengthy monotonous tasks		12	46	24	
8	TRACKING	8Cr: critical or adaptive tracking, 8: pursuit, compensatory, or unspecified tracking tasks		10	80	23	
9	REACTION TIME	9S: simple RT, 9C: complex RT	50	20	98	44	
10	PHYSIOLOGICAL	10: EEG, ERP, 10M: Multiple Sleep Latency Test	23	14	56	33	
99	Subjective Sedation	Visual analogue scales, Stanford Sleepiness Scale	85	29	171	50	
(fron	n n = 135 studies of Acut	e and/or Repeated Doses) TOTALS:	113	47	938	323	

Note: **A = ACUTE Doses; R = REPEATED Doses**; (excluded 3 studies with only Residual effects). Many studies tested more than one skill category, measure, drug, and dose level and schedule.

It should be noted that the terms "**test**" or "**finding**" are used interchangeably in this report to describe the **unit of data analysis** for this comprehensive review of 138 studies. A given study, for example, may have evaluated several drugs and doses, both acute and repeated dosing schedules, and included multiple behavioral measures and subjective measures. The resultant total number of specific "tests" or "findings" from that single study, therefore, would be the product of multiplying all the levels for each factor studied. Thus, as shown in the table above, there is a total of 1,261 test findings; obviously this number is much greater than the total number of studies included in the review. Also, the number of findings for repeated dosing was rather limited (n=323) compared to the greater number for acute dosing (n=938).

The decision for classifying the many performance measures into 10 behavioral categories is admittedly somewhat arbitrary. Prior reviewers also have noted the difficulties inherent in this process of assigning a given task to a specific category (e.g., Adelsberg, 1997; Rombaut & Hindmarch, 1994), but most concur with the general areas of actual driving, simulated driving, various psychomotor skills, sensorimotor tasks, cognitive effects, and subjective measures of sedation. In order to evaluate more precisely the drug effects on the wide variety of measures, we also included sub codes in an effort to restrict the variability of findings within a given area. Specific task names and the individual response measures can be found in the detailed tables which list the impairment results by study (see Appendix A).

3. RESULTS

There is considerable complexity in the task of evaluating 10 drugs for evidence of subjective sedation and objective impairment of a variety of performance measures grouped into 10 specific behavioral categories. Moreover, each drug has been studied across multiple dose levels as well as for acute versus chronic dosing schedules. Therefore, the results of this review are organized into the following major sections below: Overall impairment, Impairment by individual drugs, and Impairment by behavioral categories and subjective sedation.

3.1. Overall Impairment

3.1.1. Impairment Findings by Study for each Drug (Figure 1 and Appendix D)

Of the 135 studies which examined acute or repeated dosing (or both) of any of the 10 key drugs, 120 tested 1st generation drugs and 87 tested 2nd generation drugs. (Since many studies evaluated several drugs, often from both generations, the numbers overlap. Also, the three studies which only evaluated residual effects are excluded from the data summaries.) As can be seen in Figure 1, the most frequently studied drugs for the 1st and 2nd generations, respectively, were diphenhydramine (49 of 120 studies, or 41%) and terfenadine (37 of 87 studies, or 43%). As noted earlier, only a single study of fexofenadine had been published as of the 12/98 cutoff date (i.e. for the published articles of the studies) for this review. Thus, those findings must be viewed cautiously until additional studies are reported to determine if those findings generalize or not to other samples of subjects and measures.

First, we considered the category of <u>studies</u>, (as distinguished from the number of behavioral task *measures* of which typically there are several per study), which tested *either acute or chronic doses* and found *any evidence* of statistically significant impairment (relative to a placebo control treatment) of *either objective or subjective measures*. We found that 88% (106 of 120) of the studies of the 1st generation drugs found impairment as compared to 22% (19 of 87) of the studies of the 2nd generation drugs. And as expected, for each of the five drugs within each generation, more studies found impairment than not for the 1st generation drugs, whereas the majority of the studies of the 2nd generation drugs found no significant impairment. Nonetheless, there is considerable variability for the findings of significant impairment within each drug generation. Specifically, the significant findings range from 69% (11 of 16 studies of clemastine) to 95% (18 of 19 studies of chlorpheniramine) for the 1st generation drugs, and from 9% (1 of 11 studies of astemizole) to 35% (7 of 20 studies of cetirizine) for the 2nd generation drugs. This excludes, of course, the single study of fexofenadine which did find some evidence of impairment. Given this wide variability, a more focused analysis is needed.

3.1.2. Impairment Findings as a function of Objective/Subjective Measures,
Drug Generation, and Dosing Schedule (Acute versus Repeated) (Figure 2)

Since the overall impairment findings by study obviously reflect considerable variation in terms of objective versus subjective measures as well as acute versus repeated dosing, the next step was to summarize the findings as a function of these key factors. Moreover, instead of

evaluating impairment at the study level, all subsequent analyses focused on the findings for the individual and specific "behavioral task measures" which, as described earlier, present a finer level of analysis for this comparative review of 1st versus 2nd generation antihistamines. That is, for a given study, the individual test findings reflect the outcome of the statistical significance test for impairment for a given drug, at a given dose and dosing schedule, and for a specific measure within one of the 10 behavioral categories or for subjective sedation.

Considering first the *acute dose findings* (Figure 2), the 1st generation drugs as a group were found more often than not to be impairing in both objective and subjective measures. The 2nd generation drugs, in contrast, showed substantially fewer findings of impairment for either objective or subjective measures.

Relative to the acute effects, the *repeated dose findings* for both drug generations generally show less impairment, at least for the objective measures, as might be expected given that tolerance may develop with chronic dosing. For the subjective measures, however, the 1st generation drugs still have more findings of significant sedation than not even after repeated dosing. In contrast, none of the findings for the 2nd generation drugs indicate any significant sedation after repeated doses. Again, there is wide variability in these studies and so no firm conclusions can be drawn from this review. For example, the repeated dose studies range from investigations of two doses in a single day to multiple doses over several weeks. An additional limitation, as noted earlier, is the fact that far fewer studies (and test findings) are available in this review for the effects of repeated dosing. *Therefore, no figure is included here for the limited number of repeated dose findings and the remainder of the results section will focus only on the acute dose findings.*

3.2. Impairment by Individual Drugs as a function of Acute Dose Level

As noted earlier, details of the impairment findings as a function of drug generation, individual drugs, as well as specific dose can be found in Appendix B (e.g., number of NO versus YES impairment findings as well as %YES; presented for each category as well as for summaries).

3.2.1 Dose Response Curves for Objective Measures (Figure 3A)

Looking at the overall findings for all objective measures grouped together, the acute dose findings for each drug separately show the clearest dose response effects for all of the 1st generation drugs except perhaps chlorpheniramine. And, while the 2nd generation drugs typically show few findings of any significant impairment, a dose-response still is apparent. That is, when impairment was reported, usually a higher dose was being tested.

3.2.2 Objective Measures by Individual Drugs and by Generation (Figure 3B)

For the 2nd-generation drugs, all 45 findings for astemizole, with doses ranging from 10 to 40 mg, showed no significant impairment. In contrast, cetirizine was reported to cause significant impairment of objective measures in 18% of the cases (14 of 80 findings), whereas the other 2nd generation drugs had fewer reports of impairment (4 of 53 findings or 8% for loratadine, and 5 of 126 findings or 4% for terfenadine). As expected, the 1st generation drugs more often showed significant impairment: 61% (70 of 114 findings) for tripolidine and 53% (112 of 211 findings) for diphenhydramine, the two drugs used most frequently as positive control treatments in many of the studies.

3.2.3 Dose Response Curves for Subjective Measures (Figure 4A, Table 4 in Appendix A)

The subjective measures reveal even stronger dose response curves, particularly for the typically sedating 1st generation drugs. For example, significant sedation was reported increasingly more often when higher doses of diphenhydramine were tested: 57% for 25 mg, 71% for 50 mg, 85% for 75 or 100 mg, and 100% for >100mg. In contrast, the 2nd generation drugs were strikingly devoid of any significant findings of subjective sedation, that is, with the exception of cetirizine. Specifically, at all doses tested, cetirizine was reported to show some evidence of significant sedation: 33% (1 of 3 findings) for 5 mg, 14% (2 of14 findings) for the indicated dose of 10 mg, and 17% (1 of 6 findings) for the highest dose tested, 20 mg.

3.2.4 Subjective Measures of Sedation by Individual Drugs and by Generation (Figure 4B)

Looking at the subjective measures of sedation by drug generation, the older H₁-antagonists had significant findings for 67% of the cases (62 of 92 findings) in contrast to only 5% (4 of 79 findings) for the newer drugs. As noted, cetirizine was the only 2nd-generation drug showing significant sedation (17%, 4 of 23 of the findings), whereas each of the five 1st-generation drugs produced significant sedation in over 50% of the times tested. Specifically, significant impairment was reported in 55% (6 of 11) of the test findings for clemastine, 64% (18 of 28 findings) for tripolidine, 67% (8 of 12 findings) for chlorpheniramine, 72% (26 of 36 findings) for diphenhydramine, and 80% (4 of 5 findings) for hydroxyzine.

3.3. Acute Dose Impairment by Behavioral Categories

This next section presents the impairment results of the reviewed studies as a function of the 10 behavioral categories of driving-related performance measures. As noted earlier, only the acute dose findings are presented since there were relatively few repeated dose studies.

3.3.1. **DRIVING AND PILOTING** (Figure 5, Table 5 in Appendix A)

There were 55 testing findings produced by the 17 studies which examined the effects of at least one of the key drugs on driving behaviors. Note that this category includes measures of actual driving on the road, or in a closed course, as well as a variety of measures from many different types of driving simulators and some piloting tasks. With such a wide range of different tasks and measures, it is not surprising that some of the tasks are not sensitive and so, for the 1st generation drugs as a class, only 48% (11 of 23) of the findings showed significant impairment. This compares to significant impairment reported in 13% (4 of 32) of the findings for the 2nd generation drugs.

Notably, when considering only the specific subset of *on-road driving* measures, the number of significant findings of impairment by the 1st generation drugs is much more pronounced, with 89% (8 of 9 findings) showing significant on-road driving impairment, versus only 10% (2 of 20 findings) for the 2nd generation drugs. Also, looking at the findings for the individual drugs, it is clear that all of the 1st generation drugs studied consistently show the on-road driving impairment. In contrast, the only 2nd generation drugs showing significant impairment of on-road driving skills were cetirizine (1 of 2 findings) and terfenadine (1 of 11 findings). The findings for these two drugs mirror those for the complete group of driving measures. That is, significant impairment of any type of driving-related behavior was found in 29% (2 of 7 tests) of the findings for cetirizine and in 13% (2 of 16 test findings) for terfenadine. The other two 2nd generation drugs studied showed no impairment; (astemizole was not studied).

3.3.2. **PSYCHOMOTOR SKILLS** (Figure 6, Table 6 in Appendix A)

A total of 35 studies evaluated the impairing effects of antihistamines on psychomotor skills and yielded 70 test findings. For the 1st generation drugs, 44% (22 of 50) of the findings showed significant impairment whereas none of the 20 findings for the 2nd generation drugs demonstrated significant impairment. (However, only astemizole, cetirizine and terfenadine were studied). Again, there is considerable variability in the type of psychomotor skills and specific task demands evaluated in these studies. Thus, this behavioral category does not appear particularly sensitive to detecting impairment. Of note, analysis of the specific subcategories revealed that tasks measuring balance (e.g., body sway, hand steadiness) seemed most sensitive to impairment by the 1st generation drugs (10 of 15 findings, or 67% versus none of the 4 tests for the 2nd generation drugs). In contrast, tasks requiring dexterity (e.g., picking up beads and other fine-motor tasks) were notably insensitive: none of the findings (4 each) for either the 1st generation or the 2nd generation drugs showed significant performance deficits. In addition, finger tapping tests were found to show significant impairment for 50% (8 of 16) of the findings for 1st generation drugs versus none of the 3 tests for the 2nd generation drugs.

3.3.3. **PERCEPTION**(Figure 7, Table 7 in Appendix A)

This category reflects varied tasks of perception (e.g., visual discrimination, time estimation) including singular visual search tasks (i.e., those *not* performed in the context of divided attention). No clear conclusions can be made for this category, however, since the available data from this review are quite limited: 14 studies produced a total of 26 test findings. For the 1st generation drugs, 35% (6 of 17) of the findings for the 1st generation drugs evidenced significant impairment of perceptual tasks whereas no impairment was reported in any of the 9 tests for the 2nd generation drugs (which only included astemizole, cetirizine and terfenadine). Looking at the figures for the individual 1st generation drugs, however, it appears that diphenhydramine was more often impairing than not (56% or 5 of 9 test findings) for perceptual tasks.

3.3.4. VISUAL FUNCTIONS & CRITICAL FLICKER FUSION (Figures 8A & 8B, Table 8)

Measures of visual functions included saccadic eye movements, smooth pursuit, dynamic visual acuity, visual field, pupillary diameter and extraocular muscle control. Such measures were examined in 16 studies, producing 31 test findings regarding impairment. Significant impairment was found in 10 of the 15 tests (67%) for the 1st generation drugs versus only 1 of the 16 tests (6%) for the 2nd generation drugs. It should be pointed out, however, that the single finding of significant impairment for the 2nd generation drugs involved dynamic visual acuity and loratadine 40 mg, a dose which is much higher than the recommended 10 mg dose. It also should be noted that the most often studied 1st generation drug for this visual function category was tripolidine 10 mg which was found to cause significant impairment in 89% (8 of 9) of the tests. Since all of these test findings came from the same group of investigators, however, one cannot tease apart the effect of tripolidine versus the inherent greater sensitivity (i.e., via decreased variability) afforded by using a single, standardized measure, namely dynamic visual acuity, and by the same group of investigators.

Some investigators have classified critical flicker fusion (CFF) as a measure of information processing while others consider it to reflect a more basic visual perception task. In this review, the CFF task simply was analyzed separately as a subset of the visual functions category. A total of 29 studies examined CFF, producing 52 test findings. Significantly impaired CFF was found in 52% (15 of 29) of the test finding for the 1st generation drugs. In contrast, the 2nd generation drugs were only found to impair CFF in one of the 23 times tested (4%); this single finding involved terfenadine 60 mg. As was the case with visual functions, the significant impairment by 1st generation drugs was most apparent in the studies of tripolidine (100% of the 10 tests). Again, the consistency of these findings may be due partly to the fact that they largely came from the same investigators who were using a more homogenous set of standardized CFF measures and methods.

3.3.5. COGNITIVE TASKS (Figure 9, Table 9 in Appendix A)

The category of cognitive tasks includes tasks of complex psychomotor skills (e.g., card sorting), memory (auditory and visual), trail-making tests and a variety of tasks requiring problem solving (arithmetic, numerical and logical reasoning) and cognitive flexibility (Stroop color/word task). As such, this category of cognitive tasks, like psychomotor skills, reflects a wide range of tasks and measures with the result of increased variability and concomitant decreased sensitivity to detecting impairment. Of the 63 studies which examined cognitive tasks, a total of 201 test findings evaluated impairment. For the 1st generation drugs, only 37% (46 of 126) of the test findings showed statistically significant impairment as compared to only 3% (2 of 75 tests) for the 2nd generation drugs. Moreover, the two cases of impairment for the 2nd generation drugs involved higher than recommended doses, cetirizine 20 mg and loratadine 40 mg, and both tested digit symbol substitution skills.

Given the large number of test findings and the wide variety of tasks represented, specific subsets of cognitive tasks also were analyzed. Results showed that digit symbol substitution tests were found to be impaired by 1st generation drugs in 38% (17 of 45) of the test findings versus only 7% (2 of 28 findings) for the 2nd generation drugs. Memory tasks were impaired in 39% (13 of 33) of the tests of 1st generation drugs whereas no significant memory impairment was found in any of the 13 tests for the 2nd generation drugs. Trail-making tasks appeared to provide the most sensitive measures in this category, albeit with rather limited data available in this review, with 50% (5 of 10) of the findings for the 1st generation drugs showing significant impairment versus none of the 5 tests for the 2nd generation drugs.

3.3.6. **DIVIDED ATTENTION** (Figure 10, Table 10 in Appendix A)

Divided attention tasks were examined in 28 studies, producing 52 test findings concerning impairment. Typically, the divided-attention task consisted of the concurrent performance of a tracking and visual search task. In other cases, some investigators employed other types of dual tasks such as simultaneous tracking and continuous memory tasks. As expected, given the complex demands of most divided-attention tasks, this behavioral category was found to be relatively sensitive for detecting significant impairment. The 1st generation drugs were found to impair divided-attention skills in 69% (20 of 29) of the findings versus 13% (3 of 23 test findings) for the 2nd generation drugs. The most frequently studied 1st generation drug, diphenhydramine, was found to impair divided-attention tasks in 77% (13 of 17) of test findings. For the 2nd generation drugs, one finding of significant impairment was found for each of the following drugs: cetirizine (from a total of 6 tests), loratadine (of 8 tests) and terfenadine (of 8 tests); all of these significant findings occurred at the recommended doses. Interestingly, two cases of an apparent performance-enhancing effect (i.e., performance was significantly better after the active drug relative to placebo) also were reported for loratadine 10 mg (Kay et al., 1997) and terfenadine 60 mg (Moskowitz & Burns, 1988). This suggests there may be a possible arousing or stimulating effect of these specific 2nd-generation drugs.

3.3.7. **VIGILANCE TASKS** (Figure 11, Table 11 in Appendix A)

Vigilance was evaluated in 25 studies, producing a total of 46 test findings. As clearly shown in the figures, both for each drug as well as for the overall findings by drug generation, nearly all of the 1st generation drugs consistently were found to cause significant impairment of the measures of sustained attention. In marked contrast, not one of the 2nd generation drugs showed any evidence of impairment. By generation, the older drugs were found to impair vigilance 86% of the times tested (25 of 29 findings) whereas all 17 tests for the new drugs found no evidence of any significant impairment. Such findings attest to the sensitivity of vigilance tasks to detect CNS sedation.

Moreover, an interesting finding concerning vigilance comes from an earlier study in our laboratory (Moskowitz & Burns, 1988). In brief, that study found an apparent alerting or stimulating effect evidenced in the terfenadine 60 mg treatment condition which showed *better* vigilance performance (i.e., faster response times) relative to the placebo control. As noted earlier, fexofenadine has a chemical structure nearly identical to that of terfenadine's active metabolite. The single study of fexofenadine (Vermeeren & O'Hanlon, 1998; Ref#122) also examined vigilance but found neither impairment nor improved performance. The authors of that study suggested that such findings indicate that fexofenadine does not act pharmacologically like classic stimulants since typically the "latter enhance signal detection performance in vigilance tests." Of note, as discussed for some of the other behavioral categories, there are a number of findings in this review of other apparently alerting or stimulating effects reported for terfenadine. Since the safety implications of this issue need to be evaluated in more depth, additional studies of the 2nd-generation drugs are eagerly awaited. This is particularly important for fexofenadine, since it is only beginning to be studied and terfenadine is no longer on the market.

3.3.8. TRACKING (Figures 12A & 12B, Table 12 in Appendix A)

A total of 80 test findings was produced by the 39 studies which evaluated tracking performance. This behavioral category included measures of different types of tracking tasks, including pursuit, compensatory, critical and adaptive tracking. Significant impairment was reported for 69% (33 of 48 tests) versus 19% (6 of 32 tests), respectively, of the findings for the 1st and 2nd generation drugs. As seen in Figure 12A, for the individual drugs, all five of the 1st generation drugs demonstrated significant impairment for nearly all test findings reviewed. In contrast, for the five 2nd-generation drugs tested, only cetirizine and fexofenadine were found to impair tracking. Specifically, two of the three findings for cetirizine, and both of the two findings for fexofenadine, showed significantly impaired tracking performance.

Focusing next on the subset of 26 studies which evaluated *either critical or adaptive tracking* (Figure 12B), the 52 test findings for this specific subcategory revealed significant impairment for over 90% (28 of 31) of the findings for the 1st generation drugs, in contrast to 19% (4 of 21 findings) for the 2nd generation drugs. Moreover, two of the three findings of no impairment for the older drugs actually showed trends (p <0.08). Therefore, if a less stringent criterion for statistical significance is allowed, the findings of impairment by the 1st generation drugs increase to 97% (30 of 31 findings). Clearly, consistent with what prior investigators and reviewers have reported, the current review's findings confirm that critical and adaptive tracking tasks appear to provide sensitive measures of driving-related performance.

3.3.9. **REACTION TIME** (Figure 13, Table 13 in Appendix A)

This category included simple and complex reaction time tasks, as well as some that were not easily classified into either category since the published task descriptions often were quite limited if not lacking. Overall, there were 50 studies which included reaction time tasks, producing 98 test findings for this behavioral category. For the 1st generation drugs, 48% (29 of 61) of the test findings were found to show significant slowing of reaction time; this compares to 11% (4 of 37 findings) for the 2nd generation drugs. As seen in Figure 13 for the individual drugs, diphenhydramine and tripolidine, respectively, had the most notable impairing effects (54% or 13 of 24 findings, and 50% or 6 of 12 findings), whereas cetirizine was the only 2nd generation drug showing significant impairment (40%, 4 of 10 findings).

Looking at the subcategories, the simple reaction time tasks appeared to be somewhat more sensitive to detecting impairment than were the complex (or choice) reaction time tasks, at least for the 1st generation drugs. Specifically, 42% (11 of 26) of the findings showed significant slowing of choice reaction time versus 60% (15 of 25 test findings) for simple reaction time. Perhaps the relative insensitivity of complex (or choice) reaction time tasks is due to the greater variation in the specific measures employed across studies. In contrast, there may be less variability in the measures of simple reaction time. However, for the 2nd generation drugs, no distinction was seen for the findings of significant slowing of simple reaction time (11% or 1 of 9 findings) versus complex reaction time (12% or 3 of 26 findings).

3.3.10. PHYSIOLOGICAL MEASURES OF SEDATION (Figures 14A & 14B, Table 14)

Physiological measures of sedation included spectral analysis of electroencephalograph (EEG) waves, evoked response potentials (ERP's such as P300, etc.), as well as the highly standardized Multiple Sleep Latency Test (MSLT) which utilizes EEG frequencies to detect the onset of sleep. A total of 23 studies evaluated one or more of these various objective measures

of sedation, producing 56 test findings. Significant objective sedation was reported for 79% (22 of 28) of the findings for the 1st generation drugs versus 14% (4 of 28 findings) for the 2nd generation drugs. As clearly evident in Figure 14A, all five of the older drugs showed significant sedation in most cases and three of the four new drugs also showed some sedation (there were no data for this category from the single fexofenadine study).

If we next focus only on the subset of the MSLT measures, as shown in Figure 14B, the results are quite striking. Now 100% of the 9 test findings for the 1st generation drugs shows significant sedation as compared to only 9% (1 of 11) of the findings for the 2nd generation. While admittedly small numbers of test findings are available, it is interesting that the single finding of significant objective sedation found for the new drugs is due to cetirizine which, consistent with the findings from many of the other behavioral categories in this review, seems to stand out in the group of otherwise *relatively* "non-sedating" new drugs.

4. SUMMARY AND DISCUSSION

4.1. Impairment as a function of Behavioral Tasks (Figure 15)

An overall summary of the acute dose impairment results, as a function of H1-antagonist generation and behavioral category (or subjective sedation), is presented in Figure 15. As clearly shown, the most sensitive objective measures for detecting sedation and impairment appear to be: the Multiple Sleep Latency Test, critical or adaptive tracking, vigilance, divided attention and some driving measures. On the other hand, the categories of cognitive tasks, perception and psychomotor skills all seem to lack sensitivity overall. This may be due, at least partly, to the greater variability across types of the tasks and measures employed in the studies reviewed. Finally, the subjective measures of sedation appear to be relatively sensitive, at least for the 1st-generation drugs.

Also apparent in Figure 15, and as expected, the 1st-generation drugs generally were found to impair and sedate substantially more often than did the 2nd-generation drugs. However, it is important to emphasize that some findings of statistically significant impairment also were reported for the 2nd-generation drugs, specifically for subjective sedation as well as for all of the behavioral categories except psychomotor skills, perceptual tasks, and vigilance. The greater heterogenity of measures employed across studies for these tasks may partially explain the lack of any significant findings at least for the first two categories. In contrast, however, despite the use of a considerably more homogenous group of vigilance measures across studies, the overall results still showed no significant impairment of vigilance by the 2nd-generation drugs. This is an important finding, given that histaminergic pathways are widespread in the CNS and appear to be related to mechanisms that support alertness and vigilance during the wakeful state (Nicholson et al. 1985). Thus, the newer, 2nd-generation histamine-antagonist drugs which claim to be "non-sedating" actually may reflect a true pharmacological advance at least in terms of eliminating any disruption of vigilance.

On the other hand, the repeated reports of apparent arousal or stimulating effects noted with terfenadine and some of the other 2nd-generation drugs suggest that additional study is needed. Although the newer H1-antagonists appear to be relatively devoid of impairing effects, the findings of faster response times and apparent performance enhancement clearly warrant closer scrutiny. What are the specific pharmacodynamic actions for such effects? And what, if any, are the driving safety implications? Only carefully designed studies, using sensitive and validated measures, can address this issue by examining if such increased arousal is associated, or not, with any concomitant disruption of the ability to continue to focus on the primary driving task. Or, is such increased arousal indicative of influences on physiological systems that are not primarily CNS?

4.2. Comparison with Impairment Findings for Alcohol

As noted earlier, alcohol's effects often are used as a benchmark for evaluating the degree of impairment by medicinal drugs. Therefore, a comparison of the results of this review with those from the first author's recent review of the effects of low to moderate BAC's on driving (Moskowitz & Fiorentino, 2000) is in order. Although neither of the current reviews specifically examined the magnitude of impairment associated with alcohol or the H1-antagonists, the

relative sensitivity of the various behavioral categories was summarized in each review. In brief, there are several areas of consistency, as well as discrepancy, across the findings from these two reviews. First, both reviews found support for the sensitivity of the following behavioral categories for detecting driving-related performance impairment: Multiple Sleep Latency Test (i.e., measure of wakefulness or arousal), tracking, vigilance and divided attention. Second, critical flicker fusion and simple reaction time were found to be insensitive measures for detecting alcohol's impairing effects, at least for low to moderate doses. In contrast, these two measures did appear to be relatively sensitive to the impairing effects of the 1st-generation antagonists. This suggests that different behavioral mechanisms may be involved. Thus, experimental studies of the effects of a given drug class must include specific measures related to that drug's actions, and not simply rely on the standard test batteries employed for assessing alcohol's effects.

Finally, in addition to examining impairment as a function of the behavioral tasks, as described above, there also are a number of issues which were not addressed in the current review since relevant studies were limited in availability. These issues are summarized briefly below:

4.3. Repeated Dosing And Tolerance Effects

There was a rather limited number of studies in this review which examined repeated doses. Moreover, they ranged from studies of two doses in one day to three or four doses per day over the course of two weeks. Thus, the wide variability of dosing schedules, as well as the limited number of repeated dose studies available for review, do not permit a systematic evaluation of the effects of repeated doses. Nonetheless, this is a very important issue since most individuals needing a medication do not simply take a single dose of a drug. Partial tolerance to sedation and impairment have been reported after repeated doses of the 1st-generation antihistamines in some studies (e.g., Bye et al., 1977; Walsh et al., 1994) but not in others (e.g., Alford et al., 1989; Brookhuis et al., 1993; Goetz et al., 1989). And evidence both for impairment (e.g., Volkerts et al., 1992) as well as for improved performance (e.g., Vermeeren & O'Hanlon, 1998) have been reported after chronic daily dosing with some of the 2nd-generation antihistamines, apparently due to drug accumulation. In the future, more studies will need to examine more systematically the effects of repeated doses of antihistamines.

4.4. Timing of Acute Doses Tested

Most studies tested for impairment or sedation within the window of expected peak drug effects, typically at two to three hours post-dose. Some studies utilized repeated test batteries over a five to eight hour period. However, in certain cases the lack of significant findings appeared due to testing either too early, or too late, to capture the peak drug effects. For example, two of the significant findings of impairment by cetirizine only occurred on specific measures and at much later times in the testing session, namely between 6 and 8 hours post-dose (Gengo et al., 1990; Walsh et al., 1992). Such effects clearly would be missed if the testing had only included a more limited number of measures or only earlier post-dose times as many of the other studies had done. Thus, future studies must assess the effects of antihistamines at the optimal post-dose times and employ a comprehensive, standardized test battery of the most sensitive and valid measures of sedation and driving-related impairment.

4.5. Specific Populations Tested

The typical subject population used in the majority of the studies reviewed was healthy volunteers, usually young to middle-aged men. Such a sample is appropriate as an initial step in a research program. However, more systematic research studies are needed to explore further the effects of antihistamines on other populations, including women, the elderly, and symptomatic versus asymptomatic allergy patients. In the latter case, studies are needed to evaluate whether the underlying allergy symptoms might actually contribute to impaired performance and, if so, if an antihistamine might improve performance (cf. Burns et al., 1994).

The effect of gender also may influence the test findings in terms of an inherent confound, namely women being relatively more susceptible to a given drug dose, due to their smaller body size. Indeed, of the very few significant findings of impairment by terfenadine, one was reported in a study which only tested women, and found that only the highest dose, 240 mg, caused driving-related impairment (e.g., Bhatti & Hindmarch, 1989).

Driving is a complex task requiring the integration of visual, psychomotor and cognitive skills. Age, and the various medical conditions and medications that often accompany aging, may compromise many of the skills needed to operate a motor vehicle safely. Elderly drivers are known to have a greater crash fatality risk (i.e., more fatalities when in a crash). A recent study of 3,238 drivers aged 65 and older specifically found that cognitive test performance remained significantly associated with crash risk even after controlling for driver age, race and measures of driving exposure (Stutts et al., 1998). Such findings support the validity of the various driving-related cognitive measures employed in the studies reviewed. However, there were relatively few studies which examined the effects of antihistamines on older subjects. Clearly, this area demands further study.

4.6. Clinical Efficacy Versus Side Effect Profile

Finally, another issue needing further study concerns the design of comprehensive and well-controlled studies which compare several antihistamines, with each drug tested at its indicated therapeutic dose, for clinical efficacy (i.e., using wheal and flare tests, the standard skin reaction measures of peripheral allergic effects), subjective sedation, and behavioral toxicity, all within the same study. In the current review, there is only one example of the use of such an exemplary design. It is the study by Simons et al. (1996; Ref#114) which evaluated the effects of five 2nd-generation H1-antagonists (astemizole, cetirizine, loratadine, terfenadine, ketotifen) in comparison to placebo and to the 1st-generation drug, diphenhydramine, as the positive control. The results showed that:

- 1) compared to placebo, the 1st-generation drug caused both significant subjective sedation and objective impairment;
- 2) the 2nd-generation drugs were *relatively* devoid of significant sedation or impairment, with the exception of cetirizine which caused significant sedation; and
- 3) even the 2nd-generation drugs showed some evidence of sedation or impairment relative to placebo, although the magnitude of the effects generally were not statistically significant.

It should be noted that the Simons et al. (1996) study is limited by its use of only a single objective measure of impairment, namely the evoked response potential. The results of that single study are notable, however, in that they closely mirror the findings of this current review of the findings across many studies. Thus, despite the limitations noted of the studies in this review, the overall findings do appear to be representative of the effects of the antihistamines.

5. CONCLUSIONS

- 5.1. There is some slight, but ambiguous, evidence from epidemiological studies of a connection between antihistamine use and traffic collision rates. Of note, these epidemiological studies were done primarily when the use of 1st-generation (but not 2nd-generation) antihistamines was prevalent.
- 5.2 There is overwhelming evidence from the experimental literature that the 1st-generation antihistamines produce objective signs of skills performance impairment as well as subjective symptoms of sedation.
- 5.3 The 2nd-generation antihistamines show low incidence of objective skills performance impairment and in the majority of cases no evidence of subjective sedation.
- 5.4 While 2nd-generation antihistamines represent a major triumph for the pharmaceutical industry in reducing potential side effects, there still remains some evidence that all antihistamines, even the 2nd- generation drugs, can have objective skills impairment consequences at least in some cases.
- 5.5 Within both the 1st- and 2nd-generation antihistamine groupings, there is considerable variation in objective evidence of impairment. Additionally, for the 1st-generation antihistamines, there is considerable variation in subjective effects, such as sedation. Within each generation of antihistamines, there clearly are drugs that are to be preferred for use to avoid side effects.
- 5.6. It would appear that proper selection of a 2nd-generation antihistamine would produce little skills performance impairment and only a small effect on traffic collisions.
- 5.7. Methodologically, it is apparent that among the many diverse techniques for investigating driving-related impairment, some methods and behavioral domains are more sensitive to the effects of antihistamines. Obviously, reports of the rate of impairment can be manipulated by a failure to use sensitive measures or test at appropriate post-dose times. In future studies of antihistamines, therefore, it would be hoped that more utilization will be made of the most methodologically-sound techniques so as to permit a better comparison between different drugs.

REFERENCE LIST A Supplemental Articles Referenced in Report

(NOTE: These are supplemental references of the articles cited in the report but not included in the set of reviewed studies; the latter are found in Reference List B)

- Adelsberg BR. Sedation and performance issues in the treatment of allergic conditions. *Arch Intern Med*, 1997;157:494-500.
- Borkenstein RF, Crowther RF, Shumate RP, Ziel WB, Zylman R. *The role of the drinking driver in traffic accidents*. Bloomington, Indiana: Indiana University, Department of Police Administration, 1964.
- Chesher GB. Alcohol and other drugs in road crashes: What does pharmacokinetics have to do with it? *Alcohol, Drugs and Driving*, 1985;1:1-20.
- Cimbura G, Warren RA, Bennett RC, Lucas DM, Simpson HM. *Drugs detected in fatally injured drivers and pedestrians in the province of Ontario.* Ottawa: Traffic Injury Research Foundation of Canada, 1980.
- Crouch DJ, Birky MM, Gust SW, Rollins DE, Walsh JM, Moulden JV, Quinlan KE, Beckel RW. The prevalence of drugs and alcohol in fatally injured truck drivers. *J Forensic Sciences*, 1993; 38:1342-1353.
- Council on Scientific Affairs, American Medical Association. Alcohol and the driver. *JAMA*, 1986;255:522-527.
- Fireman P. Treatment of allergic rhinitis: effect on occupation productivity and work force costs. *Allergy and Asthma Proc*, 1997;18:63-67.
- Garrison JC. Histamine, bradykinin, 5-hydroxytrptamine, and their antagonists. In Gilman et al. (Eds) *Goodman and Gillman's the pharmacological basis of therapeutics, 8th ed.* New York: Pergamon Press, 1990; pp. 575-599.
- Gilmore TM, Alexander BH, Mueller BA, Rivara FP. Occupational injuries and medication use. *Am J Ind Med*, 1996;30:234-239.
- Hindmarch I. Psychometric aspects of antihistamines. Allergy, 1995;50:48-54.
- Maibach HI. The relative safety and effectiveness of antihistamines. CUTIS, 1988;42:2-4.
- Moskowitz H, Fiorentino D. A review of the scientific literature regarding the effects of alcohol on drivingrelated behavior at blood alcohol concentrations of 80 mg/dl and lower. (Report HS-809-028). Washington, DC: U.S. Department of Transportation, National Highway Traffic Safety Administration, 2000.
- Moskowitz H, Robinson CD. Effects of low doses of alcohol on driving-related skills: A review of the evidence. (Report No. DOT HS 807 280). Washington, DC: National Highway Traffic Safety Administration, SRA Technologies, Inc., 1988.

- Ray WA, Fought RL, Decker MD. Psychoactive drugs and the risk of injurious motor vehicle crashes in elderly drivers. *Am J Epidemiol*, 1992;136:873-883.
- Rombaut NEI, Hindmarch I. Psychometric aspects of antihistamines: a review. *Human Psychopharmacology*, 1994;9:157-169.
- Shinar D, Treat JR, McDonald ST. The validity of police reported accident data. *Accident Analysis and Prevention*, 1983;15:175-191.
- Simons FER. H1-receptor antagonists: comparative tolerability and safety. *Drug Safety*, 1994;10:350-380.
- Skegg DCG, Richards SM, Doll R. (1979). Minor tranquilizers and road accidents. *Br Med J*, 1979;1:917-919.
- Slater BJ, Francis N. Benadryl, a contributing cause of an accident. *J Am Med Assoc*, 1946;132:212-213.
- Smiley A, Brookhuis KA. Alcohol, drugs and traffic safety (Chapter 5). In *Road Users and Traffic Safety*. Netherlands: Van Gorcum and Company, 1987; pp.83-104.
- Starmer G. Antihistamines and highway safety. Accid Anal & Prev, 1985;17:311-317.
- Stutts JC, Stewart JR, Martell C. Cognitive test performance and crash risk in an older driver population. Accid Anal and Prev, 1998;30:337-346.
- Terhune KW, Ippolito DL, Hendricks DL, Michalovic JG, Bogema SC, Santinga P, Blomberg R, Preusser Df. *The Incidence and Role of Drugs in Fatally Injured Drivers.* Washington, DC: Accident Research Group, U.S. Department of Transportation, 1992.
- U.S. Department of Transportation Digest of State Alcohol-Highway Safety Related Legislation. 14th ed. Washington, DC: US Department of Transportation (DOT);1996. [As cited in Garbus SB, et al. Considerations in pharmaceutical conversion: focus on antihistamines. Am J Man Care, 1997;3:617-630.]
- Waller JA. Response to "An evaluation of crash culpability to assess alcohol and drug impairment effects." Paper presented at the 26th Annual Proceedings for the American Association for Automotive Medicine, October 4-6, 1982; Ottawa, Ontario, Canada.
- Warren R, Simpson H, Hilchie J, Cimbura G, Lucas D, Bennett R. Drugs detected in fatally injured drivers in the province of Ontario. In: Goldberg L (ed). *Alcohol, drugs and traffic safety. Vol. 1.* Stockholm: Almqvist and Wiksell, 1981:203-217.
- White MV. The role of histamine in allergic diseases. J Allergy Clin Immunol, 1990;86: 599-605.

REFERENCE LIST B Articles Included in the Review of Studies

REF#

- 1. Alford C, Bhatti JZ, Rombaut NEI, Curran S, Hindmarch I. A comparison of antihistamines using EEG and questionnaire-based assessments. *Med Sci Res*, 1989; 17: 421-423.
- 2. .Aso T, et al. Effect of terfenadine, a novel antihistamine, on actual driving performance. *Ann Allergy*, 1989; 62: 250 (Abstract).
- 3. Bateman DN, Chapman PH, Rawlins MD. Lack of effect of astemizole on ethanol dynamics or kinetics. *Eur J Clin Pharmacol*, 1983; 25: 567-568.
- 4. Berlinger WG, Goldberg MJ, Spector R, Chiang C, Ghoneim MM. Diphenhydramine: kinetics and psychomotor effects in elderly women. *Clin Pharmacol Ther*, 1982; 32: 387-391.
- 5. Betts T, Markman D, Debenham S, Mortiboy D, McKevitt T. Effects of two antihistamine drugs on actual driving performance. *Br Med J*, 1984; 288: 281-282.
- 6. Betts T, Kenwood C, Dalby G, Hull B, Wild J. A comparison of the effects of two "non-sedating" antihistamines (terfenadine and cetirizine) on tests of CNS function including driving. *J Psychopharmacol*, 1989; 3/4: 101P (Abstract).
- 7. Bhatti JZ, Hindmarch I. The effects of terfenadine with and without alcohol on an aspect of car driving performance. *Clin Exp Allergy*, 1989; 19: 609-611.
- 8. Biehl B. Effects of azatadine maleate on subjective appraisal and psychomotor functions relevant to driving performance. *Curr Med Res Opin*, 1979; 6: 62-69.
- 9. Blom MW, Bartel PR, Sommers DK, Van der Meyden CH, Becker PJ. The comparison of the effects of multi and single doses of buspirone, chlordiazepoxide and hydroxyzine on psychomotor function and EEG. *Fundam Clin Pharmacol*, 1992; 6: 5-9.
- 10. Bonifazi F, Provinciali L, Antonicelli L, Bilo MB, Pucci S, et al. Comparative study of terfenadine and cetirizine in hay fever: assessment of efficacy and central nervous system effects. *J Investig Allergol Clin Immunol*, 1995; 5: 40-46.
- 11. Borbely AA, Youmbi-Balderer G. Effect of diphenhydramine on subjective sleep parameters and on motor activity during bedtime. *Int J Clin Pharmacol Ther Toxicol*, 1988; 26: 392-396.
- 12. Bradley C.M, Nicholson AN. Effects of a mu-opioid receptor agonist (codeine phosphate) on visuo-motor coordination and dynamic visual acuity in man. *Br J Clin Pharmacol*, 1986; 22: 507-512.
- 13. Bradley CM, et al. Studies on performance with aspirin and paracetamol and with the centrally acting analgesics meptazinol and pentazocine. *Eur J Clin Pharmacol*, 1987; 32:135-139.
- 14. Bradley CM, Nicholson AN. Studies on the central effects of the H1-antagonist, loratadine. *Eur J Clin Pharmacol*, 1987; 32: 419-421.

- 15. Brookhuis KA, de Vries G, de Waard D. Acute and subchronic effects of the H1-histamine receptor antagonist ebastine in 10, 20, and 30 mg dose, and triprolidine 10mg on car driving performance. *Br J Clin Pharmacol*, 1993; 36: 67-70.
- 16. Burns M. A laboratory study of antihistamine and muscle relaxant effects on driving-related skills, with and without alcohol. *Alc Drug Traffic Safety T89*, 1990; T89: 470-474.
- 17. Burns M, Moskowitz H. Effects of diphenhydramine and alcohol on skills performance. *Eur J Clin Pharmacol*, 1980; 17: 259-266.
- 18. Burns M, Moskowitz H. Antihistamine effects on performance: comparison of diphenhydramine and terfenadine. *Alc Drug Traffic Safety T92*, 1993; T92(Band 3): 585-590.
- 19. Burns M, Shanaman JE, Shellenberger CH. A laboratory study of patients with chronic allergic rhinitis: Antihistamine effects on skilled performance. *J Allergy Clin Immunol*, 1994; 93: 716-724.
- Burns M, Wilkinson CJ, Korn S, Raskin S, Owens SC. A double-blind, multiple-dose, crossover, placebo-controlled study to investigate the effects of cyclobenzaprine, diphenhydramine and amitriptyline on driving-related psychomotor skills in elderly volunteers. *Final Report* for Merck (ME-125), 1998.
- 21. Bye C, Dewsbury D, Peck AW. Effects on the human central nervous system of two isomers of ephedrine and triprolidine, and their interaction. *Br J Clin Pharmacol*, 1974; 1: 71-78.
- 22. Bye CE, Claridge R, Peck AW, Plowman F. Evidence for tolerance to the central nervous effects of the histamine antagonist, tripolidine, in man. *Eur J Clin Pharmacol*, 1977; 12: 181-186.
- 23. Caldwell J. Assessing the impact of stressors on performance: observations on levels of analyses. *Biol Psychol*, 1995; 40: 197-208.
- 24. Carruthers SG, Shoeman DW, Hignite CE, Azarnoff DL. Correlation between plasma diphenhydramine level and sedative and antihistamine effects. *Clin Pharmacol Ther*, 1978; 23: 375-382.
- 25. Chapman PH, Rawlins MD. A randomized single-blind study of astemizole and chlorpheniramine in normal volunteers. *Br J Clin Pharmacol [BPS Proceedings]*, 1982; 13: 593P.
- 26. Clarke CH, Nicholson AN. Performance studies with antihistamines. *Br J Clin Pharmacol*, 1978; 6: 31-35.
- 27. Cohen AF, Posner J, Ashby L, Smith R, Peck AW. A comparison of methods for assessing the sedative effects of diphenhydramine on skills related to car driving. *Eur J Clin Pharmacol*, 1984; 27: 477-482.
- 28. Cohen AF, Hamilton M, Philipson R, Peck AW. The acute effects of acrivastine (BW825C), a new antihistamine, compared with triprolidine on measures of central nervous system performance and subjective effects. *Clin Pharmacol Ther*, 1985; 38: 381-386.
- 29. Cohen AF, Hamilton MJ, Peck AW. The effects of acrivastine (BW825C), diphenhydramine and terfenadine in combination with alcohol on human CNS performance. *Eur J Clin Pharmacol*, 1987; 32: 279-288.

- 30. Curran HV, Pooviboonsuk P, Dalton JA, Lader MH. Differentiating the effects of centrally acting drugs on arousal and memory: An event-related potential study of scopolamine, lorazepam, and diphenhydramine. *Psychopharmacol*, 1998; 135: 27-36.
- 31. Day ES, Jones S, Stewart-Jones S. Clemastine on hand-eye coordination and visual function. *J Clin Pharmacol*, 1972; 12: 240 [Letter].
- 32. De Gier JJ, Kuypens L, Nelemans FA. The effects of astemizole on actual car driving and psychomotor performance. *Drugs and Driving*, 1986; Book: 271-278.
- 33. De Roeck, Cluydts R, Herman P. Effects of antihistamines on daytime alertness. *J Allergy Clin Immunol*, 1990; 85: 179 [Abstract].
- 34. Dhorranintra B, Limsuvan S, Bunnag C. Effect of astemizole on psychomotor performance in healthy Thais. *Drug Development Res*, 1986; 7: 285-290.
- 35. Dhorranintra B, Sriprasong T, Limsuvan S, Klyprayong S. A study of CNS-side effects of mequitazine, an H1-specific antihistamine in healthy Thai volunteers. *Asian Pac J Allergy Immunol*, 1990; 8: 39-44.
- 36. Doms M, Vanhulle G, Baelde Y, Coulie P, Dupont P, Rihoux JP. Lack of potentiation by cetirizine of alcohol-induced psychomotor disturbances. *Eur J Clin Pharmacol*, 1988; 34:619-623.
- 37. Englisch W, Rehn D, Schaffler K, Wauschkuhn CH. Effects of dimethindene maleate on psychomotor performance in the oculodynamic test compared with placebo and loratadine. Arzneimittelforschung/Drug Res, 1996; 46: 887-890.
- 38. Fine BJ, Kobrick JL, Lieberman HR, Marlowe B, Riley RH, et al. Effects of caffeine or diphenhydramine on visual vigilance. *Psychopharmacology*, 1994; 114: 223-238.
- 39. Fink M, Irwin P. CNS effects of the antihistamines diphenhydramine and terfenadine. Pharmakopsychiat, 1979; 12: 35-44.
- 40. Franks HM, Hensley VR, Hensley WJ, Starmer GA, Teo RKC. The interaction between ethanol and antihistamines: 1. dexchlorpheniramine. *Med J Aust*, 1978; 1: 449-452.
- 41. Franks HM, Hensley VR, Hensley WJ, Starmer GA, Teo RKC. The interaction between ethanol and antihistamines: 2. clemastine. *Med J Aust*, 1979; 1: 185-186.
- 42. Gaillard AWK, Gruisen A, de Jong R. The influence of antihistamines on human performance. *Eur J Clin Pharmacol*, 1988; 35: 249-253.
- 43. Gengo FM, Dabronzo J, Yurchak A, Love S, Miller JK. The relative antihistaminic and psychomotor effects of hydroxyzine and cetirizine. *Clin Pharmacol Ther*, 1987; 42: 265-272.
- 44. Gengo FM, Gabos C, Mechtler L. Quantitative effects of cetirizine and diphenhydramine on mental performance measured using an automobile driving simulator. *Ann Allergy*, 1990; 64: 520-526.
- 45. Goetz DW, Jacobson JM, Murnane JE, Reid MJ, Repperger DW, et al. Prolongation of simple and choice reaction times in a double-blind comparison of twice-daily hydroxyzine versus terfenadine. *J Allergy Clin Immunol*, 1989; 84: 316-322.
- 46. Goetz DW, Jacobson JM, Apaliski SJ, Repperger DW, Martin ME. Objective antihistamine side effects are mitigated by evening dosing of hydroxyzine. *Ann Allergy*, 1991; 67: 448-454.

- 47. Goldstein L, Murphree HB, Pfeiffer CC. Comparative study of EEG effects of antihistamines on normal volunteers. *J Clin Pharmacol*, 1968; 8: 42-53.
- 48. Hamilton H, Bush M, Bye C, Peck AW. A comparison of triprolidine and cyclizine on histamine (H1) antagonism, subjective effects and performance tests in man. *Br J Clin Pharmacol*, 1982: 13: 441-444.
- 49. Hindmarch I. The effects of the sub-chronic administration of an antihistamine, clemastine, on tests of car driving ability and psychomotor performance. *Curr Med Res Opin*, 1976; 4: 197-206.
- 50. Hindmarch I, Parrott AC. A repeated dose comparison of the side effects of five antihistamines on objective assessments of psychomotor performance, CNS arousal and subjective appraisals of sleep and early morning behaviour. *Arzneimittelforschung/Drug Res*, 1978; 28: 483-486.
- 51. Hindmarch I, Easton JC. A placebo-controlled assessment of mequitazine and astemizole in tests of psychomotor ability. *Int J Clin Pharmacol Res*, 1986; 6: 457-464.
- 52. Hindmarch I, et al. Psychomotor effects of astemizole and chlorpheniramine, alone and in combination with alcohol. *Int Clin Psychopharmacol*, 1987; 2: 117-119.
- 53. Hopes H, Meuret GH, Ungethüm W, Leopold G, Wiemann H. Placebo controlled comparison of acute effects of ebastine and clemastine on performance and EEG. *Eur J Clin Pharmacol*, 1992; 42: 55-59.
- 54. Hughes FW, Forney RB. Comparative effect of three antihistaminics and ethanol on mental and motor performance. *Clin Pharmacol Ther*, 1964; 5: 414-421.
- 55. Irving A, Jones W. Methods for testing impairment of driving due to drugs. *Eur J Clin Pharmacol*, 1992; 43: 61-66.
- 56. Katz IR, Sands LP, Bilker W, DiFilippo S, Boyce A, et al. Identification of medications that cause cognitive impairment in older people: the case of oxybutynin chloride. *J Am Geriatr Soc*, 1998; 46: 8-13.
- 57. Kay GG, Berman B, Mockoviak SH, Morris CE, Reeves D, et al. Initial and steady-state effects of diphenhydramine and loratadine on sedation, cognition, mood, and psychomotor performance. *Arch Intern Med*, 1997; 157: 2350-2356.
- 58. Kerr JS, Dunmore C, Hindmarch I. The psychomotor and cognitive effects of a new antihistamine, mizolastine, compared to terfenadine, triprolidine and placebo in healthy volunteers. *Eur J Clin Pharmacol*, 1994; 47: 331-335.
- 59. Khosla PP, Saha N, Koul A, Chakrabarti A, Sankaranarayanan A, et al. Effects of ranitidine alone and in combination with chlorpheniramine on histamine-induced wheal and flare and psychomotor performance. *Indian J Physiol Pharmacol*, 1993; 37: 132-134.

- 60. Kohl RL, Homick JL, Cintron N, Calkins DS. Lack of effects of astemizole on vestibular ocular reflex, motion sickness, and cognitive performance in man. *Aviat Space Environ Med*, 1987; 58: 1171-1174.
- 61. Kulshrestha VK, Gupta PP, Turner P, Wadsworth J. Some clinical pharmacological studies with terfenadine, a new antihistamine drug. *Br J Clin Pharmacol*, 1978; 6: 25-29.
- 62. Ledin T, Odkvist LM, Moller C. Effects of loratadine on postural control. *Acta Otolaryngol* (*Stockh*), 1995; 520 (Suppl): 310-312.
- 63. Lee A, Lader M, Kitler ME. The psychopharmacological effects of single doses of prolonged release formulations of dimethindene and chlorpheniramine in human volunteers. Human Psychopharmacol, 1988; 3: 111-117.
- 64. Levander S, Hagermark O, Stahle M. Peripheral antihistamine and central sedative effects of three H1-receptor antagonists. *Eur J Clin Pharmacol*, 1985; 28: 523-529.
- 65. Levander S, Stahle-Backdahl M, Hagermark O. Peripheral antihistamine and central sedative effects of single and continuous oral doses of cetirizine and hydroxyzine. *Eur J Clin Pharmacol*, 1991; 41: 435-439.
- 66. Lines C, Traub M, Raskin S, Mant T, Reines S. Lack of sedative and cognitive effects of diphenhydramine and cyclobenzaprine in elderly volunteers. *J Psychopharmacol*, 1997; 11:325-329.
- 67. Linnoila M. Effects of antihistamines, chlormezanone and alcohol on psychomotor skills related to driving. *Eur J Clin Pharmacol*, 1973; 5: 247-254.
- 68. Mattila MJ, Mattila M, Konno K. Acute and subacute actions on human performance and interactions with diazepam of temelastine (SK&F93944) and diphenhydramine. *Eur J Clin Pharmacol*, 1986; 31: 291-298.
- 69. Meador KJ, Loring DW, Thompson EE, Thompson WO. Differential cognitive effects of terfenadine and chlorpheniramine. *J Allergy Clin Immunol*, 1989; 84: 322-325.
- 70. Mohs RC, Tinklenberg JR, Roth WT, Kopell BS. Methamphetamine and diphenhydramine effects on the rate of cognitive processing. *Psychopharmacol*, 1978; 59:13-19.
- 71. Moser L, Hüther KJ, Koch-Weser J, Lundt PV. Effects of terfenadine and diphenhydramine alone or in combination with diazepam or alcohol on psychomotor performance and subjective feelings. *Eur J Clin Pharmacol*, 1978; 14: 417-423.
- 72. Moser L, Gerdes H, Beckmann M, Hopman G. Antihistamines and reactivity. Arzneimittelforschung/Drug Res, 1983; 33: 262-265.
- 73. Moskowitz H, Burns M. Effects of terfenadine, diphenhydramine and placebo on skills performance. *Cutis*, 1988; 42: 14 -18.
- 74. Murri L, Massetani R, Krause M, Dragonetti C, Iudice A. Evaluation of antihistamine-related daytime sleepiness; a double-blind, placebo-controlled study with terfenadine. *Allergy*, 1992; 47: 532-534.

- 75. Neves-Pinto RM, et al., Neves-Pinto RM, Lima GM, Teixeira RD. A double-blind study of the effects of loratadine versus placebo on the performance of pilots. *Am J Rhinology*, 1992; 6: 23-27.
- 76. Nicholson AN. Effects of the antihistamines, brompheniramine maleate and triprolidine hydrochloride, on performance in man. *Br J Clin Pharmacol*, 1979; 8: 321-324.
- 77. Nicholson AN, Stone BM. Performance studies with the H1-histamine receptor antagonists, astemizole and terfenadine. *Br J Clin Pharmacol*, 1982; 13: 199-202.
- 78. Nicholson AN, Smith PA, Spencer MB. Antihistamines and visual function: studies on dynamic acuity and the pupillary response to light. *Br J Clin Pharmacol*, 1982; 14: 683-690.
- 79. Nicholson AN, Stone BM. The H1-antagonist mequitazine: studies on performance and visual function. *Eur J Clin Pharmacol*, 1983; 25: 563-566.
- 80. Nicholson AN, Stone BM. The H2-antagonists, cimetidine and ranitidine: studies on performance. *Eur J Clin Pharmacol.* 1984: 26: 579-582.
- 81. Nicholson AN, Pascoe PA, Stone BM. Histaminergic systems and sleep; studies in man with H1 and H2 antagonists. *Neuropharmacology*, 1985; 24: 245-250.
- 82. Nicholson AN, Stone BM. Antihistamines: impaired performance and the tendency to sleep. *Eur J Clin Pharmacol*, 1986; 30: 27-32.
- 83. Nicholson AN, Pascoe PA, Turner C, Ganellin CR, Greengrass PM, et al. Sedation and histamine H1-receptor antagonism: studies in man with the enantiomers of chlorpheniramine and dimethindene. *Br J Pharmacol*, 1991; 104: 207-276.
- 84. Nicholson AN, Turner C. Central effects of the H1-antihistamine, cetirizine. *Aviat Space Environ Med*, 1998; 69: 166-171.
- 85. Offenloch K, Zahner G. Rated performance, cardiovascular and quantitative EEG parameters during simulated instrument flight under the effect of terfenadine.

 Arzneimittelforschung/Drug Res, 1992; 42: 864-868.
- 86. O'Hanlon JF. Antihistamines and driving safety. *Cutis*, 1988; 42: 10-13.
- 87. Patat A, Gram LF, Dubruc C, Brohier S, Cabanis MJ, et al. Effects of mizolastine, a new antihistamine, on psychomotor performance and memory in elderly subjects. *Int Clin Psychopharmacol*, 1994; 9: 101-108.
- 88. Patat A, Stubbs D, Dunmore C, Ulliac N, Sexton B, et al. Lack of interaction between two antihistamines, mizolastine and cetirizine, and ethanol in psychomotor and driving performance in healthy subjects. *Eur J Clin Pharmacol*, 1995; 48: 143-150.
- 89. Pechadre JC, Vernay D, Trolese JF, Bloom M, Dupont P, et al. Comparison of the central and peripheral effects of cetirizine and terfenadine. *Eur J Pharmacol*, 1988; 35: 255-259.
- 90. Pechadre JC, Beudin P, Eschalier A, Trolese JF, Rihoux JP. A comparison of central and peripheral effects of cetirizine and loratedine. *J Int Med Res*, 1991; 19: 289-295.
- 91. Peck AW, Fowle ASE, Bye C. A comparison of triprolidine and clemastine on histamine antagonism and performance tests in man: implications for the mechanism of drug induced drowsiness. *Eur J Pharmacol*, 1975; 8: 455-463.

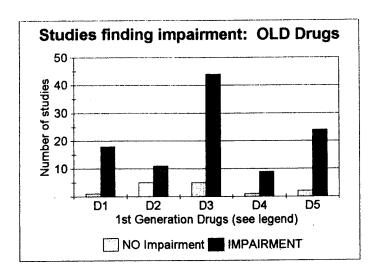
- 92. Philpot EE, Brooker AE. Effects of sedating and nonsedating antihistamines on flying performance. *Mil Med*, 1993; 158: 654-660.
- 93. Pishkin V, Sengel RA, Lovallo WR, Shurley JT. Cognitive and psychomotor evaluation of clemastine-fumarate, diphenhydramine HCl and hydroxyzine HCl: double-blind study. *Cur Ther Res*, 1983; 33: 230-237.
- 94. Preston KL, Wolf B, Guarino JJ, Griffiths RR. Subjective and behavioral effects of diphenhydramine, lorazepam and methocarbamol: evaluation of abuse liability. *J Pharmacol Exp Ther*, 1992; 262: 707-720.
- 95. Ramaekers JG, Uiterwijk MMC, O'Hanlon JF. Effects of loratadine and cetirizine on actual driving and psychometric test performance, and EEG during driving. *Eur J Clin Pharmacol*, 1992; 42: 363-369.
- 96. Ramaekers JG, O'Hanlon JF. Acrivastine, terfenadine and diphenhydramine effects on driving performance as a function of dose and time after dosing. *Eur J Clin Pharmacol*, 1994; 47: 261-266.
- 97. Reinberg A, Levi F, Guillet P, Burke JT, Nicolai A. Chronopharmacological study of antihistamines in man with special references to terfenadine. *Eur J Clin Pharmacol*, 1978; 14: 245-252.
- 98. Rice VJ, Snyder HL. The effects of Benadryl and Hismanal on psychomotor performance and perceived performance. *Aviat Space Environ Med*, 1993; 64: 726-734.
- 99. Riedel WJ, Shoenmakers EAJM, O'Hanlon JF. Loratadine and alcohol in combination: lack of interaction in an open road driving study. *Alc Drug Traffic Safety T89*, 1990; 483-488.
- 100. Riedel WJ, van Veggel L, O'Hanlon JF. Cetirizine 10 and 20 mg impair psychomotor performance. *Clin Exp Allergy*, 1990; 20(Suppl 1): 97 [Abstract].
- 101. Roehrs TA, Tietz El, Zorick FJ, Roth T. Daytime sleepiness and antihistamines. *Sleep*, 1984; 7: 137-141.
- 102. Roehrs TA, Claiborue D, Knox M, Roth T. Effects of ethanol, diphenhydramine, and triazolam after a nap. *Neuropsychopharmacology*, 1993; 9: 239-245.
- 103. Roehrs TA, Zwyghuizen-Doorenbos A, Roth T. Sedative effects and plasma concentrations following single doses of triazolam, diphenhydramine, ethanol and placebo. *Sleep*, 1993; 16: 301-305.
- 104. Rombaut N, Bhatti JZ, Curran S, Hindmarch I. Effects of topical administration of levocabastine on psychomotor and cognitive function. *Ann Allergy*, 1991; 67: 75-79.
- 105. Roth T, Roehrs T, Koshorek G, Sicklesteel J, Zorick F. Sedative effects of antihistamines. *J Allergy Clin Immunol*, 1987; 80: 94-98.

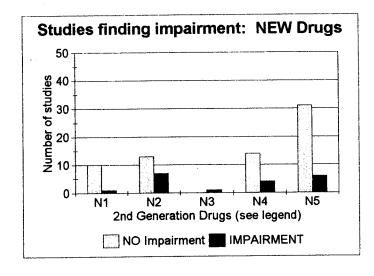
- 106. Saarialho-Kere U, Mattila MJ, Seppälä T. Psychomotor, respiratory and neuroendocrinological effects of a mu-opioid receptor agonist (oxycodone) in healthy volunteers. *Pharmacol Toxicol*, 1989; 65: 252-257.
- 107. Saletu B, Grunberger J, Krupka M, Schuster P. Comparative double-blind placebo-controlled sleep laboratory studies of a combination of lorazepam and diphenhydramine (SM-1014) and its single components. *Cur Ther Res*, 1987; 42: 1037-1058.
- 108. Sands L, Katz IR, DiFilippo S, D'Angelo K, Boyce A, et al. Identification of drug-related cognitive impairment in older individuals. *Am J Geriatric Psychiat*, 1997; 5:156-166.
- 109. Schaffler K, Wauschkuhn C-H, Martinelli M, Rehn D, Brunnauer H. Influences of dimethindene maleate in a new formulation on oculo and psychomotor performance using the oculodynamic test (ODT) in volunteers. *Agents Actions*, 1994; 41: C136-C137.
- 110. Schweitzer PK, Muehlbach MJ, Walsh JK. Sleepiness and performance during three-day administration of cetirizine or diphenhydramine. *J Allergy Clin Immunol*, 1994; 94: 716-724.
- 111. Seidel WF, Cohen S, Bliwise NG, Dement WC. Cetirizine effects on objective measures of daytime sleepiness and performance. *Ann Allergy*, 1987; 59: 58-62.
- 112. Seppälä T, Nuotto E, Korttila K. Single and repeated dose comparison of three antihistamines and phenylpropanolamine: psychomotor performance and subjective appraisals of sleep. *Br J Clin Pharmacol*, 1981; 12: 179-188.
- 113. Seppälä T, Savolainen K. Effect of astemizole on human psychomotor performance. *Curr Ther Res*, 1982; 31: 638-644.
- 114. Simons FE, Fraser TG, Reggin JD, Simons KJ. Comparison of the central nervous system effects produced by six H1-receptor antagonists. *Clin Exp Allergy*, 1996; 26: 1092-1097.
- 115. Simons KJ, Dilay DJ, Reggin JD, Fraser TG, Patrick JP, Simons FER. Cetirizine (C), hydroxyzine (H), and diphenhydramine (D): studies of central nervous system (CNS) effects using the P300-event-related potential (P300). *J Allergy Clin Immunol*, 1994; 93: 235 [Abstract].
- 116. Spector R, Choudhury AK, Chiang C, Goldberg MJ, Ghoneim MM. Diphenhydramine in Orientals and Caucasians. *Clin Pharmacol Ther,* 1980; 28: 229-234.
- 117. Swire FMM, Marsden CA, Barber C, Birmingham AT. Effects of a sedative and of a non-sedative H1-antihistamine on the event-related potential (ERP) in normal volunteers. *Psychopharmacology*, 1989; 98: 425-429.
- 118. Tharion WJ, Kobrick JL, Lieberman HR, Fine BJ. Effects of caffeine and diphenhydramine on auditory evoked cortical potentials. *Percept Mot Skills*, 1993; 76: 707-715.
- 119. Tharion WJ, McMenemy DJ, Rauch TM. Antihistamine effects on the central nervous system, cognitive performance, and subjective states. *Neuropsychobiology*, 1994; 29: 97-104.
- 120. Unchern S, Chumsawat P, Sriwatanakul K, Limsuwan A. Psychomotor performances and subjective feeling studies with antihistamine. *J Med Assoc Thai*, 1986; 69: 203-209.

- 121. Valk PJ, Simons RM, Struyvenberg PA, Kruit H, van Berge Henegouwen MT. Effects of a single dose of loratadine on flying ability under conditions of simulated cabin pressure. *Am J Rhinol*, 1997; 11: 27-33.
- 122. Vermeeren A, O'Hanlon JF. Fexofenadine's effects, alone and with alcohol, on actual driving and psychomotor performance. *J Allergy Clin Immunol*, 1998; 101: 306-311.
- 123. Volkerts ER, Van Willigenburg APP, Van Laar MW, Maes RAA. Does cetirizine belong to the new generation of antihistamines? An investigation into its acute and subchronic effects on highway driving, psychometric test performance and daytime sleepiness. *Human Psychopharmacology*, 1992; 7: 227-238.
- 124. Vuurman EF, Uiterwijk MMC, Rosenzweig P, O'Hanlon JF. Effects of mizolastine and clemastine on actual driving and psychomotor performance in healthy volunteers. *Eur J Clin Pharmacol*, 1994; 47: 253-259.
- 125. Walsh JK, Muehlbach MJ, Schweitzer PK. Simulated assembly line performance following ingestion of cetirizine or hydroxyzine. *Ann Allergy*, 1992; 69: 195-200.
- 126. Walsh JK, Muehlbach MJ, Humm T, Moss KL, Schweitzer PK. Sleepiness and performance during three days' use of cetirizine or diphenhydramine. *J Allergy Clin Immunol*, 1994; 93: 235 [Abstract].
- 127. Wilkinson CJ, Moskowitz H. Acute effects of loratadine, diphenhydramine and placebo, alone and with alcohol, on skills performance. *Alc Drugs Traffic Safety T89*, 1990; 476-482.
- 128. Wilkinson CJ, Moskowitz H. A comparative study of the acute and chronic effects of loratadine, diphenhydramine and placebo, alone and with alcohol, on skills performance. *SCRI Final Report for Schering (SC68-chronic dose);* 1998, manuscript in preparation.
- 129. Wilkinson CJ, Burns M, Korn S, Raskin S, Owens SC, Moskowitz H. A double-blind, multiple-dose, crossover, placebo-controlled study to investigate the effects of cyclobenzaprine, diphenhydramine and amitriptyline on driving-related psychomotor skills in young volunteers. Final Report for Merck (ME-128), 1998.
- 130. Witek TJ, Jr., Canestrari DA, Miller RD, Yang JY, Riker DK. The effects of phenindamine tartrate on sleepiness and psychomotor performance. *J Allergy Clin Immunol*, 1992; 90: 953-961.
- 131. Witek TJ, Jr., Canestrari DA, Miller RD, Yang JY, Riker DK. Characterization of daytime sleepiness and psychomotor performance following H1 receptor antagonists. *Ann Allergy Asthma Immunol*, 1995; 74: 419-426.
- 132. Yasuda SU, Kay G, Sale M, Zannikos P, Eberle C, Woosley RL. Effect of low dose chlorpheniramine on cognitive function. *Clin Pharmacol Ther,* 1998; 63: 172 [Abstract].
- 133. Comer SD, Haney M, Ward AS, Fischman MW, Foltin RW. Effects of methysergide and loratadine on food intake, mood, and performance of humans living in a residential laboratory. *Physiol Behav*, 1998; 64: 159-164.
- 134. Scavone JM, Greenblatt DJ, Harmatz JS, Engelhardt N, Shader RI. Pharmacokinetics and pharmacodynamics of dipphenhydramine 25 mg in young and elderly volunteers. *J Clin Pharmacol*, 1998; 38: 603-609.

FIGURES

(Appearing as a complete set, from #1 through #15)





DRUG code: GENERIC NAME:

D1 CHLORPHENIRAMINE

D2 CLEMASTINE

D3 DIPHENHYDRAMINE

D4 HYDROXYZINE

D5 TRIPOLIDINE

DRUG code: GENERIC NAME:

N1 ASTEMIZOLE

N2 CETIRIZINE

N3 FEXOFENADINE

N4 LORATADINE

N5 TERFENADINE

FIGURE 1. Impairment Findings by Study

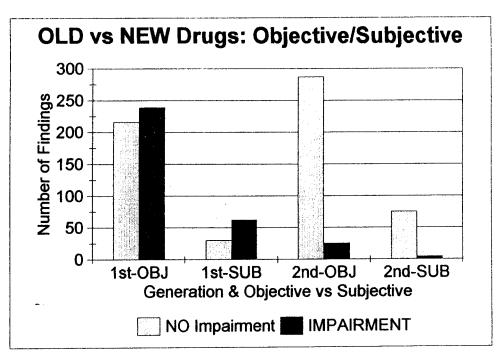


FIGURE 2. Acute Doses Only

DOSING:

Total #

Tests:

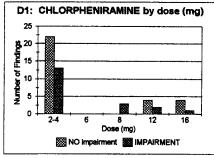
767

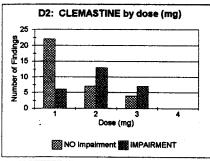
FIGURE 3A.

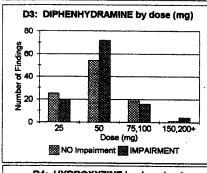
ACUTE

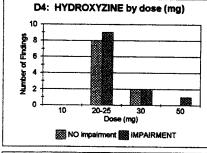
ANTIHISTAMINES: H1-RECEPTOR ANTAGONISTS by DRUG GENERATION:

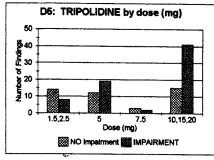
1st GENERATION DRUGS:



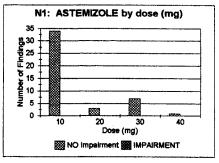


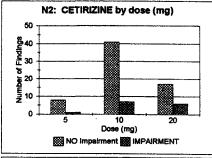


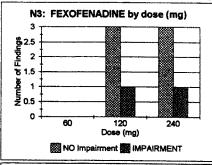


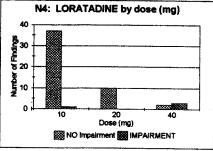


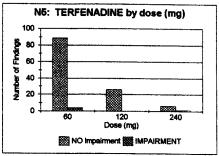
2nd GENERATION DRUGS:











Results shown for: TASK CATEGORY:

OBJECTIVE MEASURES

SC#: 1-1

FIGURE 3B.

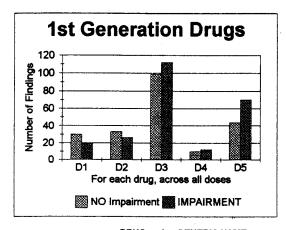
DOSING:

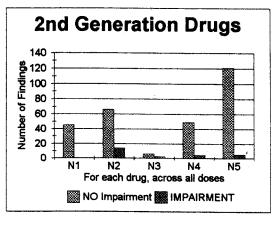
Total #

Tests:

ACUTE

767



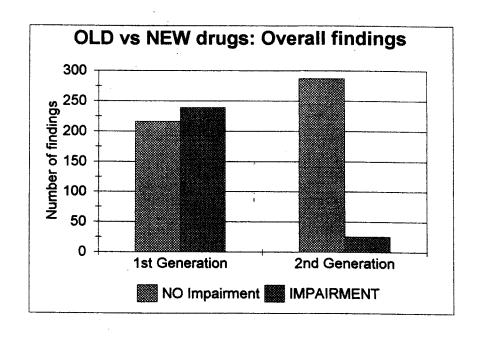


DRUG code: GENERIC NAME:

- D1 CHLORPHENIRAMINE
- D2 CLEMASTINE
- D3 DIPHENHYDRAMINE
- **D4** HYDROXYZINE
- D6 TRIPOLIDINE

DRUG code: GENERIC NAME:

- N1 ASTEMIZOLE
- N2 CETIRIZINE
- N3 FEXOFENADINE
- N4 LORATADINE
- N5 TERFENADINE



DOSING:

Total #

Tests:

99

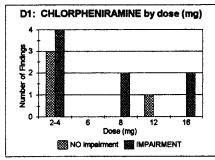
FIGURE 4A.

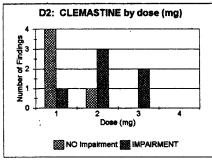
ACUTE

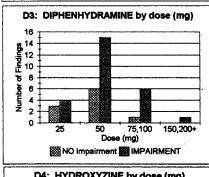
171

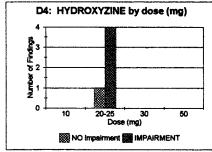
ANTIHISTAMINES: H1-RECEPTOR ANTAGONISTS by DRUG GENERATION:

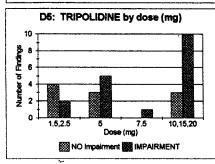
1st GENERATION DRUGS:



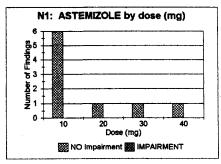


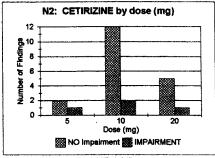


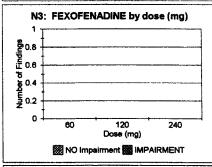


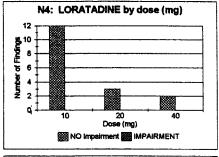


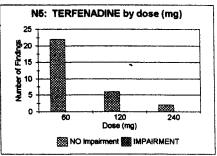
2nd GENERATION DRUGS:











Results shown for: TASK CATEGORY:

TASK CATEGORY:
SUBJECTIVE SEDATION

DOSING:

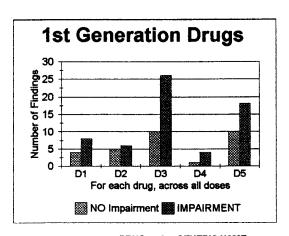
Total #
Tests:

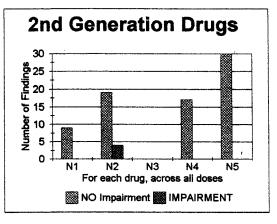
SC#+ 9

FIGURE 4B.

ACUTE

171





DRUG code: GENERIC NAME:

D1 CHLORPHENIRAMINE

D2 CLEMASTINE

D3 DIPHENHYDRAMINE

D4 HYDROXYZINE

D5 TRIPOLIDINE

DRUG code: GENERIC NAME:

N1 ASTEMIZOLE

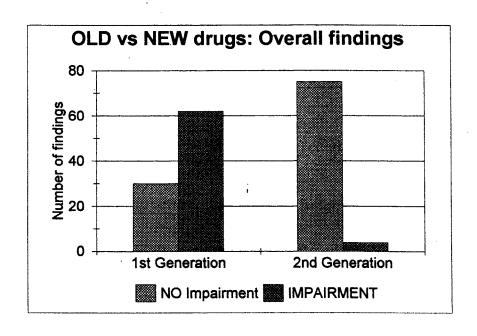
N2 CETIRIZINE

N3 FEXOFENADINE

N4 LORATADINE

N6 TERFENADINE

SUBJECTIVE SEDATION



Results shown for:
TASK CATEGORY:

FIGURE 5.

DRIVING and PILOTING

#: 1C, 1R, 1S, 1?

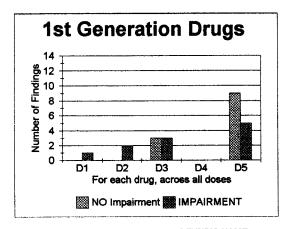
DOSING:

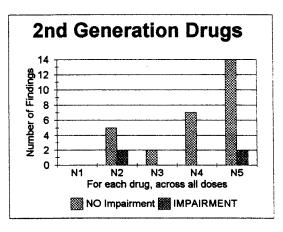
Total #

Tests:

ACUTE

55





DRUG code: GENERIC NAME:

D1 CHLORPHENIRAMINE

D2 CLEMASTINE

D3 DIPHENHYDRAMINE

D4 HYDROXYZINE

D6 TRIPOLIDINE

DRUG code: GENERIC NAME:

N1 ASTEMIZOLE

N2 CETIRIZINE

N3 FEXOFENADINE

N4 LORATADINE

N5 TERFENADINE

DRIVING and PILOTING

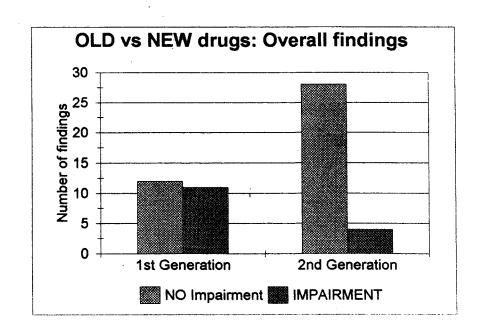


FIGURE 6.

Results shown for:
TASK CATEGORY:
PSYCHOMOTOR TASKS

#: 2 (2,2B,2D,2T)

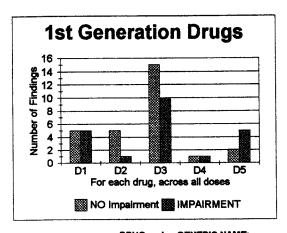
DOSING:

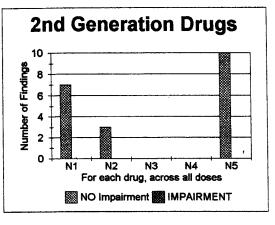
Total #

Tests:

ACUTE

70





DRUG code: GENERIC NAME:

D1 CHLORPHENIRAMINE

D2 CLEMASTINE

D3 DIPHENHYDRAMINE

D4 HYDROXYZINE

D6 TRIPOLIDINE

DRUG code: GENERIC NAME:

N1 ASTEMIZOLE

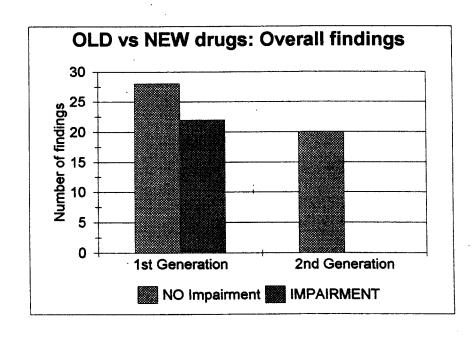
N2 CETIRIZINE

N3 FEXOFENADINE

N4 LORATADINE

N5 TERFENADINE

PSYCHOMOTOR TASKS



Results shown for:
TASK CATEGORY:

PERCEPTION (& Visual Search)

DOSING:

Total#

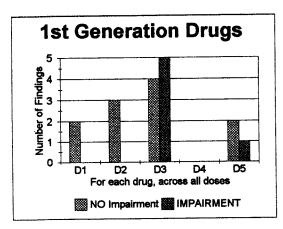
Tests:

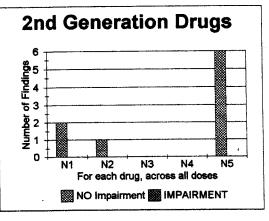
FIGURE 7.

C#: 3

ACUTE

26





DRUG code: GENERIC NAME:

D1 CHLORPHENIRAMINE

D2 CLEMASTINE

D3 DIPHENHYDRAMINE

D4 HYDROXYZINE

D6 TRIPOLIDINE

DRUG code: GENERIC NAME:

N1 ASTEMIZOLE

N2 CETIRIZINE

N3 FEXOFENADINE

N4 LORATADINE

N6 TERFENADINE

PERCEPTION (& Visual Search)

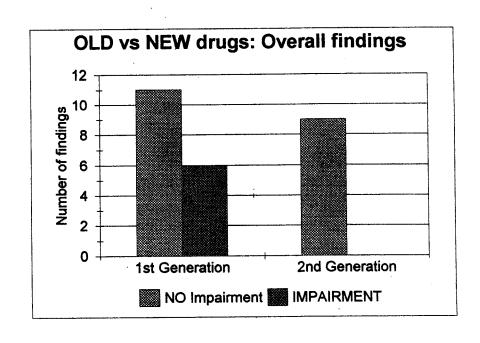


FIGURE 8A.

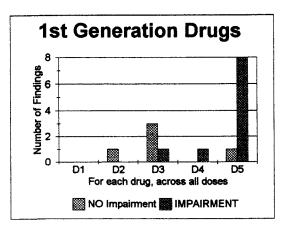
Results shown for: TASK CATEGORY: **VISUAL FUNCTIONS**

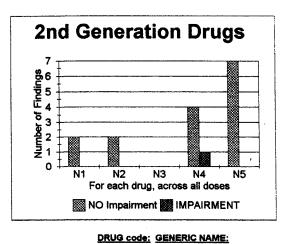
DOSING:

Total #

ACUTE

Tests: 31





DRUG code: GENERIC NAME:

D1 CHLORPHENIRAMINE

D2 CLEMASTINE

D3 DIPHENHYDRAMINE

D4 HYDROXYZINE D6 TRIPOLIDINE

N1 ASTEMIZOLE

N2 CETIRIZINE N3 FEXOFENADINE

N4 LORATADINE

N5 TERFENADINE

VISUAL FUNCTIONS

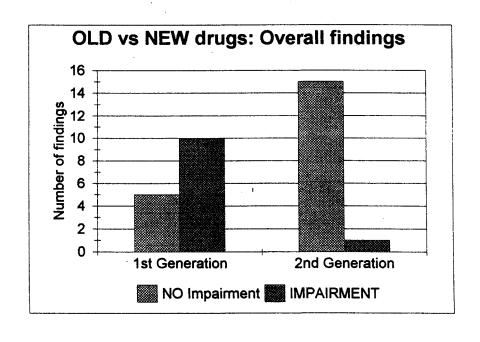


FIGURE 8B.

Results shown for:
TASK CATEGORY:
CRITICAL FLICKER FUSION

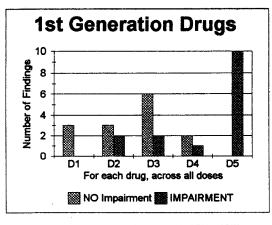
DOSING:

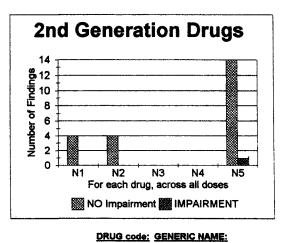
Total #

Tests:

ACUTE

52





DRUG code: GENERIC NAME:

D1 CHLORPHENIRAMINE

D2 CLEMASTINE

D3 DIPHENHYDRAMINE

D4 HYDROXYZINE **D6** TRIPOLIDINE

N1 ASTEMIZOLE

N2 CETIRIZINE

N3 FEXOFENADINE

N4 LORATADINE

N5 TERFENADINE

CRITICAL FLICKER FUSION

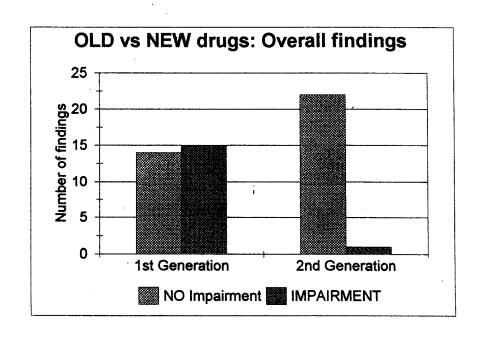


FIGURE 9.

Results shown for: TASK CATEGORY: **COGNITIVE TASKS**

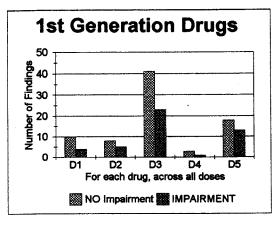
5 (5D,5M,5T)

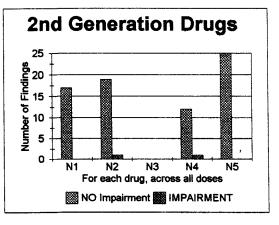
DOSING:

Total #

ACUTE

Tests: 201





DRUG code: GENERIC NAME:

D1 CHLORPHENIRAMINE

D2 CLEMASTINE

D3 DIPHENHYDRAMINE

D4 HYDROXYZINE

D6 TRIPOLIDINE

DRUG code: GENERIC NAME:

N1 ASTEMIZOLE N2 CETIRIZINE

N3 FEXOFENADINE

N4 LORATADINE

N5 TERFENADINE

COGNITIVE TASKS

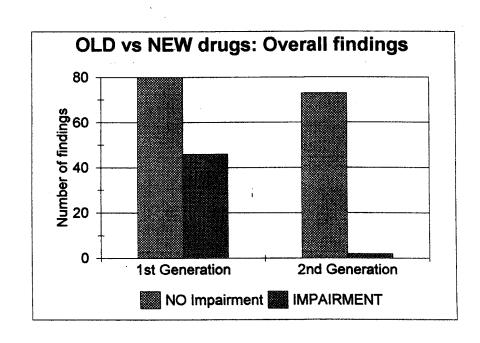


FIGURE 10.

Results shown for: TASK CATEGORY: **DIVIDED ATTENTION**

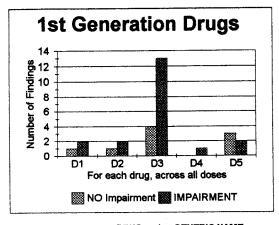
ACUTE

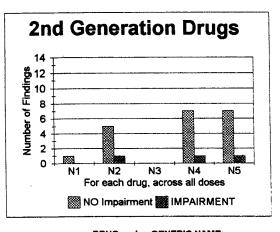
DOSING:

Total #

Tests:

52





DRUG code: GENERIC NAME:

D1 CHLORPHENIRAMINE

D2 CLEMASTINE

D3 DIPHENHYDRAMINE

D4 HYDROXYZINE D5 TRIPOLIDINE

DRUG code: GENERIC NAME: N1 ASTEMIZOLE

N2 CETIRIZINE

N3 FEXOFENADINE

N4 LORATADINE

N5 TERFENADINE

DIVIDED ATTENTION

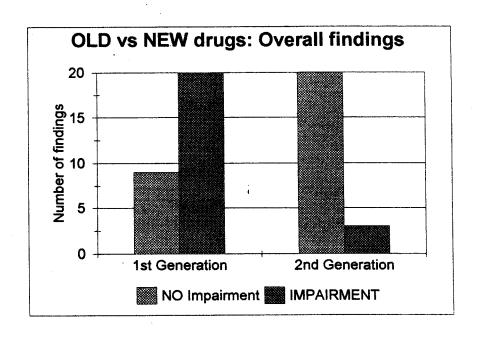


FIGURE 11.

Results shown for:
TASK CATEGORY:
VIGILANCE
SC#: 7 (7?)

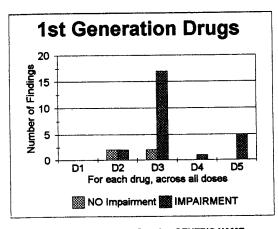
DOSING:

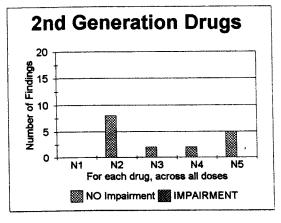
Total #

Tests:

ACUTE

46





DRUG code: GENERIC NAME:

D1 CHLORPHENIRAMINE

D2 CLEMASTINE

D3 DIPHENHYDRAMINE

D4 HYDROXYZINE

D6 TRIPOLIDINE

DRUG code: GENERIC NAME:

N1 ASTEMIZOLE

N2 CETIRIZINE

N3 FEXOFENADINE

N4 LORATADINE

N5 TERFENADINE

VIGILANCE

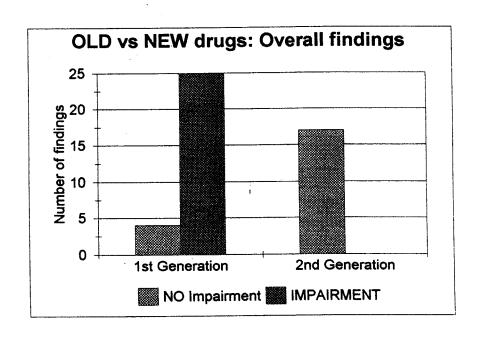


FIGURE 12A.

Results shown for:
TASK CATEGORY:
TRACKING

C#: 8 (8, 8Cr)

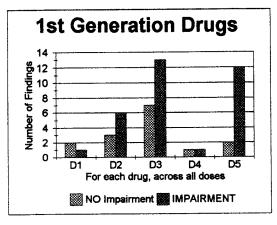
DOSING:

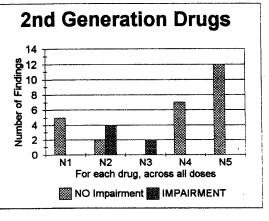
Total #

Tests:

ACUTE

80





DRUG code: GENERIC NAME:

D1 CHLORPHENIRAMINE

D2 CLEMASTINE

D3 DIPHENHYDRAMINE

D4 HYDROXYZINE

D5 TRIPOLIDINE

DRUG code: GENERIC NAME:

N1 ASTEMIZOLE

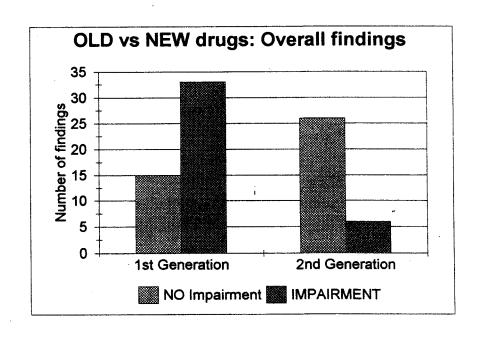
N2 CETIRIZINE

N3 FEXOFENADINE

N4 LORATADINE

N5 TERFENADINE

TRACKING



Results shown for: TASK CATEGORY: FIGURE 12B.

DOSING:

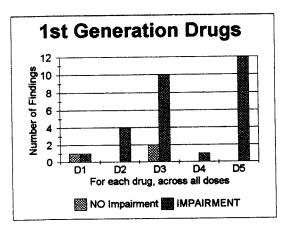
Total #

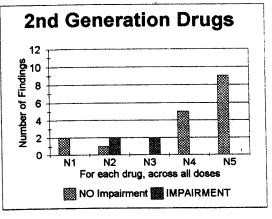
TRACKING - Critical and Adaptive

ACUTE

Tests:

52





DRUG code: GENERIC NAME:

D1 CHLORPHENIRAMINE

D2 CLEMASTINE

D3 DIPHENHYDRAMINE

D4 HYDROXYZINE

D5 TRIPOLIDINE

DRUG code: GENERIC NAME:

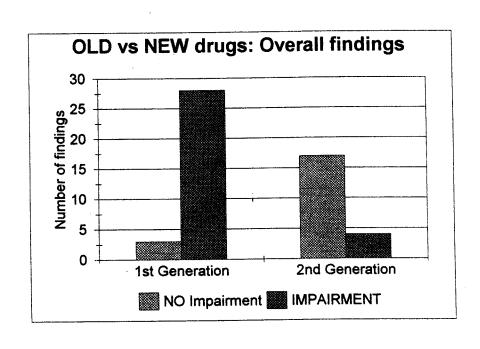
N1 ASTEMIZOLE N2 CETIRIZINE

N3 FEXOFENADINE

N4 LORATADINE

N5 TERFENADINE

TRACKING - Critical and Adaptive



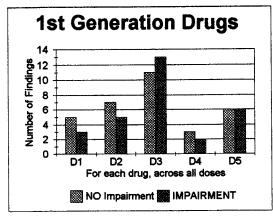
Results shown for: TASK CATEGORY: **REACTION TIME** 9 (9, 9S,9C)

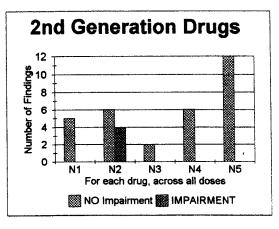
FIGURE 13.

DOSING:

Total # Tests:

ACUTE





DRUG code: GENERIC NAME:

D1 CHLORPHENIRAMINE

D2 CLEMASTINE

D3 DIPHENHYDRAMINE

D4 HYDROXYZINE

DS TRIPOLIDINE

DRUG code: GENERIC NAME:

N1 ASTEMIZOLE

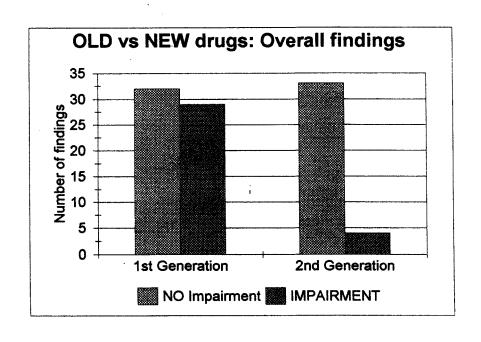
N2 CETIRIZINE

N3 FEXOFENADINE

N4 LORATADINE

N5 TERFENADINE

REACTION TIME



Results shown for: TASK CATEGORY: FIGURE 14A.

PHYSIOLOGICAL SEDATION

SC#: 10 (10, 10M) EEG, ERP, MSLT

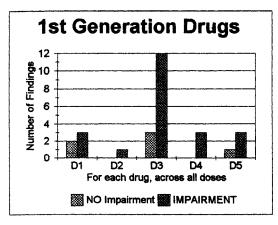
DOSING:

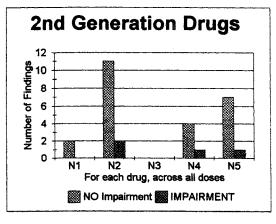
Total #

Tests:

ACUTE

56





DRUG code: GENERIC NAME:

D1 CHLORPHENIRAMINE D2 CLEMASTINE

D3 DIPHENHYDRAMINE

D4 HYDROXYZINE

DS TRIPOLIDINE

DRUG code: GENERIC NAME:

N1 ASTEMIZOLE N2 CETIRIZINE

N3 FEXOFENADINE

N4 LORATADINE

N5 TERFENADINE

PHYSIOLOGICAL SEDATION

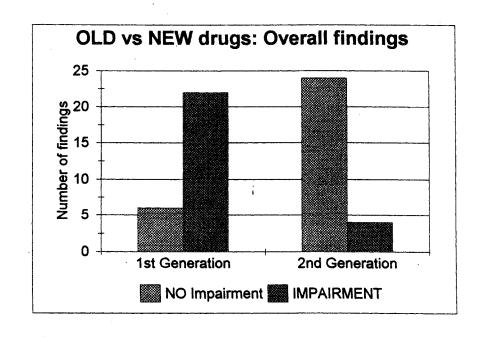


FIGURE 14B.

Results shown for: TASK CATEGORY:

Multiple Sleep Latency Test

SC#: 10M (subcode of Physiological)

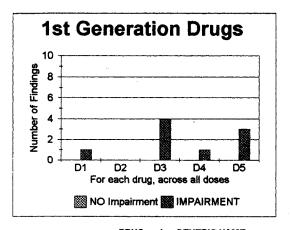
DOSING:

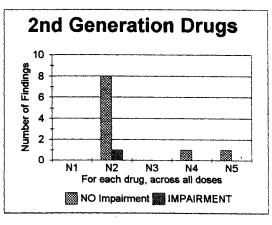
Total #

Tests:

ACUTE

20





DRUG code: GENERIC NAME:

D1 CHLORPHENIRAMINE

D2 CLEMASTINE

D3 DIPHENHYDRAMINE

D4 HYDROXYZINE

D5 TRIPOLIDINE

DRUG code: GENERIC NAME:

N1 ASTEMIZOLE

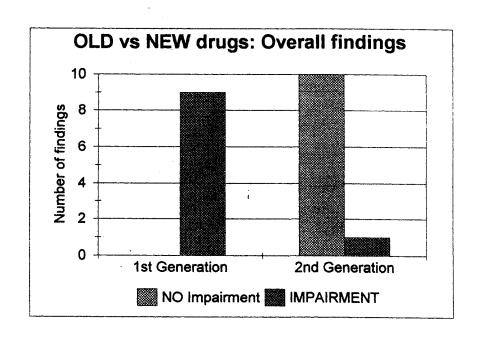
N2 CETIRIZINE

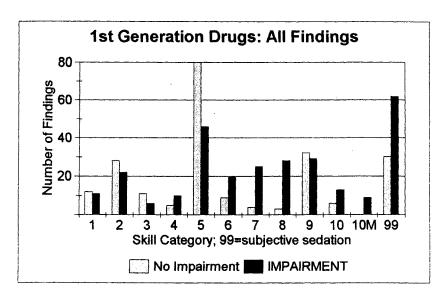
N3 FEXOFENADINE

N4 LORATADINE

N5 TERFENADINE

Multiple Sleep Latency Test





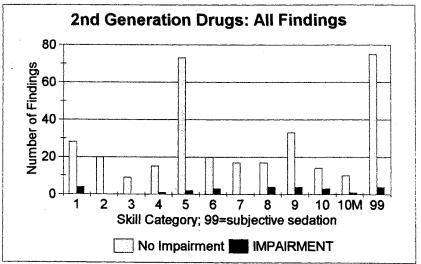


FIGURE 15. Overall Summary

SC#: SKILL CATEGORIES:

- 1 DRIVING & PILOTING
- 2 PSYCHOMOTOR
- 3 PERCEPTION
- 4 VISUAL FUNCTIONS, but not CFF
- 5 COGNITIVE TASKS
- 6 DIVIDED ATTENTION
- 7 VIGILANCE
- 8 TRACKING only critical & adaptive
- 9 REACTION TIME
- 10 PHYSIOLOGICAL EEG, ERP
- 10M Multiple Sleep Latency Test
- 99 SEDATION SUBJECTIVE

APPENDICES

Appendix A

Tables of Impairment Findings by Behavioral Category (Listings by Study & Drug)

Appendix B

EXAMPLE of an Impairment Summary Sheet (YES/NO Counts) by Behavioral Category

Appendix C

EXAMPLE of a Study Summary Sheet (n=138 studies from 130 references)

Appendix D

Summary Table of Impairment Findings by Study (includes all 10 Drugs)

Appendix A

Tables of Impairment Findings by Behavioral Category
(Listings by Study & Drug)

SEDATION - SUBJECTIVE MEASURES - Summary of impairment findings as a function of DRUG and Dose - ACUTE DOSING only

Sheet: SEDATION

TABLE 4.

Bishi (1979) SEDATION - VAS of mood adjectives SepATION - VAS of Mood SepATION - VAS SepATION -	Dose: mg	IMPAIRMENT YES NO
SEDATION - VAS of mood adjectives		
SEDATION - VAS of mood adjectives		
Disparantime at al. (1990) SEDATION - VAS & Sedation 99 1	4	NO
SEDATION - VAS for Sectation	4	NO
	4	YES
	4 4	NO
1318 Witek, Lr et al. (1989) SEDATION. VAS (PC), SSS 99 1 CHLORPHENIRAMINE	4	YES
Meador et al. (1989) SEDATION - reported cocurrences 99 1 CHLORPHENIRAMINE	4	YES
SEDATION - VAS, Starford (SSS)	8	YES
SEDATION - Factor 1 of Mood ratings	10	YES
25 Chapman & Rawlins (1982) SEDATION - VAS SEDATI	12	NO b
Clarke & Nicholson (1978)	16	YES
SEDATION - VAS scales 99 1 CLEMASTINE 99 1 CLEMASTIN	16	YES
SEDATION - VAS set of states	1	NO
SEDATION - (~VAS rectangle 22cm)	1	NO W
SEDATION - VAS series SEDA	1	NO
1	1 1	YES
Patat et al. (1994) SEDATION - VAS series (LARS) 99 1 CLEMASTINE 1 CLEM	2	YES
Peck et al. (1975) SEDATION - VAS set of states 99 1 CLEMASTINE	2	NOV
124 Vuurman et al. (1994) SEDATION - VAS, Bond & Lader 99 1 CLEMASTINE	2	YES
SEDATION - VAS; 3/6 sets = sedation	2	YES
97 Reinberg et al. (1978) SEDATION - (~VAS rectangle 22cm) 99 1 CLEMASTINE 27 Cohen et al. (1984) SEDATION - VAS; on drive day 99 1 DIPHENHYDRAMINE 2 Cohen et al. (1984) SEDATION - VAS en dot day 99 1 DIPHENHYDRAMINE 2 Cohen et al. (1984) SEDATION - VAS; on lab day 99 1 DIPHENHYDRAMINE 2 DIPHENHYDRA	3	YES
27	3	YES
30 Curran et al. (1994) SEDATION - VAS 99 1 DIPHENHYDRAMINE 120 Unchem et al. (1994) SEDATION - PomS (PC) 99 1 DIPHENHYDRAMINE 1312 Vice, Jr. et al. (1995) SEDATION - VAS (Inces 99 1 DIPHENHYDRAMINE 1318 Witek, Jr. et al. (1995) SEDATION - VAS (Inces 99 1 DIPHENHYDRAMINE 1318 Witek, Jr. et al. (1995) SEDATION - VAS (Inces 99 1 DIPHENHYDRAMINE 1 DIPHENH	25	NC
SEDATION - POMS (PC) 99 1 DIPHENHYDRAMINE 120 Unchern et al. (1986) SEDATION - 7-pt ratings & Sx report 99 1 DIPHENHYDRAMINE 1318 Witek, Jr. et al. (1995) SEDATION - VAS (Ines 99 1 DIPHENHYDRAMINE 1318 Witek, Jr. et al. (1995) SEDATION - VAS (PC), SSS 99 1 DIPHENHYDRAMINE 10	25	YES
120 Unchern et al. (1986) SEDATION - 7-pt ratings & Sx report 99 1 DIPHENHYDRAMINE 1318 Witek, Jr. et al. (1998) SEDATION - VAS lines 99 1 DIPHENHYDRAMINE 1318 Witek, Jr. et al. (1992) SEDATION - VAS (PC), SSS 99 1 DIPHENHYDRAMINE 1318 Witek, Jr. et al. (1999 - ms) SEDATION - VAS sed, mood adjectives 99 1 DIPHENHYDRAMINE 2 Cohen et al. (1984) SEDATION - VAS; on drive day 99 1 DIPHENHYDRAMINE 2 Cohen et al. (1987) SEDATION - VAS; on lab day 99 1 DIPHENHYDRAMINE 2 Cohen et al. (1987) SEDATION - VAS; on lab day 99 1 DIPHENHYDRAMINE 2 DIPHENHYDRAMINE 3 SEDATION - VAS; on lab day 99 1 DIPHENHYDRAMINE 3 DIPHENHYDRAMINE	25	NC
134 Scavone et al. (1998) SEDATION - VAS lines 99 1 DIPHENHYDRAMINE 131B Witek, Jr. et al. (1995) SEDATION - VAS (PC), SSS 99 1 DIPHENHYDRAMINE 1 DIPHENHYDRAMINE 1 DIPHENHYDRAMINE 1 DIPHENHYDRAMINE 1 DIPHENHYDRAMINE 20 Burns et al. (1978) SEDATION - VAS 99 1 DIPHENHYDRAMINE 27 Cohen et al. (1984) SEDATION - VAS; on drive day 99 1 DIPHENHYDRAMINE 27 Cohen et al. (1984) SEDATION - VAS; on lab day 99 1 DIPHENHYDRAMINE 29 Cohen et al. (1987) SEDATION - VAS; on lab day 99 1 DIPHENHYDRAMINE 29 Cohen et al. (1998) SEDATION - VAS; on lab day 99 1 DIPHENHYDRAMINE 29 Cohen et al. (1998) SEDATION - VAS; on lab day 99 1 DIPHENHYDRAMINE 29 Cohen et al. (1997) SEDATION - VAS; on lab day 99 1 DIPHENHYDRAMINE 29 Cohen et al. (1998) SEDATION - VAS; on lab day 99 1 DIPHENHYDRAMINE 29 Cohen et al. (1999) SEDATION - VAS; on lab day 99 1 DIPHENHYDRAMINE 29 Cohen et al. (1997) SEDATION - VAS; Stanford (SSS) 99 1 DIPHENHYDRAMINE 29 Cohen et al. (1997) SEDATION - VAS; Stanford (SSS) 99 1 DIPHENHYDRAMINE 20 Cohen et al. (1994) SEDATION - VAS; Bond & Lader Factor 1 99 1 DIPHENHYDRAMINE 20	25	YES
1318 Witek, Jr. et al. (1995) SEDATION - VAS (PC), SSS SEDATION - VAS sed, mood adjectives SEDATION - VAS sed, mood adjectives SEDATION - VAS SE	25	YES
4 Berlinger et al. (1982) SEDATION - VAS sed, mood adjectives 99 1 DIPHENHYDRAMINE 20 Burns et al. (1999 - ms) SEDATION - VAS 99 1 DIPHENHYDRAMINE 24 Carruthers et al. (1984) SEDATION - VAS 99 1 DIPHENHYDRAMINE 27 Cohen et al. (1984) SEDATION - VAS; on lab day 99 1 DIPHENHYDRAMINE 29 Cohen et al. (1987) SEDATION - VAS; on lab day 99 1 DIPHENHYDRAMINE 30 Curran et al. (1998) SEDATION - VAS 99 1 DIPHENHYDRAMINE 39 Fink et al. (1979) SEDATION - VAS 99 1 DIPHENHYDRAMINE 40 Gengo et al. (1997) SEDATION - VAS, Stanford (SSS) 99 1 DIPHENHYDRAMINE 57 Kaye et al. (1997) SEDATION - VAS, Stanford (SSS), VAS, Moods 99 1 DIPHENHYDRAMINE 110 Schweitzer et al. (1994) SEDATION - VAS, Stanford (SSS), VAS, Moods 99 1 DIPHENHYDRAMINE 116 Spector et al. (1980) SEDATION - VAS (Mean of 8) </td <td>25</td> <td>YES</td>	25	YES
20 Burns et al. (1999 - ms) SEDATION - VAS 99 1 DIPHENHYDRAMINE 27 Cohen et al. (1984) SEDATION - VAS; on drive day 99 1 DIPHENHYDRAMINE 27 Cohen et al. (1984) SEDATION - VAS; on lab day 99 1 DIPHENHYDRAMINE 29 Cohen et al. (1987) SEDATION - VAS; on lab day 99 1 DIPHENHYDRAMINE 29 Cohen et al. (1987) SEDATION - VAS; on lab day 99 1 DIPHENHYDRAMINE 30 Curran et al. (1998) SEDATION - VAS 99 1 DIPHENHYDRAMINE 39 1 DIPHENHYDRAMINE 30 30 30 30 30 30 30 3	25 50	I ES
24 Carruthers et al. (1978) SEDATION - VAS 99 1 DIPHENHYDRAMINE 27 Cohen et al. (1984) SEDATION - VAS; on drive day 99 1 DIPHENHYDRAMINE 27 Cohen et al. (1984) SEDATION - VAS; on lab day 99 1 DIPHENHYDRAMINE 29 Cohen et al. (1998) SEDATION - VAS 99 1 DIPHENHYDRAMINE 30 Curran et al. (1998) SEDATION - VAS 99 1 DIPHENHYDRAMINE 30 Curran et al. (1999) SEDATION - VAS 99 1 DIPHENHYDRAMINE 30 Curran et al. (1990) SEDATION - VAS, Stanford (SSS) 99 1 DIPHENHYDRAMINE 44 Gengo et al. (1997) SEDATION - VAS, Stanford (SSS) 99 1 DIPHENHYDRAMINE 55 Kaye et al. (1994) SEDATION - VAS, Bond & Lader Factor 1 99 1 DIPHENHYDRAMINE 110 Schweitzer et al. (1994) SEDATION - VAS (mean of 8) 99 1 DIPHENHYDRAMINE 116 Spector et al. (1980) SEDATION - VAS (mean of 8) 99	50 50	NO
27 Cohen et al. (1984) SEDATION - VAS; on drive day 99 1 DIPHENHYDRAMINE 27 Cohen et al. (1984) SEDATION - VAS; on lab day 99 1 DIPHENHYDRAMINE 29 Cohen et al. (1987) SEDATION - VAS 99 1 DIPHENHYDRAMINE 30 Curran et al. (1998) SEDATION - VAS 99 1 DIPHENHYDRAMINE 39 Fink et al. (1999) SEDATION - VAS 99 1 DIPHENHYDRAMINE 44 Gengo et al. (1990) SEDATION - VAS, Stanford (SSS) 99 1 DIPHENHYDRAMINE 57 Kaye et al. (1997) SEDATION - VAS, Bond & Lader Factor 1 99 1 DIPHENHYDRAMINE 110 Schweitzer et al. (1994) SEDATION - VAS 99 1 DIPHENHYDRAMINE 114 Simons et al. (1996) SEDATION - VAS 99 1 DIPHENHYDRAMINE 115 Spector et al. (1980) SEDATION - VAS (mean of 8) 99 1 DIPHENHYDRAMINE 116 Spector et al. (1994) SEDATION - VAS 99 1 DIPHE	50	YES
27 Cohen et al. (1984) SEDATION - VAS; on lab day 99 1 DIPHENHYDRAMINE 29 Cohen et al. (1987) SEDATION - VAS 99 1 DIPHENHYDRAMINE 30 Curran et al. (1998) SEDATION - VAS 99 1 DIPHENHYDRAMINE 39 Fink et al. (1997) SEDATION - VAS, Stanford (SSS) 99 1 DIPHENHYDRAMINE 57 Kaye et al. (1997) SEDATION - VAS, Stanford (SSS) 99 1 DIPHENHYDRAMINE 56 Lines et al. (1997) SEDATION - VAS; Bond & Lader Factor 1 99 1 DIPHENHYDRAMINE 110 Schweitzer et al. (1994) SEDATION - VAS 99 1 DIPHENHYDRAMINE 114 Simons et al. (1996) SEDATION - VAS (mean of 8) 99 1 DIPHENHYDRAMINE 115 Spector et al. (1980) SEDATION - VAS (mean of 8) 99 1 DIPHENHYDRAMINE 119 Tharion et al. (1994) SEDATION - VAS (mean of 8) 99 1 DIPHENHYDRAMINE 119 Tharion et al. (1999) SEDATION - VAS 99	50 ×	N
29 Cohen et al. (1987) SEDATION - VAS 99 1 DIPHENHYDRAMINE 30 Curran et al. (1998) SEDATION - VAS 99 1 DIPHENHYDRAMINE 39 Fink et al. (1997) SEDATION - Alertness rating 99 1 DIPHENHYDRAMINE 57 Kaye et al. (1997) SEDATION - VAS, Stanford (SSS) 99 1 DIPHENHYDRAMINE 66 Lines et al. (1997) SEDATION - VAS; Bond & Lader Factor 1 99 1 DIPHENHYDRAMINE 110 Schweitzer et al. (1994) SEDATION - VAS; Bond & Lader Factor 1 99 1 DIPHENHYDRAMINE 114 Simons et al. (1996) SEDATION - VAS 99 1 DIPHENHYDRAMINE 116 Spector et al. (1996) SEDATION - VAS (mean of 8) 99 1 DIPHENHYDRAMINE 119 Tharion et al. (1994) SEDATION - VAS (mean of 8) 99 1 DIPHENHYDRAMINE 127 Wilkinson et al. (1999) SEDATION - VAS 99 1 DIPHENHYDRAMINE 130A Witek, Jr. et al. (1992) SEDATION - VAS (PC), SSS	50	YES
SEDATION - Alertness rating 99 1 DIPHENHYDRAMINE	50	YES
44 Gengo et al. (1990) SEDATION - VAS, Stanford (SSS) 99 1 DIPHENHYDRAMINE 57 Kaye et al. (1997) SEDATION - Stanford SSS, VAS, Moods 99 1 DIPHENHYDRAMINE 66 Lines et al. (1997) SEDATION - VAS; Bond & Lader Factor 1 99 1 DIPHENHYDRAMINE 110 Schweitzer et al. (1994) SEDATION - VAS 99 1 DIPHENHYDRAMINE 114 Simons et al. (1996) SEDATION - VAS based on SSS 99 1 DIPHENHYDRAMINE 116 Spector et al. (1980) SEDATION - VAS (mean of 8) 99 1 DIPHENHYDRAMINE 119 Tharion et al. (1994) SEDATION - VAS (mean of 8) 99 1 DIPHENHYDRAMINE 127 Wilkinson & Moskowitz (1990) SEDATION - VAS 99 1 DIPHENHYDRAMINE 130A Witek, Jr. et al. (1992) SEDATION - VAS (PC), SSS 99 1 DIPHENHYDRAMINE 131B Witek, Jr. et al. (1995) SEDATION - VAS (PC), SSS 99 1 DIPHENHYDRAMINE 27 Cohen et al. (1984) SEDATION - V	50	YES
57 Kaye et al. (1997) SEDATION - Stanford SSS, VAS, Moods 99 1 DIPHENHYDRAMINE 66 Lines et al. (1997) SEDATION - VAS; Bond & Lader Factor 1 99 1 DIPHENHYDRAMINE 110 Schweitzer et al. (1994) SEDATION - VAS 99 1 DIPHENHYDRAMINE 114 Simons et al. (1996) SEDATION - VAS based on SSS 99 1 DIPHENHYDRAMINE 116 Spector et al. (1990) SEDATION - VAS (mean of 8) 99 1 DIPHENHYDRAMINE 119 Tharion et al. (1994) SEDATION - POMS, SX Q 99 1 DIPHENHYDRAMINE 127 Wilkinson & Moskowitz (1990) SEDATION - POMS 99 1 DIPHENHYDRAMINE 130A Witek, Jr. et al. (1992) SEDATION - VAS 99 1 DIPHENHYDRAMINE 131B Witek, Jr. et al. (1995) SEDATION - VAS (PC), SSS 99 1 DIPHENHYDRAMINE 27 Cohen et al. (1984) SEDATION - VAS; on drive day 99 1 DIPHENHYDRAMINE 27 Cohen et al. (1986) SEDATION - VAS; on iab day </td <td>50</td> <td>YES</td>	50	YES
66 Lines et al. (1997) SEDATION - VAS; Bond & Lader Factor 1 99 1 DIPHENHYDRAMINE 110 Schweitzer et al. (1994) SEDATION - VAS 99 1 DIPHENHYDRAMINE 114 Simons et al. (1996) SEDATION - VAS based on SSS 99 1 DIPHENHYDRAMINE 116 Spector et al. (1980) SEDATION - VAS (mean of 8) 99 1 DIPHENHYDRAMINE 119 Tharion et al. (1994) SEDATION - POMS, SX Q 99 1 DIPHENHYDRAMINE 127 Wilkinson et al. (1999 - ms) SEDATION - POMS 99 1 DIPHENHYDRAMINE 130A Witek, Jr. et al. (1992) SEDATION - VAS (PC), SSS 99 1 DIPHENHYDRAMINE 131A Witek, Jr. et al. (1992) SEDATION - VAS (PC), SSS 99 1 DIPHENHYDRAMINE 131B Witek, Jr. et al. (1995) SEDATION - VAS (PC), SSS 99 1 DIPHENHYDRAMINE 27 Cohen et al. (1984) SEDATION - VAS; on drive day 99 1 DIPHENHYDRAMINE 27 Cohen et al. (1984) SEDATION - VAS; on dr	50	YES
110 Schweitzer et al. (1994) SEDATION - VAS 99 1 DIPHENHYDRAMINE 114 Simons et al. (1996) SEDATION - VAS based on SSS 99 1 DIPHENHYDRAMINE 116 Spector et al. (1980) SEDATION - VAS (mean of 8) 99 1 DIPHENHYDRAMINE 119 Tharion et al. (1994) SEDATION - POMS, SX Q 99 1 DIPHENHYDRAMINE 127 Wilkinson et al. (1999) SEDATION - POMS 99 1 DIPHENHYDRAMINE 129 Wilkinson et al. (1999 - ms) SEDATION - VAS 99 1 DIPHENHYDRAMINE 130A Witek, Jr. et al. (1992) SEDATION - VAS (PC), SSS 99 1 DIPHENHYDRAMINE 131A Witek, Jr. et al. (1992) SEDATION - VAS (PC), SSS 99 1 DIPHENHYDRAMINE 131B Witek, Jr. et al. (1995) SEDATION - VAS (PC), SSS 99 1 DIPHENHYDRAMINE 27 Cohen et al. (1984) SEDATION - VAS; on drive day 99 1 DIPHENHYDRAMINE 27 Cohen et al. (1986) SEDATION - VAS; on lab day	50	YES
114 Simons et al. (1996) SEDATION - VAS based on SSS 99 1 DIPHENHYDRAMINE 116 Spector et al. (1990) SEDATION - VAS (mean of 8) 99 1 DIPHENHYDRAMINE 119 Tharion et al. (1994) SEDATION - POMS, SX Q 99 1 DIPHENHYDRAMINE 127 Wilkinson & Moskowitz (1990) SEDATION - POMS 99 1 DIPHENHYDRAMINE 129 Wilkinson et al. (1999 - ms) SEDATION - VAS 99 1 DIPHENHYDRAMINE 130A Witek, Jr. et al. (1992) SEDATION - VAS (PC), SSS 99 1 DIPHENHYDRAMINE 131A Witek, Jr. et al. (1995) SEDATION - VAS (PC), SSS 99 1 DIPHENHYDRAMINE 131B Witek, Jr. et al. (1995) SEDATION - VAS (PC), SSS 99 1 DIPHENHYDRAMINE 27 Cohen et al. (1984) SEDATION - VAS; on drive day 99 1 DIPHENHYDRAMINE 27 Cohen et al. (1984) SEDATION - VAS; on lab day 99 1 DIPHENHYDRAMINE 68 Mattila et al. (1986) SEDATION - VAS; on lab day	50 50	VE N
116 Spector et al. (1980) SEDATION - VAS (mean of 8) 99 1 DIPHENHYDRAMINE 119 Tharion et al. (1994) SEDATION - POMS, Sx Q 99 1 DIPHENHYDRAMINE 127 Wilkinson & Moskowitz (1990) SEDATION - POMS 99 1 DIPHENHYDRAMINE 129 Wilkinson et al. (1999 - ms) SEDATION - VAS (PC), SSS 99 1 DIPHENHYDRAMINE 130A Witek, Jr. et al. (1992) SEDATION - VAS (PC), SSS 99 1 DIPHENHYDRAMINE 130B Witek, Jr. et al. (1992) SEDATION - VAS (PC), SSS 99 1 DIPHENHYDRAMINE 131B Witek, Jr. et al. (1995) SEDATION - VAS (PC), SSS 99 1 DIPHENHYDRAMINE 27 Cohen et al. (1984) SEDATION - VAS; on drive day 99 1 DIPHENHYDRAMINE 27 Cohen et al. (1984) SEDATION - VAS; on lab day 99 1 DIPHENHYDRAMINE 68 Mattila et al. (1978) SEDATION - VAS 99 1 DIPHENHYDRAMINE 71 Mose et al. (1978) SEDATION - Popt vAS; tired, dull	50 50	YES YES
119 Tharion et al. (1994) 127 Wilkinson & Moskowitz (1990) 129 Wilkinson et al. (1999 - ms) 130A Witek, Jr. et al. (1992) 131B Witek, Jr. et al. (1995) 131B SEDATION - VAS (PC), SSS 131B Witek, Jr. et al. (1995) 131B SEDATION - VAS (PC), SSS 131B Witek, Jr. et al. (1995) 131B SEDATION - VAS (PC), SSS 131B Witek, Jr. et al. (1995) 131B SEDATION - VAS (PC), SSS 131B SEDATION - VAS (PC), SSS 131B Witek, Jr. et al. (1995) 131B SEDATION - VAS (PC), SSS 14 DIPHENHYDRAMINE 15 1 DIPHENHYDR	50	YES
127 Wilkinson & Moskowitz (1990) SEDATION - POMS 99 1 DIPHENHYDRAMINE 129 Wilkinson et al. (1999 - ms) SEDATION - VAS 99 1 DIPHENHYDRAMINE 130A Witek, Jr. et al. (1992) SEDATION - VAS (PC), SSS 99 1 DIPHENHYDRAMINE 131B Witek, Jr. et al. (1995) SEDATION - VAS (PC), SSS 99 1 DIPHENHYDRAMINE 27 Cohen et al. (1984) SEDATION - VAS (PC), SSS 99 1 DIPHENHYDRAMINE 27 Cohen et al. (1984) SEDATION - VAS; on drive day 99 1 DIPHENHYDRAMINE 27 Cohen et al. (1984) SEDATION - VAS; on lab day 99 1 DIPHENHYDRAMINE 26 Mattia et al. (1986) SEDATION - VAS 99 1 DIPHENHYDRAMINE 70 Mohs et al. (1978) SEDATION - Poprited occurrences 99 1 DIPHENHYDRAMINE 94 Preston et al. (1992) SEDATION - DEQ: Alert-Sleepy scale 99 1 DIPHENHYDRAMINE 94 Preston et al. (1992) SEDATION - DEQ: Alert-Sleepy scale	50	N.
129 Wilkinson et al. (1999 - ms) SEDATION - VAS 99 1 DIPHENHYDRAMINE 130A Witek, Jr. et al. (1992) SEDATION - VAS (PC), SSS 99 1 DIPHENHYDRAMINE 130B Witek, Jr. et al. (1992) SEDATION - VAS (PC), SSS 99 1 DIPHENHYDRAMINE 131A Witek, Jr. et al. (1995) SEDATION - VAS (PC), SSS 99 1 DIPHENHYDRAMINE 27 Cohen et al. (1984) SEDATION - VAS; on drive day 99 1 DIPHENHYDRAMINE 27 Cohen et al. (1984) SEDATION - VAS; on lab day 99 1 DIPHENHYDRAMINE 27 Cohen et al. (1984) SEDATION - VAS; on lab day 99 1 DIPHENHYDRAMINE 28 Mattia et al. (1986) SEDATION - VAS 99 1 DIPHENHYDRAMINE 70 Mohs et al. (1978) SEDATION - VAS 99 1 DIPHENHYDRAMINE 71 Moser et al. (1978) SEDATION - 9-pt VAS: tired, dull 99 1 DIPHENHYDRAMINE 94 Preston et al. (1992) SEDATION - DEQ: Alert-Sleepy scale	50	YES
130A Witek, Jr. et al. (1992) SEDATION - VAS (PC), SSS 99 1 DIPHENHYDRAMINE 130B Witek, Jr. et al. (1992) SEDATION - VAS (PC), SSS 99 1 DIPHENHYDRAMINE 131A Witek, Jr. et al. (1995) SEDATION - VAS (PC), SSS 99 1 DIPHENHYDRAMINE 27 Cohen et al. (1984) SEDATION - VAS; on drive day 99 1 DIPHENHYDRAMINE 27 Cohen et al. (1984) SEDATION - VAS; on lab day 99 1 DIPHENHYDRAMINE 28 Mattia et al. (1986) SEDATION - VAS; on lab day 99 1 DIPHENHYDRAMINE 70 Mohs et al. (1978) SEDATION - reported occurrences 99 1 DIPHENHYDRAMINE 71 Moser et al. (1978) SEDATION - 9-pt VAS: tired, dull 99 1 DIPHENHYDRAMINE 94 Preston et al. (1992) SEDATION - DEQ: Alert-Sleepy scale 99 1 DIPHENHYDRAMINE 95 1 DIPHENHYDRAMINE 99 1 DIPHENHYDRAMINE 94 Preston et al. (1992) SEDATION - DEQ: Alert-Sleepy scale<	50	N
131A Witek, Jr. et al. (1995) SEDATION - VAS (PC), SSS 99 1 DIPHENHYDRAMINE 131B Witek, Jr. et al. (1995) SEDATION - VAS (PC), SSS 99 1 DIPHENHYDRAMINE 27 Cohen et al. (1984) SEDATION - VAS; on drive day 99 1 DIPHENHYDRAMINE 27 Cohen et al. (1984) SEDATION - VAS; on lab day 99 1 DIPHENHYDRAMINE 68 Mattila et al. (1986) SEDATION - VAS 99 1 DIPHENHYDRAMINE 70 Mohs et al. (1978) SEDATION - Popt vAS: tired, dull 99 1 DIPHENHYDRAMINE 94 Preston et al. (1992) SEDATION - DEQ: Alert-Sleepy scale 99 1 DIPHENHYDRAMINE 95 1 DIPHENHYDRAMINE 1 DIPHENHYDRAMINE 1 99 1 DIPHENHYDRAMINE 1 1 DIPHENHYDRAMINE 99 1 DIPHENHYDRAMINE 1 1 DIPHENHYDRAMINE 90 1 DIPHENHYDRAMINE 1 1 DIPHENHYDRAMINE 90	50	YES
1318 Witek, Jr. et al. (1995) SEDATION - VAS (PC), SSS 99 1 DIPHENHYDRAMINE	50	YES
27 Cohen et al. (1984) SEDATION - VAS; on drive day 99 1 DIPHENHYDRAMINE 27 Cohen et al. (1984) SEDATION - VAS; on lab day 99 1 DIPHENHYDRAMINE 68 Mattila et al. (1986) SEDATION - VAS 99 1 DIPHENHYDRAMINE 70 Mohs et al. (1978) SEDATION - reported occurrences 99 1 DIPHENHYDRAMINE 71 Moser et al. (1978) SEDATION - 9-pt VAS: tired, dull 99 1 DIPHENHYDRAMINE 94 Preston et al. (1992) SEDATION - DEQ: Alert-Sleepy scale 99 1 DIPHENHYDRAMINE 94 Preston et al. (1989) SEDATION - VAS set of states 99 1 DIPHENHYDRAMINE 94 Preston et al. (1992) SEDATION - DEQ: Alert-Sleepy scale 99 1 DIPHENHYDRAMINE	50	YES
27 Cohen et al. (1984) SEDATION - VAS; on lab day 99 1 DIPHENHYDRAMINE 68 Mattila et al. (1986) SEDATION - VAS 99 1 DIPHENHYDRAMINE 70 Mohs et al. (1978) SEDATION - reported occurrences 99 1 DIPHENHYDRAMINE 71 Moser et al. (1978) SEDATION - 9-pt VAS: tired, dull 99 1 DIPHENHYDRAMINE 94 Preston et al. (1992) SEDATION - DEQ: Alert-Sleepy scale 99 1 DIPHENHYDRAMINE 94 Preston et al. (1992) SEDATION - DEQ: Alert-Sleepy scale 99 1 DIPHENHYDRAMINE 94 Preston et al. (1992) SEDATION - DEQ: Alert-Sleepy scale 99 1 DIPHENHYDRAMINE	50	YES
68 Mattia et al. (1986) 70 Mohs et al. (1978) 71 Moser et al. (1978) 80 SEDATION - Popt VAS: tired, dull 91 Preston et al. (1992) 80 SEDATION - DEQ: Alert-Sleepy scale 92 Preston et al. (1992) 80 SEDATION - DEQ: Alert-Sleepy scale 93 DIPHENHYDRAMINE 94 Preston et al. (1989) 95 DIPHENHYDRAMINE 96 Preston et al. (1992) 80 SEDATION - DEQ: Alert-Sleepy scale 97 DIPHENHYDRAMINE 98 DIPHENHYDRAMINE 99 DIPHENHYDRAMINE 99 DIPHENHYDRAMINE 99 DIPHENHYDRAMINE	100	YES
70 Mohs et al. (1978) 71 Moser et al. (1978) 8 SEDATION - reported occurrences 99 1 DIPHENHYDRAMINE 94 Preston et al. (1992) 8 SEDATION - DEQ: Alert-Sleepy scale 99 1 DIPHENHYDRAMINE	100 100	YES
71 Moser et al. (1978) 94 Preston et al. (1992) 106 Saarialho-Kere et al. (1998) 95 Preston et al. (1992) SEDATION - DEQ: Alert-Sleepy scale 97 Preston et al. (1989) 98 Preston et al. (1992) SEDATION - DEQ: Alert-Sleepy scale 99 1 DIPHENHYDRAMINE 99 1 DIPHENHYDRAMINE 99 1 DIPHENHYDRAMINE	100	YES
94 Preston et al. (1992) SEDATION - DEQ: Alert-Sieepy scale 99 1 DIPHENHYDRAMINE 106 Saarialho-Kere et al. (1989) SEDATION - VAS set of states 99 1 DIPHENHYDRAMINE 94 Preston et al. (1992) SEDATION - DEQ: Alert-Sieepy scale 99 1 DIPHENHYDRAMINE	100	YES
106 Saarialho-Kere et al. (1989) SEDATION - VAS set of states 99 1 DIPHENHYDRAMINE 94 Preston et al. (1992) SEDATION - DEQ: Alert-Sleepy scale 99 1 DIPHENHYDRAMINE	100	N
	100	YES
64 Levander et al. (1985)	200	YES
	20	YES
65 Levander et al. (1991) SEDATION - VAS; 3/7 sets = sedation 99 1 HYDROXYZINE	20	YES
43 Gengo et al. (1987) SEDATION - VAS 99 1 HYDROXYZINE	25	YES
111 Seidel et al. (1987) SEDATION - VAS, Stanford (SSS), POMS 99 1 HYDROXYZINE	25	\ \ \ \ \ \ \ \ \ \ \ \ \ \ \ \ \ \ \
125 Walsh et al. (1992) SEDATION - VAS 99 1 HYDROXYZINE 90 1 TRIPOUIDINE	25 1.35	YES
91 Peck et al. (1975) SEDATION - VAS set of states 99 1 TRIPOLIDINE	1.25	1 .
21 Bye et al. (1974) SEDATION - VAS 99 1 TRIPOLIDINE 28 Cohen et al. (1985) SEDATION - VAS 99 1 TRIPOLIDINE	2.5 2.5	YES
28 Cohen et al. (1985) SEDATION - VAS 99 1 TRIPOLIDINE 48 Hamilton et al. (1982) SEDATION - VAS 99 1 TRIPOLIDINE	2.5	153
76 Nicholson (1979) SEDATION - VAS 99 1 TRIPOLIDINE	2.5	

82	Nicholson & Stone (1986)	SEDATION - VAS	99	1	TRIPOLIDINE	2.5		NO	
21	Bye et al. (1974)	SEDATION - VAS	99	1	TRIPOLIDINE	5	YES		
22	Bye et al. (1977)	SEDATION - VAS	99	1	TRIPOLIDINE	5	YES		
28	Cohen et al. (1985)	SEDATION - VAS	99	1	TRIPOLIDINE	5	YES	- 1	
82	Nicholson & Stone (1986)	SEDATION - VAS	99	1	TRIPOLIDINE	5		NO	
83	Nicholson et al. (1991)	SEDATION - VAS, Stanford (SSS)	99	1	TRIPOLIDINE	5		NO	
91	Peck et al. (1975)	SEDATION - VAS set of states	99	1	TRIPOLIDINE	5	YES	- 1	
121	Valk et al. (1997)	SEDATION - Stanford (SSS)	99	1	TRIPOLIDINE	5	YES	1	
123	Volkerts et al. (1992)	SEDATION - ~VAS (interval scale)	99	1	TRIPOLIDINE	5		NO	
117	Swire et al. (1989)	SEDATION - VAS set of states (Bond & Lader)	99	1	TRIPOLIDINE	7.5	YES	1	
12	Bradley & Nicholson (1986)	SEDATION - VAS Mood assessments	99	1	TRIPOLIDINE	10	YES	1	
14	Bradley & Nicholson (1987)	SEDATION - VAS Mood assessments	99	1	TRIPOLIDINE	10	YES		
15	Brookhuis et al. (1993)	SEDATION - mental activation (sed)	99	1	TRIPOLIDINE	10		NO	
58	Kerr et al. (1994)	SEDATION - VAS	99	1	TRIPOLIDINE	10	YES]	
76	Nicholson (1979)	SEDATION - VAS	99	1	TRIPOLIDINE	10		NO	
77	Nicholson & Stone (1982)	SEDATION - VAS	99	1	TRIPOLIDINE	10	YES		
78	Nicholson et al. (1982)	SEDATION - VAS	99	1	TRIPOLIDINE	10	l	NO WP	
79	Nicholson & Stone (1983)	SEDATION - VAS	99	1	TRIPOLIDINE	10	YES	ļ	
80	Nicholson & Stone (1984)	SEDATION - VAS	99	1	TRIPOLIDINE	10	YES	1	
82	Nicholson & Stone (1986)	SEDATION - VAS	99	1	TRIPOLIDINE	10	YES	-	
104	Rombaut et al. (1991)	SEDATION - VAS set of states	99	1	TRIPOLIDINE	10	YES		
13A	Bradley et al. (1987)	SEDATION - VAS Mood assessments	99	1	TRIPOLIDINE	10	YES	-	
13B	Bradley et al. (1987)	SEDATION - VAS Mood assessments	99	1	TRIPOLIDINE	10	YES		

cont'd... Sheet: SEDATION

cont'd	Sheet: SEDATION Page 2: sorted by Generation, D	RUG, Dose, Ref#, Measure					IMPAIR	MENT?
Refe			النائدة	Cen:	DRUG	Dose mg	YES	
				~	Constant Davis			
				200	Generation Drugs:			
34	Dhorranintra et al. (1986)	SEDATION - VAS & Alertness rating	99	2	ASTEMIZOLE	10		NO
51	Hindmarch & Easton (1986)	SEDATION - VAS set (LARS)	99	2	ASTEMIZOLE	10		NO
77 70	Nicholson & Stone (1982)	SEDATION - VAS	99	2	ASTEMIZOLE	10		NO
78 113	Nicholson et al. (1982)	SEDATION VAS	99	2	ASTEMIZOLE	10		NO
114	Seppala & Savolainen (1982) Simons et al. (1996)	SEDATION - VAS series SEDATION - VAS based on SSS	99 99	2 2	ASTEMIZOLE ASTEMIZOLE	10 10		NO WB
77	Nicholson & Stone (1982)	SEDATION - VAS	99	2	ASTEMIZOLE	20		NO
113	Seppala & Savolainen (1982)	SEDATION - VAS series	99	2	ASTEMIZOLE	30	1	NO
25	Chapman & Rawlins (1982)	SEDATION - VAS	99	2	ASTEMIZOLE	40	ĺ	NO
44	Gengo et al. (1990)	SEDATION - VAS, Stanford (SSS)	99	2	CETIRIZINE	5		NO
84	Nicholson & Turner (1998)	SEDATION - VAS, Stanford (SSS)	99	2	CETIRIZINE	5	YES	1
111	Seidel et al. (1987)	SEDATION - VAS, Stanford (SSS), POMS	99	2	CETIRIZINE	5		NO
6 36	Betts et al. (1989)	SEDATION - VAS set	99	2	CETIRIZINE	10		NO
36 43	Doms et al. (1988) Gengo et al. (1987)	SEDATION - VAS & ratings	99	2	CETIRIZINE	10	1	NO
44	Gengo et al. (1990)	SEDATION - VAS SEDATION - VAS, Stanford (SSS)	99 99	2 2	CETIRIZINE CETIRIZINE	10 10		NO NO
65	Levander et al. (1991)	SEDATION - VAS; 3/7 sets = sedation	99	2	CETIRIZINE	10		NO
84	Nicholson & Turner (1998)	SEDATION - VAS, Stanford (SSS)	99	2	CETIRIZINE	10	YES	
89	Pechadre et al. (1988)	SEDATION - VAS	99	2	CETIRIZINE	10		NO
90	Pechadre et al. (1991)	SEDATION - VAS	99	2	CETIRIZINE	10		NO
95 110	Ramaekers et al. (1992)	SEDATION - VAS	99	2	CETIRIZINE	10		NO WP
110 · 111	Schweitzer et al. (1994) Seidel et al. (1987)	SEDATION - VAS SEDATION - VAS, Stanford (SSS), POMS	99 99	2 2	CETIRIZINE	. 10		NO
114	Simons et al. (1996)	SEDATION - VAS, Startlord (SSS), POMS	99	2	CETIRIZINE CETIRIZINE	10 10	YES	NO
123	Volkerts et al. (1992)	SEDATION - ~VAS (interval scale)	99	2	CETIRIZINE	10	150	NO
125	Walsh et al. (1992)	SEDATION - VAS	99	2	CETIRIZINE	10	1	NO WP
6	Betts et al. (1989)	SEDATION - VAS set	99	2	CETIRIZINE	20	1	NO
33	De Roeck et al. (1990)	SEDATION - Stanford Sleepiness Scale	99	2	CETIRIZINE	20		NO?
43	Gengo et al. (1987)	SEDATION - VAS	99	2	CETIRIZINE	20		NO
44 84	Gengo et al. (1990) Nicholson & Turner (1998)	SEDATION VAS Stanford (SSS)	99	2	CETIRIZINE	20		NO
111	Seidel et al. (1987)	SEDATION - VAS, Stanford (SSS) SEDATION - VAS, Stanford (SSS), POMS	99 99	2	CETIRIZINE CETIRIZINE	20 20	YES	NO
14	Bradley & Nicholson (1987)	SEDATION - VAS Mood assessments	99	2	LORATADINE	10	ļ	NO
37	Englisch et al. (1996)	SEDATION - VAS	99	2	LORATADINE	10		NO
42	Gaillard et al. (1988)	SEDATION - VAS scales	99	2	LORATADINE	10		NO
57 75	Kaye et al. (1997)	SEDATION - Stanford SSS, VAS, Moods	99	2	LORATADINE	10	1	NO
90	Neves-Pinto et al. (1992) Pechadre et al. (1991)	SEDATION - reported Sx per list SEDATION - VAS	99	2	LORATADINE	10		NO
95	Ramaekers et al. (1992)	SEDATION - VAS	99 99	2 2	LORATADINE LORATADINE	10	1	NO
109	Schaffler et al. (1994)	SEDATION - VAS, wakefulness	99	2	LORATADINE	10 10	1	NO NO
114	Simons et al. (1996)	SEDATION - VAS based on SSS	99	2	LORATADINE	10		NO WB
121	Valk et al. (1997)	SEDATION - Stanford (SSS)	99	2	LORATADINE	10		NO
127	Wilkinson & Moskowitz (1990)	SEDATION - POMS	99	2	LORATADINE	10		NO
133 14	Comer et al. (1998)	SEDATION - VAS lines in 50 set	99	2	LORATADINE	10	1	NO
33	Bradley & Nicholson (1987) De Roeck et al. (1990)	SEDATION - VAS Mood assessments SEDATION - Stanford Sleepiness Scale	99	2	LORATADINE	20		NO
133	Corner et al. (1998)	SEDATION - Startlord Steepiness Scale SEDATION - VAS lines in 50 set	99	2	LORATADINE LORATADINE	20 20		NO
14	Bradley & Nicholson (1987)	SEDATION - VAS Mood assessments	99	2	LORATADINE	20 40	1	NO NO
90	Pechadre et al. (1991)	SEDATION - VAS	99	2	LORATADINE	40	1	NO
6	Betts et al. (1989)	SEDATION - VAS set	99	2	TERFENADINE	60		NO
7 26	Bhatti & Hindmarch (1989)	SEDATION - VAS	99	2	TERFENADINE	60		NO
39	Clarke & Nicholson (1978) Fink et al. (1979)	SEDATION - VAS SEDATION - Alertness rating	99	2	TERFENADINE	60		NO bP
42	Gaillard et al. (1988)	SEDATION - Aleitness rating	99 99	2 2	TERFENADINE TERFENADINE	60 60		NO
58	Kerr et al. (1994)	SEDATION - VAS	99	2	TERFENADINE	60		NO NO
61	Kulshrestha et al. (1978)	SEDATION - VAS for Sedation	99	2	TERFENADINE	60		NO
69	Meador et al. (1989)	SEDATION - reported occurrences	99	2	TERFENADINE	60		NO
71 77	Moser et al. (1978)	SEDATION - 9-pt VAS: tired, dull	99	2	TERFENADINE	60		NO
77 78	Nicholson & Stone (1982) Nicholson et al. (1982)	SEDATION VAS	99	2	TERFENADINE	60		NO
79	Nicholson & Stone (1983)	SEDATION - VAS SEDATION - VAS	99	2	TERFENADINE	60	1	NO
82	Nicholson & Stone (1986)	SEDATION - VAS	99 99	2 2	TERFENADINE TERFENADINE	60 60		NO
89	Pechadre et al. (1988)	SEDATION - VAS	99	2	TERFENADINE	60		NO NO
97	Reinberg et al. (1978)	SEDATION - (~VAS rectangle 22cm)	99	2	TERFENADINE	60		NO bP
114	Simons et al. (1996)	SEDATION - VAS based on SSS	99	2	TERFENADINE	60		NO wB
117	Swire et al. (1989)	SEDATION - VAS set of states (Bond & Lader)	99	2	TERFENADINE	60		NO
119 120	Tharion et al. (1994)	SEDATION - POMS, SX Q	99	2	TERFENADINE	60		NO
120	Unchern et al. (1986) Volkerts et al. (1992)	SEDATION - 7-pt ratings & Sx report	99	2	TERFENADINE	60		NO
123	Volkerts et al. (1992)	SEDATION - ~VAS (interval scale)	99	2	TERFENADINE	60	1	NO

130A	Witek, Jr. et al. (1992)	SEDATION - VAS (PC), SSS	99	2	TERFENADINE	60	NO
131A	Witek, Jr. et al. (1995)	SEDATION - VAS (PC), SSS	99	2	TERFENADINE	60	NO
6	Betts et al. (1989)	SEDATION - VAS set	99	2	TERFENADINE	120	NO
7	Bhatti & Hindmarch (1989)	SEDATION - VAS	99	2	TERFENADINE	120	NO
71	Moser et al. (1978)	SEDATION - 9-pt VAS: tired, dull	99	2	TERFENADINE	120	NO
74	Murri et al. (1986)	SEDATION - Stanford (SSS)	99	2	TERFENADINE	120	NO
82	Nicholson & Stone (1986)	SEDATION - VAS	99	2	TERFENADINE	120	NO
123	Volkerts et al. (1992)	SEDATION - ~VAS (interval scale)	99	2	TERFENADINE	120	NO
7	Bhatti & Hindmarch (1989)	SEDATION - VAS	99	2	TERFENADINE	240	NO
71	Moser et al. (1978)	SEDATION - 9-pt VAS: tired, dull	99	2	TERFENADINE	240	NO

sorted by Generation, Drug, Dose, Ref#, SC#

	sorted by Generation,	Drug, Dose, Ref#, SC#					1	IMPAIRM	ENT?
Reff	REFERENCE	TASK (or Subjective SEDATION)	SCII.	(eskelle	Gen	DRUG	Dase: mg	YES	
					1st	Generation Drugs:			
8	Biehl (1979)	DRIVING SIMULATOR - very basic	18	777	1	CHLORPHENIRAMINE	4	YES	
124	· · · · · · · · · · · · · · · · · · ·	DRIVING SIMOLATOR - Very basic	1R	~ 1hr	1	CLEMASTINE	2	YES	
122	` '	DRIVING - Actual, Highway circuit		~ 1hr	1	CLEMASTINE	3	YES	ı
27	Cohen et al. (1984)	DRIVING - off-road, circuit		15 min	1	DIPHENHYDRAMINE	25		NO
27	Cohen et al. (1984)	DRIVING - off-road, circuit		15 min	1	DIPHENHYDRAMINE	50		NO
44	Gengo et al. (1990)	DRIVING SIMULATOR - Doron, 2 diff. runs		7 min runs	1	DIPHENHYDRAMINE	50	YES	1
96	Ramaekers et al. (1994)	DRIVING - Actual, Car following test	1R	12 min	1	DIPHENHYDRAMINE	50	YES	H
96	Ramaekers et al. (1994)	DRIVING - Actual, Highway circuit	1R	~1hr	1	DIPHENHYDRAMINE	50	YES	- 1
27	Cohen et al. (1984)	DRIVING - off-road, circuit	1C	15 min	1	DIPHENHYDRAMINE	100		NO
55	Irving & Jones (1992)	HAZARD PERCEPTION - Sim traffic scenes	1?	12 min?	1	TRIPOLIDINE	2.5	li .	NO
55	Irving & Jones (1992)	SPEED PERCEPTION - Sim traffic scenes	1?	12 min	1	TRIPOLIDINE	2.5	1	NO
55	Irving & Jones (1992)	DRIVING - Actual, Closed course	1C	15 min	1	TRIPOLIDINE	2.5	Ĭ	NO
55	Irving & Jones (1992)	DRIVING - SIMULATOR	18	15 min	1	TRIPOLIDINE	2.5		NO
55	Irving & Jones (1992)	SPEED PERCEPTION - Sim traffic scenes	1?	12 min	1	TRIPOLIDINE	5	l	NO
55	Irving & Jones (1992)	HAZARD PERCEPTION - Sim traffic scenes	17	12 min?	1	TRIPOLIDINE	5	I	NO
55	Irving & Jones (1992)	DRIVING - Actual, Closed course	1C	15 min	1	TRIPOLIDINE	5		NO
55	Irving & Jones (1992)	DRIVING - SIMULATOR	1	15 min	1	TRIPOLIDINE	5	ii	NO
121	Valk et al. (1997)	Multi-Attribute Task Battery (MAT) - on PC		10 min	1	TRIPOLIDINE	5	YES	
123	Volkerts et al. (1992)	DRIVING - Actual, Highway circuit	1R	75 min	1	TRIPOLIDINE	5	YES	
15	Brookhuis et al. (1993)	DRIVING - on road; weaving test	1R		1	TRIPOLIDINE	10	V=0	NO
15	Brookhuis et al. (1993)	DRIVING - on road; car-following test	1R	45-12	7	TRIPOLIDINE	10	YES YES	
. 86A	O'Hanlon et al. (1988)	DRIVING - Actual, Highway circuit DRIVING - Actual, Highway 100km circuit	1R 1R	1hr+?	1	TRIPOLIDINE TRIPOLIDINE	10 10	YES	
99A	Riedel et al. (1990)	SDRIVING - Actual, Highway Tookin circuit	ır.	1 hr	'	IKIFOLIDINE	10	150	
					2nd	Generation Drugs:			l
							_		
44	Gengo et al. (1990)	DRIVING SIMULATOR - Doron, 2 diff. runs	15	7 min runs		CETIRIZINE	5	ı	NO
6	Betts et al. (1989)	DRIVING circuit - slalom & gap acceptance	1C	L .	2	CETIRIZINE	10	1	NO .
44	Gengo et al. (1990)	DRIVING SIMULATOR - Doron, 2 diff. runs	15	7 min runs		CETIRIZINE	10	V-6	NO
95 123	Ramaekers et al. (1992)	DRIVING - Actual, Circuit on highway	1R 1R	~1hr 75 min	2	CETIRIZINE CETIRIZINE	10 10	YES	NO
6	Volkerts et al. (1992) Betts et al. (1989)	DRIVING - Actual, Highway circuit DRIVING circuit - slalom & gap acceptance	H	75 11111	2	CETIRIZINE	20	YES	NO
44	Gengo et al. (1990)	DRIVING SIMULATOR - Doron, 2 diff. runs	15	7 min runs	_		20	1	NO
122	Vermeeren & O'Hanion (1998)	DRIVING - Actual, Highway circuit	1R	~ 1hr	2	FEXOFENADINE	120		NO
122	Vermeeren & O'Hanion (1998)	DRIVING - Actual, Highway circuit	1R	~ 1hr	2	FEXOFENADINE	240	H	NO
75	Neves-Pinto et al. (1992)	FLIGHT SIMULATOR - observer ratings	18		2	LORATADINE	10		NO
95	Ramaekers et al. (1992)	DRIVING - Actual, Circuit on highway	1R	~1hr	2	LORATADINE	10	l	NO
121	Valk et al. (1997)	Multi-Attribute Task Battery (MAT) - on PC	15	10 min	2	LORATADINE	10		NO
86A	O'Hanion et al. (1988)	DRIVING - Actual, Highway circuit	1R	1hr+?	2	LORATADINE	10		NO
99A	Riedel et al. (1990)	DRIVING - Actual, Highway 100km circuit	1R	1 hr	2	LORATADINE	10	l	NO
99B	Riedel et al. (1990)	DRIVING - Actual, Highway 100km circuit	1R	1 hr	2		10		NO
99A	Riedel et al. (1990)	DRIVING - Actual, Highway 100km circuit	1R	1 hr	2		20	ı	NO -
6	Betts et al. (1989)	DRIVING circuit - slalom & gap acceptance			2	TERFENADINE	60		NO
7	Bhatti et al. (1989)	SIMULATED DRIVING TASK (SDT)	15	?	2	TERFENADINE	60		NO
96 06	Ramaekers et al. (1994)	DRIVING - Actual, Highway circuit	1R	~1hr	2	TERFENADINE	60	YES	
96 123	Ramaekers et al. (1994)	DRIVING - Actual, Car following test	1R	12 min	2		60 60		NO
86A	Volkerts et al. (1992) O'Hanlon et al. (1988)	DRIVING - Actual, Highway circuit DRIVING - Actual, Highway circuit	1R 1R	75 min 1hr+?	2		60 60		NO NO
99A	Riedel et al. (1990)	DRIVING - Actual, Highway 100km circuit	1R	1 hr	2		60		NO
6	Betts et al. (1989)	DRIVING circuit - slalom & gap acceptance	ti .	I	2		120		NO
7	Bhatti et al. (1989)	SIMULATED DRIVING TASK (SDT)	15	7	2		120	l	NO
96	Ramaekers et al. (1994)	DRIVING - Actual, Highway circuit	1R	-1hr	2		120	II.	NO
96	Ramaekers et al. (1994)	DRIVING - Actual, Car following test	1R	12 min	2		120	ĺ	NO
123	Volkerts et al. (1992)	DRIVING - Actual, Highway circuit	1R	75 min	2		120		NO
99B	Riedel et al. (1990)	DRIVING - Actual, Highway 100km circuit	1R	1 hr	2		120		NO
7	Bhatti et al. (1989)	SIMULATED DRIVING TASK (SDT)	15	?	2		240	YES	
96	Ramaekers et al. (1994)	DRIVING - Actual, Highway circuit	1R	~1hr	2		240	-	NO
96	Ramaekers et al. (1994)	DRIVING - Actual, Car following test	1R	12 min	2	TERFENADINE	240		NO
		1	H	ı				YES:	

Summary: 1st generation drugs: 47.83% 2nd generation drugs: 12.50%

Page 2: s	orted by Generation, DRUG, Dos	e, Ref#, SC#.						IMPAIRN	
	MERCHANIC COMMERCE	TASK	8. C. #	Ouration	Sen	DRUG	Dose: mg	YES	NO
					1st	Generation Drugs:			1
8	Biehl (1979)	FINGER TAPPING	2T	30sec	1	CHLORPHENIRAMINE	4	YES	
35		Glass Bead Picking (percept-motor)	2D	brief	1	CHLORPHENIRAMINE	4	1	NO
40	Franks et al. (1978)	Vienna Determination Apparatus	2?		1	CHLORPHENIRAMINE	4	YES	1
40	Franks et al. (1978)	STANDING STEADINESS	2B		1	CHLORPHENIRAMINE	4	YES	
40	Franks et al. (1978)	MANUAL DEXTERITY	2D 2D	20 sec x2	1	CHLORPHENIRAMINE CHLORPHENIRAMINE	4	1	NO NO
120 131B	Unchern et al. (1986) Witek, Jr. et al. (1995)	Plug Board (put pins in holes) Hand Steadiness (PC)	2B	v. brief	1	CHLORPHENIRAMINE	4		NO
63	Lee et al. (1988)	FINGER TAPPING	H	v. brief	1	CHLORPHENIRAMINE		YES	
25	Chapman & Rawlins (1982)	Letter Cancellation	2	v.brief	1	CHLORPHENIRAMINE	16	YES	1
59	Khosla et al. (1993)	Digit Cancellation Task (DCT)	2	v brief	1	CHLORPHENIRAMINE		1	NO wB
31	Day et al. (1972)	HAND-EYE COORDINATION	2		1	CLEMASTINE	1		NO
41	Franks et al. (1979)	STANDING STEADINESS	2B 2D		1	CLEMASTINE CLEMASTINE	1	İ	NO NO
41 97	Franks et al. (1979)	MANUAL DEXTERITY EYE-HAND SKILL Test (bearings in tube)	2D 2D	v. brief	1	CLEMASTINE	1		NO
64	Reinberg et al. (1978) Levander et al. (1985)	FINGER TAPPING - index; atternating 2 fingers	2T	v. brief	1	CLEMASTINE	3	YES	
97	Reinberg et al. (1978)	EYE-HAND SKILL Test (bearings in tube)	2D	v. brief	1	CLEMASTINE	3		NO
27	Cohen et al. (1984)	BODY SWAY - antero-posterior	2B	3 min	1	DIPHENHYDRAMINE	25	YES	
30	Curran et al. (1998)	SYMBOL COPYING - motor comp of DSST	2	90 sec	1	DIPHENHYDRAMINE	25	1	NO
30	Curran et al. (1998)	DIGIT CANCELLATION	2	brief	1	DIPHENHYDRAMINE	25 25		NO NO
30	Curran et al. (1998)	FINGER TAPPING	2T 2D	60 sec 20 sec x2	1	DIPHENHYDRAMINE DIPHENHYDRAMINE	25 25	1	NO
120 131B	Unchem et al. (1986) Witek, Jr. et al. (1995)	Plug Board (put pins in holes) Hand Steadiness (PC)	2B	v. brief	1	DIPHENHYDRAMINE	25	YES	,,,,
4	Berlinger et al. (1982)	FINGER TAPPING	2T	2 min	1	DIPHENHYDRAMINE	50	1	NO
24	Carruthers et al. (1978)	FINGER TAPPING	2T	50 sec	1	DIPHENHYDRAMINE	50	ļ	NO
27	Cohen et al. (1984)	BODY SWAY - antero-posterior	2B	3 min	1	DIPHENHYDRAMINE	50	YES	
29	Cohen et al. (1987)	BODY SWAY - antero-posterior	2B	2 min	1	DIPHENHYDRAMINE	50		NO
30	Curran et al. (1998)	DIGIT CANCELLATION SYMBOL COPYING - motor comp of DSST	2	brief 90 sec	1	DIPHENHYDRAMINE	50 50		NO NO
30 30	Curran et al. (1998) Curran et al. (1998)	FINGER TAPPING	2T	60 sec	1	DIPHENHYDRAMINE	50	YES	140
56	Katz et al. (1998)	FINGER TAPPING	2T	brief	1	DIPHENHYDRAMINE	50		NO
116	Spector et al. (1980)	FINGER TAPPING - alternating area	2T	3.5min	1	DIPHENHYDRAMINE	50	1	NO
130A	Witek, Jr. et al. (1992)	Hand Steadiness (PC)	2B	v. brief	1	DIPHENHYDRAMINE	50	YES	
130B	Witek, Jr. et al. (1992)	Hand Steadiness (PC)	2B	v. brief	1	DIPHENHYDRAMINE	50	YES	
131A	Witek, Jr. et al. (1995)	Hand Steadiness (PC)	2B	v. brief	1	DIPHENHYDRAMINE	50 50	YES	
131B 27	Witek, Jr. et al. (1995)	Hand Steadiness (PC) BODY SWAY - antero-posterior	2B 2B	v. brief 3 min	1	DIPHENHYDRAMINE DIPHENHYDRAMINE	100	YES	
71	Cohen et al. (1984) Moser et al. (1978)	PSYCHOMOTOR TASKS (set of 5)	2	511111	1	DIPHENHYDRAMINE	100		NO
94	Preston et al. (1992)	BALANCE - Time keep foot raised; eyes closed	2B	2 min	1	DIPHENHYDRAMINE	100		NO
106	Saarialho-Kere et al. (1989)	BODY SWAY	2B	v. brief	1	DIPHENHYDRAMINE	100	-	NO
106	Saarialho-Kere et al. (1989)	FINGER TAPPING	2T	1 min	1	DIPHENHYDRAMINE	100		NO
94	Preston et al. (1992)	BALANCE - Time keep foot raised; eyes closed	2B	2 min	1	DIPHENHYDRAMINE	200	YES	
64 65	Levander et al. (1985)	FINGER TAPPING - index; alternating 2 fingers FINGER TAPPING - index; alternating 2 fingers	2T 2T	v. brief v. brief	1	HYDROXYZINE HYDROXYZINE	20 20	YES	NO
21	Levander et al. (1991) Bye et al. (1974)	FINGER TAPPING - Index, alternating 2 imgers	2T	1 min	1	TRIPOLIDINE	2.5	YES	140
48	Hamilton et al. (1982)	FINGER TAPPING	2T	60 sec	1	TRIPOLIDINE	2.5		NO
21	Bye et al. (1974)	FINGER TAPPING	2T	1 min	1	TRIPOLIDINE	5	YES	
22	Bye et al. (1977)	FINGER TAPPING	2T	60 sec	1	TRIPOLIDINE	5	YES	
78	Nicholson et al. (1982)	CANCELLATION Task - (P&P, letters)	2	5 min	1	TRIPOLIDINE	10		NO
80	Nicholson & Stone (1984)	SYMBOL COPYING - motor comp of DSST	2	1 min	1	TRIPOLIDINE	10 10	YES	
82	Nicholson & Stone (1986)	SYMBOL COPYING - motor comp of DSST	-	1 min-	1	TRIPOLIDINE	10	123	
				1	2nd	Generation Drugs:			
			Ĭ			-			
34	Dhorranintra et al. (1986)	Glass Bead Picking (percept-motor)	2D	brief	2	ASTEMIZOLE	10	1	NO
78 113	Nicholson et al. (1982)	CANCELLATION Task - (P&P, letters)	2	5 min 1	2	ASTEMIZOLE	10 10		NO
113 113	Seppala & Savolainen (1982) Seppala & Savolainen (1982)	BODY SWAY - lateral & sagittal; electronic. FINGER TAPPING - hand counter	2B 2T	40 sec 30 sec	2	ASTEMIZOLE ASTEMIZOLE	10 10		NO NO
113	Seppala & Savolainen (1982)	BODY SWAY - lateral & sagittal; electronic.	2B	40 sec	2	ASTEMIZOLE	30	1	NO
113	Seppala & Savolainen (1982)	FINGER TAPPING - hand counter	2T	30 sec	2	ASTEMIZOLE	30		NO
25	Chapman & Rawlins (1982)	Letter Cancellation	2	v.brief	2	ASTEMIZOLE	40		NO
36	Doms et al. (1988)	Bourdon Wiersma Test - p/p attention	2	5 min	2	CETIRIZINE	10		NO
36 65	Doms et al. (1988)	Crawford Small Parts Dexterity Test	2D	?	2	CETIRIZINE	10	1	NO
65 71	Levander et al. (1991) Moser et al. (1978)	FINGER TAPPING - index; alternating 2 fingers PSYCHOMOTOR TASKS (see of 5)	2T 2	v. brief	2		10 60	1	NO NO
71	Moser et al. (1978) Nicholson et al. (1982)	PSYCHOMOTOR TASKS (set of 5) CANCELLATION Task - (P&P, letters)	2	5 min	2		60	1	NO NO
82	Nicholson & Stone (1986)	SYMBOL COPYING - motor comp of DSST	2	1 min	2		60	1	NO
97	Reinberg et al. (1978)	EYE-HAND SKILL Test (bearings in tube)	2D	v. brief	2		60		NO
120	Unchern et al. (1986)	Plug Board (put pins in holes)	2D	20 sec x2			60		NO
130A		Hand Steadiness (PC)	2B	v. brief	2		60		NO
131A		Hand Steadiness (PC)	2B	v. brief	2		60		NO
71	Moser et al. (1978)	PSYCHOMOTOR TASKS (set of 5)	2	1 min	2		120 120		NO NO
82 71	Nicholson & Stone (1986) Moser et al. (1978)	SYMBOL COPYING - motor comp of DSST PSYCHOMOTOR TASKS (set of 5)	2 2	11 min	2		120 240		NO NO
/ 1	WIUGE EL &I. (18/0)	BUCK TOUCHOUS LAUNG (agt 01.9)	g Z	В		I EIN EINAUINE	240	ŧ	110

TABLE 7
PÉRCEPTION - Summary of impairment findings as a function of DRUG and Dose - ACUTE DOSING only

SC#3

Page 2: sorted by Generation, DRUG, Dose, Ref#, SC#.

	Page 2: sorted by Generation, L	, 100, 200, 10m, 00m.						IMPAIR	
Reff	REPERENCE	TASK		Duration	Gen	DRUG	Cose: mg	YES	NO
					1st	Generation Drugs:			
8	Biehl (1979)	TACHISTOSCOPE - 4 slides of 16 ltrs	3	very brief	1	CHLORPHENIRAMINE	4	Į	NO
	Franks et al. (1978)	PERCEPTUAL SPEED	3	<u>[</u>	1	CHLORPHENIRAMINE	4	ĺ	NO
	Franks et al. (1979)	PERCEPTUAL SPEED	3	1	1	CLEMASTINE	1	l	NO
	Seppala et al. (1981)	TIME ANTICIPATION - Est speed of moving light	3?	v. brief	1	CLEMASTINE	1	ĺ	NO
	Seppala et al. (1981)	VISUAL SEARCH - (they say "D-A"?)	3VS	5 min	1	CLEMASTINE	1	l	NO
	Katz et al. (1998)	Pattern Recognition - spatial perception	3	brief	1	DIPHENHYDRAMINE	25	1	NO
	Burns & Moskowitz (1993)	VISUAL SEARCH - SCRI	3VS	6 min	1	DIPHENHYDRAMINE	25	YES	;
	Burns & Moskowitz (1993)	VISUAL SEARCH - SCRI	3VS	6 min	1	DIPHENHYDRAMINE	25	1	NO
	Moskowitz & Burns (1988)	VISUAL SEARCH - SCRI	3VS	6 min	1	DIPHENHYDRAMINE	50	YES	
	Sands et al. (1997)	Pattern Recognition - spatial perception	3?	brief	1	DIPHENHYDRAMINE	50	YES	
	Sands et al. (1997)	Pattern Recognition - spatial perception	37	brief	1	DIPHENHYDRAMINE	75	YES	
	Mohs et al. (1978)	TIME PRODUCTION Task (time estimates)	3	5-10 min	1	DIPHENHYDRAMINE	100	YES	
	Mohs et al. (1978)	VISUAL SEARCH (t-scope, digits)	3VS	20 min	1	DIPHENHYDRAMINE	100	1	NO
	Saarialho-Kere et al. (1989)	VISUAL SEARCH - (they say "D-A"?)	3VS	5 min	1	DIPHENHYDRAMINE	100	1	NO
	Bye et al. (1974)	VISUAL SEARCH	378	30 min	1	TRIPOLIDINE	2.5	ì	NO
	Bye et al. (1974)	VISUAL SEARCH	378	30 min	1	TRIPOLIDINE	5	1	NO
	Volkerts et al. (1992)	Visual Discrimination (Letter or Digit)	3	~10 min	1	TRIPOLIDINE	5	YES	
					2nd	Generation Drugs:			
113	Seppala & Savolainen (1982)	TIME ANTICIPATION - Est speed of moving light	3?	v. brief	2	ASTEMIZOLE	10		NO
_	Seppala & Savolainen (1982)	TIME ANTICIPATION - Est speed of moving light	3?	v. brief	2	ASTEMIZOLE	30	1	NO
	Volkerts et al. (1992)	Visual Discrimination (Letter or Digit)	3	-10 min	2	CETIRIZINE	10		NO
	Moskowitz & Burns (1988)	VISUAL SEARCH - SCRI	3VS	6 min	2	TERFENADINE	60	1	NO bP
	Volkerts et al. (1992)	Visual Discrimination (Letter or Digit)	3	~10 min	2	TERFENADINE	60		NO
	Burns & Moskowitz (1993)	VISUAL SEARCH - SCRI	378	6 min	2	TERFENADINE	60	1	NO
	Burns & Moskowitz (1993)	VISUAL SEARCH - SCRI	3VS	6 min	2	TERFENADINE	60	1	NO
	Volkerts et al. (1992)	Visual Discrimination (Letter or Digit)	3	~10 min	2	TERFENADINE	120	1	NO
	Burns & Moskowitz (1993)	VISUAL SEARCH - SCRI	3VS	6 min	2	TERFENADINE	120		NO
	, ,	•		**				1	

Sheet: VISUAL_CFF

VISUAL FUNCTIONS TABLE 8A.

Page 2: sorted by SC#, Generation, DRUG, Dose, Ref#

00007-2007-77000		~	V					IMPAIR	MENT?
Ref#	REFERENCE	TASK (or Subjective SEDATION)		Duration	Gen	DRUG	Dose mg	YES	NO
		Concension			1st	Generation Drugs:			
31 29	Day et al. (1972) Cohen et al. (1987)	VISUAL FUNCTION TESTS (5 types) SACCADIC EYE MOVEMENTS	4	5 min 2	1	CLEMASTINE	1		NO
29	Cohen et al. (1987)	SMOOTH PURSUIT EYE MOVEMENTS	4	-5 min? -5 min?	1	DIPHENHYDRAMINE	50	YES	
68	Mattila et al. (1986)	MADDOX WING (extraocular muscles)	4	v. brief	1	DIPHENHYDRAMINE	50	Ì	NO
106	Saarialho-Kere et al. (1989)	MADDOX WING (extraocular muscles)	4	v. brief	4	DIPHENHYDRAMINE DIPHENHYDRAMINE	100		NO WB
9	Blom et al. (1992)	SACCADIC EYE MOVEMENT - SEM-K	4	v. bnei	4	HYDROXYZINE	100	V=0	NO
12	Bradley & Nicholson (1986)	DYNAMIC VISUAL ACUITY	4	-5 min	- 1		30	YES	
14	Bradley & Nicholson (1987)	DYNAMIC VISUAL ACUITY	4	~5 min		TRIPOLIDINE	10	YES	J
78	Nicholson et al. (1982)	DYNAMIC VISUAL ACUITY - DVA (Landolt C rings)	4	v. brief	4	TRIPOLIDINE	10	YES	
78	Nicholson et al. (1982)	PUPILLARY DIAMETER (TV pupillometer)	4	8	٦	TRIPOLIDINE	10	YES	
79	Nicholson & Stone (1983)	DYNAMIC VISUAL ACUITY - DVA (Landolt C rings)	4	v. brief	1	TRIPOLIDINE	10		NO
80	Nicholson & Stone (1984)	DYNAMIC VISUAL ACUITY - DVA (Landoit C rings)	4	v. brief	1	TRIPOLIDINE	10	YES	
82	Nicholson & Stone (1986)	DYNAMIC VISUAL ACUITY - DVA (Landoit C rings)	4	v. brief v. brief	1	TRIPOLIDINE TRIPOLIDINE	10	YES	
13A	Bradley et al. (1987)	DYNAMIC VISUAL ACUITY	4	v. brier -5 min	1	· · · · · · · · · · · · · · · · · · ·	10	YES	,
13B	Bradley et al. (1987)	DYNAMIC VISUAL ACUITY	4	-5 min	1	TRIPOLIDINE TRIPOLIDINE	10 10	YES	
	2.00.0, 0.0 (1007)	DITAMIO VIGORE ACOTT	~	-5 min	'	TRIPOLIDINE	10	TES	
	•				2nd	Generation Drugs:			
78	Nicholson et al. (1982)	DYNAMIC VISUAL ACUITY - DVA (Landoit C rings)	4	v. brief	2	ASTEMIZOLE	10		NO
78	Nicholson et al. (1982)	PUPILLARY DIAMETER (TV pupillometer)	4	v. brief	2	ASTEMIZOLE	10	l	NO
6	Betts et al. (1989)	VISION TEST (Visual field index)	4	1	2	CETIRIZINE	10		NO
6	Betts et al. (1989)	VISION TEST (Visual field index)	4		2	CETIRIZINE	20		NO
14	Bradley & Nicholson (1987)	DYNAMIC VISUAL ACUITY	4	~5 min	2	LORATADINE	10	1	NO
37	Englisch et al. (1996)	VISUAL FUNCTIONS - in Oculodynamic test	4	20 min	2	LORATADINE	10		NO
109	Schaffler et al. (1994)	Oculodynamic Test (ODT)- EOG measures	4	20 min	2	LORATADINE	10	j	NO
14	Bradley & Nicholson (1987)	DYNAMIC VISUAL ACUITY	4	-5 min	2	LORATADINE	20	1	NO
14	Bradley & Nicholson (1987)	DYNAMIC VISUAL ACUITY	4	~5 min	2	LORATADINE	40	YES	
6	Betts et al. (1989)	VISION TEST (Visual field index)	4	1	2	TERFENADINE	60		NO
78	Nicholson et al. (1982)	PUPILLARY DIAMETER (TV pupillometer)	4	v. brief	2	TERFENADINE	60	1	NO
78	Nicholson et al. (1982)	DYNAMIC VISUAL ACUITY - DVA (Landolt C rings)	4	v. brief	2	TERFENADINE	60		NO
79	Nicholson & Stone (1983)	DYNAMIC VISUAL ACUITY - DVA (Landolt C rings)	4	v. brief	2	TERFENADINE	60		NO
82	Nicholson & Stone (1986)	DYNAMIC VISUAL ACUITY - DVA (Landolt C rings)	4	v. brief	2	TERFENADINE	60		NO
6	Betts et al. (1989)	VISION TEST (Visual field index)	4		2	TERFENADINE	120		NO
82	Nicholson & Stone (1986)	DYNAMIC VISUAL ACUITY - DVA (Landolt C rings)	4	v. brief	2	TERFENADINE	120	I	NO

SC#4 VISUAL FUNCTIONS & CFF - Summary of impairment findings as a function of DRUG and Dose - ACUTE DOSING only

Sheet: VISUAL_CFF

continued...

CRITICAL FLICKER FUSION

TABLE 8B.

Page 2: sorted by SC#, Generation, DRUG, Dose, Ref#

			**************************************	~,,,,,,,,,,,,,,,,,,,,,,,,,,,,,,,,,,,,,,	8 89 48 88 88	OEUG		YES	NO
lef#	REFERENCE	TASK (or Subjective SEDATION)	35 C # S	Duration	1 Gen	DRUG	Dose mg	888.8.2.888.8	888
					1st	Generation Drugs:			
61	Kuishrestha et al. (1978)	CRITICAL FLICKER FUSION - CFF	4C	v. brief	1	CHLORPHENIRAMINE	4		NO
63	Lee et al. (1988)	CRITICAL FLICKER FUSION - CFF	4C	v. brief	1	CHLORPHENIRAMINE	12		NO
59		CRITICAL FLICKER FUSION (CFF)	4C	v brief	1	CHLORPHENIRAMINE	16		NO w
93	, ,	CRITICAL FLICKER FUSION - CFF	4C	v. brief	1	CLEMASTINE	1		NC
112	Seppala et al. (1981)	CRITICAL FLICKER FUSION - CFF	4C	v. brief	1	CLEMASTINE	1		NC
87	Patat et al. (1994)	CRITICAL FLICKER FUSION - CFF	4C	v. brief	1	CLEMASTINE	2	YES	
93	Pishkin et al. (1983)	CRITICAL FLICKER FUSION - CFF	4C	v. brief	1	CLEMASTINE	2		NC
124	Vuurman et al. (1994)	CRITICAL FLICKER FUSION - CFF	4C	6 min	1	CLEMASTINE	2	YES	
30	Curran et al. (1998)	CRITICAL FLICKER FUSION - CFF	4C	brief	1	DIPHENHYDRAMINE	25	ļ	N
30	Curran et al. (1998)	CRITICAL FLICKER FUSION - CFF	4C	brief	1	DIPHENHYDRAMINE	50]	N
39	Fink et al. (1979)	CRITICAL FLICKER FUSION - CFF	4C	v. brief	1	DIPHENHYDRAMINE	50		N
93	Pishkin et al. (1983)	CRITICAL FLICKER FUSION - CFF	4C	v. brief	1	DIPHENHYDRAMINE	50		N
119	Tharion et al. (1994)	CRITICAL FLICKER FUSION - CFF	4C	v. brief	1	DIPHENHYDRAMINE	50	1	N
68	Mattila et al. (1986)	CRITICAL FLICKER FUSION - CFF	4C	v. brief	1	DIPHENHYDRAMINE	100	YES	
71	Moser et al. (1978)	CRITICAL FLICKER FUSION - CFF	4C	v. brief	1	DIPHENHYDRAMINE	100	1	Ν
106	Saarialho-Kere et al. (1989)	CRITICAL FLICKER FUSION - CFF	4C	v. brief	1	DIPHENHYDRAMINE	100	YES	
43	Gengo et al. (1987)	CRITICAL FLICKER FUSION - CFF	4C	v. brief	1	HYDROXYZINE	25	YES	
93	Pishkin et al. (1983)	CRITICAL FLICKER FUSION - CFF	4C	v. brief	1	HYDROXYZINE	25		N
9	Blom et al. (1992)	CRITICAL FLICKER FUSION	4C	Ħ	1	HYDROXYZINE	30	1	N
117	Swire et al. (1989)	CRITICAL FLICKER FUSION - CFF	4C	v. brief	1	TRIPOLIDINE	7.5	YES	
12	Bradley & Nicholson (1986)	CRITICAL FLICKER FUSION - CFF	4C	~5 min	1	TRIPOLIDINE	10	YES	
58	Kerr et al. (1994)	CRITICAL FLICKER FUSION - CFF	4C	v. brief	1	TRIPOLIDINE	10	YES	
78	Nicholson et al. (1982)	CRITICAL FLICKER FUSION - CFF	4C	v. brief	1	TRIPOLIDINE	10	YES	
79	Nicholson & Stone (1983)	CRITICAL FLICKER FUSION - CFF	4C	v. brief	1	TRIPOLIDINE	10	YES	
80	Nicholson & Stone (1984)	CRITICAL FLICKER FUSION - CFF	4C	v. brief	1	TRIPOLIDINE	10	YES	
82	Nicholson & Stone (1986)	CRITICAL FLICKER FUSION - CFF	4C	v. brief	1	TRIPOLIDINE	10	YES	
104	Rombaut et al. (1991)	CRITICAL FLICKER FUSION - CFF	4C	v. brief	1	TRIPOLIDINE	10	YES	
13A	Bradley et al. (1987)	CRITICAL FLICKER FUSION - CFF	4C	~5 min	1	TRIPOLIDINE	10	YES	
13B	Bradley et al. (1987)	CRITICAL FLICKER FUSION - CFF	4C	~5 min	1	TRIPOLIDINE	10	YES	
					2nd	Generation Drugs:			
51	Hindmarch & Easton (1986)	CRITICAL FLICKER FUSION - CFF	4C	v. brief	2	ASTEMIZOLE	10		١
78	Nicholson et al. (1982)	CRITICAL FLICKER FUSION - CFF	4C	v. brief	2	ASTEMIZOLE	10	1	1
113	Seppala & Savolainen (1982)	CRITICAL FLICKER FUSION - CFF	4C	v. brief	2		10	1	Ì
113	Seppala & Savolainen (1982)	CRITICAL FLICKER FUSION - CFF	4C	v. brief	2	ASTEMIZOLE	30	1	- 1
43	Gengo et al. (1987)	CRITICAL FLICKER FUSION - CFF	4C	v. brief	2	CETIRIZINE	10	1	!
100	Riedel et al. (1990)	CRITICAL FLICKER FUSION - CFF	4C	1	2	CETIRIZINE	10		
43	Gengo et al. (1987)	CRITICAL FLICKER FUSION - CFF	4C	v. brief	2	CETIRIZINE	20	1	
100	Riedel et al. (1990)	CRITICAL FLICKER FUSION - CFF	4C	1	2	CETIRIZINE	20		
7	Bhatti & Hindmarch (1989)	CRITICAL FLICKER FUSION (CFF)	4C	very brief	2	TERFENADINE .	60		
39	Fink et al. (1979)	CRITICAL FLICKER FUSION - CFF	4C	v. brief	2	TERFENADINE	60	1	
58	Kerr et al. (1994)	CRITICAL FLICKER FUSION - CFF	4C	v. brief	2		60	YES	
61	Kulshrestha et al. (1978)	CRITICAL FLICKER FUSION - CFF	4C	v. brief	2		60 60	1	!
71	Moser et al. (1978)	CRITICAL FLICKER FUSION - CFF	4C	v. brief	2		60 60		
78	Nicholson et al. (1982)	CRITICAL FLICKER FUSION - CFF	4C	v. brief	2		60		
79	Nicholson & Stone (1983)	CRITICAL FLICKER FUSION - CFF	4C	v. brief	2		60	1	
82	Nicholson & Stone (1986)	CRITICAL FLICKER FUSION - CFF	4C	v. brief	2		60		
117	Swire et al. (1989)	CRITICAL FLICKER FUSION - CFF	4C	v. brief	2		60		
124	Vuurman et al. (1994)	CRITICAL FLICKER FUSION - CFF	4C	6 mln	2		60	1	
_	Bhatti & Hindmarch (1989)	CRITICAL FLICKER FUSION (CFF)	4C	very brief			120		
7		CRITICAL FLICKER FUSION - CFF	# 4C	v. brief	2		120	1	
71	Moser et al. (1978)	£		9					
71 82	Nicholson & Stone (1986)	CRITICAL FLICKER FUSION - CFF	4C	v. brief	2		120		
71	, ,	£		v. brief very brief v. brief		TERFENADINE	120 240 240		

Sheet: COGNITIVE

SC#5 Page 2: sorted by Generation, DRUG, Dose, Ref#, SC#.

TABLE 9.

	REFERENCE		95 7 ₄ C 286	Duration	»»««	DRUG		IMPAIR YES	
88.63888	ME ENERGE		8	CONTROL OF				38.5.2.88	
					1st	Generation Drugs:			
8	Biehl (1979)	CONCENTRATION TEST (KLT) - math	5	15 min	1	CHLORPHENIRAMINE	4		NO
35	Dhorranintra et al. (1990)	CARD SORTING test (CNS problem solving)	5	brief	1	CHLORPHENIRAMINE	4	ļ	NO
40	Franks et al. (1978)	NUMERICAL REASONING	5		1	CHLORPHENIRAMINE	4	YES	
120	Unchern et al. (1986)	Arithmetic (p&p ??)	5	v. brief	1	CHLORPHENIRAMINE	4		NO
120	Unchern et al. (1986)	Card Sorting Task (4 piles #1-10 each)	5	v. brief	1	CHLORPHENIRAMINE	4	YES	
120	Unchern et al. (1986)	Digit Span ("Recall Memory; F & Backward)	5M	v. brief	1	CHLORPHENIRAMINE	4	V/70	NO
120	Unchern et al. (1986)	Line Test (p&p: draw ~= tracking)	5T	30sec X2	1	CHLORPHENIRAMINE	4 4	YES	NO bP
120 131B	Unchern et al. (1986)	T-Maze (p&p: draw ~= tracking) DIGIT SYMBOL Substitution - DSST	5T 5D	3 sec 2 min	1	CHLORPHENIRAMINE CHLORPHENIRAMINE	4		NO
83	Witek, Jr. et al. (1995) Nicholson et al. (1991)	DIGIT SYMBOL Substitution - DSST	5D	2 min	1	CHLORPHENIRAMINE	10	YES	NO
63	Lee et al. (1988)	DSST (WAIS) & Symbol Copying (SCT)	5D	90 sec each	i	CHLORPHENIRAMINE	12		NO
63	Lee et al. (1988)	MEMORY - STM, words & delay recall	5M	brief	1	CHLORPHENIRAMINE	12	1	NO
59	Khosia et al. (1993)	Card Sorting Task (CST)	5	v brief	1	CHLORPHENIRAMINE	16	1	NO
59	Khosia et al. (1993)	DIGIT SYMBOL Substitution - DSST	5D	v brief	1	CHLORPHENIRAMINE	16		NO WB
41	Franks et al. (1979)	VERBAL FLUENCY	5		1	CLEMASTINE	1	Ì	NO
41	Franks et al. (1979)	NUMERICAL REASONING	5	l	1	CLEMASTINE	1	ļ	' NO
91	Peck et al. (1975)	DIGIT SYMBOL Substitution - DSST (WAIS)	5D	90 sec	1	CLEMASTINE	1	YES	İ
91	Peck et al. (1975)	MEMORY - STM, 8-digit series x90	5M	15 min	1	CLEMASTINE	1		NO
97	Reinberg et al. (1978)	Random# ADDITION TEST (P&P)	5	brief	1	CLEMASTINE	1		NO
53 87	Hopes et al. (1992)	Matching Paradigm - Info. Processing	5	10 min?	1	CLEMASTINE	2	YES	
87	Patat et al. (1994) Patat et al. (1994)	DIGIT SYMBOL Substitution - DSST (WAIS) MEMORY tests - LTM, pictures & delay recall; STM, 15	5D 5M	90 sec brief	1	CLEMASTINE CLEMASTINE	2 2		NO NO
91	Peck et al. (1975)	DIGIT SYMBOL Substitution - DSST (WAIS)	5M	90 sec	1	CLEMASTINE	2	YES	NO
91	Peck et al. (1975)	MEMORY - STM, 8-digit series x90	5M	15 min	1	CLEMASTINE	2		NO
124	Vuurman et al. (1994)	MEMORY - letters, Sternberg CRT	5M	12 min	1	CLEMASTINE	2	YES	,,,
64	Levander et al. (1985)	TRAIL MAKING - PC-based (-TrailsB)	5T	v. brief	1	CLEMASTINE	3		NO
97	Reinberg et al. (1978)	Random# ADDITION TEST (P&P)	5	brief	1	CLEMASTINE	3	YES	-
16	Burns (1990)	VISUAL BACKWARD MASKING -SCRI	5	10+ min	1	DIPHENHYDRAMINE	25		NO
17	Burns & Moskowitz (1980)	VISUAL BACKWARD MASKING - SCRI	5	10+ min	1	DIPHENHYDRAMINE	25	1	NO
30	Curran et al. (1998)	WORD RECOGNITION (visual, during ERP)	5	~ 20 min?	1	DIPHENHYDRAMINE	25	1	NO
30	Curran et al. (1998)	DIGIT SYMBOL Substitution - DSST	5D	90 sec	1	DIPHENHYDRAMINE	25	1	NO
30 120	Curran et al. (1998) Unchern et al. (1986)	MEMORY - immediate & delayed recall	5M	brief	1	DIPHENHYDRAMINE	25		NO
120	Unchern et al. (1986)	Arithmetic (p&p ??) Card Sorting Task (4 piles #1-10 each)	5 5	v. brief v. brief	1	DIPHENHYDRAMINE DIPHENHYDRAMINE	25 25	YES	NO
120	Unchem et al. (1986)	Digit Span ("Recall Memory; F & Backward)	5M	v. brief	1	DIPHENHYDRAMINE	25 25		NO NO
120	Unchern et al. (1986)	Line Test (p&p: draw ~= tracking)	5T	30sec X2	1	DIPHENHYDRAMINE	25	YES	1,40
120	Unchern et al. (1986)	T-Maze (p&p: draw ~= tracking)	5T	3 sec	1	DIPHENHYDRAMINE	25	YES	1
134	Scavone et al. (1998)	DIGIT SYMBOL Substitution - DSST	5D	?	1	DIPHENHYDRAMINE	25		NO
134	Scavone et al. (1998)	MEMORY - word list, aquisition & recall	5M	?	1	DIPHENHYDRAMINE	25		NO
131B	Witek, Jr. et al. (1995)	DIGIT SYMBOL Substitution - DSST	5D	2 min	1	DIPHENHYDRAMINE	25	1	NO
4	Berlinger et al. (1982)	CARD SORTING TEST B	5	very brief	1	DIPHENHYDRAMINE	50	YES	
4	Berlinger et al. (1982)	CARD SORTING TEST A	5	very brief	1	DIPHENHYDRAMINE	50		NO
19 19	Burns et al. (1994)	VISUAL BACKWARD MASKING - SCRI	5	10+ min	1	DIPHENHYDRAMINE	50	1	NO
24	Burns et al. (1994) Carruthers et al. (1978)	S-R CONFLICT (SRC) - SCRI CARD SORTING tasks	5 5	~10 min	1	DIPHENHYDRAMINE	50	YES	
30	Curran et al. (1998)	WORD RECOGNITION (visual, during ERP)	5	v. brief	1	DIPHENHYDRAMINE DIPHENHYDRAMINE	50 50	1	NO
30	Curran et al. (1998)	DIGIT SYMBOL Substitution - DSST	5D	~ 20 min? 90 sec	1	DIPHENHYDRAMINE	50 50		NO NO
30	Curran et al. (1998)	MEMORY - immediate & delayed recall	5M	brief	1	DIPHENHYDRAMINE	50 50		NO NO
44	Gengo et al. (1990)	DIGIT SYMBOL Substitution - DSST	5D	90 sec	1	DIPHENHYDRAMINE	50	YES	,
44	Gengo et al. (1990)	Trails B Maze Tracking - p/p test	5T	v. brief	1	DIPHENHYDRAMINE	50		NO
56	Katz et al. (1998)	DIGIT SYMBOL Substitution - DSST (WAIS-R)	5D	90 sec	1	DIPHENHYDRAMINE	50		NO
56 56	Katz et al. (1998)	MEMORY - Buschke task - word lists	5M	20 min '	1	DIPHENHYDRAMINE	50		NO
56 56	Katz et al. (1998)	DIGIT SPAN - STM for verbal digits (WAIS-R)	5M	brief	1	DIPHENHYDRAMINE	50	YES	
56 57	Katz et al. (1998)	Trails A & B	5T	brief	1	DIPHENHYDRAMINE	50		NO
57 57	Kay et al. (1997) Kay et al. (1997)	DIGIT SYMBOL Coding - CogScreen	5D	brief	1	DIPHENHYDRAMINE	50		NO
66	Kay et al. (1997) Lines et al. (1997)	WORKING MEMORY - CogScreen	5M	brief	1	DIPHENHYDRAMINE	50	YES	
66	Lines et al. (1997)	DIGIT SYMBOL Substitution - DSST (~WAIS) Verbal MEMORY; immed. & delay recall; PC	5D 5M	90 sec brief	1	DIPHENHYDRAMINE	50 50		NO
98	Rice & Synder (1993)	Following Directions Test - CCAB	5 SM	v. brief	1	DIPHENHYDRAMINE DIPHENHYDRAMINE	50 50	YES	NO
98	Rice & Synder (1993)	Manikan - WRPAB	5	v. brief	1	DIPHENHYDRAMINE	50 50	'ES	NO
98	Rice & Synder (1993)	Logical Reasoning - WRPAB	5	v. brief	1	DIPHENHYDRAMINE	50	1	NO NO
98	Rice & Synder (1993)	Pattern Comparison - WRPAB	5	v. brief	1	DIPHENHYDRAMINE	50	YES	
98	Rice & Synder (1993)	Serial ADDITION/SUBTRACTION - WRPAB	5	v. brief	1	DIPHENHYDRAMINE	50	YES	
98	Rice & Synder (1993)	Interval Production - WRPAB	5	v. brief	1	DIPHENHYDRAMINE	50		NO
98	Rice & Synder (1993)	Time Wall - WRPAB	5	v. brief	1	DIPHENHYDRAMINE	50	1	NO
98	Rice & Synder (1993)	Code Substitution - WRPAB	5D	v. brief	1	DIPHENHYDRAMINE	50		NO
108	Sands et al. (1997)	DIGIT SYMBOL Substitution - DSST (WAIS-R)	5D	90 se c	1		50	YES	i
108	Sands et al. (1997)	DIGIT SPAN - STM for verbal digits (WAIS-R)	∄ 5M	brief	1	DIPHENHYDRAMINE	50		NO

								_	
108 5	Sands et al. (1997)	MEMORY - Buschke Task (word lists)	5M	20 min	1	DIPHENHYDRAMINE	50	YES	
108	Sands et al. (1997)	Trails A & B	5T	brief	1	DIPHENHYDRAMINE	50	YES	
	Spector et al. (1980)	CARD SORTING TESTS (A&B)	5	v. brief	1	DIPHENHYDRAMINE	50		NO
	Tharion et al. (1994)	Baddeley Grammatical Reasoning (BGRT)	5	3 min	1	DIPHENHYDRAMINE	50		NO
119	Tharion et al. (1994)	DIGIT SYMBOL Substitution - DSST (WAIS)	5D	90 sec	1	DIPHENHYDRAMINE	50	l	NO
130A \	Witek, Jr. et al. (1992)	Grammatical Reasoning (PC)	5	v. brief	1	DIPHENHYDRAMINE	50		NO
130A \	Witek, Jr. et al. (1992)	Arithmetic task (PC)	5	v. brief	1	DIPHENHYDRAMINE	50		NO
130B \	Witek, Jr. et al. (1992)	DIGIT SYMBOL Substitution - DSST	5D	2 min	1	DIPHENHYDRAMINE	50		NO
131A \	Witek, Jr. et al. (1995)	DIGIT SYMBOL Substitution - DSST	5D	2 min	1	DIPHENHYDRAMINE	50		NO
131B \	Witek, Jr. et al. (1995)	DIGIT SYMBOL Substitution - DSST	5D	2 min	1	DIPHENHYDRAMINE	50	1	NO
108	Sands et al. (1997)	DIGIT SYMBOL Substitution - DSST (WAIS-R)	5D	90 sec	1	DIPHENHYDRAMINE	75	YES	
108	Sands et al. (1997)	DIGIT SPAN - STM for verbal digits (WAIS-R)	5M	brief	1	DIPHENHYDRAMINE	75		NO
108	Sands et al. (1997)	MEMORY - Buschke Task (word lists)	5M	20 min	1	DIPHENHYDRAMINE	75	YES	į
108	Sands et al. (1997)	Trails A & B	5T	brief	1	DIPHENHYDRAMINE	75	YES	
68	Mattila et al. (1986)	DIGIT SYMBOL Substitution - DSST	5D	3 min	1	DIPHENHYDRAMINE	100	YES	1
68	Mattila et al. (1986)	DIGIT SPAN (Backward, verbally)	5M	v. brief	1	DIPHENHYDRAMINE	100	YES	- 1
94	Preston et al. (1992)	DIGIT SYMBOL Substitution - DSST (PC)	5D	v. brief	1	DIPHENHYDRAMINE	100	1	NO
94	Preston et al. (1992)	MEMORY - Picture Recog/Recall	5M	v. brief	1	DIPHENHYDRAMINE	100		NO
	Preston et al. (1992)	Enter & Recall Test - Digits (PC)	5M	v. brief	1	DIPHENHYDRAMINE	100	YES	-
	Saarialho-Kere et al. (1989)	DIGIT SYMBOL Substitution - DSST	5D	3 min	1	DIPHENHYDRAMINE	100		NO
	Preston et al. (1992)	DIGIT SYMBOL Substitution - DSST (PC)	5D	v. brief	1	DIPHENHYDRAMINE	200	YES	
	Preston et al. (1992)	MEMORY - Picture Recog/Recall	5M	v. brief	1	DIPHENHYDRAMINE	200	YES	i
	Preston et al. (1992)	Enter & Recall Test - Digits (PC)	5M	v. brief	1	DIPHENHYDRAMINE	200	YES	
	Levander et al. (1985)	TRAIL MAKING - PC-based (~TrailsB)	5T	v. brief	1	HYDROXYZINE	20		NO
	Levander et al. (1991)	Perceptual MAZE Test - PC-based	5	v. brief	1	HYDROXYZINE	20	· '	NO
	Gengo et al. (1987)	Stroop color/word test - PC version	5	brief	1	HYDROXYZINE	25	YES	
	Blom et al. (1992)	STERNBERG MEMORY & CRT - SRT-C	5M		1	HYDROXYZINE	30	1	NO
21	Bye et al. (1974)	DIGIT SYMBOL Substitution (DSST)	5D	90 sec	1	TRIPOLIDINE	2.5		NO
	Hamilton et al. (1982)	DIGIT SYMBOL Substitution - DSST	5D	90 sec	1	TRIPOLIDINE	2.5		NO
82	Nicholson & Stone (1986)	DIGIT SYMBOL Substitution - DSST	5D	2 min	1	TRIPOLIDINE	2.5	1	NO
91	Peck et al. (1975)	DIGIT SYMBOL Substitution - DSST (WAIS)	5D	90 sec	1	TRIPOLIDINE	2.5		NO
91	Peck et al. (1975)	MEMORY - STM, 8-digit series x90	5М	15 min	1	TRIPOLIDINE	2.5	1	NO
21	Bye et al. (1974)	DIGIT SYMBOL Substitution (DSST)	5D	90 sec	1	TRIPOLIDINE	5	1	NO
22	Bye et al. (1977)	DIGIT SYMBOL Substitution (DSST)	5D	90 sec	1	TRIPOLIDINE	5	YES	
22	Bye et al. (1977)	MEMORY - STM for 8-digit numbers	5M	15 min	1	TRIPOLIDINE	5	YES	
82	Nicholson & Stone (1986)	DIGIT SYMBOL Substitution - DSST	5D	2 min	1	TRIPOLIDINE	5		NO
83	Nicholson et al. (1991)	DIGIT SYMBOL Substitution - DSST	5D	2 min	1	TRIPOLIDINE	5		NO
91	Peck et al. (1975)	DIGIT SYMBOL Substitution - DSST (WAIS)	5D	90 sec	1	TRIPOLIDINE	5	YES	
91	Peck et al. (1975)	MEMORY - STM, 8-digit series x90	5M	15 min	1	TRIPOLIDINE	5		NO
123	Voikerts et al. (1992)	Letter Matching Task	5	~10 min	1	TRIPOLIDINE	5		NO WP
123	Volkerts et al. (1992)	MEMORY - Digit Scanning (Sternberg)	5M	~13 min	1	TRIPOLIDINE	5	YES	
117	Swire et al. (1989)	DIGIT SYMBOL Substitution - DSST (WAIS)	5D	90 se c	1	TRIPOLIDINE	7.5	YES	
117	Swire et al. (1989)	DIGIT SPAN - STM for verbal digits (WAIS)	5M	v. brief	1	TRIPOLIDINE	7.5		NO
12	Bradley & Nicholson (1986)	DIGIT SYMBOL SUBSTITUTION - DSS	5D	~5 min	1	TRIPOLIDINE	10	i	NO
14	Bradley & Nicholson (1987)	DIGIT SYMBOL SUBSTITUTION - DSS	5D	~5 min	1	TRIPOLIDINE	10	YES	
14	Bradley & Nicholson (1987)	MEMORY - STM - digits visually	5M	8 min	1	TRIPOLIDINE	10	YES	
58	Kerr et al. (1994)	Stroop task - color/word (PC-based)	5	?	1	TRIPOLIDINE	10	1	NO
58	Kerr et al. (1994)	Sternberg STM - MEMORY, digits visual (PC-based)	5M	v. brief	1	TRIPOLIDINE	10	1	NO
77	Nicholson & Stone (1982)	ARITHMETIC Test (p&p)	5	10 min	1	TRIPOLIDINE	10	1	NO
	Nicholson & Stone (1982)	DIGIT SYMBOL Substitution - DSST	5D	2 min	1	TRIPOLIDINE	10		NO
78	Nicholson et al. (1982)	DIGIT SYMBOL Substitution - DSST	5D	2 min	1	TRIPOLIDINE	10		NO
79	Nicholson & Stone (1983)	DIGIT SYMBOL Substitution - DSST	5D	2 min	1	TRIPOLIDINE	10	YES	
80	Nicholson & Stone (1984)	DIGIT SYMBOL Substitution - DSST	5D	2 min	1	TRIPOLIDINE	10	YES	
82	Nicholson & Stone (1986)	DIGIT SYMBOL Substitution - DSST	5D	2 min	1	TRIPOLIDINE	10	YES	
104	Rombaut et al. (1991)	MEMORY - Word recognition (PC)	5M	v. brief	1	TRIPOLIDINE	10		NO
104	Rombaut et al. (1991)	MEMORY - STM, Sternberg (PC)	5M	v. brief	1	TRIPOLIDINE	10	YES	
13A	Bradley et al. (1987)	DIGIT SYMBOL SUBSTITUTION - DSS	5D	~5 min	1	TRIPOLIDINE	10	YES	
13B	Bradley et al. (1987)		11 00	~5 min		52.2	. •		

					2nd	Generation Drugs:	ſ	
34	Dhorranintra et al. (1986)	CARD SORTING test (CNS problem solving)	5	brief	2	ASTEMIZOLE	10	NO
51	Hindmarch & Easton (1986)	Stroop task - color/word (PC-based)	5	J.I.C.	2	ASTEMIZOLE	10	NO
77	Nicholson & Stone (1982)	ARITHMETIC Test (p&p)		10 min	2	ASTEMIZOLE	10	NO
77	Nicholson & Stone (1982)	DIGIT SYMBOL Substitution - DSST		2 min	2	ASTEMIZOLE	10	NO
78	Nicholson et al. (1982)	DIGIT SYMBOL Substitution - DSST	5D	2 min	2	ASTEMIZOLE	10	NO
98	Rice & Synder (1993)	Logical Reasoning - WRPAB		v. brief	2	ASTEMIZOLE	10	NO
98	Rice & Synder (1993)	Manikan - WRPAB		v. brief	2	ASTEMIZOLE	10	NO
98	Rice & Synder (1993)	Interval Production - WRPAB		v. brief	2	ASTEMIZOLE	10	NO
98	Rice & Synder (1993)	Serial ADDITION/SUBTRACTION - WRPAB		v. brief	2	ASTEMIZOLE	10	NO
98 98	Rice & Synder (1993) Rice & Synder (1993)	Following Directions Test - CCAB		v. brief v. brief	2	ASTEMIZOLE ASTEMIZOLE	10 10	NO NO
98	Rice & Synder (1993)	Time Wall - WRPAB Pattern Comparison - WRPAB		v. brief	2	ASTEMIZOLE	10	NO NO
98	Rice & Synder (1993)	Code Substitution - WRPAB		v. brief	2	ASTEMIZOLE	10	NO
113	Seppala & Savolainen (1982)	DIGIT SYMBOL Substitution - DSST		3 min	2	ASTEMIZOLE	10	NO
77	Nicholson & Stone (1982)	ARITHMETIC Test (p&p)	5	10 min	2	ASTEMIZOLE	20	NO
77	Nicholson & Stone (1982)	DIGIT SYMBOL Substitution - DSST	5D	2 min	2	ASTEMIZOLE	20	NO
113	Seppala & Savolainen (1982)	DIGIT SYMBOL Substitution - DSST	5D	3 min	2	ASTEMIZOLE	30	NO
44	Gengo et al. (1990)	DIGIT SYMBOL Substitution - DSST	5D	90 sec	2	CETIRIZINE	5	NO
44	Gengo et al. (1990)	Trails B Maze Tracking - p/p test	5T	v. brief	2	CETIRIZINE	5	NO
84	Nicholson & Turner (1998)	DIGIT SYMBOL Substitution - DSST		2 min	2	CETIRIZINE	5	NO
36 36	Doms et al. (1988) Doms et al. (1988)	Attention & concen. test - p/p	5 5	7 10 min?	2	CETIRIZINE CETIRIZINE	10 10	NO NO
36	Doms et al. (1988)	Fieldmarking test - p/p concentration Learning & memory test - p/p		?	2	CETIRIZINE	10	, NO
43	Gengo et al. (1987)	Stroop color/word test - PC version		brief	2	CETIRIZINE	10	NO
44	Gengo et al. (1990)	DIGIT SYMBOL Substitution - DSST	5D	90 sec	2	CETIRIZINE	10	NO
44	Gengo et al. (1990)	Trails B Maze Tracking - p/p test	5T	v. brief	2	CETIRIZINE	10	NO
65	Levander et al. (1991)	Perceptual MAZE Test - PC-based	1	v. brief	2	CETIRIZINE	10	NO
84	Nicholson & Turner (1998)	DIGIT SYMBOL Substitution - DSST	5D	2 min	2	CETIRIZINE	10	NO
100	Riedel et al. (1990)	MEMORY - 15 words	5M	40	2	CETIRIZINE	10	NO
123 123	Volkerts et al. (1992) Volkerts et al. (1992)	Letter Matching Task MEMORY - Digit Scanning (Stemberg)	5 5M	~10 min ~13 min	2	CETIRIZINE CETIRIZINE	10 10	NO NO
33	De Roeck et al. (1990)	DIGIT SYMBOL Substitution - DSST	5D	90 sec?	2	CETIRIZINE	20	NO?
43	Gengo et al. (1987)	Stroop color/word test - PC version	5	brief	2	CETIRIZINE	20	NO
44	Gengo et al. (1990)	DIGIT SYMBOL Substitution - DSST	5D	90 sec	2	CETIRIZINE	20	YES
44	Gengo et al. (1990)	Trails B Maze Tracking - p/p test	5T	v. brief	2	CETIRIZINE	20	NO
84	Nicholson & Turner (1998)	DIGIT SYMBOL Substitution - DSST	5D	2 min	2	CETIRIZINE	20	NO
100	Riedel et al. (1990)	MEMORY - 15 words	5M		2	CETIRIZINE	20	NO I
14 14	Bradley & Nicholson (1987) Bradley & Nicholson (1987)	DIGIT SYMBOL SUBSTITUTION - DSS	5D 5M	~5 min 8 min	2	LORATADINE	10	NO
57	Kay et al. (1997)	MEMORY - STM - digits visually DIGIT SYMBOL Coding - CogScreen	5M 5D	brief	2	LORATADINE LORATADINE	10 10	NO NO
57	Kay et al. (1997)	WORKING MEMORY - CogScreen	5M	brief	2	LORATADINE	10	NO
133	Comer et al. (1998)	Repeated Aquisition & Rapid Info Tasks	5	3, 10min	2	LORATADINE	10	NO
133	Corner et al. (1998)	DIGIT SYMBOL Substitution - DSST	5D	3 min	2	LORATADINE	10	NO NO
14	Bradley & Nicholson (1987)	DIGIT SYMBOL SUBSTITUTION - DSS	5D	~5 min	2	LORATADINE	20	NO
14	Bradley & Nicholson (1987)	MEMORY - STM - digits visually	5M	8 min	2	LORATADINE	20	NO
33 133	De Roeck et al. (1990)	DIGIT SYMBOL Substitution - DSST	5D	90 sec?	2	LORATADINE	20	NO
133	Comer et al. (1998) Comer et al. (1998)	Repeated Aquisition & Rapid Info Tasks DIGIT SYMBOL Substitution - DSST	5 5D	3, 10min 3 min	2	LORATADINE LORATADINE	20 20	NO NO
14	Bradley & Nicholson (1987)	DIGIT SYMBOL SUBSTITUTION - DSS	5D	~5 min	2	LORATADINE	40	YES NO
14	Bradley & Nicholson (1987)	MEMORY - STM - digits visually	5M	8 min	2	LORATADINE	40	NO
58	Kerr et al. (1994)	Stroop task - color/word (PC-based)	5	?	2	TERFENADINE	60	NO
58	Kerr et al. (1994)	Sternberg STM - MEMORY, digits visual (PC-based)	5M	v. brief	2	TERFENADINE	60	NO NO
77	Nicholson & Stone (1982)	ARITHMETIC Test (p&p)	5	10 min	2	TERFENADINE	60	NO
77 78	Nicholson & Stone (1982)	DIGIT SYMBOL Substitution - DSST	5D	2 min	2	TERFENADINE	60	NO I
79	Nicholson et al. (1982) Nicholson & Stone (1983)	DIGIT SYMBOL Substitution - DSST DIGIT SYMBOL Substitution - DSST	5D 5D	2 min 2 min	2	TERFENADINE	60 60	NO NO
82	Nicholson & Stone (1986)	DIGIT SYMBOL Substitution - DSST	5D	2 min	2	TERFENADINE TERFENADINE	60 60	NO NO
97	Reinberg et al. (1978)	Random# ADDITION TEST (P&P)	5	brief	2	TERFENADINE	60	NO NO
117	Swire et al. (1989)	DIGIT SYMBOL Substitution - DSST (WAIS)	5D	90 sec¹	2	TERFENADINE	60	NO
117	Swire et al. (1989)	DIGIT SPAN - STM for verbal digits (WAIS)	5M	v. brief	2	TERFENADINE	60	NO
119	Tharian et al. (1994)	Baddeley Grammatical Reasoning (BGRT)	5	3 min	2	TERFENADINE	60	NO
119 120	Tharion et al. (1994)	DIGIT SYMBOL Substitution - DSST (WAIS)	5D	90 sec	2	TERFENADINE	60	NO
120	Unchern et al. (1986) Unchern et al. (1986)	Card Sorting Task (4 piles #1-10 each)	5	v. brief	2	TERFENADINE	60	NO
120	Unchern et al. (1986)	Arithmetic (p&p ??) Digit Span ("Recall Memory; F & Backward)	5 5M	v. brief v. brief	2	TERFENADINE	60 60	NO NO
120	Unchern et al. (1986)	Line Test (p&p: draw ~= tracking)	5M 5T	30sec X2	2	TERFENADINE TERFENADINE	60 60	NO NO
120	Unchem et al. (1986)	T-Maze (p&p: draw ~= tracking)	5T	3 sec	2	TERFENADINE	60	NO
123	Volkerts et al. (1992)	Letter Matching Task	5	~10 min	2	TERFENADINE	60	NO NO
123	Volkerts et al. (1992)	MEMORY - Digit Scanning (Sternberg)	5M	~13 min	2	TERFENADINE	60	NO
130A		Arithmetic task (PC)	5	v. brief	2	TERFENADINE	60	NO
130A	Witek, Jr. et al. (1992)	Grammatical Reasoning (PC)	5	v. brief	2	TERFENADINE	60	NO
131A 82		DIGIT SYMBOL Substitution - DSST	5D	2 min	2	TERFENADINE	60	NO
123	Nicholson & Stone (1986) Volkerts et al. (1992)	EDIGIT SYMBOL Substitution - DSST Letter Matching Task	5D 5	2 min	2	TERFENADINE TERFENADINE	120	NO
123	Volkerts et al. (1992)	MEMORY - Digit Scanning (Stemberg)	5M	~10 min ~13 min	2		120 120	NO NO
	\/	* - (*) = -0	H 2.65	g . C. inii		· ····································	120	140

Sheet: Divided Attn

Page 2: sorted by Generation, DRUG, Dose, Ref#, SC#

TABLE 10.

		TOO, DOSE, INCH., GOW		_				IMPAIR	MENT?
Ref#	REFERENCE	TASK		Duration	Gen	DRUG	Exercise in		
					1st	Generation Drugs:			
132	Yasuda et al. (1998)	DIVIDED ATTENTION (PC)	6	v brief	1	CHLORPHENIRAMINE	2	YES	
132	Yasuda et al. (1998)	DIVIDED ATTENTION (PC)	6	v brief	1	CHLORPHENIRAMINE	4	YES	
131B	Witek, Jr. et al. (1995)	DIVIDED ATTENTION (PC)	6	v. brief	1	CHLORPHENIRAMINE	4		NO
42	Gaillard et al. (1988)	TRACKING + Continuous Memory Task	6	7 min	1	CLEMASTINE	1	YES	140
42	Gaillard et al. (1988)	Continuous MEMORY TASK during Tracking	6	7 min	1	CLEMASTINE	1		NO
124	Vuurman et al. (1994)	DIVIDED ATTENTION - ~SCRI	6	12 min	1	CLEMASTINE	2	YES	.,,,
16	Burns (1990)	DIVIDED ATTENTION - SCRI	6	12 min	1	DIPHENHYDRAMINE	25		NO
17	Burns & Moskowitz (1980)	DIVIDED ATTENTION - SCRI	6	12 min	1	DIPHENHYDRAMINE	25	YES	
131B	Witek, Jr. et al. (1995)	DIVIDED ATTENTION (PC)	6	v. brief	1	DIPHENHYDRAMINE	25	YES	
18A	Burns & Moskowitz (1993)	DIVIDED ATTENTION - SCRI	6	12 min	1	DIPHENHYDRAMINE	25		NO?
18B	Burns & Moskowitz (1993)	DIVIDED ATTENTION - SCRI	6	12 min	1	DIPHENHYDRAMINE	25	YES	
19	Burns et al. (1994)	DIVIDED ATTENTION - SCRI	6	12 min	1	DIPHENHYDRAMINE	50	YES	
20	Burns et al. (1999 - ms)	DIVIDED ATTENTION - SCRI ('96 ver)	6	12 min	1	DIPHENHYDRAMINE	50		NO
57	Kay et al. (1997)	DIVIDED ATTENTION - CogScreen	6	brief	1	DIPHENHYDRAMINE	50	YES	110
73	Moskowitz & Burns (1988)	DIVIDED ATTENTION - SCRI	6	12 min	1	DIPHENHYDRAMINE	50	YES	
102	Roehrs et al. (1993)	DIVIDED ATTENTION - Trk & periph/center targets	6	15 min	1	DIPHENHYDRAMINE	50	YES	
127	Wilkinson & Moskowitz (1990)	DIVIDED ATTENTION - SCRI	6	12 min	i	DIPHENHYDRAMINE	50	YES	
129	Wilkinson et al. (1999 - ms)	DIVIDED ATTENTION - SCRI ('96ver)	6	12 min	1	DIPHENHYDRAMINE	50	YES	
130B	Witek, Jr. et al. (1992)	DIVIDED ATTENTION (PC)	6	v. brief	1	DIPHENHYDRAMINE	50	YES	
131A	Witek, Jr. et al. (1995)	DIVIDED ATTENTION (PC)	6	v. brief	1	DIPHENHYDRAMINE	50	YES	
131B	Witek, Jr. et al. (1995)	DIVIDED ATTENTION (PC)	6	v. brief	1	DIPHENHYDRAMINE	50	YES	
70	Mohs et al. (1978)	DIVIDED ATTENTION (digit transf & Itr detect; not PC		15 min	1	DIPHENHYDRAMINE	100		NO
106	Saarialho-Kere et al. (1989)	TRACKING & CRT test (this is D-A!)	6	2	•	DIPHENHYDRAMINE	100	YES	110
111	Seidel et al. (1987)	D-A ("VIG": Trk & periph vs ctr targets)	6	30 min	1	HYDROXYZINE	25	YES	
55	Irving & Jones (1992)	DIVIDED ATTENTION - per SCRI	6	12 min	1	TRIPOLIDINE	2.5		NO
55	Irving & Jones (1992)	DIVIDED ATTENTION - per SCRI	6	12 min	1	TRIPOLIDINE	5	ĺ	NO
121	Valk et al. (1997)	VigTrack - "dual-task" (palmtop PC)	6	5 min	1	TRIPOLIDINE	5	YES	NO
58	Kerr et al. (1994)	TRACKING with D-A task	6	1 min	1	TRIPOLIDINE	10	YES	
104	Rombaut et al. (1991)	DIVIDED ATTENTION - Trk & peripheral signals	6	1 min	1	TRIPOLIDINE	10	123	NO
	, , ,						,0		140
					2nd	Generation Drugs:		İ	
51	Hindmarch & Easton (1986)	TRACKING & Peripheral Signals Task	6	1 min	2	ASTEMIZOLE	10	ĺ	NO
111	Seidel et al. (1987)	D-A ("VIG": Trk & periph vs ctr targets)	6	30 min	2	CETIRIZINE	5	l	NO
95	Ramaekers et al. (1992)	DIVIDED ATTENTION - per SCRI	6	12 min	2	CETIRIZINE	10	YES	
100	Riedel et al. (1990)	DIVIDED ATTENTION	6	1	2	CETIRIZINE	10	ĺ	NO
111	Seidel et al. (1987)	D-A ("VIG": Trk & periph vs ctr targets)	6	30 min	2	CETIRIZINE	10		NO
100	Riedel et al. (1990)	DIVIDED ATTENTION	6	¥	2	CETIRIZINE	20	ĺ	NO
111	Seidel et al. (1987)	D-A ("VIG": Trk & periph vs ctr targets)	6	30 min	2	CETIRIZINE	20	1	NO
42	Gaillard et al. (1988)	TRACKING + Continuous Memory Task	6	7 min	2	LORATADINE	10		NO
42	Gaillard et al. (1988)	Continuous MEMORY TASK during Tracking	6	7 min	2	LORATADINE	10	YES	
57	Kay et al. (1997)	DIVIDED ATTENTION - CogScreen	6	brief	2	LORATADINE	10	1	NO bP
95	Ramaekers et al. (1992)	DIVIDED ATTENTION - per SCRI	6	12 min	2	LORATADINE	10		NO
121	Valk et al. (1997)	VigTrack - "dual-task" (palmtop PC)	6	5 min	2	LORATADINE	10		NO
127		DIVIDED ATTENTION - SCRI	6	12 min	2	LORATADINE	10	1	NO
133	Comer et al. (1998)	DIVIDED ATTENTION - Miller et al '88	6	10 min	2	LORATADINE	10	1	NO
133	Comer et al. (1998)	DIVIDED ATTENTION - Miller et al '88	6	10 min	2	LORATADINE	20	1	NO
42 43	Gaillard et al. (1988)	Continuous MEMORY TASK during Tracking	6	7 min	2	TERFENADINE	60	YES	
42 59	Gaillard et al. (1988) Kerr et al. (1994)	TRACKING + Continuous Memory Task	6	7 min	2	TERFENADINE	60		NO
58 73	Moskowitz & Burns (1988)	TRACKING with D-A task	6	1 min	2	TERFENADINE	60		NO
131A	Witek, Jr. et al. (1995)	DIVIDED ATTENTION - SCRI	6	12 min	2	TERFENADINE	60		NO bP
18A	Burns & Moskowitz (1993)	DIVIDED ATTENTION (PC)	6	v. brief	2	TERFENADINE	60	ŧ	NO
18B	Burns & Moskowitz (1993)	DIVIDED ATTENTION - SCRI DIVIDED ATTENTION - SCRI	6	12 min	2	TERFENADINE	60		NO
	CONTROL OF INTODICOMILE (1990)	SUIVINED ALIENTION - OUK	6	12 min	2	TERFENADINE	60	1	NO
18B	Burns & Moskowitz (1993)	DIVIDED ATTENTION - SCRI	6	12 min	2	TERFENADINE	120	1	NO

Note: NO bP = NO significant impairment, and performance was better than Placebo. PC = Task presented on computerized system

Sheet: VIG TABLE 11 • VIGILANCE TASKS - Summary of Impairment findings as a function of DRUG and Dose - ACUTE DOSING only

page 2: sorted by Generation, DRUG, Dose, Ref#, SC#

Ref#	REFERENCE	TASK		51	00 pr		0.2000		RMENT
		1 results	HOCH	Duration	Gen	DRUG	Dose: mg	YES	NO
					1st	Generation Drugs:			
91	Peck et al. (1975)	VIGILANCE - Auditory (Wilkinson RT; 1hr)	1 7	1 hr	1	CLEMASTINE	4	YES	
91	Peck et al. (1975)	VIGILANCE - Auditory (Wilkinson RT; 1hr)	7	1 hr	1	CLEMASTINE	1 2	YES	
124	Vuurman et al. (1994)	VIGILANCE - Sustained Attention, Vis.	7?	11 min	1	CLEMASTINE	2	1153	
122	Vermeeren et al. (1998)	VIGILANCE - Sustained Attention - ~ SCRI (45min)	7	45 min	1	CLEMASTINE	3	1	NO
16	Burns (1990)	VIGILANCE - SCRI	7	40 min	1	DIPHENHYDRAMINE	25	YES	NO wP
38	Fine et al. (1994)	VIGILANCE - Visual, 2-hr (10min blks x12)	7	2 hr	1	DIPHENHYDRAMINE	25 25	. ,	
18A	Burns & Moskowitz (1993)	VIGILANCE - SCRI	7	40 min	1	DIPHENHYDRAMINE	25 25	YES	
18B	Burns & Moskowitz (1993)	VIGILANCE - SCRI	7	40 min	1			YES	
19	Burns et al. (1994)	VIGILANCE - SCRI	7	40 min	1	DIPHENHYDRAMINE	25	YES	
20	Burns et al. (1999 - ms)	VIGILANCE - SCRI	7	40 min	1	DIPHENHYDRAMINE	50	YES	
39	Fink et al. (1979)	Continuous Perf Task (CPT) during EEG	7	P40 min	1	DIPHENHYDRAMINE	50	YES	
56	Katz et al. (1998)	Continuous Performance Task (vig?)	7	brief	1	DIPHENHYDRAMINE	50	YES	
57	Kay et al. (1997)	Continuous Perf. Task - Kay G	7	brief 5 min	1	DIPHENHYDRAMINE	50	YES	
66	Lines et al. (1997)	VIGILANCE - Sustained Attention, Vis.	7	10 min		DIPHENHYDRAMINE	50	YES	
66	Lines et al. (1997)	VIGILANCE - Sustained Attention, Aud.	7	~10 min	1	DIPHENHYDRAMINE	50	YES	
73	Moskowitz & Burns (1988)	VIGILANCE - SCRI	7	40 min	1	DIPHENHYDRAMINE	50	l	NO
108	Sands et al. (1997)	Continuous Performance Task (vig?)	7	brief	1	DIPHENHYDRAMINE	50	YES	
110	Schweitzer et al. (1994)	Simulated Assembly Line Task - SALT (PC)	7	1 hr	1	DIPHENHYDRAMINE	50	YES	
126	Walsh et al. (1994)	Simulated Assembly Line Task - SALT (PC)	7	1 hr x4	1	DIPHENHYDRAMINE	50	YES	
127	Wilkinson & Moskowitz (1990)	VIGILANCE - SCRI	7	40 min	1	DIPHENHYDRAMINE	50	YES	
129	Wilkinson et al. (1999 - ms)	VIGILANCE - SCRI	7	40 min	1	DIPHENHYDRAMINE	50	YES	
108	Sands et al. (1997)	Continuous Performance Task (vig?)	7	brief	1	DIPHENHYDRAMINE	50	YES	
68	Mattila et al. (1986)	ATTENTION Test (concentrated attn?)	7?	5 min	1	DIPHENHYDRAMINE	75	YES	
125	Walsh et al. (1992)	Simulated Assembly Line Task - SALT (PC)	7	50 min x8	1	DIPHENHYDRAMINE	100		NO wB
21	Bye et al. (1974)	VIGILANCE - Auditory	7	1 hr	1	HYDROXYZINE	25	YES	
91	Peck et al. (1975)	VIGILANCE - Auditory (Wilkinson RT; 1hr)	7	1 hr	1	TRIPOLIDINE	2.5	YES	
21	Bye et al. (1974)	VIGILANCE - Auditory	7	1 hr	1	TRIPOLIDINE	2.5	YES	
22	Bye et al. (1977)	VIGILANCE - Auditory	7	nr 1 hr		TRIPOLIDINE	5	YES	
91	Peck et al. (1975)	VIGILANCE - Auditory (Wilkinson RT; 1hr)	7	1 hr	1	TRIPOLIDINE TRIPOLIDINE	5 5	YES YES	
					2nd	Generation Drugs:			
84	Nicholson et al. (1998)	VIGILANCE - Visual digits, 15min	7	15 min	2	CETIRIZINE	5		NO
84	Nicholson et al. (1998)	VIGILANCE - Visual digits, 15min	7	15 min	2	CETIRIZINE	10		NO
100	Riedel et al. (1990)	VIGILANCE	7	ı	2	CETIRIZINE	10	l	NO
110	Schweitzer et al. (1994)	Simulated Assembly Line Task - SALT (PC)	7	1 hr	2	CETIRIZINE	10	1	NO
125	Walsh et al. (1992)	Simulated Assembly Line Task - SALT (PC)	7	50 min x8	2	CETIRIZINE	10		NO?1x
126	Walsh et al. (1994)	Simulated Assembly Line Task - SALT (PC)	7	1 hr x4	2	CETIRIZINE	10		NO
84	Nicholson et al. (1998)	VIGILANCE - Visual digits, 15min	7	15 min	2	CETIRIZINE	20		NO
100	Riedel et al. (1990)	VIGILANCE	7	1	2	CETIRIZINE	20	ł	NO
122 122	Vermeeren et al. (1998)	VIGILANCE - Sustained Attention - ~ SCRI (45min)	7	45 min	2	FEXOFENADINE	120	1	NO
	Vermeeren et al. (1998)	VIGILANCE - Sustained Attention - ~ SCRI (45min)	7	45 min	2	FEXOFENADINE	240	l	NO
57 127	Kay et al. (1997)	Continuous Perf. Task - Kay G	7	5 min	2	LORATADINE	10		NO
127	Wilkinson & Moskowitz (1990)	VIGILANCE - SCRI	7	40 min	2	LORATADINE	10	1	NO
39 73	Fink et al. (1979)	Continuous Perf Task (CPT) during EEG	7		2	TERFENADINE	60		NO
73 18A	Moskowitz & Burns (1988)	VIGILANCE - SCRI	7	40 min	2	TERFENADINE	60		NO bP
	Burns & Moskowitz (1993)	VIGILANCE - SCRI	7	40 min.	2	TERFENADINE	60		NO DE
18B	Burns & Moskowitz (1993)	VIGILANCE - SCRI	7	40 min	2	TERFENADINE	60		NO
18B	Burns & Moskowitz (1993)	VIGILANCE - SCRI	7	40 min	2	TERFENADINE			NO
		,	n ′	Pro min .	2	IERFENADINE	120		

Note: NO wP = NO significant impairment, but worse than Placebo.

NO wB = NO significant impairment, but worse than Baseline.

NO bP = NO significant impairment, and better than Placebo.

NO? 1x = only one measure at single time point, of many, was significantly impaired.

PC = Task presented on computerized system.

RT = Reaction Time

TRACKING TASKS - Summary of impairment findings as a function of DRUG and Dose - ACUTE DOSING only

sheet: TRACK SC# 8, 8Cr

continued...

TABLE 12.

	Page 2: sorted by Generation, Di	RUG, Dose, Ref#, SC#.						IMPAIR	MENT?
Retti	REFERENCE	TASK (or Subjective SEDATION)	1	Duration	Gen	DRUG	Dose ing	YES	NO.
					1St	Generation Drugs:			- 1
26	Clarke & Nicholson (1978)	TRACKING (Vis. Motor Coord. = VMC)	8Cr	10 min	1	CHLORPHENIRAMINE	4	YES	
61	Kulshrestha et al. (1978)	PURSUIT ROTOR - (Tracking)	8	brief	1	CHLORPHENIRAMINE	4		NO
76	Nicholson (1979)	TRACKING (Vis. Motor Coord. = VMC)	BCr	10 min	1	CHLORPHENIRAMINE	4		NO
26	Clarke & Nicholson (1978)	TRACKING (Vis. Motor Coord. = VMC)	1 1	10 min	1	CLEMASTINE	1	YES	
42	Gaillard et al. (1988)	TRACKING - Pursuit; performed alone		7 min	1	CLEMASTINE	1	YES	
93	Pishkin et al. (1983)	PURSUIT ROTOR - (Tracking)	8	v. brief	1	CLEMASTINE	1		NO
112	Seppala et al. (1981)	TRACKING Task (steer black dot on trk)		30 sec	1	CLEMASTINE	1		NO
53	Hopes et al. (1992)	TRACKING - Rotor & Pursuit tasks	8	10 min ea?	1	CLEMASTINE	2	YES	
93	Pishkin et al. (1983)	PURSUIT ROTOR - (Tracking)	8	v. brief	1	CLEMASTINE	2		NO
124	Vuurman et al. (1994)	CRITICAL TRACKING (CTT) - ~SCRI (5 trials)		5 min	1	CLEMASTINE	2	YES	1
64	Levander et al. (1985)	TRACKING, Adaptive (~VMC per Nicholson)	•	8 min	1	CLEMASTINE	3	YES	- 1
122	Vermeeren et al. (1998)	CRITICAL TRACKING (CTT) - ~SCRI (5 trials		v. brief	1	CLEMASTINE	3	YES	
16	Burns (1990)	CRITICAL TRACKING (CTT) - SCRI		20+ min	1	DIPHENHYDRAMINE	25	YES	- 1
17	Burns & Moskowitz (1980)	COMPENSATORY TRACKING - SCRI		6 min	1	DIPHENHYDRAMINE	25	IES	NO
17	, ,	5		8	-	DIPHENHYDRAMINE			
27	Burns & Moskowitz (1980)	CRITICAL TRACKING (CTT) - SCRI	n.	20+ min	1		25 25	YES	NO WP
27 67	Cohen et al. (1984)	TRACKING - Adaptive (VMC)	u	10 min	1	DIPHENHYDRAMINE DIPHENHYDRAMINE		163	
18A	Linnoila (1973)	TRACKING (Coordination tests I & II)		v. brief			25	YES	NO
	Burns & Moskowitz (1993)	CRITICAL TRACKING (CTT) - SCRI		20+ min	1	DIPHENHYDRAMINE	25	i '	ì
18B	Burns & Moskowitz (1993)	CRITICAL TRACKING (CTT) - SCRI	u	20+ min	1	DIPHENHYDRAMINE	25	YES	
20	Burns et al. (1999 - ms)	CRITICAL TRACKING (CTT) - SCRI	11	20+ min	1	DIPHENHYDRAMINE	50	\/T0	NO WP
27	Cohen et al. (1984)	TRACKING - Adaptive (VMC)	11	В	1	DIPHENHYDRAMINE	50	YES	1
29	Cohen et al. (1987)	TRACKING - Adaptive (VMC)		H	1	DIPHENHYDRAMINE	50	YES	j
57 67	Kay et al. (1997)	TRACKING - solo via CogScreen	8	brief	1	DIPHENHYDRAMINE	50	YES	
67	Linnoila (1973)	TRACKING (Coordination tests I & II)	8	v, brief	1	DIPHENHYDRAMINE	50		NO
73	Moskowitz & Burns (1988)	CRITICAL TRACKING (CTT) - SCRI	11	20+ min	1	DIPHENHYDRAMINE	50	YES	
93	Pishkin et al. (1983)	PURSUIT ROTOR - (Tracking)	8	v. brief	1	DIPHENHYDRAMINE	50		NO
98	Rice & Snyder (1993)	TRACKING - WRPAB (Unstable Trking)	8	v. brief	1	DIPHENHYDRAMINE	50	YES	
127	Wilkinson & Moskowitz (1990)	CRITICAL TRACKING (CTT) - SCRI	11	20+ min	1	DIPHENHYDRAMINE	50	YES	
129	Wilkinson et al. (1999 - ms)	CRITICAL TRACKING (CTT) - SCRI	H.	20+ min	1	DIPHENHYDRAMINE	50	YES	1
130A	Witek, Jr. et al. (1992)	TRACKING	8	v. brief	1	DIPHENHYDRAMINE	50	YES	1
27	Cohen et al. (1984)	TRACKING - Adaptive (VMC)	8Cr	11	1	DIPHENHYDRAMINE	100	YES	
68	Mattila et al. (1986)	TRACKING Task (Coordination test)	8	30 sec	1	DIPHENHYDRAMINE	100		NO wB
64	Levander et al. (1985)	TRACKING, Adaptive (~VMC per Nicholson)	,,		1	HYDROXYZINE	20	YES	
93	Pishkin et al. (1983)	PURSUIT ROTOR - (Tracking)	8	v. brief	1	HYDROXYZINE	25		NO
28	Cohen et al. (1985)	TRACKING - Adaptive (VMC)	8Cr		1	TRIPOLIDINE	2.5	YES	
55	Irving & Jones (1992)	Adaptive TRACKING - Pursuit (Critical?)	8	10 min	1	TRIPOLIDINE	2.5		МО
76	Nicholson (1979)	TRACKING (Vis. Motor Coord. = VMC)	8Cr	u · · · · · · · ·	1	TRIPOLIDINE	2.5	YES	
28	Cohen et al. (1985)	TRACKING - Adaptive (VMC)	8Cr	и	1	TRIPOLIDINE	5	YES	
55	Irving & Jones (1992)	Adaptive TRACKING - Pursuit (Critical?)	8	10 min	1	TRIPOLIDINE	5		NO
12	Bradley & Nicholson (1986)	TRACKING (Vis. Motor Coord. = VMC)	8Cr	0	1	TRIPOLIDINE	10	YES	
14	Bradley & Nicholson (1987)	TRACKING (Vis. Motor Coord. = VMC)	8Cr	8	1	TRIPOLIDINE	10	YES	
7 6	Nicholson (1979)	TRACKING (Vis. Motor Coord. = VMC)	8Cr	H	1	TRIPOLIDINE	10	YES	
77	Nicholson & Stone (1982)	TRACKING (Vis. Motor Coord. = VMC)	8Cr	13	1	TRIPOLIDINE	10	YES	
79	Nicholson & Stone (1983)	TRACKING (Vis. Motor Coord. = VMC)	8Cr	11	1	TRIPOLIDINE	10	YES	
80	Nicholson & Stone (1984)	TRACKING (Vis. Motor Coord. = VMC)	8Cr	R	1	TRIPOLIDINE	10	YES	
82	Nicholson & Stone (1986)	TRACKING (Vis. Motor Coord. = VMC)	8Cr	8	1	TRIPOLIDINE	10	YES	
13A	Bradley et al. (1987)	TRACKING (Vis. Motor Coord. = VMC)	8Cr	44	1	TRIPOLIDINE	10	YES	
13B	Bradley et al. (1987)	TRACKING (Vis. Motor Coord. = VMC)	BCr	10 min	1	TRIPOLIDINE	10	YES	

sheet: TRACK

SC# 8, 8Cr

continued... Page 2: sorted by Generation, DRUG, Dose, Ref#, SC#.

Coff.	TREFERENCE	TASK (or Subjective SEDATION)	360	Duration	Gen	DRUG	Dose ing	Y/ES	NO
***********					1311111111	Generation Drugs:			
				1	21.0	ochoradon Brago.			
77	Nicholson & Stone (1982)	TRACKING (Vis. Motor Coord. = VMC)	8Cr	10 min	2	ASTEMIZOLE	20		NO
113	Seppala & Savolainen (1982)	TRACKING - "Coord.Task ("steer black dot on	8	30 sec	2	ASTEMIZOLE	30	İ	NO
84	Nicholson & Turner (1998)	TRACKING Task (compensatory?)	8	3 min	2	CETIRIZINE	5	YES	
84	Nicholson & Turner (1998)	TRACKING Task (compensatory?)	8	3 min	2	CETIRIZINE	10	1	NC
95	Ramaekers et al. (1992)	CRITICAL TRACKING (CTT) - ~SCRI, but 5tri	8Cr	brief	2	CETIRIZINE	10	Ì	NC
100	Riedel et al. (1990)	CRITICAL TRACKING (CTT)	8Cr		2	CETIRIZINE	10	YES	
84	Nicholson & Turner (1998)	TRACKING Task (compensatory?)	8	3 min	2	CETIRIZINE	20	YES	
100	Riedel et al. (1990)	CRITICAL TRACKING (CTT)	8Cr		2	CETIRIZINE	20	YES	
122	Vermeeren et al. (1998)	CRITICAL TRACKING (CTT) - ~SCRI (5 trials	8Cr	v. brief	2	FEXOFENADINE	120	YES	
122	Vermeeren et al. (1998)	CRITICAL TRACKING (CTT) - ~SCRI (5 trials		v. brief	2	FEXOFENADINE	240	YES	
14	Bradley & Nicholson (1987)	TRACKING (Vis. Motor Coord. = VMC)		10 min	2	LORATADINE	10		N
42	Gaillard et al. (1988)	TRACKING - Pursuit; performed alone	8	7 min	2	LORATADINE	10	1	N
57	Kay et al. (1997)	TRACKING - solo via CogScreen	8	brief	2	LORATADINE	10		N
95	Ramaekers et al. (1992)	CRITICAL TRACKING (CTT) - ~SCRI, but 5tri	8Cr	brief	2	LORATADINE	10	1	N
127	Wilkinson & Moskowitz (1990)	CRITICAL TRACKING (CTT) - SCRI		20+ min	2	LORATADINE	10	i	N
14	Bradley & Nicholson (1987)	TRACKING (Vis. Motor Coord. = VMC)	8Cr	10 min	2	LORATADINE	20	ļ	N
14	Bradley & Nicholson (1987)	TRACKING (Vis. Motor Coord. = VMC)	8Cr	10 min	2	LORATADINE	40	1	N
26	Clarke & Nicholson (1978)	TRACKING (Vis. Motor Coord. = VMC)	8Cr	10 min	2	TERFENADINE	60	1	Ν
42	Gaillard et al. (1988)	TRACKING - Pursuit; performed alone	8	7 min	2	TERFENADINE	60	1	N
61	Kulshrestha et al. (1978)	PURSUIT ROTOR - (Tracking)	8	brief	2	TERFENADINE	60	1	N
73	Moskowitz & Burns (1988)	CRITICAL TRACKING (CTT) - SCRI	8Cr	20+ min	2	TERFENADINE	60	i	NO
77	Nicholson & Stone (1982)	TRACKING (Vis. Motor Coord. = VMC)	8Cr	10 min	2	TERFENADINE	60	1	N
79	Nicholson & Stone (1983)	TRACKING (Vis. Motor Coord. = VMC)	8Cr	10 min	2	TERFENADINE	60	1	N
82	Nicholson & Stone (1986)	TRACKING (Vis. Motor Coord. = VMC)	8Cr	10 min	2	TERFENADINE	60	i	N
130A	Witek, Jr. et al. (1992)	TRACKING	8	v. brief	2	TERFENADINE	60	1	N
18A	Burns & Moskowitz (1993)	CRITICAL TRACKING (CTT) - SCRI	8Cr	20+ min	2	TERFENADINE	60	1	, N
18B	Burns & Moskowitz (1993)	CRITICAL TRACKING (CTT) - SCRI	8Cr	12	2	TERFENADINE	60	1	N
82	Nicholson & Stone (1986)	TRACKING (Vis. Motor Coord. = VMC)	11	10 min	2	TERFENADINE	120		N
18B	Burns & Moskowitz (1993)	CRITICAL TRACKING (CTT) - SCRI	H	20+ min	2	TERFENADINE	120	1	١

NOTE: Across all types of TRACKING TASKS, the 1st generation drugs were found to be significantly impairing in 68.8% of the times tested; this is compared to 18.8% for the 2nd generation drugs. However, when CRITICAL TRACKING TASKS specifically were used, impairment was found in 90.3% (28/31) vs 19.0% (4/21) of the cases, for the 1st and 2nd generation drugs, respectively. Moreover, at least 2 of the 3 test findings for the 1st generation drugs which were not significant nonetheless showed performance which was clearly worse than Placebo ("NO wP" in table above) and in fact approached statistical significance (p < 0.08).

Sheet: RT Tasks TABLE 13. REACTION TIME TASKS - Summary of Impairment findings as a function of DRUG and Dose - ACUTE DOSING only

SC# 9 Page 2: sorted by Generation, DRUG, Dose, Ref#, SC#.

Separate et al. (1997) COMPLEX REACTION TIBES Separate et al. (1990) REACTION TIBE. Simple Separate et al. (1990) REACTION TIBE. Complex Separate et al. (1991) REACTION TIBE. Complex Separate et al. (1991) REACTION TIBE. Complex Separate et al. (1992) REACTION TIBE. Complex Separate et al. (1993) REACTION TIBE. Complex Separate et al. (1993) REACTION TIBE. Complex Separate et al. (1994) Separate et al. (1995) REACTION TIBE. Complex Separate et al. (1995) REACTION TIBE. Complex Separate et al. (1995) REACTION TIBE. Complex Separate et al. (1995) REACTION TIBE. Complex Separate et al. (1995) REACTION TIBE. Complex Separate et al. (1995) REACTION TIBE. Complex Separate et al. (1995) REACTION TIBE.	_	rage 2. Solited by Generation,							IMPAIRN	MENT?
Seels (1979) COMPLEX REACTION TEST 9C - 3min	Re#	REPERENCE	TASK	&.z.#	Our Con	Gen	DRUG	Cose mg		
Seels (1979) COMPLEX REACTION TEST 9C - 3min						4-4	0			
Bigen (1979) REACTION TIME - simple (and girt) So						751	Generation Drugs:			
Bill No. 1979 Parkins et al. (1979) REACTION TIME - choice (res light) 95 No. bill 1 Oct.ORPH-ENRANINE 4 YES No. 1 Oct.ORPH-ENRANINE 4 YES No.	8	Biehl (1979)	COMPLEX REACTION TEST	9C	~ 3min	1	CHLORPHENIRAMINE	4		NO
1-000 1	8	Biehl (1979)	REACTION TIME - simple	1	5					
Families et al. (1979) REACTION TIME - Simple, Audia Vis SS Mind Col-Correspondantive 4			REACTION TIME - Choice (red light)	9C	brief			4	YES	
151 Walther, to et al. (1997) REACTION TIME. Simple (single (pit)) Septiment of al. (1998) REACTION TIME. (SIMPLE - Auditory) Septiment of al. (1998) REACTION TIME. (SIMPLE - Auditory) Septiment of al. (1998) REACTION TIME. SIMPLE - Auditory Septiment of al. (1998) REACTION TIME. Simple, RICH, and Septiment of a		· · · · · · · · · · · · · · · · · · ·						4		NO
March, Let al. (1989) REACTION TIME, Choice (CRT), Vis. 20 Vis. 5 Vis. 6		• •								
Each Complete Co		, ,								NO
## Franks et al. (1979) ## Franks et al. (1979) ## Franks et al. (1979) ## Franks et al. (1979) ## Franks et al. (1979) ## Franks et al. (1979) ## Franks et al. (1979) ## Franks et al. (1979) ## Franks et al. (1979) ## Franks et al. (1979) ## Franks et al. (1979) ## Franks et al. (1979) ## Franks et al. (1979) ## Protect et al. (1979) ## Protect et al. (1979) ## Franks et al. (1979) ## Protect et al. (1979) ## Franks et al. (1979) ## Franks et al. (1979) ## Protect et al. (1989) ## Franks et al. (1979) ##					3					İ
Farnks et al. (1979) REACTION TIME - Simple, Aud & Via Second of al. (1988) Parkins et al. (1987) REACTION TIME, Simple (9RT), Aud Second of al. (1984) Second of al. (1984) Second of al. (1984) Second of al. (1984) Second of al. (1984) Second of al. (1984) Second of al. (1984) Second of al. (1984) Second of al. (1984) Second of al. (1984) Second of al. (1984) Second of al. (1984) Second of al. (1984) Second of al. (1986) Second of al. (1987) Second of al. (1986) Second of al. (1986) Second of al. (1986) Second of al. (1986) Second of al. (1987) Second of al. (1986) Second of al. (1987) Second of al. (1987) Second of al. (1987) Second of al. (1987) Second of al. (1987) Second of al. (1987) Second of al. (1987) Second of al. (1987) Second of al. (1987) Second of al. (1987) Second of al. (1987) Second of al. (1987) Second of al. (1987) Second of al. (1987) Second of al. (19		, ,			v. Driei				TES	
Agaillated et al. (1998) REACTION TASK - visual fleet, dights, eagranded 9 24 min 1 CLEMASTINE 1 1 1 1 1 1 1 1 1										1
Peck et al. (1975) REACTION TIME, Simple (RRT), Aud Seption et al. (1984) Penthin et al. (1984) REACTION TIME, STATE CRY, (Valual) possibility (Valual) Seption et al. (1987) Penthin et al. (1984) REACTION TIME, Chicoe (CRT), Visual Seption et al. (1984) Peck et al. (1975) REACTION TIME, STATE CRY, (Valual) possibility (Valual) Seption et al. (1985) Penthin et al. (1985) REACTION TIME, STATE CRY, (Valual) possibility (Valual) Seption et al. (1986) REACTION TIME, STATE CRY, (Valual) Seption et al. (1986) REACTION TIME, STATE CRY, (Valual) Seption et al. (1986) REACTION TIME, STATE CRY, (Valual) Seption et al. (1986) REACTION TIME, Simple, aud. 4 visual Seption et al. (1986) REACTION TIME, Simple, aud. 4 visual Seption et al. (1986) REACTION TIME, Simple, visual Seption et al. (1986) REACTION TIME, Choice (CRT), Vis. (LER v. clearance) Seption et al. (1987) REACTION TIME, Choice (CRT), Vis. (LER v. clearance) Seption et al. (1987) REACTION TIME, Choice (CRT), Vis. (LER v. clearance) Seption et al. (1987) REACTION TIME, Simple, visual Seption et al. (1987) REACTION TIME, Choice (CRT), Vis. (LER v. clearance) Seption et al. (1987) REACTION TIME, Simple, visual Seption et al. (1987) REACTION TIME, Simple, visual Seption et al. (1987) REACTION TIME, Simple, visual Seption et al. (1987) REACTION TIME, Simple, visual Seption et al. (1987) REACTION TIME, Simple, visual Seption et al. (1987) REACTION TIME, Simple, visual Seption et al. (1987) REACTION TIME, Simple, visual Seption et al. (1988) Seption et al. (1987) REACTION TIME, Simple, visual Seption et al. (1988) Seption et al. (1989) Seption et al. (1989) Seption et al. (1989) Seption et al. (1989) Seption et al. (1989) Seption et al. (1989) Seption et al. (1989) Seption et al. (1989) Seption et al. (1989) Seption et al. (1989) Seption et al. (1989) Seption et al. (1989) Seption et al. (1989) Seption et al. (1989) Seption et al. (19	42	, ,			24 min					1
Plankfur et al. (1983) FlackCITCN TIME, SRT & CRT (Speeded Interference Test), 9 9 7 7 7 7 7 7 7 7	91	Peck et al. (1975)			8				YES	.,,
Perfect et al. (1994) Perfect et al. (1979) Perfect et al. (1975) Perf	93	Pishkin et al. (1983)	REACTION TIME, SRT & CRT (Speeded Interference Task);	9	v. brief	1	CLEMASTINE	1		NO
Pick et al. (1975) REACTION TIME. SIMPle (SRT), AUD SP				9C	~1min	1	CLEMASTINE	1	1	- 1
Pankinn et al. (1983) REACTION TIME. SRT & CRT (Speeced Interference Task), 5		• •	1			1	CLEMASTINE		YES	
Levender et al. (1989) REACTION TIME - Chobe; visual Section Section Chobe; visual Section Chobe; visual Section Section Chobe; visual Section Chobe;		•		•					YES	
		, ,							,	NO
122 Vermeeren et al. (1998) REACTION TIME. Choice (CRT), Vis (LAR w, detractors) 9C Wheter 1 CLEMASTINE 3 NO		, ,		ł .	1					
Cohen et al. (1984) REACTION TIME. Simple, Visual Section of the content of		, ,		2					YES	١,,,
		• •	, , , , , , , , , , , , , , , , , , , ,						VEC	NO
1318 Witek, Jr. et al. (1995) REACTION TIME. Simple Sp. Visit 1 DIPHEN-PYDRAMINE 50 Visit	67	<u> </u>	•						123	NO
## Berlinger et al. (1992) ## REACTION TIME - Simple, visual	131B	Witek, Jr. et al. (1995)		ı	7				YES	110
27	4	Berlinger et al. (1982)		l .	3					NO
Cohen et al. (1987) REACTION TIME - Simple, Visual 98 5 min 1 DIPHENHYDRAMINE 50 YES 56 Katz et al. (1998) REACTION TIME - Simple, Visual? 95 5 min 1 DIPHENHYDRAMINE 50 YES 56 Katz et al. (1997) REACTION TIME - Simple, Visual? 95 5 min 1 DIPHENHYDRAMINE 50 YES 7 kg et al. (1997) REACTION TIME, Choice (RPT) 97 7 kg and the state of the stat		Carruthers et al. (1978)	REACTION TIME - simple, visual	98	v. brief	1	DIPHENHYDRAMINE	50	YES	
Feed		• ,		1		1	DIPHENHYDRAMINE	50	YES	
Factor F		, ,			•			50	i .	
REACTION TIME, Choice (& CPRT) SPENING S									YES	
REACTION TIME Choice (CRT) SPECIAL SPE					6					
Pishkin et al. (1983) REACTION TIME, SRT & CRT (Speeded Interference Task); Picture (1997) REACTION TIME - WRPAB Picture (1997) REACTION TIME; Pic		• • •		1	£					
Pour Choice REACTION TIME - WRPAB Spector et al. (1980) REACTION TIME, Choice (CRT), Vis Spector et al. (1980) REACTION TIME, Choice (CRT), Vis Spector et al. (1992) REACTION TIME, Choice (CRT), Vis Spector et al. (1992) REACTION TIME, Choice (CRT), Vis Spector et al. (1995) REACTION TIME, Choice (CRT), Vis Spector et al. (1995) REACTION TIME, Choice (CRT), Vis Spector et al. (1995) REACTION TIME, Choice (CRT), Vis Spector et al. (1995) REACTION TIME, Choice (CRT), Vis Spector et al. (1995) REACTION TIME, Choice (CRT), Vis Spector et al. (1995) REACTION TIME, Choice (CRT), Vis Spector et al. (1995) REACTION TIME, Choice (CRT), Vis Spector et al. (1997) REACTION TIME, Choice (CRT), Vis Spector et al. (1997) REACTION TIME, Choice (CRT), Vis Spector et al. (1997) REACTION TIME, Choice (CRT), Vis Spector et al. (1996) REACTION TIME, Choice (CRT), Vis Spector et al. (1992) REACTION TIME, Choice (CRT), Vis Spector et al. (1992) REACTION TIME, Choice (CRT), Vis Spector et al. (1992) REACTION TIME, Choice (CRT), Vis Spector et al. (1992) REACTION TIME, Choice (CRT), Vis Spector et al. (1992) REACTION TIME, Choice (CRT), Vis Spector et al. (1992) REACTION TIME, Choice (CRT), Vis Spector et al. (1992) REACTION TIME (Pottor et al. (1992) REACTION TIME (Pottor et al. (1992) REACTION TIME (Pottor et al. (1992) REACTION TIME (Pottor et al. (1992) REACTION TIME, Choice, Visual Spector et al. (1995) REACTION TIME, Simple, aud & visual Spector et al. (1995) REACTION TIME, Simple, aud & visual Spector et al. (1995) REACTION TIME, Simple, aud & visual Spector et al. (1995) REACTION TIME, Simple, aud & visual Spector et al. (1995) REACTION TIME, Simple, (SRT), Aud Spector et al. (1995) REACTION TIME, Simple, (SRT), Aud Spector et al. (1995) REACTION TIME, Simple, (SRT), Aud Spector et al. (1995) REACTION TIME, Simple, (SRT), Aud Spector et al. (1995) REACTION TIME, Simple, (SRT), Aud Spector et al				1	R				İ	
108 Sands et al. (1997) REACTION TIME - (PC task) 9 Drief 1 DIPHENHYDRAMINE 50 NO	98	• •		ŧ						
116 Spector et al. (1980) REACTION TIME, Simple (SRT) - visual 9S v. brief 1 DIPHENHYDRAMINE 50 YES 1318 Witek, Jr. et al. (1992) REACTION TIME, Choice (CRT); Vis 9C v. brief 1 DIPHENHYDRAMINE 50 YES	108	Sands et al. (1997)		9	8				YES	140
130A Wifek, Jr. et al. (1992) REACTION TIME, Choice (CRT); Vis 9C v. brief 1 DIPHENHYDRAMINE 50 YES YE		Spector et al. (1980)	REACTION TIME, Simple (SRT) - visual	98	v. brief					NO
131A Witek, Jr. et al. (1995) REACTION TIME, Choice (CRT); Vis 9C v. brief 1 DIPHENHYDRAMINE 50 YES		• •		9C	v. brief	1	DIPHENHYDRAMINE	50	YES	
1318 Witek Jr. et al. (1995) REACTION TIME. Choice (CRT); Vis 9C V. brief 1 DIPHENHYDRAMINE 50 YES YES 75 min 1 DIPHENHYDRAMINE 75 YES 75 min 1 DIPHENHYDRAMINE 75 YES 75 min 1 DIPHENHYDRAMINE 75 YES 75 min 1 DIPHENHYDRAMINE 75 YES 75 min 1 DIPHENHYDRAMINE 75 YES 75 min 1 DIPHENHYDRAMINE 100 NO NO NO NO NO NO NO				1	v. brief			50	YES	
108 Sands et al. (1997) REACTION TIME - (PC task) 9 brief 1 DIPHENHYDRAMINE 75 75 75 75 75 75 75 7					#					
REACTION TIME - Simple, Visual 9S 5 min 1 DIPHENHYDRAMINE 100 NO NO NO NO NO NO NO				u					1	
REACTION TIME, Choice (CRT); Vis & Aud			` '	4					1	
94 Preston et al. (1992) REACTION TIME tests - SRT & CRT 9 v. brief 1 DIPHENHYDRAMINE 100 NO 94 Preston et al. (1992) REACTION TIME tests - SRT & CRT 9 v. brief 1 DIPHENHYDRAMINE 200 NO 64 Levander et al. (1985) REACTION TIME - Choice; visual 9C v. brief 1 HYDROXYZINE 20 YES 65 Levander et al. (1991) REACTION TIME - Choice; visual 9C v. brief 1 HYDROXYZINE 20 YES 65 Levander et al. (1983) REACTION TIME - Simple; aud & visual 9C v. brief 1 HYDROXYZINE 20 NO 93 Pishkin et al. (1983) REACTION TIME - Simple; aud & visual 9C v. brief 1 HYDROXYZINE 20 NO 28 Cohen et al. (1983) REACTION TIME - Simple, Visual 9S v. brief 1 HYDROXYZINE 20 NO 91 Peck et al. (1975) REACTION TIME - Simple, Visual 9S 15 min 1 TRIPOLIDINE		, ,	· ·	H	N				YES	
Preston et al. (1992) REACTION TIME tests - SRT & CRT 9 V. brief 1 DIPHENHYDRAMINE 200 NO		, ,		1	a					
Levander et al. (1985) REACTION TIME - Choice; visual 9C V. brief 1 HYDROXYZINE 20 YES	94			l l	1					
Levander et al. (1985) REACTION TIME - Simple; aud & visual 9S v. brief 1 HYDROXYZINE 20 NO	64	Levander et al. (1985)		8					YES	.,0
REACTION TIME - Simple; aud & visual 95 v. brief 1 HYDROXYZINE 20 NO				13	v. brief			20	YES	
Pishkin et al. (1983) REACTION TIME, SRT & CRT (Speeded Interference Task); 9 V. brief 1 HYDROXYZINE 25 NO				li .				20	1	NO
28		·		41	B					
48 Hamilton et al. (1982) REACTION TIME - Simple, Auditory 91 Peck et al. (1975) REACTION TIME, Simple (SRT); Aud 92 Bye et al. (1977) REACTION TIME - Auditory 93 15 min 1 TRIPOLIDINE 2.5 YES 94 Cohen et al. (1985) REACTION TIME - Simple, Visual 95 5 min 1 TRIPOLIDINE 5 YES 96 5 min 1 TRIPOLIDINE 5 YES 97 Peck et al. (1975) REACTION TIME, Simple (SRT); Aud 98 15 min 1 TRIPOLIDINE 5 YES 99 5 min 1 TRIPOLIDINE 5 YES 90 15 min 1 TRIPOLIDINE 5 YES 91 Peck et al. (1989) REACTION TIME, Simple (SRT); Aud 99 15 min 1 TRIPOLIDINE 5 YES 90 15 min 1 TRIPOLIDINE 5 YES 91 Peck et al. (1989) REACTION TIME, Simple (SRT); Aud 99 15 min 1 TRIPOLIDINE 5 YES 90 15 min 1 TRIPOLIDINE 5 YES 91 Peck et al. (1989) REACTION TIME, Simple (SRT); Aud 99 15 min 1 TRIPOLIDINE 5 YES 90 20 trials 1 TRIPOLIDINE 10 NO 104 Rombaut et al. (1994) REACTION TIME - Choice (CRT) 9C v. brief 1 TRIPOLIDINE 10 NO 105 REACTION TIME - COMPLEX - CRT 9C v. brief 1 TRIPOLIDINE 10 NO 106 Reaction Time - COMPLEX - CRT 9C v. brief 1 TRIPOLIDINE 10 NO 107 REACTION TIME - COMPLEX - CRT 9C v. brief 1 TRIPOLIDINE 10 NO 108 Reaction Time - COMPLEX - CRT 9C v. brief 1 TRIPOLIDINE 10 NO 109										NO
91		· · · · · · · · · · · · · · · · · · ·		И	H .				YES	
22 Bye et al. (1977) REACTION TIME - Auditory 9 15 min 1 TRIPOLIDINE 5 YES 28 Cohen et al. (1985) REACTION TIME - Simple, Visual 9S 5 min 1 TRIPOLIDINE 5 YES 91 Peck et al. (1975) REACTION TIME, Simple (SRT); Aud 9S 15 min 1 TRIPOLIDINE 5 YES 117 Swire et al. (1989) REACTION TIME, Simple (SRT) - during ERP 9S 8 min 1 TRIPOLIDINE 7.5 NO 12 Bradley & Nicholson (1986) REACTION TIME - COMPLEX - CRT 9C ~5 min 1 TRIPOLIDINE 10 NO 58 Kerr et al. (1994) REACTION TIME - Choice (CRT) Leeds 9C 20 trials 1 TRIPOLIDINE 10 YES 104 Rombaut et al. (1991) REACTION TIME - Choice (CRT) 9C V. brief 1 TRIPOLIDINE 10 NO 13A Bradley et al. (1987) REACTION TIME - COMPLEX - CRT 9C ~5 min 1 TRIPOLIDINE 10 NO 13B Bradley et al. (1987) REACTION TIME - COMPLEX - CRT </td <td></td> <td>, ,</td> <td></td> <td>8</td> <td>.4</td> <td></td> <td></td> <td></td> <td>VEC</td> <td>NO</td>		, ,		8	.4				VEC	NO
28 Cohen et al. (1985) REACTION TIME - Simple, Visual 9S 5 min 1 TRIPOLIDINE 5 YES 91 Peck et al. (1975) REACTION TIME, Simple (SRT); Aud 9S 15 min 1 TRIPOLIDINE 5 YES 117 Swire et al. (1989) REACTION TIME, Simple (SRT) - during ERP 9S 8 min 1 TRIPOLIDINE 7.5 NO 12 Bradley & Nicholson (1986) REACTION TIME - COMPLEX - CRT 9C ~5 min 1 TRIPOLIDINE 10 NO 14 Rombaut et al. (1994) REACTION TIME - Choice (CRT) Leads 9C 20 trials 1 TRIPOLIDINE 10 YES 15 min 1 TRIPOLIDINE 10 NO 16 min 1 TRIPOLIDINE 10 NO 17 min 1 TRIPOLIDINE 10 NO 18 Bradley et al. (1987) REACTION TIME - COMPLEX - CRT 9C ~5 min 1 TRIPOLIDINE 10 NO 18 Bradley et al. (1987) REACTION TIME - COMPLEX - CRT 9C ~5 min 1 TRIPOLIDINE 10 NO 18 Bradley et al. (1987) REACTION TIME - COMPLEX - CRT 9C ~5 min 1 TRIPOLIDINE 10 NO				н	8				1	
91 Peck et al. (1975) REACTION TIME, Simple (SRT); Aud 95 15 min 1 TRIPOLIDINE 5 YES 117 Swire et al. (1989) REACTION TIME, Simple (SRT) - during ERP 96 8 min 1 TRIPOLIDINE 7.5 NO 17 8 Padley & Nicholson (1986) REACTION TIME - COMPLEX - CRT 18 Kerr et al. (1994) REACTION TIME - Choice (CRT) Leeds 19 C -5 min 1 TRIPOLIDINE 10 YES 10 ROMbaut et al. (1991) REACTION TIME, Choice (CRT) 10 REACTION TIME, Choice (CRT) 11 REACTION TIME - COMPLEX - CRT 12 Province (CRT) 13 Bradley et al. (1987) REACTION TIME - COMPLEX - CRT 14 ROMBaut et al. (1987) REACTION TIME - COMPLEX - CRT 15 Province (CRT) 16 Province (CRT) 17 REACTION TIME - COMPLEX - CRT 18 Province (CRT) 19 Province (CRT) 10 Province (CRT) 10 Province (CRT) 10 Province (CRT) 11 TRIPOLIDINE 10 NO 12 Province (CRT) 13 Province (CRT) 14 Province (CRT) 15 Province (CRT) 16 Province (CRT) 17 Province (CRT) 18 Province (CRT) 19 Province (CRT) 10 Province (CRT) 10 Province (CRT) 10 Province (CRT) 10 Province (CRT) 10 Province (CRT) 11 TRIPOLIDINE 10 NO 12 Province (CRT) 13 Province (CRT) 14 Province (CRT) 15 Province (CRT) 16 Province (CRT) 16 Province (CRT) 17 Province (CRT) 18 Province (CRT) 19 Province (CRT) 10 Province (CRT) 10 Province (CRT) 10 Province (CRT) 10 Province (CRT) 10 Province (CRT) 10 Province (CRT) 10 Province (CRT) 11 TRIPOLIDINE 10 NO 12 Province (CRT) 13 Province (CRT) 14 Province (CRT) 15 Province (CRT) 16 Province (CRT) 17 Province (CRT) 18 Province (CRT) 19 Province (CRT) 10 Province (CRT) 10 Province (CRT) 10 Province (CRT) 10 Province (CRT) 11 TRIPOLIDINE 10 Province (CRT) 12 Province (CRT) 13 Province (CRT) 14 Province (CRT) 15 Province (CRT) 16 Province (CRT) 16 Province (CRT) 17 Province (CRT) 18 Province (CRT) 18 Province (CRT) 19 Province (CRT) 19 Province (CRT) 10 Province (CRT) 10 Province (CRT) 10 Province (CRT) 10 Province (CRT) 11 Province (CRT) 11 Province (CRT) 12 Province (CRT) 12 Province (CRT) 15 Province (CRT) 16 Province (CRT) 16 Province (CRT) 17 Province (CRT) 17 Province (CRT) 18 Province (CRT) 18 Province (CRT) 19 Provin			,	II.	E.				i .	
117 Swire et al. (1989) REACTION TIME, Simple (SRT) - during ERP 9S 8 min 1 TRIPOLIDINE 7.5 NO 12 Bradley & Nicholson (1986) REACTION TIME - COMPLEX - CRT 9C ~5 min 1 TRIPOLIDINE 10 NO 58 Kerr et al. (1994) REACTION TIME - Choice (CRT) Leeds 9C 20 trials 1 TRIPOLIDINE 10 YES 104 Rombaut et al. (1991) REACTION TIME, Choice (CRT) 9C v. brief 1 TRIPOLIDINE 10 NO 13A Bradley et al. (1987) REACTION TIME - COMPLEX - CRT 9C ~5 min 1 TRIPOLIDINE 10 NO 13B Bradley et al. (1987) REACTION TIME - COMPLEX - CRT 9C ~5 min 1 TRIPOLIDINE 10 NO	91	Peck et al. (1975)		n					1	
12 Bradley & Nicholson (1986) REACTION TIME - COMPLEX - CRT 9C ~5 min 1 TRIPOLIDINE 10 NO 58 Kerr et al. (1994) REACTION TIME - Choice (CRT) Leeds 9C 20 trials 1 TRIPOLIDINE 10 YES 104 Rombaut et al. (1991) REACTION TIME, Choice (CRT) 9C v. brief 1 TRIPOLIDINE 10 NO 13A Bradley et al. (1987) REACTION TIME - COMPLEX - CRT 9C ~5 min 1 TRIPOLIDINE 10 NO 13B Bradley et al. (1987) REACTION TIME - COMPLEX - CRT 9C ~5 min 1 TRIPOLIDINE 10 NO		, ,		11	8				1	NO
58 Kerr et al. (1994) REACTION TIME - Choice (CRT) Leeds 9C 20 trials 1 TRIPOLIDINE 10 YES 104 Rombaut et al. (1991) REACTION TIME, Choice (CRT) 9C v. brief 1 TRIPOLIDINE 10 NO 13A Bradley et al. (1987) REACTION TIME - COMPLEX - CRT 9C ~5 min 1 TRIPOLIDINE 10 NO 13B Bradley et al. (1987) REACTION TIME - COMPLEX - CRT 9C ~5 min 1 TRIPOLIDINE 10 NO			REACTION TIME - COMPLEX - CRT	9C	1 .				1	
13A Bradley et al. (1987) REACTION TIME - COMPLEX - CRT 9C ~5 min 1 TRIPOLIDINE 10 NO 13B Bradley et al. (1987) REACTION TIME - COMPLEX - CRT 9C ~5 min 1 TRIPOLIDINE 10 NO		, ,		li)	20 trials		TRIPOLIDINE		YES	
13B Bradley et al. (1987) REACTION TIME - COMPLEX - CRT 9C ~5 min 1 TRIPOLIDINE 10 NO				n	a					NO
10 1 NO				H					1	
			TREACTION TIME - COMPLEX - CRT	9C	~5 min	•	IRIPOLIDINE	10	L	NO

Sheet: RT Tasks

continued...
Page 2: sorted by Generation, DRUG, Dose, Ref#, SC#.

	. ago 2: contact by comoration,	DRUG, Dose, Ref#, SC#.						IMPAIRI	MENT?
Re#	TREFERENCE	TASK	Ser	Duration	Gen	DRUG	Dose, mg		
					0-4	G			
			ı		2nd	Generation Drugs:			
65	Levander et al. (1991)	REACTION TIME - Choice; visual	9C	v. brief	2	CETIRIZINE	10	3	NO
65	Levander et al. (1991)	REACTION TIME - Simple; aud & visual	98	v. brief	2	CETIRIZINE	10		NO
95	Ramaekers et al. (1992)	REACTION TIME, Choice (CRT); Stemberg digits	9C	10 min	2	CETIRIZINE	10	YES	
95	Ramaekers et al. (1992)	Response Competition Test (RCT)	9C	15 min	2	CETIRIZINE	10	}	NO
100	Riedel et al. (1990)	REACTION TIME, Choice (CRT); Sternberg digits	9C		2	CETIRIZINE	10	YES	-
6	Betts et al. (1989)	REACTION TIME, Choice (CRT)	9C		2	CETIRIZINE	20		NO
6	Betts et al. (1989)	REACTION TIME, Simple (SRT)	98		2	CETIRIZINE	20	YES	
100	Riedel et al. (1990)	REACTION TIME, Choice (CRT); Sternberg digits	9C		2	CETIRIZINE	20	YES	
122	Vermeeren et al. (1998)	REACTION TIME, Choice (CRT); Vis (L&R w. distractors)	9C	v. brief	2	FEXOFENADINE	120	l	NO
122	Vermeeren et al. (1998)	REACTION TIME, Choice (CRT); Vis (L&R w. distractors)	9C	v. brief	2	FEXOFENADINE	240		NO
37	Englisch et al. (1996)	REACTION TIME - Choice, CRT in ODT	9C		2	LORATADINE	10	İ	NO
42	Gaillard et al. (1988)	REACTION TASK - visual field: digits, degraded	9	24 min	2	LORATADINE	10		NO
57	Kay et al. (1997)	REACTION TIME - Simple; CogScreen	98	brief	2	LORATADINE	10	1	NO
95	Ramaekers et al. (1992)	REACTION TIME, Choice (CRT); Sternberg digits	9C	10 min	2	LORATADINE	10		NO
95	Ramaekers et al. (1992)	Response Competition Test (RCT)	9C	15 min	2	LORATADINE	10	ŀ	NO
109	Schaffler et al. (1994)	REACTION TIME, Choice - CRT (during ODT)	9C	dur ODT	2	LORATADINE	10	'	NO
6	Betts et al. (1989)	REACTION TIME, Choice (CRT)	9C	1	2	TERFENADINE	60		NO
6	Betts et al. (1989)	REACTION TIME, Simple (SRT)	98		2	TERFENADINE	60	1	NO
7	Bhatti & Hindmarch (1989)	CHOICE REACTION TIME (CRT)	9C	very brief	2	TERFENADINE	60		NO
42	Gaillard et al. (1988)	REACTION TASK - visual field: digits, degraded	9	24 min	2	TERFENADINE	60		NO
58	Kerr et al. (1994)	REACTION TIME - Choice (CRT) Leeds	9C	20 trials		TERFENADINE	60	Ì	NO
61	Kulshrestha et al. (1978)	REACTION TIME - Simple (single light)	98	brief	_	TERFENADINE	60		NO
117	Swire et al. (1989)	REACTION TIME, Simple (SRT) - during ERP	98	8 min	_	TERFENADINE	60		NO
130A	Witek, Jr. et al. (1992)	REACTION TIME, Choice (CRT); Vis	9C	v. brief		TERFENADINE	60	1	NO
131A	Witek, Jr. et al. (1995)	REACTION TIME, Choice (CRT); Vis	9C	v. brief	_	TERFENADINE	60	1	NO
6	Betts et al. (1989)	REACTION TIME, Choice (CRT)	9C	Į.	_	2 TERFENADINE	120	ĺ	NO
6	Betts et al. (1989)	REACTION TIME, Simple (SRT)	98		-	2 TERFENADINE	120	1	NO
7	Bhatti & Hindmarch (1989)	CHOICE REACTION TIME (CRT)	9C	very brief		2 TERFENADINE	120		NO
74	Murri et al. (1992)	REACTION TIME, Simple (SRT); Vis & Aud	98	brief		2 TERFENADINE	120	1	NO
7	Bhatti & Hindmarch (1989)	CHOICE REACTION TIME (CRT)	9C	very brief	:	2 TERFENADINE	240		NO

TABLE 14. PHYSIOLOGICAL MEASURES - Summary of impairment findings as a function of DRUG and Dose - ACUTE DOSING only

Sheet: PHYSIO.

page 2: sorted by Generation, DRUG, Dose, Ref#, SC#.

Refe	REFERENCE	TREE	×102-2-4		20700000	• ••••••	IMPAIRMENT?				
2000,000,000		TASK	SCH	Duration	Gen	DRUG	YES NO				
					1st	Generation Drugs:					
47	Goldstein et al. (1968)	EEG	10	1	1	CHLORPHENIRAMINE	2		NO		
47	Goldstein et al. (1968)	EEG	10		1	CHLORPHENIRAMINE	4	YES	140		
69	Meador et al. (1989)	ERP - tonal oddball vigilance for P3	10	H	1	CHLORPHENIRAMINE	8	YES			
83	Nicholson et al. (1991)	Multiple Sleep Latency Test - MSLT	10M	20 min	1	CHLORPHENIRAMINE	8	YES			
63	Lee et al. (1988)	EEG - power spectrum analysis	10	?	1	CHLORPHENIRAMINE	12	1.20	NO bF		
53	Hopes et al. (1992)	EEG - auditory tones for vigilance	10	20 min?	1	CLEMASTINE	2	YES			
30	Curran et al. (1998)	ERP during Oddball task (auditory - tones)	10	~ 20 min?	1	DIPHENHYDRAMINE	25		NO		
30	Curran et al. (1998)	ERP during Word Recognition (visual)	10	~ 20 min?	1	DIPHENHYDRAMINE	25		NO		
47	Goldstein et al. (1968)	EEG	10		1	DIPHENHYDRAMINE	25	YES			
30	Curran et al. (1998)	ERP during Oddball task (auditory - tones)	10	~ 20 min?	1	DIPHENHYDRAMINE	50	YES			
30	Curran et al. (1998)	ERP during Word Recognition (visual)	10	~ 20 min?	1	DIPHENHYDRAMINE	50	YES			
39	Fink et al. (1979)	EEG	10	1	1	DIPHENHYDRAMINE	50	YES			
47	Goldstein et al. (1968)	EEG	10		1	DIPHENHYDRAMINE	50	YES			
101	Roehrs et al. (1984)	Multiple Sleep Latency Test - MSLT	10M	1 hr	1	DIPHENHYDRAMINE	50	YES			
102 110	Roehrs et al. (1993)	Multiple Sleep Latency Test - MSLT	10M	20 min	1	DIPHENHYDRAMINE	50	YES			
114	Schweitzer et al. (1994) Simons FE et al. (1996)	Multiple Sleep Latency Test - MSLT	10M	20 min	1	DIPHENHYDRAMINE	50	YES			
119	Tharion et al. (1994)	ERP during Oddball task (auditory - tones)	10	20 min (5mir	1	DIPHENHYDRAMINE	50	YES			
119	Tharion et al. (1994)	ERP - visual patterns (PREP) ERP - auditory (BAEP)	10		1	DIPHENHYDRAMINE	50	YES			
126	Walsh et al. (1994)	Multiple Sleep Latency Test - MSLT	10		1	DIPHENHYDRAMINE	50	1	NO		
115A	Simons KJ et al. (1994)	ERP during Oddball task (auditory - tones)	10M	20 min	1	DIPHENHYDRAMINE	50	YES			
111	Seidel et al. (1987)	Multiple Sleep Latency Test - MSLT	10 10M	20 min (5mir	1	DIPHENHYDRAMINE	50	YES			
9	Blom et al. (1992)	EEG - spectral analysis for 5 bands	10	20 min	1	HYDROXYZINE	25	YES			
115A	Simons KJ et al. (1994)	ERP during Oddball task (auditory - tones)	10	20 min /6min	1	HYDROXYZINE	30	YES			
82	Nicholson & Stone (1986)	Multiple Sleep Latency Test - MSLT	10M	20 min (5mir 20 min	1	HYDROXYZINE	50	YES			
82	Nicholson & Stone (1986)	Multiple Sleep Latency Test - MSLT	10M	20 min	1	TRIPOLIDINE TRIPOLIDINE	2.5	YES			
83	Nicholson et al. (1991)	Multiple Sleep Latency Test - MSLT	10M	20 min	1	TRIPOLIDINE	5 5	YES			
117	Swire et al. (1989)	ERP during Oddball task (auditory - tones)	10	8 min	1	TRIPOLIDINE	7.5	150	NO		
					2nd	Generation Drugs:	7.0		140		
114	Simons FE et al. (1996)	ERP during Oddball task (auditory - tones)	10	20 min (5mir	2	ASTEMIZOLE	40				
115A	Simons KJ et al. (1994)	ERP during Oddball task (auditory - tones)	10	20 min (5mir		ASTEMIZOLE	10		NO		
84	Nicholson & Turner (1998)	Multiple Sleep Latency Test - MSLT	10M	20 min	2	CETIRIZINE	10 5		NO		
111	Seidel et al. (1987)	Multiple Sleep Latency Test - MSLT	10M	20 min	2	CETIRIZINE	5		NO		
84	Nicholson & Turner (1998)	Multiple Sleep Latency Test - MSLT	10M	20 min	2	CETIRIZINE	10	YES	NO		
89	Pechadre et al. (1988)	EEG - quantitative, spectral analysis	10	5 min	2	CETIRIZINE	10	123	NO		
90	Pechadre et al. (1991)	EEG - quantitative, spectral analysis	10	5 min	2	CETIRIZINE	10	l	NO		
95	Ramaekers et al. (1992)	EEG, during Drive	10	1 hr	2	CETIRIZINE	10	YES	NO		
110	Schweitzer et al. (1994)	Multiple Sleep Latency Test - MSLT	10M	20 min.	2	CETIRIZINE	10		NO		
111	Seidel et al. (1987)	Multiple Sleep Latency Test - MSLT	10M	20 min	2	CETIRIZINE	10		NO		
114 126	Simons FE et al. (1996)	ERP during Oddball task (auditory - tones)	10	20 min (5mir	2	CETIRIZINE	10	1	NO		
33	Walsh et al. (1994)	Multiple Sleep Latency Test - MSLT	10M	20 min	2	CETIRIZINE	10		NO		
84	De Roeck et al. (1990) Nicholson & Turner (1998)	Multiple Sleep Latency Test - MSLT	10M	20 min	2	CETIRIZINE	20	i	NO?		
111	Seidel et al. (1987)	Multiple Sleep Latency Test - MSLT	10M	20 min	2	CETIRIZINE	20	ł	NO		
90	Pechadre et al. (1991)	Multiple Sleep Latency Test - MSLT	10M	20 min	2	CETIRIZINE	20	i	NO		
95	Ramaekers et al. (1992)	EEG - quantitative, spectral analysis	10	5 min	2	LORATADINE	10		NO		
114	Simons FE et al. (1996)	EEG, during Drive	10	1 hr	2	LORATADINE	10		NO		
33	De Roeck et al. (1990)	ERP during Oddball task (auditory - tones)	10	20 min (5mir	2	LORATADINE	10	1	NO		
90	Pechadre et al. (1991)	Multiple Sleep Latency Test - MSLT EEG - quantitative, spectral analysis	10M	20 min	2	LORATADINE	20		NO		
39	Fink et al. (1979)	EEG - quantitative, spectral analysis	10	5 min	2	LORATADINE	40	YES			
69	Meador et al. (1989)	ERP - tonal oddball vigilance for P3	10	I	2	TERFENADINE	60		NO		
89	Pechadre et al. (1988)	EEG - quantitative, spectral analysis	10	Ei.	2	TERFENADINE	60		NO?		
101	Roehrs et al. (1984)	Multiple Sleep Latency Test - MSLT	10	5 min	2	TERFENADINE	60	YES			
114	Simons FE et al. (1996)	ERP during Oddball task (auditory - tones)	10M	1 hr 20 min /5min	2	TERFENADINE	60		NO		
	Swire et al. (1989)	ERP during Oddball task (auditory - tones)	10	20 min (5mir	2	TERFENADINE	60		NO bF		
117	1 7	a race (additory - folies)	10	8 min	2	TERFENADINE	60	i	NO		
11/ 119	Tharion et al. (1994)	ERP - visual patterns (PRED)	40	13	^	TEDEELIADIS					
	Tharion et al. (1994) Tharion et al. (1994)	ERP - visual patterns (PREP) ERP - auditory (BAEP)	10 10		2	TERFENADINE TERFENADINE	60 60		NC NC		

Note: 100% of findings for 1st generation drugs (9/9 vs 1/11=9.1% for 2nd gen.) showed significant sedation as measured by MSLT (SC# 10M). EEG and ERP findings (SC# 10) were more variable, resulting in 68.4% "YES" significant impairment in 1st generation drugs (3/17).

Overall (SC# 10, 10M), the Physiological measures of sedation demonstrated significant impairment in 78.6% 1st generation drugs vs 14.3% 2nd gen.

Appendix B

EXAMPLE of an Impairment Summary Sheet

YES/NO Counts by Behavioral Category

DRIVING-RELATED SKILLS PERFORMANCE IMPAIRMENT as a function of ANTIHISTAMINE (Drug/Dose), TASK CATEGORY and DOSING (Acute/Repeated)

Results shown for:

TASK CATEGORY: DOSING: Total #

DRIVING & PILOTING

Tests: NOTE: RESULTS shown are from data coded for Total of n=138 separate studies as reported in 130 scientific papers.

SC#: 1 (1R,1C,1S,1?) ACUTE 55 ** TABLE below reflects results from #STUDIES: 17 ** "TEST" = an experimental test of a given drug, dose, and task measure;

Road, Circuit, Simulators ... cited in #REFS: 16

Results of Query: #data lines; 2:

"YES" = statistically significant impairment relative to Placebo (p < 0.05).

1 at conoration:

1st generatio	MT:																		_			٠.
	D1: CH	LORPH	ENIRAMI	NE			D2: CLE	MASTIN	E		D8: DIP	HENHYD	RAMINE		 D4: HYE	ROXYZIN	E		D5: TRIF	OLIDINE		
DRUG CODE &	D1-4	D1-6	D1-8	D1-12	D1-1	6	D2-1	D2-2	D2-3	D2-4	D3-25	D3-50	D3-75+	D3-150+	D4-10	D4-25	D4-30	D4-50	D5<5	D5-5		O5-10+
Dose (mg):	24	. 6		12	ाः।	6	1	2	3	1 4	25	50	75,100	150,200+	10	20-25	30	50	1.5,2.5	5	7.5	10,15,20
					ar in	194																
23 #tests:	1	1	0	0	0	0	0	1 1	1	0	1	4	1	0	0	0	0	0	4	6	0	. 4
12 #NO:	0	1 (0	0	0	0	0	1	0	0	1 1	1	1		0	0	0	0	4	4	0	1
11 #YES:	1	1 (0	0	0	0	0		1	0	0		0	1 1	0	0	0	0		2	0	3
47.8% %YES:	100.0%	ER	R ER	R E	RR E	RR	ERR	100.0%	100.0%	ERR	0.0%	75.0%	0.0%	ERR	ERR	ERR	ERR	ERR	0.0%	33.3%	ERR	75.0%
											Ì				l							
	CHLORE	HENIR	<u>amine »</u>	cross dos	4	2	<u> LEMAS</u>	TINE ac	oss dose		DIPHEN	HYDRAMI	NE acros	s dose	HYDROX	YZINE acr	ross dose	!	TRIPOLIC			
		#tests:		1				#tests:	2			#tests:	6		ł	#tests:	0			#tests:	14	
		#NO :		0				#NO:	0		1	#NO:	3		•	#NO:	0		i	#NO:	9	
		#YES:		1				#YES:	2			#YES:	3			#YES:	0			#YES:	5	
		%YES	100.0	%	•			%YES:	100.0%			%YES:	50.0%			%YES:	ERR			%YES:	35.7%	

2nd generation:

Tile Adiloras	····							•											
•	N1: AST	EMIZOL	.E		N2: CE	TIRIZINE		N3: FE	COFENAD	ME		N4: LOR				N6: TER			
DRUG CODE &	Nicio	89.26	19133	40	(226)	100	2.20				000000000000000000000000000000000000000	14.510	COLOURALONS			NO. 40			
Dose (mg):							· · ·		- P.	2.0		10						246	

32 #tests:	0	0	0	0	1	4	2	0	1	1		6	1	0		7	6	3	
28 #NO:	0	0	0	0	1	3	1	0	1	1		6	1	0		6	6	2	
4 #YES:	0	0	0	0	0	1	1	0	0	0		0	0	0	I	1	0	1	
12.5% %YES	ERR	ERR	ERR	ERR	0.0%	25.0%	50.0%	ERR	0.0%	0.0%		0.0%	0.0%	ERR		14.3%	0.0%	33.3%	
•	'		•	•	l										.				
	ASTEMIZ	COLE ac	ross dose		CETIRIZ	INE acros	s dose	FEXOFE	NADINE :	cross do	50	LORATAL	XNE acro	ss dose	ı	TERFENA	DINE acr	oss dose	
		#tests:	0		- ·	#tests:	7	1	#tests:	2			#tests:	7	- 1	4	Hests:	16	
		#NO:	0		l	#NO:	5		#NO:	2			#NO:	7	- 1	#	#NO:	14	
,	•	#YES:	0		•	#YES:	2		#YES:	0	,	•	#YES:	0	-		YYES:	2	
		%YES:	ERR			%YES:	28.6%		%YES:	0.0%			%YES:	0.0%		9	XYES:	12.5%	

RESULTS in above table are from the following studies; REFERENCE numbers of research articles are shown:

Ref#: see master list for SC#: 1 (1R,1C,1S,1?)

Appendix C

EXAMPLE of aStudy Summary Sheet

(Note: A Study Summary Sheet was generated for each of n=138 studies from the 130 references. Copies are available from the authors upon request.)

CITATION

REF# 122

YEAR 1998

AUTHORS Vermeeren A, O'Hanlon JF.

TITLE Fexofenadine's effects, alone and with alcohol, on actual driving and psychomotor performance.

SOURCE J Allergy Clin Immunol

VOL:PP 101: 306-311

ALCOHOL? Y

[N=No, Y=Yes] IF study also included ALCOHOL treatment, coded results below reflect No Alcohol (or Placebo drink) conditions for test of drug alone effects

METHOD

Blind PC+ DB D2

DESIGN Ss (n) Males (n) AGES Cross x6 24 12

21 - 45

AGE (M) Population 31.5 +-8.5 Healthy volunteers PostDose | 1.5h perf,+3drive 1hr perf, 1hr drive

TEST duration

Acute Repeat Day 1 Day4, 5+alc Residual

Alerting effects? Fex 240mg improve drive & attenuate aic impair.

COMMENTS: Train: sep day; clemastine 2mg bid (h.s., AM day1) coded as 3mg Acute & 4mg R; F120,240AM, so A; F120bid, F60bid, so R: 240, 120mg; fexo improved drive & attentuated alc impair; but sig impair CTTI

RESULTS: DID STUDY SHOW STATISTICALLY SIGNIFICANT IMPAIRMENT (relative to Placebo) as function of DRUG (and DOSE) SHOWN BELOW?

					D1:	CHLC	RPHE	NIRAM	INE	D2:	CLEM	ASTINE		D3: 0	XPHENI	TYDRAN	MINE		D4: 1	YDRO	XYZINE	 D6:	TRIPO	IDINE	
RESULTS TASK (or Subjective SEDATION)	SC#	TaskDUR	A	Resid.	2.4m	g Omg	8.10	12mg	10mg	1mg	2000	3ma	4mg	25ma	50mg	75,100	150mg	200+ma	i .						10ma 20m
1 CRITICAL TRACKING (CTT) SCRI (5 Male)	8Cr	v. brief	X									YES										T			
2 CRITICAL TRACKING (CTT)SCRI (5 trists)	8Cr	v. brief)	<	1					1			NO	l								1			
3 REACTION TIME, Choice (CRT); Vis (L&R w. di	9C	v. brief	Х		1					1		NO		l								1			
4 REACTION TIME, Choice (CRT); Vie (L&R w. die	9C	v. brief	>	(1								NO	l								l			
5 VIGILANCE - Sustained Attention - ~ SCRI (45m	7	45 min	X		ı							NOWP		i								l			
6 VIGILANCE - Sustained Attention SCRI (45m	7	45 min	>	(i					į			NO	l					l			1			
7 DRIVING - Actual, Highway circuit	1R	~ 1hr	X		i i							YES		l								1			
8 DRIVING - Actual, Highway circuit	1R	~ 1 hr	×	(1					ĺ			YES												
9					ı																	1			
10					1								- 1									l			
11					l								- 1									1			
12					l				´				- 1						i			i			
13																						i .			
14					1				ı													1			
15									- 1				- 1												
16				i	l								- 1												
17					L																				
18																					_				
					N1:	ASTE	MIZOL	E	N2: C	ETIR	IZINE	N3: FE	XOFEN	LADINE	N4: L	ORATA	SINE	NS: TE	RFEN	ADINE	1				
TASK (or Subjective SEDATION)	SC#	TaskDUR	AR	Resid.	10-0	20	30ma	40mg	Seen	10ma	2000	AOmo	120	240	1000 1	20000	40000	****	120	240	1				

18																						
							N1:	ASTE	MIZOL	E.	N2:	CETIR	IZINE	N3: F	EXOFE	NADINE	N4:	LORAT	ADINE	N6:	TERFEN	ADINE
	TASK (or Subjective SEDATION)	SC#	TaskDUR	Δ	R	Resid.	10mg	20mg	30mg	40ma	5mg	10mg	20mg	60mg	120mg	240ma	10mg	20mg	40000	60ma	120mg	240mg
1	CRITICAL TRACKING (CTT) - ~SCRI (5 Irlain)	8Cr	v. brief	Х							1			l	YES	YES	1					
2	CRITICAL TRACKING (CTT) - ~SCRI (5 trials)	8Cr	v. brief		Х						1			1	NO	NO	1					
3	REACTION TIME, Choice (CRT); Vie (L&R w. de	9C	v. brief	Х			1							l	NO	NO						
4	REACTION TIME, Choice (CRT); Vis (L&R w. de	9C	v. brief		Х									1	NO	NO						
5	VIGILANCE - Sustained Attention - ~ SCRI (45m	7	45 min	X							ĺ			1	NO	NO	l			1		
6	VIGILANCE - Sustained Attention - ~ SCRI (45m	7	45 min		X		l				1			1	NO .	NO	l					
7	DRIVING - Actual, Highway circuit	1R	~ fly	X			1							l	NO	NO						
8	DRIVING - Actual, Highway circuit	1R	~ 1 fr		Х										NO	NO bP				Į		
9																				l		
10														1						l		
11														l								
12						-																1
13													I	1								
14																						
15													1									
16																						- 1
17										İ			- 1									
18						- 1																

CODES: Blind: DB=Double-blind, SB=Single-blind PC+: Positive control; Coded for 10 key drugs or other 1st (D) or 2nd (N) generation H1-entagonists or Misc. drugs (M) Dosing: A=Acute, R=Repeated, Resid=Residual effects

SC#: Skill Category: #1=Driving & Flying; 2=Psychomotor; 3=Perception; 4=Visual functions; 5=Cognitive Skills; 8=Divided Attention; 7=Vigilance; 8=Tracking; 9=Reaction Time; 10=Physiological (MSLT, EEG, ERP); 99=Subjective Sedation

REF# 122

STUDY SUMMARY SHEET: Page 2 of 2

YEAR 1998

AUTHORS Vermeeren A, O'Hanlon JF.

COMMENTS: n=24;driving & psychomotor perf; day1,4 &alc day5; O'Hanlon; issue: Fex impair CTT acute dose; improve drive & attenuate alc impair; alerting effect?

RESULTS - Continued... COMMENTS for each line of study results:

2 CRITICAL TRACKING (CTT) - SCRI (5 trials) 8C7 X CTT: n.s. Day4; but alc sig impaired, and C and F240 (AM dose) +alc sig > alc alone 3 REACTION TIME, Choloe (CRT): Vis (LER w. distractor 9C X CRT: n.s arry time or drug dose; but alc sig impaired 4 REACTION TIME, Choloe (CRT): Vis (LER w. distractor 9C X CRT: n.s arry time or drug dose; but alc sig impaired 5 VIGILANCE - Sustained Attention SCRI (45min) 7 X VIG: n.s. arry time or drug dose, but C trend impair Day1(p=.075); alc sig impaired 7 DRIVING - Actual, Highway drout 1R X DRIVING - Actual, Highway drout 1R X DRIVE: C sig impaired Day 1&4; n.s. T effect on Day1 10 11 12 13 14 15 16 17	atten alc impair!
---	-------------------

