STATE OF NEW HAMPSHIRE

STRATEGIC ACTION PLAN

FISCAL YEAR 2012

Developed and Prepared by the staff of the New Hampshire Highway Safety Agency 78 Regional Drive, Building 2 Concord, NH 03301-8530 (603) 271-2131 Fax (603) 271-3790

> GOVERNOR JOHN H. LYNCH EXECUTIVE DIRECTOR

Peter M. Thomson Highway Safety Coordinator And Governor's Representative

Debra H. Garvin, Program Manager Stephen D. Sargent, Field Representative John A. Clegg, Field Representative Deborah J. Farinella, Administrative Supervisor Nancy E. Averill, Accountant I

Federal Funding Sources: U.S. Department Of Transportation National Highway Traffic Safety Administration Federal Highway Administration

INDEX

STRATEGIC ACTION PLAN

FISCAL YEAR 2012

	Page
STATE CERTIFICATES AND ASSURANCES	3
MISSION STATEMENT	11
EXECUTIVE SUMMARY	11
PROCESS DESCRIPTION	12
PERFORMANCE PLAN	15
TRAFFIC SAFETY PERFORMANCE MEASURES	16
PROGRAM COST SUMMARY	22
 PROBLEM SOLUTION PLANS 12-01 Occupant Protection 12-02 Alcohol in Relation to Highway Safety 12-03 Police Traffic Services 12-04 Traffic Records 12-05 Emergency Medical Services 12-06 Program Management 12-07 Pedestrian/Bicycle Safety 12-08 Motorcycle Safety 12-09 Pupil Transportation Safety 12-10 Community Traffic Safety Programs/Safe Communities 	23 30 40 48 50 52 54 58 62 64
12-11 Roadway Safety12-12 Section 410 – Drunk Driving Prevention Programs	66 68

<u>STATE OF NEW HAMPSHIRE</u>

STATE CERTIFICATIONS AND ASSURANCES

Failure to comply with applicable Federal statutes, regulations and directives may subject State officials to civil or criminal penalties and/or place the State in a high risk grantee status in accordance with 49 CFR 18.12.

I certify that the State of New Hampshire complies with all applicable federal statutes, regulations, and directives in effect with respect to the periods for which it receives grant funding.

(a) Applicable provisions include, but are not limited to, the following: 23 U.S.C. Chapter 4 -Highway Safety Act of 1966, as amended; 49 CFR Part 18 - Uniform Administrative Requirements for Grants and Cooperative Agreements to State and Local Governments; 23 CFR Chapter II -(§§1200, 1205, 1206, 1250, 1251, & 1252) Regulations governing highway safety programs; NHTSA Order 462-6C - Matching Rates for State and Community Highway Safety Programs; and Highway Safety Grant Funding Policy for Field-Administered Grants.

Certifications and Assurances

Section 402 Requirements

(b) The Governor is responsible for the administration of the State highway safety program through the NH Highway Safety Agency (NH RSA 238) which has adequate powers and is suitably equipped and organized (as evidenced by appropriate oversight procedures governing such areas as procurement, financial administration, and the use, management, and disposition of equipment) to carry out the program (23 USC 402(b) (1) (A));

(c) The political subdivisions of this State are authorized, under NH RSA 238:6, to carry out within their jurisdictions local highway safety programs which have been approved by the Governor and are in accordance with the uniform guidelines promulgated by the Secretary of Transportation (23 USC 402(b) (1) (B));

(d) At least 40 per cent of all Federal funds apportioned to this State under 23 USC 402 for this fiscal year will be expended by or for the benefit of the political subdivision of the State in carrying out local highway safety programs in accordance with 23 USC 402(b) (1) (C), unless this requirement is waived in writing;

(e) This State's highway safety program provides adequate and reasonable access for the safe and convenient movement of physically handicapped persons, including those in wheelchairs, across curbs constructed or replaced on or after July 1, 1976, at all pedestrian crosswalks throughout the state in accordance with 23 USC 402(b) (1) (D);

(f) The State will implement activities in support of national highway safety goals to reduce motor vehicle related fatalities that also reflect the primary data-related crash factors within the State as identified by the State highway safety planning process, including: 1) National law enforcement mobilizations; 2) Sustained enforcement of statutes addressing impaired driving, occupant protection, and driving in excess of posted speed limits; 3) An annual statewide safety belt use survey in accordance with criteria established by the Secretary for the measurement of State safety belt use rates to ensure that the measurements are accurate and representative; 4) Development of statewide data systems to provide timely and effective data analysis to support allocation of highway safety resources. (23 USC 402 (b) (1) (E))

(g) The State shall actively encourage all relevant law enforcement agencies in the State to follow the guidelines established for vehicular pursuits issued by the International Association of Chiefs of Police that are currently in effect. (23 USC 402 (1)).

Other Federal Requirements

(h) Cash drawdowns will be initiated only when actually needed for disbursement (49 CFR 18.20); cash disbursements and balances will be reported in a timely manner as required by NHTSA (49 CFR 18.21); the same standards of timing and amount, including the reporting of cash disbursement and balances, will be imposed upon any secondary recipient organizations (49 CFR 18.41); failure to adhere to these provisions may result in the termination of drawdown privileges.

(i) The State has submitted appropriate documentation for review to the single point of contact designated by the Governor to review Federal programs, as required by Executive Order 12372 (Intergovernmental Review of Federal Programs);

(j) Equipment acquired under this agreement for use in highway safety program areas shall be used and kept in operation for highway safety purposes by the State; or the State, by formal agreement with appropriate officials of a political subdivision or State agency, shall cause such equipment to be used and kept in operation for highway safety purposes (23 CFR 1200.21).

(k) The State will comply with all applicable State procurement procedures and will maintain a financial management system that complies with the minimum requirements of 49 CFR 18.20;

(I) The State's highway safety program has been specifically exempted from the provisions of Circular A-95 by the Governor of the State of New Hampshire.

(m) Federal Funding Accountability and Transparency Act (FFATA)

The State will comply with FFATA guidance, <u>OMB Guidance on FFATA Subaward and Executive</u> <u>Compensation Reporting</u>, August 27, 2010,

(<u>https://www.fsrs.gov/documents/OMB_Guidance_on_FFATA_Subaward_and_Executive_Comp_ensation_Reporting_08272010.pdf</u>) by reporting to FSRS.gov for each sub-grant awarded:

- * Name of the entity receiving the award;
- * Amount of the award; *
- Information on the award including transaction type, funding agency, the North American Industry Classification System code or Catalog of Federal Domestic Assistance number (where applicable), program source;
- * Location of the entity receiving the award and the primary location of performance under the award, including the city, State, congressional district, and country, and an award title descriptive of the purpose of each funding action;
- * A unique identifier (DUNS);
- * The names and total compensation of the five most highly compensated officers of the entity if, of the entity receiving the award and of the parent entity of the recipient, should the entity be owned by another entity;

(i) The entity in the preceding fiscal year received—

(I) 80 percent or more of its annual gross revenues in Federal awards; and (II) \$25,000,000 or more in annual gross revenues from Federal awards; and ii) The public does not have access to information about the compensation of the senior executives of the entity through periodic reports filed under section 13(a) or 15(d) of the Securities Exchange Act of 1934 (15 U.S.C. 78m(a), 78o(d)) or section 6104 of the Internal Revenue Code of 1986;

* Other relevant information specified by the Office of Management and Budget in subsequent guidance or regulation.

(n) The State highway safety agency will comply with all Federal statutes and implementing regulations relating to nondiscrimination. These include but are not limited to: (a) Title VI of the Civil Rights Act of 1964 (P.L. 88-352) which prohibits discrimination on the basis of race, color or national origin (and 49 CFR Part 21); (b) Title IX of the Education Amendments of 1972, as

amended (20 U.S.C. §§ 1681-1683, and 1685-1686), which prohibits discrimination on the basis of sex; (c) Section 504 of the Rehabilitation Act of 1973, as amended (29 U.S.C. §794) and the Americans with Disabilities Act of 1990 (42 USC § 12101, et seq.; PL 101-336), which prohibits discrimination on the basis of disabilities (and 49 CFR Part 27); (d) the Age Discrimination Act of 1975, as amended (42U.S.C. §§ 6101-6107), which prohibits discrimination on the basis of age; (e) the Drug Abuse Office and Treatment Act of 1972 (P.L. 92-255), as amended, relating to nondiscrimination on the basis of drug abuse; (f) the comprehensive Alcohol Abuse and Alcoholism Prevention, Treatment and Rehabilitation Act of 1970(P.L. 91-616), as amended, relating to nondiscrimination on the basis of alcohol abuse of alcoholism; (g) §§ 523 and 527 of the Public Health Service Act of 1912 (42 U.S.C. §§ 290 dd-3 and 290 ee-3), as amended, relating to confidentiality of alcohol and drug abuse patient records; (h) Title VIII of the Civil Rights Act of 1968 (42 U.S.C. §§ 3601 et seq.), as amended, relating to nondiscrimination in the sale, rental or financing of housing; (i) any other nondiscrimination provisions in the specific statute(s) under which application for Federal assistance is being made; The Civil Rights Restoration Act of 1987, which provides that any portion of a state or local entity receiving federal funds will obligate all programs or activities of that entity to comply with these civil rights laws; and, (k) the requirements of any other nondiscrimination statute(s) which may apply to the application.

The Drug-Free Workplace Act of 1988(41 U.S.C. 702)

In accordance with the Drug-Free Workplace Act of 1988 (41 U.S.C. 702) and former Governor Judd Gregg's Executive Order No. 89-6, the State will provide a drug-free workplace by:

a. Publishing a statement notifying employees that the unlawful manufacture, distribution, dispensing, possession or use of a controlled substance is prohibited in the grantee's workplace and specifying the actions that will be taken against employees for violation of such prohibition;

b. Establishing a drug-free awareness program to inform employees about: 1) The dangers of drug abuse in the workplace; 2) The grantee's policy of maintaining a drug-free workplace; 3) Any available drug counseling, rehabilitation, and employee assistance programs; and 4) The penalties that may be imposed upon employees for drug violations occurring in the workplace.

c. Making it a requirement that each employee engaged in the performance of the grant be given a copy of the statement required by paragraph (a).

d. Notifying the employee in the statement required by paragraph (a) that, as a condition of employment under the grant, the employee will: 1) Abide by the terms of the statement; and 2) Notify the employer of any criminal drug statute conviction for a violation occurring in the workplace no later than five days after such conviction.

e. Notifying the agency within ten days after receiving notice under subparagraph (d) (2) from an employee or otherwise receiving actual notice of such conviction.

f. Taking one of the following actions, within 30 days of receiving notice under subparagraph (d) (2), with respect to any employee who is so convicted: 1) Taking appropriate personnel action against such an employee, up to and including termination; or 2) Requiring such employee to participate satisfactorily in a drug abuse assistance or rehabilitation program approved for such purposes by a Federal, State, or local health, law enforcement, or other appropriate agency.

g. Making a good faith effort to continue to maintain a drug-free workplace through implementation of paragraphs (a), (b), (c), (d), (e), and (f) above.

Buy America Act

The State will comply with the provisions of the Buy America Act (49 U.S.C. 5323(j)) which contains the following requirements:

Only steel, iron and manufactured products produced in the United States may be purchased with Federal funds unless the State determines that such domestic purchases would be inconsistent with the public interest; that such materials are not reasonably available and of a satisfactory quality; or that inclusion of domestic materials will increase the cost of the overall project contract by more than 25 percent. Clear justification for the purchase of non-domestic items must be in the form of a waiver request submitted to and approved by the Secretary of Transportation.

Political Activity (Hatch Act)

The State will comply, as applicable, with provisions of the Hatch Act (5 U.S.C. §§1501-1508 and 7324-7328) which limit the political activities of employees whose principal employment activities are funded in whole or in part with Federal funds.

Certification Regarding Federal Lobbying

Certification for Contracts, Grants, Loans, and Cooperative Agreements

The undersigned certifies, to the best of his or her knowledge and belief, that:

1. No Federal appropriated funds have been paid or will be paid, by or on behalf of the undersigned, to any person for influencing or attempting to influence an officer or employee of any agency, a Member of Congress, an officer or employee of Congress, or an employee of a Member of Congress in connection with the awarding of any Federal contract, the making of any Federal grant, the making of any Federal loan, the entering into of any cooperative agreement, and the extension, continuation, renewal, amendment, or modification of any Federal contract, grant, loan, or cooperative agreement.

2. If any funds other than Federal appropriated funds have been paid or will be paid to any person for influencing or attempting to influence an officer or employee of any agency, a Member of Congress, an officer or employee of Congress, or an employee of a Member of Congress in connection with this Federal contract, grant, loan, or cooperative agreement, the undersigned shall complete and submit Standard Form-LLL, "Disclosure Form to Report Lobbying," in accordance with its instructions.

3. The undersigned shall require that the language of this certification be included in the award documents for all sub-award at all tiers (including subcontracts, subgrants, and contracts under grant, loans, and cooperative agreements) and that all subrecipients shall certify and disclose accordingly.

This certification is a material representation of fact upon which reliance was placed when this transaction was made or entered into. Submission of this certification is a prerequisite for making or entering into this transaction imposed by section 1352, Title 31, U.S. Code. Any person who fails to file the required certification shall be subject to a civil penalty of not less than \$10,000 and not more than \$100,000 for each such failure.

Restriction on State Lobbying

None of the funds under this program will be used for any activity specifically designed to urge or influence a State or local legislator to favor or oppose the adoption of any specific legislative proposal pending before any State or local legislative body. Such activities include both direct and indirect (e.g., "grassroots") lobbying activities, with one exception. This does not preclude a State official whose salary is supported with NHTSA funds from engaging in direct communications with State or local legislative officials, in accordance with customary State practice, even if such communications urge legislative officials to favor or oppose the adoption of a specific pending legislative proposal.

Certification Regarding Debarment and Suspension

In accordance with the provision of 49 CFR Part 29, the State agrees that it shall not knowingly enter into any agreement under its Highway Safety Plan with a person or entity that is barred, suspended, declared ineligible, or voluntarily excluded from participation in the Section 402 program, unless otherwise authorized by NHTSA. The State further agrees that it will include a clause in all lower tier covered transactions and in solicitations for lower tier covered transactions.

Instructions for Primary Certification

1. By signing and submitting this proposal, the prospective primary participant is providing the certification set out below.

2. The inability of a person to provide the certification required below will not necessarily result in denial of participation in this covered transaction. The prospective participant shall submit an explanation of why it cannot provide the certification set out below. The certification or explanation will be considered in connection with the department or agency's determination whether to enter into this transaction. However, failure of the prospective primary participant to furnish a certification or an explanation shall disqualify such person from participation in this transaction.

3. The certification in this clause is a material representation of fact upon which reliance was placed when the department or agency determined to enter into this transaction. If it is later determined that the prospective primary participant knowingly rendered an erroneous certification, in addition to other remedies available to the Federal Government, the department or agency may terminate this transaction for cause or default.

4. The prospective primary participant shall provide immediate written notice to the department or agency to which this proposal is submitted if at any time the prospective primary participant learns its certification was erroneous when submitted or has become erroneous by reason of changed circumstances.

5. The terms *covered transaction, debarred, suspended, ineligible, lower tier covered transaction, participant, person, primary covered transaction, principal, proposal, and voluntarily excluded,* as used in this clause, have the meaning set out in the Definitions and coverage sections of 49 CFR Part 29. You may contact the department or agency to which this proposal is being submitted for assistance in obtaining a copy of those regulations.

6. The prospective primary participant agrees by submitting this proposal that, should the proposed covered transaction be entered into, it shall not knowingly enter into any lower tier covered transaction with a person who is proposed for debarment under 48 CFR Part 9, subpart 9.4, debarred, suspended, declared ineligible, or voluntarily excluded from participation in this covered transaction, unless authorized by the department or agency entering into this transaction.

7. The prospective primary participant further agrees by submitting this proposal that it will include the clause titled "Certification Regarding Debarment, Suspension, Ineligibility and Voluntary Exclusion-Lower Tier Covered Transaction," provided by the department or agency entering into this covered transaction, without modification, in all lower tier covered transactions and in all solicitations for lower tier covered transactions.

8. A participant in a covered transaction may rely upon a certification of a prospective participant in a lower tier covered transaction that it is not proposed for debarment under 48 CFR Part 9, subpart 9.4, debarred, suspended, ineligible, or voluntarily excluded from the covered transaction, unless it knows that the certification is erroneous. A participant may decide the method and frequency by which it determines the eligibility of its principals. Each participant may, but is not required to, check the list of Parties Excluded from Federal Procurement and Non-procurement Programs.

9. Nothing contained in the foregoing shall be construed to require establishment of a system of records in order to render in good faith the certification required by this clause. The knowledge and information of a participant is not required to exceed that which is normally possessed by a prudent person in the ordinary course of business dealings.

10. Except for transactions authorized under paragraph 6 of these instructions, if a participant in a covered transaction knowingly enters into a lower tier covered transaction with a person who is proposed for debarment under 48 CFR Part 9, subpart 9.4, suspended, debarred, ineligible, or voluntarily excluded from participation in this transaction, in addition to other remedies available to the Federal Government, the department or agency may terminate this transaction for cause or default.

<u>Certification Regarding Debarment, Suspension, and Other Responsibility Matters-Primary</u> <u>Covered Transactions</u>

1. The prospective primary participant certifies to the best of its knowledge and belief, that its principals: a) are not presently debarred, suspended, proposed for debarment, declared ineligible, or voluntarily excluded by any Federal department or agency; b) have not within a three-year period preceding this proposal been convicted of or had a civil judgment rendered against them for commission of fraud or a criminal offense in connection with obtaining, attempting to obtain, or performing a public (Federal, State or local) transaction or contract under a public transaction; violation of Federal or State antitrust statutes or commission of embezzlement, theft, forgery, bribery, falsification or destruction of record, making false statements, or receiving stolen property; c) are not presently indicted for or otherwise criminally or civilly charged by a governmental entity (Federal, State or Local) with commission of any of the offenses enumerated in paragraph (1)(b) of this certification; and d) have not within a three-year period preceding this application/proposal had one or more public transactions (Federal, State, or local) terminated for cause or default.

2. Where the prospective primary participant is unable to certify to any of the Statements in this certification, such prospective participant shall attach an explanation to this proposal.

Instructions for Lower Tier Certification

1. By signing and submitting this proposal, the prospective lower tier participant is providing the certification set out below.

2. The certification in this clause is a material representation of fact upon which reliance was placed when this transaction was entered into. If it is later determined that the prospective lower tier participant knowingly rendered an erroneous certification, in addition to other remedies

available to the Federal government, the department or agency with which this transaction originated may pursue available remedies, including suspension and/or debarment.

3. The prospective lower tier participant shall provide immediate written notice to the person to which this proposal is submitted if at any time the prospective lower tier participant learns that its certification was erroneous when submitted or has become erroneous by reason of changed circumstances.

4. The terms *covered transaction, debarred, suspended, ineligible, lower tier covered transaction, participant, person, primary covered transaction, principal, proposal, and voluntarily excluded*, as used in this clause, have the meanings set out in the Definition and Coverage sections of 49 CFR Part 29. You may contact the person to whom this proposal is submitted for assistance in obtaining a copy of those regulations.

5. The prospective lower tier participant agrees by submitting this proposal that, should the proposed covered transaction be entered into, it shall not knowingly enter into any lower tier covered transaction with a person who is proposed for debarment under 48 CFR Part 9, subpart 9.4, debarred, suspended, declared ineligible, or voluntarily excluded from participation in this covered transaction, unless authorized by the department or agency with which this transaction originated.

6. The prospective lower tier participant further agrees by submitting this proposal that it will include the clause titled "Certification Regarding Debarment, Suspension, Ineligibility and Voluntary Exclusion -- Lower Tier Covered Transaction," without modification, in all lower tier covered transactions and in all solicitations for lower tier covered transactions. (See below)

7. A participant in a covered transaction may rely upon a certification of a prospective participant in a lower tier covered transaction that it is not proposed for debarment under 48 CFR Part 9, subpart 9.4, debarred, suspended, ineligible, or voluntarily excluded from the covered transaction, unless it knows that the certification is erroneous. A participant may decide the method and frequency by which it determines the eligibility of its principals. Each participant may, but is not required to, check the List of Parties Excluded from Federal Procurement and Non-procurement Programs.

8. Nothing contained in the foregoing shall be construed to require establishment of a system of records in order to render in good faith the certification required by this clause. The knowledge and information of a participant is not required to exceed that which is normally possessed by a prudent person in the ordinary course of business dealings.

9. Except for transactions authorized under paragraph 5 of these instructions, if a participant in a covered transaction knowingly enters into a lower tier covered transaction with a person who is proposed for debarment under 48 CFR Part 9, subpart 9.4, suspended, debarred, ineligible, or voluntarily excluded from participation in this transaction, in addition to other remedies available to the Federal government, the department or agency with which this transaction originated may pursue available remedies, including suspension and/or debarment.

<u>Certification Regarding Debarment, Suspension, Ineligibility and Voluntary Exclusion -- Lower Tier</u> <u>Covered Transactions:</u>

1. The prospective lower tier participant certifies, by submission of this proposal, that neither it nor its principals is presently debarred, suspended, proposed for debarment, declared ineligible, or voluntarily excluded from participation in this transaction by any Federal department or agency.

2. Where the prospective lower tier participant is unable to certify to any of the statements in this certification, such prospective participant shall attach an explanation to this proposal.

Policy to Ban Text Messaging While Driving

In accordance with Executive Order 13513, Federal Leadership On Reducing Text Messaging While Driving, and DOT Order 3902.10, Text Messaging While Driving, States are encouraged to:

1. Adopt and enforce workplace safety policies to decrease crashes caused by distracted driving including policies to ban text messaging while driving: a) Company-owned or –rented vehicles, or Government-owned, leased or rented vehicles; or b) Privately-owned when on official Government business or when performing any work on behalf of the Government.

2. Conduct workplace safety initiatives in a manner commensurate with the size of the business, such as: a) Establishment of new rules and programs or re-evaluation of existing programs to prohibit text messaging while driving; and b) Education, awareness, and other outreach to employees about the safety risks associated with texting while driving.

Environmental Impact

The Governor's Representative for Highway Safety has reviewed the State's Fiscal Year highway safety planning document and hereby declares that no significant environmental impact will result from implementing this Highway Safety Plan. If, under a future revision, this Plan will be modified in such a manner that a project would be instituted that could affect environmental quality to the extent that a review and statement would be necessary, this office is prepared to take the action necessary to comply with the National Environmental Policy Act of 1969 (42 USC 4321 et seq.) and the implementing regulations of the Council on Environmental Quality (40 CFR Parts 1500-1517).

August 3, 2011 Peter M. Thomson, Coordinator Date NH Highway Safety Agency



John H. Lynch GOVERNOR STATE OF NEW HAMPSHIRE OFFICE OF THE GOVERNOR

HIGHWAY SAFETY AGENCY 78 REGIONAL DRIVE, BUILDING 2 CONCORD, N.H. 03301-8530

TDD Access: Relay NH 1-800-735-2964 603-271-2131 FAX 603-271-3790 Peter M. Thomson COORDINATOR

August 3, 2011

Certificate of Compliance with 2 CFR 225, Appendix B, h(3)

I hereby certify that all NH Highway Safety Agency employees time which is charged to federal funds utilize Section 402 funds. This certification is to verify that all Time and Attendance charges from federal sources come from that single cost objective which brings the State of New Hampshire into compliance with the applicable federal regulation as stated in 2 CFR 225, Appendix B, h(3). An additional certification will be provided by the NH Highway Safety Agency each year in April in order to meet the federal requirement for biennial certification.

Peter Thomson Coordinator

MISSION STATEMENT

The NH Highway Safety Agency (NHHSA) is the agency responsible under the executive direction of the Governor to develop and implement a statewide program designed to reduce traffic crashes and the resulting deaths, injuries, and property damage. The Agency is the focal point for highway safety issues in New Hampshire and provides leadership by promoting highway safety in developing, promoting, and coordinating programs that directly influence public and private policy while broadening public awareness of highway safety.

EXECUTIVE SUMMARY

This document is the State of New Hampshire's plan to reduce deaths, personal injuries, and property damage resulting from traffic crashes. The plan focuses on programs that address the priority areas out-lined by the National Highway Traffic Safety Administration (NHTSA) and the Federal Highway Administration (FHWA) and describes activities scheduled for implementation during Fiscal Year 2012 commencing October 1, 2011, and ending September 30, 2012. Priority funding areas supported with Section 402 funds include: Occupant Protection, Impaired Driving, Police Traffic Services & Speed Control, Traffic Records, Emergency Medical Services, Pedestrian/Bicycle Safety, and Motorcycle Safety. Funds are also included for Community Traffic Safety Programs/Safe Communities and Roadway Safety activities. Prior year Section 2010 Motorcycle Incentive funds will be used for motorcycle training and awareness programs; Section 408 funds will be used to evaluate, improve and link highway safety data and traffic records systems; and Section 410 funds will support the implementation and enforcement of alcohol-impaired driving prevention programs.

During the 2011 legislative session several bills were acted upon by the New Hampshire Senate and House of Representatives.

HB 148 relative to federal funding for motorcycle-only roadside checkpoints, signed by the Governor effective July 15, 2011, states that "no law enforcement agency of the state or a political subdivision of the state may accept federal funding for the purpose of which is to establish motorcycle-only road-side checkpoints.

HB 283 relative to impaired drivers, would require, to the extent practicable, an arraignment for a DWI charge within 14 business days of the violation; modification to treatment requirements for DWI offenders; and elimination of the driving while impaired education/intervention programs. This bill has been retained in the Criminal Justice and Public Safety Committee.

HB 432 limiting law enforcement officers from stopping women for traffic violations at night until arriving at a lighted area was found Inexpedient to Legislate.

HB 478 authorizing testimony by video teleconference at the Department of Safety Administrative Hearings office and in district courts for motor vehicle cases was signed by the Governor effective August 27, 2011.

HB 547 prohibiting the use of hand-held cellular phones while driving was found Inexpedient to Legislate.

HB 637 lowering the legal drink age for members of the armed forces to 18 years of age was found Inexpedient to Legislate.

SB 31 signed by the Governor effective April 28, 2011, clarifies the procedure for revocation or denial of a driver's license for drug or alcohol involvement by persons under 21 years of age.

PROCESS DESCRIPTION

The NH Highway Safety Agency (NHHSA) sends a letter each January to the mayors, chairmen of boards of selectmen, and police and fire chiefs in each of the 234 towns and cities, the 10 county sheriffs, and to those state agencies and other eligible grantees who have a direct interest in promoting highway safety. This letter defines the federal guidelines and potential funding areas and includes a form for them to complete listing anticipated highway safety projects and funding amounts which they would like to address in the up-coming federal fiscal year. This planning information must be submitted to the NHHSA by March 31. To assist in the process, the NHHSA staff periodically addresses the police and fire chiefs to clarify federal guidelines, Agency policies, and the application process. While state agencies submit grant applications for the upcoming fiscal year, the one-page planning forms received from local and county government entities listing anticipated highway safety-related efforts are carefully reviewed for funding based on identified problems and proposed countermeasures. The Agency's two field representatives (one assigned to the northern five counties and one assigned to the southern five counties) then work with the designated contact within each community and assist them in completing grant applications, and the program manager works with representatives of the various state agencies.

Municipal government entities must appoint a Highway Safety Committee and designate a chairperson. The committee should hold regular meetings to identify problems/needs, determine priorities, establish objectives and countermeasures, develop highway safety programs, and implement/monitor efforts.

In order to qualify for funding, an application must clearly identify a traffic safety problem or need as it relates to an identified statewide problem. However, consideration is also given to identified problems at the local level that support and are compatible with the overall highway safety effort. Applications must include: clear problem identification (who, what, when, where, why); a proposed solution to the problem (how); and the results expected to be achieved through application of the proposed solution (long and short-term goals). The anticipated results must justify the cost. Since highway safety funds are "seed" monies awarded to initiate or expand highway safety programs, it is important that applicants become self-sufficient and that programs continue once federal assistance is no longer available.

Although applications are received and acted upon throughout the course of the year, priority is given to funding those projects that involve on-going efforts related to the administration/management of the overall highway safety program and those efforts to which the Agency has made a threeyear funding commitment. Approval of any application is contingent upon the availability of federal funds. Agency funding guidelines allow for the purchase of replacement equipment in accordance with specific criteria, and careful attention is given to prevent the issue of supplanting.

In addition to the planning letter, the NHHSA uses information provided by the two field representatives and other Agency personnel throughout the year resulting from contacts with grantees and potential grantees. Problem identification and the development of solutions is an on-going process that sometimes necessitates adjustments within program funding areas during the year.

The NHHSA continues to work with a variety of state, county, federal, public and private highway safety agencies and organizations including but not limited to: NH Department of Transportation, NH Department of Safety (State Police, Division of Motor Vehicles and Division of Fire Safety and Emergency Management), NH Department of Justice, Administrative Office of the Courts, NH Liquor Commission, NH Traffic Safety Commission, NH Police Standards & Training Council, NH Health and Human Services, NH Association of Chiefs of Police, NH Sheriffs' Association, NH Police Officers' Association, National Highway Traffic Safety Administration, Federal Highway Administration, the state's U.S. Congressional Representatives and Senators, Governors' Highway Safety Association, Safety & Health Council/Northern New England, the University of New Hampshire, and the Brain Injury Foundation. It is through these on-going working relationships with these and other partners that the highway safety program in New Hampshire is strengthened.

IDENTIFY PROBLEMS

The NH Strategic Action Plan (SAP) is developed through problem identification that involves the analysis of crash data, violators ticketed, surveys, and input from other agencies (state, county, local and private) which have a vested interest in advancing the cause of highway safety. Fine tuning of problem identification involves determining what highway safety problems are occurring, when they are occurring, where they are occurring, why they are occurring, and who is involved.

Each year the NHHSA reviews traffic crash data provided by the Planning Bureau, NH Department of Transportation, and the Fatality Analysis Reporting System (FARS) housed within the Division of Motor Vehicles, NH Department of Safety. Additional data provided by the Division of Motor Vehicles, the Department of Transportation, Emergency Medical Services/Fire Standards, the Office of State Planning, NHTSA, and FHWA allows for analysis and comparison of other factors (i.e. number of licensed drivers by category, motor vehicle and motorcycle registrations, population, miles driven, injury data, etc.) that impact highway safety in the state.

Analyses of data for several years from various sources is used to identify problem areas throughout the state, to develop countermeasures in accordance with federal standards (priority areas), to propose projects, establish objectives and performance goals, and to obligate funds. Data reviewed includes analysis of all fatalities (i.e. vehicle, motorcycle, pedestrian/bicycle, age, time of day, cause, alcohol/drug involvement, seat belt usage, etc.). In addition, staff members review current year efforts and activities in the various program areas for strengths, weaknesses, problems, successes, and failures.

With the overall goal of reducing motor vehicle crashes and the resulting deaths, injuries, and property damage, the problem identification process focuses on the national priority areas and includes: Occupant Protection, Impaired Driving, Police Traffic Services & Speed Control, Traffic Records, Emergency Medical Services, Pedestrian/Bicycle Safety, and Motorcycle Safety, as well as Community Traffic Safety Programs/Safe Communities and Roadway Safety activities.

Based upon a review of the data, problems identified by the NHHSA and its partners, a review of current programs, etc., the Agency has developed countermeasures within the following funding areas that will positively impact a reduction in crashes, fatalities, and injuries.

PSP 12-01 (OP) Occupant Restraints. To expand the Child Passenger Safety Program to include more children, increase adult and child restraint usage through public information and education, expand the campaign to increase usage by teenagers and pickup truck operators, conduct child seat inspections, measure current usage, and continue the training of CPS technicians. Funds will also support enforcement of the CPS law and contracts with vendors to conduct the annual NHTSA-approved seat belt usage survey and the NHTSA Attitude Survey.

PSP 12-02 (AL) Alcohol and/or Other Drugs. To reduce the number of crashes in which alcohol and/or other drugs are primary contributing factors by continuing public information and education, enhanced enforcement including overtime DWI patrols, administration of the DRE program, covering administrative costs associated with the DWI mobile command van, purchase of Preliminary Breath Testing (PBT) devices, purchase of driving simulators, and contracting for the NHTSA Attitude Survey.

PSP 12-03 (PT) Police Traffic Services. To achieve and maintain compliance with posted speed limits and motor vehicle laws through enhanced enforcement, public information and education; assisting local/county and State Police with the purchase of equipment; funding enforcement of red light running and other violations; conducting dedicated school bus enforcement during hours when students are being transported to/from school; the purchase of equipment and crash investigation training; and contracting for the NHTSA Attitude Survey.

PSP 12-04 (TR) Traffic Records. To continue the development and operation of a computerized data processing system that will assure appropriate crash and injury data is available for planning, implementing, and evaluating highway safety programs at state and local levels. Section 408 funds will support programs to improve collection and accessibility of state data used to identify problems and priorities for highway safety programs.

PSP 12-05 (EM) Emergency Medical Services. To continue to provide assistance to local emergency medical providers for the purchase of equipment for the rapid extrication of crash victims.

PSP 12-06 (PA) Program Management. To continue a management system based on problem identification through data analysis and the implementation, coordination, and evaluation of countermeasures that will aid in reducing highway crashes.

PSP 12-07 (PS) Pedestrian and Bicycle Safety. To increase public awareness of pedestrian and bicycle fatalities and injuries through public information and education, purchase of bicycle safety helmets for local safety programs, and pedestrian and bicycle enforcement patrols to reduce the number of pedestrian and bicycle fatalities and injuries.

PSP 12-08 (MC) Motorcycle Safety. Through public information and education, efforts will be made to reduce the number of motorcycle crashes resulting in injuries and fatalities. Section 2010 funds will support efforts to enhance motorcycle training and safety programs throughout the state.

PSP 12-09 (SB) Pupil Transportation. To continue and enhance a comprehensive, statewide pupil transportation program.

PSP 12-10 (CP/SA) Community Traffic Safety Programs/Safe Communities. To continue program activity at the local level by initiating and funding at least one new Safe Community program or expanding activities of existing Safe Community groups.

PSP 12-11 (RS) Roadway Safety. To provide highway safety engineering services through the state and local communities for traffic safety improvements, continue the analysis of all available traffic records, continued funding of the Operation Lifesaver program to promote safety at railroad crossings, and purchase of variable message boards for public works departments.

PSP 12-12 (K8) Section 410 Drunk Driving Prevention Programs. Using prior year Section 410 funds, programs will continue to elevate the State's efficiency in combating the DWI problems through increased enforcement, sobriety checkpoints and training, continuation of the Department of Justice Traffic Safety Research Prosecutor, and the purchase of in-cruiser video equipment.

PERFORMANCE PLAN

The State of New Hampshire, located in the upper northeast of the country, has a population of 1,316,256 residents (2010 estimated) and a landmass of 9,282.11 square miles which results in a population density of 141.81 people per square mile. The State is composed of ten (10) counties with 234 cities/towns. Sixty-four (64.0) percent of the population (842,389) reside in the three counties of Hillsborough, Merrimack, and Rockingham, all of which are located in the southern half of the State. These three counties cover 2,574.22 square miles resulting in a population density of 327.24 people per square mile, more than double the state average. The Cities of Manchester and Nashua, both located in Hillsborough County, are the State's two most heavily populated with approximately 109,565 and 86,494 residents respectively. Approximately 94 percent of the population is white, while the remaining 6 percent represents all other populations (i.e. black/African American, Indian, Asian, Hispanic, all others).

New Hampshire's public road system consists of approximately 17,029 miles, of which 225 miles are interstate highways and 52 miles are non-interstate turnpike highways.

The following chart shows the State's most heavily populated cities/towns and their locations within the State's ten counties. The ten most populated communities are located in the southern five counties of the State. (2010 Census—NH Office of Energy and Planning).

Chart No. 1									
	COUNTY & L	ARGEST CITIES/TOWNS \	<u>Nithin County</u>						
	(.	2010 POPULATION FIGU	RES)						
	County		City/Town						
County	Population	<u>City/Town</u>	Population	Location					
	Southe	ern Counties & Larg	est Cities/Towns						
Hillsborough	400,721	Manchester	109,565	South Central					
		Nashua	86,494	South Central					
		Merrimack	25,494	South Central					
Rockingham	295,223	Derry	33,109	South Central					
		Salem	28,776	South Central					
		Londonderry	24,129	Southeast					
Merrimack	146,445	Concord	42,695	Central					
		Hooksett	13,451	South Central					
Strafford	123,143	Dover	29,987	Southeast					
		Rochester	29,752	Southeast					
Cheshire	77,117	Keene	23,409	Southwest					
Sub-Total	1,042,649		446,861						
		Counties & Largest (
Grafton	89,118	Lebanon	13,151	West Central					
		Hanover	11,260	West Central					
Belknap	60,088	Laconia	15,951	Central					
		Gilford	6,803	Central					
Carroll	47,698	Conway	10,115	Northeast					
		Wolfeboro	6,269	East Central					
Sullivan	43,742	Claremont	13,355	West Central					
_		Newport	6,507	West Central					
Coos	32,961	Berlin	10,051	North					
		Lancaster	3,507	North					
Sub-Total	273,607		96,969						
TOTAL	1,316,256		543,830						
IUIAL	1,310,230		543,030						

TRAFFIC SAFETY PERFORMANCE MEASURES

Core Outcome Measures

- C-1 *Traffic Fatalities (FARS).* To decrease traffic fatalities 5 percent from the 2010 calendar base year of 128 to 122 by December 31, 2012.
- C-2 *Serious Traffic Injuries (State Crash Data).* To decrease serious traffic injuries 5 percent from the 2010 calendar base year of 12,670 to 12,037 by December 31, 2012.
- C-3 a) *Mileage Death Rate (FARS).* To decrease the mileage death rate from the 2008 calendar base year of 1.06 to 1.0 by December 31, 2012.

b) *Rural Mileage Death Rate (FARS).* To decrease the rural mileage death rate from the 2008 calendar base year of 2.21 to 2.00 by December 31, 2012.

c) *Urban Mileage Death Rate (FARS).* To decrease the urban mileage death rate from the 2008 calendar base year of .15 to .14 by December 31, 2012.

- C-4 Unrestrained Passenger Vehicle Occupant Fatalities (FARS). To decrease unrestrained passenger vehicle occupant fatalities 10 percent from the 2010 calendar base year of 61 to 55 by December 31, 2012.
- C-5 Alcohol Impaired Driving Fatalities (FARS @ .08 and above). To decrease alcohol impaired driving fatalities 10 percent from the 2009 calendar base year of 30 to 27 by December 31, 2012.
- C-6 *Speeding Related Fatalities (FARS).* To decrease speeding-related fatalities 10 percent from the 2009 calendar base year of 39 to 35 by December 31, 2012.
- C-7 *Motorcyclist Fatalities (FARS).* To decrease motorcyclist fatalities 10 percent from the 2009 calendar base year of 21 to 19 by December 31, 2012.
- C-8 *Unhelmeted Motorcyclist Fatalities (FARS).* To decrease unhelmeted motorcyclist fatalities 20 percent from the 2009 calendar base year of 8 to 7 by December 31, 2012.
- C-9 Driver Age 20 or Younger Involved in Fatal Crashes (FARS). To decrease drivers age 20 or younger involved in fatal crashes 10 percent from the 2009 calendar base year of 16 to 14 by December 31, 2012.
- C-10 *Pedestrian Fatalities (FARS).* To reduce pedestrian fatalities 10 percent from the 2010 calendar base year of 9 to 8 by December 31, 2012.

Core Behavior Measure

B-1 Seat Belt Use Rate (Observed Seat Belt Use Survey). To increase statewide seat belt compliance 1.10 percentage point(s) from the 2010 calendar base year usage rate of 72.2 percent to 73.3 percent by December 31, 2012.

This section of New Hampshire's Strategic Action Plan (SAP), using data provided by various offices within the NH Department of Transportation, Department of Safety, Office of State Planning, previously identified agencies, NHTSA and FHWA summarizes the many highway-safety related elements that identify a variety of problems/needs that will be addressed through the Fiscal Year 2012.

) NEW HAMPSHIRE ST	Chart 2 Atistical Cra	ASH SUMMAR	Ϋ́		
Outcome						
Measure						
Number		2006	2007	2008	2009	2010
	Fatal Motor Vehicle Crashes	116	122	127	97	120
C-1	Persons Killed (Fatalities)	127	129	138	110	128
	Rural Fatalities	75	105	127	109	
	Urban Fatalities	52	24	11	1	
	Alcohol-Related Fatalities *	44	41	47	32	48
	% of Alcohol-Related Fatalities	34.6	31.8	34.1	29.1	37.5
	Alc-Related Deaths/VMT (NH @.04)	.26	.24	.28	.19	
	Operators Killed	75	70	78	56	70
	Adult Occupants Killed	20	10	14	15	14
	Child Occupants Killed	3	7	5	8	7
C-10	Adult Pedestrians Killed	5	11	9	7	9
	Child Pedestrians Killed	1	2	0	1	C
C-7	Motorcycle Operators Killed	18	23	28	16	26
	Motorcycle Passengers Killed	3	2	1	5	2
	Moped Operators Killed	0	0	0	0	C
	OHRV Operators Killed	0	1	1	1	(
	Adult Bicyclists Killed	1	2	0	0	C
	Child Bicyclists Killed	1	1	2	1	C
	Total Crashes Reported	34,801	37,376	34,151	33,265	32,157
C-2	Total Injuries Reported (State of NH)	13,712	14,726	13,455	13,106	12,670
	Total VMT (millions) (NHDOT)	17,078	17,311	16,790	17,119	
	NH Fatal Rate/VMT (FARS)	.93	.96	1.06		
C-3	Rural Fatal Rate/VMT (FARS)	1.25	1.77	2.21		
	Urban Fatal Rate/VMT (FARS)	.69	.32	.15		
	Alc-Related Deaths/VMT (FARS @ .08)	.34	.25	.35		
C-5	Alcohol-Related Fatalities @ .08 and above (NHTSA)	46	34	45	30	
	United States Fatal Rate	1.42	1.36	1.25	1.13	
	NH Licensed Drivers	1,028,636	1,030,095	1,029,804	1,033,661	1,039,148
	NH Registered Vehicles	1,439,081	1,439,306	1,460,415	1,425,690	1,707,958
	NH Registered Motorcycles (FHWA)	70,778	75,559	80,689	1,423,070	1,707,730
	Population (NHTSA)	1,311,821	1,315,256	1,315,809	1,324,575	1,316,250
	Total Occupant Fatalities	98	87	97		9.
C-4	Unrestrained Occupant Fatalities	76	61	71	50	6
C-4 C-6	Speed-Related Fatalities (FARS)	42	41	39	39	0
C-8	Unhelmeted Motorcycle Fatalities	15	13	18	13	
C-0 C-9	Drivers 20 & Under Involved in Fatal	10	13	10	13	
C-7	Crashes (FARS)	19	24	23	16	
B-1	Seat Belt Usage (NH Survey)	63.5	63.8	69.2	68.9	72.2

• New Hampshire Alcohol-Related Fatalities: .02 BAC for drivers under 21 years of age; .04 BAC for all other drivers (conforms with national CDL level)

STATE OF NEW HAMPSHIRE 2010 (NH Office of Energy and Planning) COUNTY POPULATION MAP

Northern Counties Southern Counties

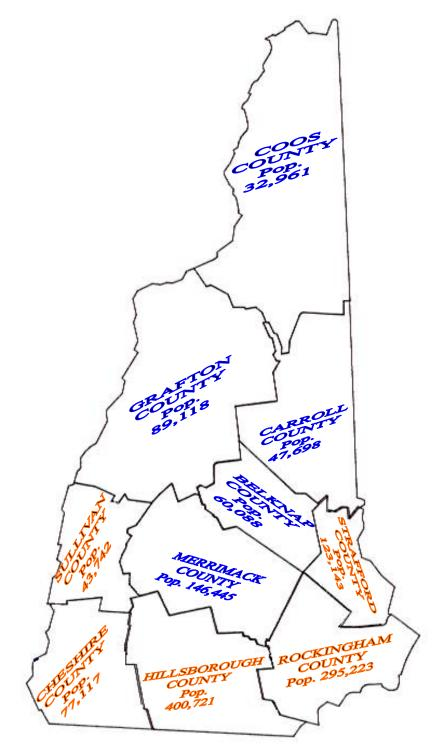


CHART NO. 3 ALL CRASHES - BY TIME OF DAY 2007-2010

Time	2007	2008	2009	2010
12:01A - 04:00A	1,945	1,745	1,771	2,359
04:01A - 08:00A	5,099	5,031	4,613	5,030
08:01A - 12:00N	11,936	11,886	11,690	12,138
12:01P - 04:00P	18,109	17,577	18,414	19,319
04:01P - 08:00P	14,260	14,015	14,540	11,287
08:01P - 12:00M	5,163	4,909	4,974	3,732

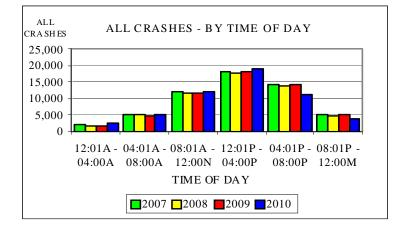
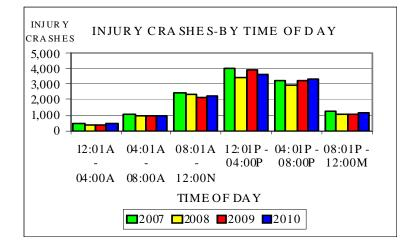


CHART NO. 4 INJURY CRASHES - BY TIME OF DA Y 2007 - 2010

Time	2007	2008	2009	2010
12:01 A - 04:00 A	437	394	407	422
04:01 A - 08:00 A	1,049	1,002	924	983
08:01 A - 12:00 N	2,464	2,294	2,182	2,231
12:01 P - 04:00P	4,033	3,437	3,953	3,616
04:01P-08:00P	3,268	2,925	3,238	3,314
08:01P-12:00M	1,209	1,044	1,028	1,123



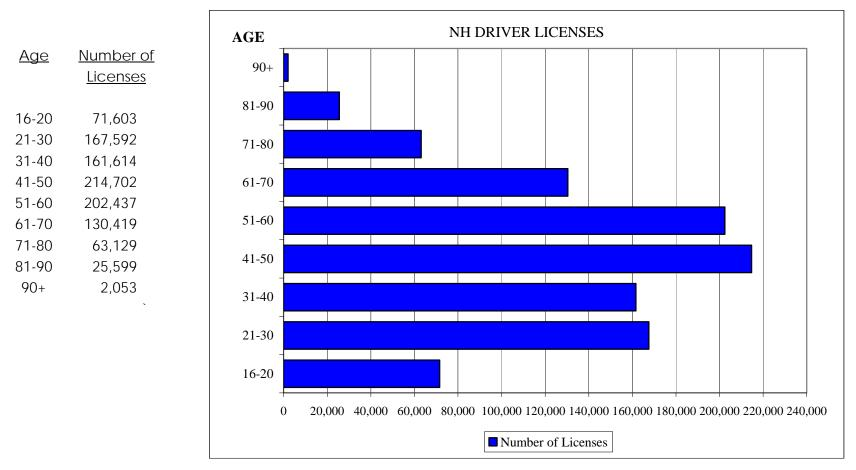
<u>Ages</u>	<u>2007</u>	<u>2008</u>	<u>2009</u>	<u>2010</u>
16-20	9,619	8,673	8,620	6,625
21-25	6,487	6,120	6,438	5,789
26-30	4,678	4,556	4,645	3,945
31-35	4,090	3,774	3,718	3,220
36-40	4,747	4,467	4,319	3,320
41-45	5,265	4,929	4,753	3,743
46-50	4,898	4,715	4,789	4,055
51-55	4,029	4,179	4,227	3,611
56-60	3,187	3,290	3,311	2,872
61-65	2,353	2,503	2,513	2,252
66-70	1,411	1,606	1,710	1,514
70 +	39	27	21	2,610
Totals	50,638	50,803	48,839	43,556

CHART NO. 5 Ages Of Drivers Involved In All Crashes

CHART NO. 6 Ages Of Drivers Involved In Injury Crashes

<u>Ages</u>	<u>2007</u>	<u>2008</u>	<u>2009</u>	<u>2010</u>
16-20	2,165	1,815	1,942	1,463
21-25	1,525	1,346	1,405	971
26-30	1,085	988	1,085	1,253
31-35	932	774	878	862
36-40	1,063	947	961	1,320
41-45	1,187	1,033	1,039	1,337
46-50	1,062	941	1,044	661
51-55	940	916	886	1,069
56-60	713	663	739	889
61-65	502	516	510	511
66-70	340	300	344	448
70 +	12	1260	1,401	934
Totals	11,526	11,499	12,234	11,718

CHART NO. 7 <u>NH DRIVER LICENSES</u>



Source: NH Department of Safety (All License Classifications as of 12/31/10)

HIGHWAY SAFETY PROGRAM COST SUMMARY - HS-217

State: New Hampshire Number: 12-00 Date: August 3, 2011 Dunn's No. 878-043-769

Program Area	Approved Program Costs	State/ Local Funds	Fede Previous Balance	erally Funded Pro Increase/ Decrease	ograms Current Balance	Federal Share to Local
OP 12-01	600.3	153.5				537.0
AL 12-02	395.4	29.0				223.5
PT 12-03	965.2	129,507.1				756.0
TR 12-04	104.0	36.0				
EM 12-05	15.0	15.0				15.0
PA 12-06	176.2	497.4				
PS 12-07	111.0					111.0
MC 12-08	31.0					30.0
SB 12-09						
SA 12-10						
RS 12-11	35.0	15.0				31.0
402 Total	2,433.1	130,253.0				1,703.5
К9 12-04	1,375.7	345.0				
K6 12-08	420.0					
K8 12-12	2,634.6	10,070.4				2,597.5
Total NHTSA	6,863.4	140,668.40				4,301.10
State C	Official Authoriz	ed Signature		NHTSA Officia	al Authorized Si	gnature
Name:			Nar			
Pete	r M. Thomson		Title:			
Title: Coord	dinator		Dat	e:		
Date: Augu	st 3, 2011		Effe	ctive:		

Highway Safety Plan Transaction

Page 1 of 3

U.S. Department of Transportation National Highway Traffic Safety Administration

State: New Hampshire

Highway Safety Plan Transaction 2012-HSP-1

Page: 1 Report Date: 08/22/2011

For Approval

Program Area	Line	Action	Project	Description	State	Current Fiscal Year Funds	Carry Forward Funds	Share to Local
NHTSA								
NHTSA 402								
Planning and Administrat	tion							
1	11	Plan	PA-2012-12-06-00		\$497,400.00	\$176,200.00	\$.00	\$.00
Planning and Administra	tion Total				\$497,400.00	\$176,200.00	\$.00	\$.00
Alcohol								
	3	Plan	AL-2012-12-02-00		\$29,000.00	\$200,200.00	\$110,200.00	\$138,500.00
Alc	ohol Total				\$29,000.00	\$200,200.00	\$110,200.00	\$138,500.00
Emergency Medical Servi	ces							
	10 H	Plan	EM-2012-12-05-00		\$15,000.00	\$10,000.00	\$5,000.00	\$15,000.00
Emergency Medical Serv	ices Total				\$15,000.00	\$10,000.00	\$5,000.00	\$15,000.00
Motorcycle Safety								
	14	Plan	MC-2012-12-08-00		\$.00	\$.00	\$1,000.00	\$.00
Motorcycle Sa	fety Total				\$.00	\$.00	\$1,000.00	\$.00
Occupant Protection								
	11	Plan	OP-2012-12-01-00		\$153,500.00	\$296,200.00	\$214,100.00	\$447,000.00
Occupant Protec	tion Total				\$153,500.00	\$296,200.00	\$214,100.00	\$447,000.00
Pedestrian/Bicycle Safet	Y							
	12	Plan	PS-2012-12-07-00		\$.00	\$69,000.00	\$12,000.00	\$81,000.00
Pedestrian/Bicycle Sa	fety Total				\$.00	\$69,000.00	\$12,000.00	\$81,000.00
Police Traffic Services								
	5	Plan	PT-2012-12-03-00		\$120,100.00	\$331,000.00	\$92,200.00	\$356,000.00
Police Traffic Serv	ices Total				\$120,100.00	\$331,000.00	\$92,200.00	\$356,000.00
Traffic Records								
	8	Plan	TR-2012-12-04-00		\$.00	\$37,000.00	\$67,000.00	\$.00

U.S. Department of Transportation National Highway Traffic Safety Administration

State: New Hampshire

Highway Safety Plan Transaction

Page: 2

2012-HSP-1

Report Date: 08/22/2011

For Approval

Program Area	Line Ac	tion	Project	Description	State	Current Fiscal Year Funds	Carry Forward Funds	Share to Local
Traffic Reco	rds Total				\$.00	\$37,000.00	\$67,000.00	\$.00
Roadway Safety								,
	18 Pla	n	RS-2012-12-11-00		\$15,000.00	\$35,000.00	\$.00	\$31,000.00
Roadway Saf	ety Total				\$15,000.00	\$35,000.00	\$.00	\$31,000.00
Speed Control								
	6 Pla	n	SC-2012-12-03-00		\$129,387,000.00	\$362,000.00	\$120,000.00	\$340,000.00
Speed Cont	trol Total				\$129,387,000.00	\$362,000.00	\$120,000.00	\$340,000.00
Paid Advertising								
	2 Pla	n	PM-2012-12-01-00		\$.00	\$80,000.00	\$10,000.00	\$90,000.00
	4 Pla	n	PM-2012-12-02-00		\$.00	\$75,000.00	\$10,000.00	\$85,000.00
	7 Pla	n	PM-2012-12-03-00		\$.00	\$30,000.00	\$30,000.00	\$60,000.00
	13 Pla	n	PM-2012-12-07-00		\$.00	\$30,000.00	\$.00	\$30,000.00
	15 Pla	n	PM-2012-12-08-00		\$.00	\$30,000.00	\$.00	\$30,000.00
NHTSA 4	02 Total				\$130,217,000.00	\$1,761,600.00	\$671,500.00	\$1,703,500.00
Paid Advertis	ing Total				\$.00	\$245,000.00	\$50,000.00	\$295,000.00
408 Data Program Incentiv	e							
408 Data Program SAFETEA	-LU							
	9 Pla	n	K9-2012-12-04-00		\$345,000.00	\$.00	\$1,375,700.00	\$.00
408 Data Program SAFETEA	-LU Total				\$345,000.00	\$.00	\$1,375,700.00	\$.00
408 Data Program Incent	tive Total				\$345,000.00	\$.00	\$1,375,700.00	\$.00
410 Alcohol SAFETEA-LU								
410 Alcohol SAFETEA-LU								
	16 Pla	n	K8-2012-12-12-00		\$10,070,400.00	\$.00	\$2,634,600.00	\$2,597,500.00
410 Alcohol SAFETEA-	LU Total				\$10,070,400.00	\$.00	\$2,634,600.00	\$2,597,500.00

https://gts.nhtsa.gov/gts/reports/new report1.asp?report=1&transid=45457&summary=no&numperpage=24

U.S. Department of Transportation National Highway Traffic Safety Administration

State: New Hampshire

Highway Safety Plan Transaction

Page: 3 Report Date: 08/22/2011

2012-HSP-1 For Approval

Program Area	Line	Action	Project	Description	State	Current Fiscal Year Funds	Carry Forward Funds	Share to Local
010 Motorcycle Safety								
	17	Plan	K6-2012-12-08-00		\$.00	\$.00	\$420,000.00	\$.00
2010 Motorcycle Sa	fety Total				\$.00	\$.00	\$420,000.00	\$.00
NH	TSA Total			4	\$140,632,400.00	\$1,761,600.00	\$5,101,800.00	\$4,301,000.00
2010 Motorcycle Safety	Incentive Total				\$.00	\$.00	\$420,000.00	\$.00
	Total				\$140,632,400.00	\$1,761,600.00	\$5,101,800.00	\$4,301,000.00

fiter M. / homson Decg. 3, 2011

<u>PSP 12-01</u>

OCCUPANT PROTECTION

CHART NO. 8 FATALITIES AND OCCUPANT PROTECTION USAGE

	2008										
FATAL CRASHES: 127 FATALITIES: 138											
	VEHICLE OCCUPANT FATALITIES										
	TOTAL			SE	AT BELT USE						
Ages		Yes	Percent	No	Percent	UNK	Percent				
0-4											
5-8											
9-15	2	1	50.00	1	50.00						
16-20	17	2	11.76	15	88.24						
21-39	28	7	25.00	21	75.00						
40-59	27	8	29.63	19	70.37						
60-74	10	4	40.00	6	60.00						
75+	13	4	30.77	9	69.23						
TOTAL	97	26	26.80	71	73.20						

	2009										
FATAL CRASHES: 97 FATALITIES: 110											
	VEHICLE OCCUPANT FATALITIES										
	TOTAL			SE	AT BELT USE						
Ages		Yes	Percent	No	Percent	UNK	Percent				
0-4	1	1	100.0	0							
5-8	1	0		1	100.0						
9-15	1	1	100.0	0							
16-20	10	3	30.0	7	70.0						
21-39	14	2	14.29	12	85.71						
40-59	28	8	28.57	20	71.43						
60-74	15	7	46.67	8	53.33						
75+	9	7	7 77.78 2 22.22								
TOTAL	79	29	36.71	50	63.29						

	2010									
FATAL CRASHES: 97 FATALITIES: 110										
		VE		ANT FATA	ALITIES					
	TOTAL			SE	AT BELT USE					
Ages		Yes	Percent	No	Percent	UNK	Percent			
0-4	0									
5-8	0									
9-15	2	2	100							
16-20	12	1	8.3	11	91.7					
21-39	33	12	36.4	21	63.6					
40-59	22	7	31.8	15	68.2					
60-74	8	3	37.5	5	62.5					
75+	14	5	35.7	9	64.3					
TOTAL	91	30	33.0	61	67.0					

The NH Highway Safety Agency conducted the state's first observational statewide seat belt use survey in 1984 based on the methodology approved by NHTSA at that time. Each year thereafter through 2005 the Agency conducted this annual survey; and during this 22-year period, as the result of enforcement and public information efforts, usage increased 300 percent from 16.06 percent to 58.1 percent. These results reflect usage by only drivers of New Hampshire registered vehicles.

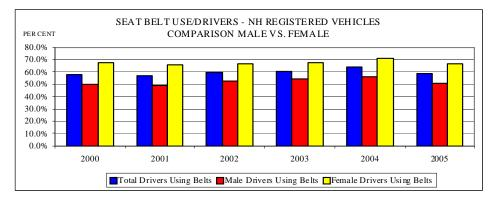
In 2006, in accordance with provisions of SAFETEA-LU, the NH Highway Safety Agency contracted with the University of New Hampshire (UNH) Survey Center to develop survey methodology in accordance with criteria developed by the Secretary of the US Department of Transportation. The criteria requires that survey results reflect usage by drivers and front seat outboard passengers in vehicles registered in all states. The UNH-developed methodology was subsequently approved by NHTSA.

CHART NO. 9

New Hampshire Seat Belt Usage Summary 1984-2009									
Drivers of New Hampshire Registered Vehicles									
Year	Percent Usage	Year	Percent Usage						
1984	16.06	1996	56.03						
1986	26.30	1998	58.54						
1988	37.16	2000	57.98						
1990	51.74	2002	59.27						
1992	49.70	2004	63.40						
1994	53.70	2005	58.10						
Driv	ers and Front Seat Vehicles Registe		gers						
2006	63.52*	2008	69.2*						
2007	63.79*	2009	68.9*						
*weighted by traffic volume and number of road segments at each site									

CHART NO. 10 SEAT BELT USE/DRIVE RS - NH REGISTERED VEHICLES

		Total			Male			Female	
			Percent		Total	Perc ent		Total	Percent
Year	Drivers	Belted	Belted	Drivers	Belted	Belted	Drivers	Belted	Belted
2000	3 ,001	1,740	58.0%	1,585	789	49.8%	1,416	951	67.2%
2001	2,998	1,701	56.7%	1,600	786	49.1%	1,398	915	65.5%
2002	3 ,000	1,778	59.3%	1,546	812	52.5%	1,454	966	66.4%
2003	3 ,001	1,806	60.2%	1,590	860	54.1%	1,411	946	67.0%
2004	3 ,000	1,902	63.4%	1,525	852	55.9%	1,475	1,050	71.2%
2005	3 ,000	1,744	58.1%	1,589	806	50.7%	1,411	938	66.5%



Page 28

CHART NO. 11						
SEAT BELT USE/PASSENGERS - NH RGISTERED VEHICLES						

		Total			Male			Female	
			Percent		Total	Percent		Total	Percent
Year	Passengers	Belted	Belted	Passengers	Belted	Belted	Passengers	Belted	Belted
2000	673	401	59.6%	233	120	51.5%	440	281	63.9%
2001	724	459	63.4%	234	132	56.4%	490	327	66.7%
2002	668	430	64.4%	259	143	55.2%	409	287	70.2%
2003	802	525	65.5%	321	183	57.0%	481	342	71.1%
2004	670	444	66.3%	231	135	58.4%	439	309	70.4%
2005	676	433	64.1%	251	124	49.4%	425	309	72.7%

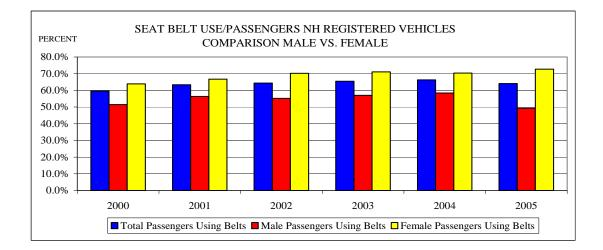


CHART	No. 1	12
-------	-------	----

<u>Seat Belt Usage Comparisons</u> Drivers v. Passengers Males v. Females									
			weighted resu						
			2006						
			NH Register	ed Vehicles	Out-of-Sta	te Vehicles			
	Drivers	Passengers	Drivers	Passengers	Drivers	Passengers			
Male	57.7%	67.2%	54.9%	63.4%	71.3%	78.4%			
Female	70.6%	69.0%	68.8%	66.0%	82.0%	81.6%			
2007									
Male	56.5%	52.5%	54.0%	57.4%	69.1%	75.4%			
Female	69.7%	69.5%	67.7%	64.1%	82.6%	79.0%			
			2008						
Male	63.3%	59.7%	61.0%	65.5%	75.4%	78.8%			
Female	74.0%	74.5%	72.9%	68.2%	82.4%	82.2%			
			2009						
Male	63.6%	58.8%	62.0%	65.5%	73.3%	80.9%			
Female	75.4%	74.8%	74.6%	67.6%	81.8%	83.3%			
			2010						
Male	68.0%	57.6%	66.6%	56.2%	76.1%	65.8%			
Female	78.5%	74.0%	78.1%	72.0%	80.4%	83.4%			

	2003				2004			2005	
Vehicle Size	Number Vehicles Surveyed	Number Drivers Buckled	Percent Drivers Buckled	Number Vehicles Surveyed	Number Drivers Buckled	Percent Drivers Buckled	Number Vehicles Surveyed	Number Drivers Buckled	Percent Drivers Buckled
Compact	586	364	62.1	555	349	62.9	543	318	58.6
Mid-Size	828	527	63.6	903	619	68.5	877	559	63.7
Full-Size	181	109	60.2	126	79	62.7	155	82	52.9
SUV	574	368	64.1	617	437	70.8	632	389	61.6
Truck	521	222	42.6	487	209	42.9	514	202	39.3
Van	311	216	69.5	312	209	67.0	279	194	69.5
Total	3001	1806	60.18	3000	1902	63.4	3000	1744	58.13

Chart No. 13 Seat Belt Use By Vehicle Type 2002, 2005

Chart No. 14 <u>Seat Belt Use By Vehicle Type</u> 2007-2010 (unweighted results)

	Drivers					Passengers				
Vehicle Type	2006	2007	2008	2009	2010	2006	2007	2008	2009	2010
Automobile	65.3%	63.6%	69.2%	70.8%	73.2%	68.0%	61.2%	69.3%	69.6%	67.0%
Pickup Truck	43.2%	42.6%	47.8%	51.9%	54.3%	50.1%	45.7%	48.8%	49.5%	49.0%
SUV & Van	69.9%	67.9%	75.1%	74.3%	79.7%	74.3%	73.3%	75.9%	75.9%	75.3%

PROBLEM IDENTIFICATION

Chart No. 8 shows seat belt usage by vehicle occupants who were victims in fatal crashes for the years 2008-2010. Of the 267 occupants who died during 2008-2010, only 85, or 31.8 percent, were using safety restraints.

Charts No. 9, 10, 11, and 12 shows the differences in the percentages of male v. female drivers and passengers who buckle up with females consistently buckling up more than males.

Charts No. 13 and 14 identify the need to increase seat belt usage by drivers of pickup trucks who consistently have the lowest seat belt usage rates (below 54.3 percent) in years 2003–2010 in comparison to belt use by drivers of all other vehicles (63.6 percent and over).

GOALS AND OBJECTIVES:

To increase statewide seat belt compliance 1.1 percentage points from the 2010 calendar base year usage rate of 72.2 to 73.3 percent by December 31, 2012. (B1)

To decrease unrestrained passenger vehicle occupant fatalities 10 percent from the 2010 calendar base year of 61 to 55 by December 31, 2012. (C-4)

PROBLEM SOLUTION TASKS:

- 1. CPS Enforcement/" Join the NH Clique. This task will provide funds for overtime patrols dedicated to enforcing the state's Child Passenger Safety law which will include patrols to be conducted during NHTSA national enforcement mobilization (May/June 2012). Funding: \$100,000.00 (402)
- 2. *Media and Materials.* This task will enable the NH Highway Safety Agency to develop, purchase, and distribute media and handout materials for an in-house campaign to promote compliance with the state's child restraint law and the overall voluntary use of safety restraints.

Funding: \$20,000.00 (402)

- 3. Convincer Demonstrations. This task will provide funds to a police department or contractor to conduct seat belt "Convincer" demonstrations throughout the state. Funding: \$ (402)
- 4. Buckle Up NH Activities. This task will provide funds to the Injury Prevention & Resource Center at Dartmouth College to support activities of the Buckle Up NH Coalition. The Coalition continues to focus educational efforts on increasing voluntary seat belt use by working with parents, youths, senior citizens, the media, industry, and others with a statewide Buckle Up NH Week tentatively scheduled in May 2012. Funds will also be used to administer and coordinate the annual one-day, statewide Traffic Safety Conference for the NH Highway Safety Agency, as well as the Annual Statewide Seat Belt Challenge. Funding: \$90,000.00 (402)
- 5. Statewide Child Passenger Safety Program. This task will provide funds to the Injury Prevention Center at Dartmouth College to continue to coordinate and administer the statewide Child Passenger Safety program and related activities, as well as to purchase a variety of child safety seats for training purposes and use at inspection stations, hospital emergency rooms, for special needs children, etc. Funding: \$157,000.00 (402)
- 6. Rollover Convincer Demonstrations. This task will provide funds to a contractor or the NH Police Standards & Training Council to support overtime for employees to conduct demonstrations of the Rollover Convincer at schools and events throughout the state. Funding: \$ (402)
- 7. Seat Belt Use Survey. This task will provide funds to cover expenses related to hiring a contractor to conduct the annual statewide seat belt use survey in accordance with NHTSA-approved methodology. Funding: \$60,000.00 (402)

- 8. *Audit Expense*. This task will provide for the payment of audit funds to the NH Department of Administrative Services as the Agency's share of the audit of federal assistance programs as required by the Office of Management and Budget Circular A-133 and NH RSA 124:16. Funding: \$700.00 (402)
- 9. Pickup Truck Seat Belt Campaign. This task will provide funds to the Injury Prevention Center at Dartmouth College to conduct a public information and education campaign designed to increase seat belt use by pickup truck drivers. A pilot program was conducted in two communities in northern New Hampshire in FY 2007, in one site in both FY 2008 and FY 2009, and in four (4) sites in 2010 and 2011. Plans are to expand the program to four additional sites this fiscal year. Funds will also support local police activities to be conducted in conjunction with the pickup campaigns administered by the Injury Prevention Center. Funding: \$78,000.00 (402)
- 10. *NHTSA Attitude Survey*. This task will provide funds to cover expenses related to hiring a contractor to conduct the annual attitude survey in accordance with NHTSA/GHSA recommendations designed to measure changes in public attitudes regarding occupant protection, impaired driving, and speeding. Funding for this attitude survey is also provided in PSP 12-02, Alcohol in Relation to Highway Safety, and PSP 12-03, Police Traffic Services. Funding: \$2,000.00
- 11. *HSA Photocopier*. This task will provide for the lease of a photocopier with color and scanning capabilities for the Highway Safety Agency. Funds are also provided in PSP 12-02, Alcohol in Relation to Highway Safety and PSP 12-03, Police Traffic Services. Funding: \$600.00 (402)
- 12. Highway Safety Media Campaign. This project will provide funding for a contract with a public relations firm to conduct a public information and education campaign, an electronic media campaign, or an in-house program to promote and encourage the use of safety restraints. Funds will support a contract to coordinate print and audio activities that will include airings surrounding the Thanksgiving/Christmas/New Year's holidays, Super Bowl, the NHTSA seat belt mobilization, July Fourth, and the NHTSA Labor Day mobilization. This is part of a total program which also includes funding in PSP 12-02, Alcohol in Relation to Highway Safety; PSP 12-03, Police Traffic Services; PSP 12-07, Pedestrian and Bicycle Safety, and PSP 12-08, Motorcycle Safety. Funds will also support a contract with the New Hampshire Fisher Cats minor league baseball team for a public information and education campaign focusing on the state's primary law requiring all persons up to age 18 to buckle up. The outcome of these comprehensive paid media efforts will be best measured by a reduction in motor vehicle crashes and the deaths and injuries that result from speed, distracted driving, and alcohol and/or drug impaired driving. It is anticipated there will be an increase in seat belt usage by all vehicle occupants that will contribute to the saving of lives and a reduction in injuries and their severity. Funding: \$90,000.00 (402)

PSP NO. 12-01 OP OCCUPANT RESTRAINTS

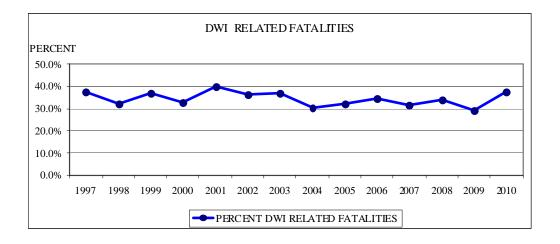
	(1) 402	(2) 402	(3) Prior Year	(4)	(5)	(6)	(7) Amount
Project Titles	Current Year	Prior Year	Section 157	State Share	Local Share	Total	To Local
	. ear	roar	Funds	en al e	en ar e	. e tai	2000
1. CPS Enforcement/"Join the NH Clique"	50.0	50.0				100.0	100.0
2. Media and Materials (HSA)	20.0					20.0	20.0
3. Convincer Demonstrations							
4. BUNH Activities	55.0	35.0			35.0	125.0	90.0
5. Statewide CPS Program	100.0	57.0			78.5	235.5	157.0
6. Rollover Convincer Demonstrations (PS&TC)							
7. Seat Belt Use Survey	30.0	30.0				60.0	
8. Audit Expense	.6	.1				.7	
9. Pickup Truck Seat Belt Campaign	40.0	40.0			40.0	120.0	80.0
10. NHTSA Attitude Survey		2.0				2.0	
11. HSA Photocopier	.6					.6	
12. Highway Safety Media Campaign (PM)	80.0	10.0				90.0	90.0
Totals	376.2	224.1			153.5	753.8	537.0

PSP 12-02

ALCOHOL IN RELATION TO HIGHWAY SAFETY

		DWI Related	Percent
Year	Fatalities	Fatalities	DW Related
1997	125	47	37.6%
1998	128	41	32.0%
1999	141	52	36.9%
2000	126	41	32.5%
2001	142	57	40.1%
2002	127	46	36.2%
2003	127	47	37.0%
2004	171	52	30.4%
2005	166	53	31.9%
2006	127	44	34.6%
2007	129	41	31.8%
2008	138	47	34.1%
2009	110	32	29.1%
2010	128	48	37.5%

CHART NO. 15 ALCOHOL-RELATED FATALITIES



Tracking of alcohol-related fatalities prior to 1989 was at .06 BAC.

Beginning in 1989, in conformance with the Commercial Driver Licensing Standards, they are tracked at .04 BAC.

CHART NO. 16 ALCOHOL-RELATED FATALITIES BY MONTH

	20	07	2008		2009		2010	
MONTH	FATALITIES	ALCOHOL	FATALITIES	ALCOHOL	FATALITIES	ALCOHOL	FATALITIES	ALCOHOL
January	9	3	3	1	6	4	14	7
February	12	4	10	1	5	0	6	1
March	6	0	2	0	5	0	8	4
April	17	8	14	2	13	4	10	3
Мау	14	4	10	5	12	5	15	3
June	10	3	23	10	7	1	15	4
July	13	2	17	6	10	5	9	3
August	12	3	23	9	13	2	8	3
September	11	4	8	2	8	2	18	9
October	9	4	12	4	14	2	11	6
November	11	4	8	3	10	4	9	4
December	5	2	8	4	7	3	5	1
TOTALS	129	41	138	47	110	32	128	48

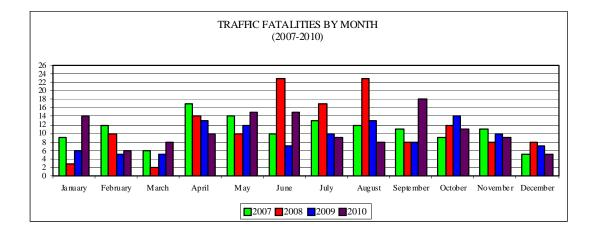


CHART NO. 17 DRVERS UNDER THE INFLUENCE (ALCOHOL/DRUGS)

Injury Crashes								
Time	2007	2008	2009	2010				
12:01 A - 04:00A	177	1 38	1 48	80				
04:01 A - 08:00A	41	27	21	30				
08:01A-12:00N	19	23	16	48				
12:01P-04:00P	60	31	40	51				
04:01P-08:00P	133	111	102	73				
08:01P-12:00M	194	156	129	77				

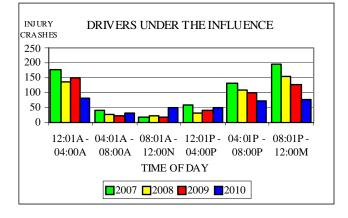


CHART NO. 18 INJURY CRASHES - BY TIME OF DAY (ALCOHOL/DRUGS)

All Crashes

Time	2007	2008	2009	2010
12:01 A - 04:00A	505	430	420	212
04:01 A - 08:00A	89	75	61	78
08:01A - 12:00N	62	58	50	109
12:01P - 04:00P	143	106	125	120
04:01P - 08:00P	325	307	288	177
08:01P - 12:00M	448	419	382	213

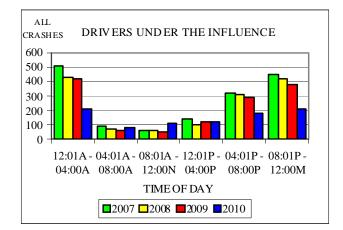


CHART NO. 19 DRIVERS UNDER THE INFLUENCE - ALCOHOL/DRUGS BY AGE - INJURY CRASHES

Ages	2007	2008	2009	2010
16-20	76	59	54	48
21 - 25	167	113	104	97
26-30	70	68	63	69
31 -3 5	65	46	40	47
36 - 40	60	48	53	41
41-45	58	46	48	53
46-50	69	37	49	52
51-55	25	40	25	19
56-60	18	14	14	11
61-65	9	7	5	6
66-70	4	5	0	0
71 +	6	3	8	9

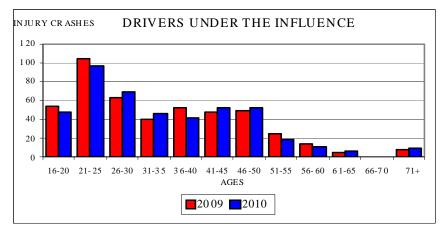
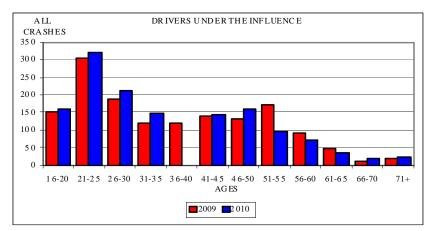


CHART NO. 20 DRIVERS UNDER THE INFLUENCE - ALCOHOL/DRUGS BY AGE - ALL CRASHES

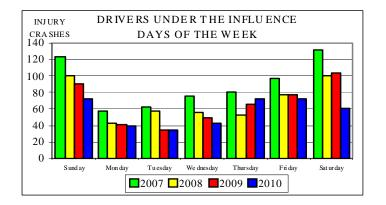
Ages	2007	2008	2009	2010
16-20	196	162	151	159
21-25	397	322	306	321
26-30	193	183	186	213
31-35	144	124	118	149
36-40	146	142	118	
41-45	158	140	141	144
46-50	160	120	133	158
51-55	74	105	172	96
56-60	42	43	92	73
61-65	28	22	46	36
66-70	9	19	10	18
71+	20	27	21	25



Page 37

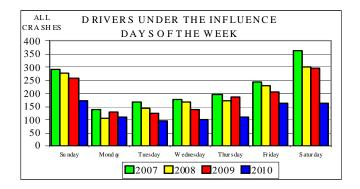
CHART NO. 21 DRIVERS UNDER THE INFLUENCE - ALC OHOL/DRUGS DAYS OF WEEK - INJURY CRASHES

Day	2007	2008	2009	2010
Sunday	123	100	90	73
Monday	57	43	4 1	39
Tuesday	62	57	34	35
Wednesday	76	56	49	43
Thursday	81	53	66	73
Friday	97	78	77	73
Saturday	1 31	1 00	104	60



C HART NO. 22 DRIVERS UNDER THE INFLUENCE - ALCOHOL/DRUGS DAYS OF WEEK - ALL C RASHES

Day	2007	2008	2009	2010
Sunday	293	277	256	171
Monday	140	107	131	108
Tuesday	165	142	122	94
Wednesday	177	167	137	100
Thursda y	194	173	187	109
Friday	243	230	206	164
Saturday	364	303	295	160



PROBLEM IDENTIFICATION

Chart No. 16 comparing fatalities by month for the years 2007-2010 indicates that the greatest number of alcohol-related deaths occurred in June and September and were consistent in the second quarter of the calendar year.

Chart No. 17 shows that during the years 2007-2010 in injury crashes where a driver was under the influence of alcohol or drugs, 1,518 (78.9 percent) occurred between the hours of 4:01P-4:00A, with 1,099 (57.1 percent) occurring between 8:01P – 4:00A.

Chart No. 18 shows that during the years 2007-2010 in all crashes where a driver was under the influence of alcohol or drugs, 4,126 (79.3 percent) occurred during the hours of 4:01P–4:00A, with 3,029 (58.2 percent) occurring between 8:01P–4:00A.

Chart No. 19 shows that for the years 2007-2010 of the drivers under the influence of alcohol or drugs involved in injury crashes, 237 (11.7 percent) were ages 16–20. Licenses issued to drivers aged 16-20 years represent approximately 6.9 percent of all licenses issued (Chart 7). For the years 2007-2010, drivers 16-20 years were also involved in 15.2 percent of all crashes (Chart No. 5). These drivers also represent 17.5 percent of drivers involved in all injury crashes (Chart No. 6).

Chart No. 20 shows that for the years 2007-2010 the drivers under the influence in all crashes, 668 (11.1 percent) were ages 16-20.

Chart No.21 shows that during the years 2007-2010 in injury crashes where a driver was under the influence of alcohol or drugs, 1,106 (56.1 percent) occurred during the period Friday–Sunday.

Chart No. 22 shows that for the years 2007-2010 in all crashes where a driver was under the influence of alcohol or drugs, 2,962 (56.8 percent) occurred during the period Friday–Sunday.

GOALS AND OBJECTIVES

To decrease alcohol impaired fatalities 10 percent from the 2010 calendar base year of 48 to 43 by December 31, 2012.

PROBLEM SOLUTION TASKS

1. New Hampshire Traffic Safety Commission. On June 30, 1982, Governor Hugh Gallen created the "Governor's Task Force on Drunken Driving" by executive order. After a five-month study of the problem, the task force made 21 recommendations to the legislature. One of those recommendations was the creation of a permanent commission on DWI. The Legislature refused the suggestion saying that the NH Traffic Safety Commission, in existence since 1967, was well suited to the task. The 15-member Commission is composed of New Hampshire residents representing both the public and private sectors. The Commission meets regularly to discuss potential highway safety problems and make recommendations to the Coordinator of the Highway Safety Agency. The commissioners, appointed by the Governor and Executive Council, serve five-year staggered terms. This task will meet the expenses of that Commission. Funding: \$1,000.00 (402)

2. Liquor Server Responsibility Workshops. Since 1988 the NH Liquor Commission has supported four training programs. The "TEAM" (Total Education in Alcohol Management) Course stresses: NH Liquor Laws, identification procedures and techniques, civil liability, and seller/server intervention. This program requires five hours of training to meet seller/server certification standards. "MTS" (Management Training Seminar) is a four-hour program for new owners and management, "LOTS" (Liquor Outlet Training Seminar) is a four-hour program for liquor store employees, and "LEST" (Liquor Establishment Security Training) is a two-hour program for employees of liquor establishments focusing on security issues. In 2010 a total of 1,004 hours of instruction were presented at 227 programs to 4,561 individuals covering these programs.

In addition, public outreach programs (i.e. Fatal Choices, "Brandon Tells His Story", and "Choices vs. Consequences " featuring State Prison Inmate Jeremiah Johnson) and appearances at DARE Programs, semi-professional sports events, etc., were offered at 60 different events and reached 78,617 people.

- 3. National Drunk and Drugged Driving Awareness Month. This task will provide funding for the annual Governor's Highway Safety luncheon to kick off National Drunk and Drugged Driving Awareness Month in conjunction with "Safe Family Holidays". It is anticipated attendance will consist of approximately 200 local prosecutors, police chiefs and members of the legislature. Funding: \$7,000.00 (402)
- 4. *Media and Materials.* This task will provide funding for the production and distribution of media and handout materials designed to raise the public's awareness of the hazards of drinking and driving. Funding: \$20,000.00 (402)
- 5. Highway Safety Conferences/Training. This task will provide funds to cover expenses to: allow Agency staff members and others to attend NHTSA conferences/training sessions, the GHSA and NAWHSL Annual Conferences, Lifesavers, National CARE, etc.; enable state and local officials to attend highway safety related conferences and training sessions; and conduct regional training sessions for local and county law enforcement agencies relative to highway safety programs and the use of highway safety funds. Funding: \$5,000.00 (402)
- Vehicular Homicide/DWI Drug Conferences. If requested, this task will provide the funds to send: a) county attorneys and/or local police prosecutors to the vehicular homicide/DWI conference sponsored by the Traffic Institute of Northwestern University and b) judges to seminars offered by the ABA Judicial Division.
 Funding: \$ (402)
- J. B. McDuffee Prosecutorial Seminar. This task will cover the expenses incurred by the Department of Justice in conducting the annual prosecutorial seminar (two days). It is anticipated it will provide up to 200 prosecutors with state-of-the-art legal training in the field of DWI (alcohol and drugs). Funding: \$12,000.00 (402)
- State Police DWI Patrols. The State Police made approximately 1,235 DWI arrests in 2010, an average of 5 for each of the Traffic Division's 251 personnel. This task will provide funds for the State Police to conduct overtime DWI and DRE Enforcement Patrols. For every overtime detail hour the state incurs approximately \$12.60 per hour to cover additional related expenses. For 2,300 hours of overtime DWI/DRE patrols this equates to approximately \$28,980.00. Funding: \$150,000.00 (402)
- 9. Audit Expense. This task will provide for the payment of audit funds to the NH Department of Administrative Services as the Agency's share of the audit of federal assistance programs as required by the Office of Management and Budget Circular A-133 and NH RSA 124:16. Funding: \$800.00 (402)

- 10. *Driver and Safety Education.* This project is included for informational purposes only. Thirty hours of classroom instruction and eight hours behind the wheel are required of all 16-17 year-olds who wish to apply for a driver's license. The NH Departments of Education and Safety jointly administer the driver education program and prescribe the curriculum that is required to be used by all certified teachers. In 2009 15,457 students attended driver's education.
- 11. *Video Equipment*. This task will provide funds, if funding levels exceed the amount set aside in PSP 12-12, to assist local, county, and state law enforcement agencies with the purchase of video equipment (including in-cruiser systems) that historically cost between \$2,000.00 and \$5,000.00 per unit. Throughout the fiscal year applications are received and approved based on identified need. Agency policy limits funding assistance to 50 percent, not to exceed \$2,500.00 per unit, for the purchase of video equipment. Approval of this task for video equipment exceeding the \$5,000.00 federal threshold will allow the Agency to provide assistance in a timely manner and eliminate the need to solicit NHTSA approval for each application. Funding: \$ (402)
- 12. *DRE Program Administration*. This task will enable the NH Liquor Commission's Bureau of Enforcement to continue to coordinate/administer the state's Drug Expert Recognition (DRE) program. Funding will cover the purchase of DRE kits, training costs, the purchase or printing of the necessary training manuals, travel associated with out-of-state DRE field evaluations/certifications, and travel to the Annual DRE Conference in Seattle, Washington. Funding: \$70,000.00 (402)
- 13. *NHTSA Attitude Survey*. This task will provide funds to cover expenses related to hiring a contractor to conduct the annual attitude survey in accordance with NHTSA/GHSA recommendations designed to measure changes in public attitudes regarding occupant protection, impaired driving, and speeding. Funding for this attitude survey is also provided in PSP 12-01, Occupant Protection, and PSP 12-03, Police Traffic Services. Funding: \$2,000.00 (402)
- HSA Photocopier. This task will provide for the lease of a photocopier with color and scanning capabilities for the Highway Safety Agency. Funds are also provided in PSP 12-01, Occupant Protection, and PSP 12-03, Police Traffic Services. Funding: \$600.00 (402)
- 15. *Highway Safety Media Campaign*. This project will provide funding for a contract with a public relations firm to conduct a public information and education campaign, an electronic media campaign, or an in-house program to promote and encourage the use of safety restraints. Funds will support a contract to coordinate print and audio activities that will include airings surrounding the Thanksgiving/Christmas/New Year's holidays, Super Bowl, the NHTSA seat belt mobilization, July Fourth, and the NHTSA Labor Day mobilization. This is part of a total program which also includes funding in PSP 12-01, Occupant Protection; PSP 12-03, Police Traffic Services; and PSP 12-07, Pedesrian and Bicycle Safety, and PSP-12-08, Motorcycle Safety. Funds will also support a contract with the University of New Hampshire Wildcats Sports Program for a public information and education campaign focusing on alcohol and drug impaired driving. The outcome of these comprehensive paid media efforts will be best measured by a reduction in motor vehicle crashes and the deaths and injuries that result from speed, distracted driving, and alcohol and/or drug impaired driving. Funding: \$85,000.00 (402)

- 16. Preliminary Breath Testing (PBT) Devices. NH RSA 265:92-a provides law enforcement officers the opportunity to use preliminary breath testers (PBT's) to determine at the roadside if there is probable cause to arrest persons stopped for suspicion of driving while intoxicated. This task will provide funds, if needed, for the bulk purchase of PBT units, at a cost of approximately \$500/unit, to be distributed to state, county, and local law enforcement agencies. Funding: \$ (402)
- 17. Chemical-Free Celebrations. This task will provide assistance to schools throughout the state interested in holding chemical-free prom/graduation parties that will expose students to a memorable, fun-filled evening free of alcohol and other drugs. Use of federal funds will be limited to reimbursement for transportation, security, and facility rental. Funding: \$ (402)
- 18. *Portable Driving Simulator.* Funds provided under this task will enable the Injury Prevention and Resource Center at Dartmouth College to administer and purchase up to two (2) portable driving simulators utilizing software that simulates impaired driving, testing, and cell phone use. The equipment will be made available on a loan basis to employers utilizing fleet vehicles or private vehicles for work-related travel, driver education programs, school nurses, school resource officers, etc. Administration will include a train-the-trainers session, and the simulator will only be loaned to those individuals who are properly trained. At a cost of approximately \$10,000.00 per unit (which exceeds the \$5,000.00 federal threshold), permission is requested to purchase this equipment. Funding: \$40,000.00 (402)
- 19. *Highway Safety Computerization.* This task will provide funds, if needed, to enable the Highway Safety Agency to upgrade the integration of its grants management system and computer equipment (hardware, software, supplies, personnel training, etc.). It is estimated a personal computer or laptop will not exceed \$2,000.00 per unit, while contracting to upgrade the Agency's grants management database system is estimated at \$10,000-\$15,000. Funding included in PSP 12-02, Alcohol in Relation to Highway Safety; PSP 12-03, Police Traffic Services; PSP 12-04 Traffic Records; and PSP 12-06, Planning & Administration. Funding: \$2,000.00 (402)

	(1)	(2)	(3)	(4)	(5)	(6)	(7)
	402	402	Transfer	0 · · ·			Amount
Project Titles	Current Year	Prior	Funds Prior Year	State Share	Local Share	Tatal	To Local
1. NH Traffic Safety Commission	real	Year 1.0	Phot Year	Share	Share	Total 1.0	LUCAI
2. Liquor Server Responsibility							
3. National DDD Awareness Month		7.0				7.0	7.0
4. Media and Materials (HSA)	20.0					20.0	20.0
5. HSA Conferences/Training		5.0				5.0	
6. Vehicular Homicide/DWI Conference							
7. J. B. McDuffee Prosecutorial Seminar	12.0					12.0	12.0
8. State Police DWI/DRE Patrols	75.0	75.0		29.0		179.0	
9. Audit Expense	.6	.2				.8	
10. Driver/Safety Education							
11. Video Equipment							
12. DRE Program Administration	70.0					70.0	59.5
13. NHTSA Attitude Survey		2.0				2.0	
14. HSA Photocopier	.6					.6	
15. Highway Safety Media Campaign (PM)	75.0	10.0				85.0	85.0
16. Preliminary Breath Testing (PBT)							
17. Chemical-Free Celebrations							
18. Portable Driving Simulator	20.0	20.0				40.0	40.0
19. HSA Computerization	2.0					2.0	
Totals	275.2	120.2		29.0		424.4	223.5

PSP NO. 12-02 AL ALCOHOL IN RELATION TO HIGHWAY SAFETY

<u>PSP 12-03</u>

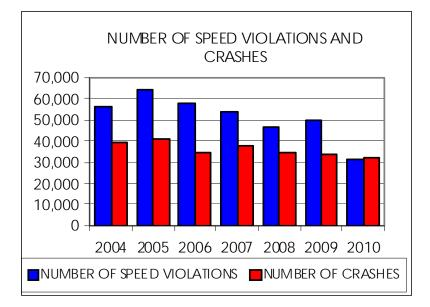
POLICE TRAFFIC SERVICES

Chart No. 23 Contributing Factors To Incapacitating And Non-Incapacitating Injuries

	INC.	Incapacitating Injuries			Non-Incapacitating Injuries
Contributing Factors	<u>2007</u>	<u>2008</u>	<u>2009</u>	<u>2010</u>	<u>2007 2008 2009 2010</u>
Centerline Encroachment	23	25	39	5	99 113 97 84
Defective Equipment	2	3	11	17	73 57 76 68
Disregard Traffic Control Device	22	12	21	19	241 229 209 222
Driver Inattention/Distraction	112	99	81	74	1,323 1,205 1,254 1,179
Driver Inexperience	14	15	15	11	142 151 140 121
Failure to Yield ROW	59	70	89	72	738 744 819 912
Following Too Close	22	28	51	47	390 344 435 374
Illegal/Unsafe Speed	107	98	62	59	741 663 589 602
Impeding Traffic	2	0	3	6	16 10 24 19
Improper Park/Start/Stop	9	2	4	2	51 56 72 74
Improper Passing/Overtaking	6	6	19	26	54 47 54 49
Improper Turn	6	6	13	11	73 61 69 53
Improper/Unsafe Lane Use	15	11	16	12	111 101 91 87
Other	50	35	75	89	431 359 346 436
Pedestrian Violation/Error	6	4	3	1	27 22 19 12
Physical Impairment	81	52	59	61	312 256 226 352
Skidding	33	55	117	125	454 361 1,152 1,202
Unsafe Backing	0	3	4	7	39 49 46 38
Vision Obsecurement	16	14	18	16	152 147 161 173
Total	585	538	700	660	5,467 4,975 5,879 6,057

CHART	NO.	24
-------	-----	----

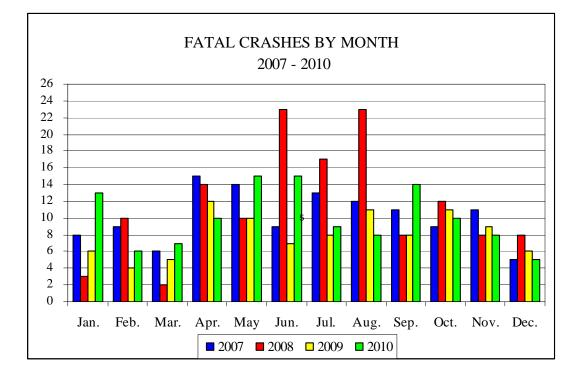
Year	Number of Speed Violations	Number of Crashes
2004	56,564 *	39,555
2005	63,912	40,885
2006	57,576	34,801
2007	53,788	37,376
2008	46,765	34,151
2009	49,746	33,265
2010	31,638	32,157



* Number of Speed Violations and crashes reported has incomplete data due to personnel shortages.

Year	Jan.	Feb.	Mar.	Apr.	May	Jun.	Jul.	Aug.	Sep.	Oct.	Nov.	Dec.
2007	8	9	6	15	14	9	13	12	11	9	11	5
2008	3	10	2	14	10	23	17	23	8	12	8	8
2009	6	4	5	12	10	7	8	11	8	11	9	6
2010	13	6	7	10	15	15	9	8	14	10	8	5
Total	30	29	20	51	49	54	47	54	41	42	36	24
4-year Average	8	7	5	13	12	14	12	14	10	11	9	6

CHART NO. 25 FATAL CRASHES BY MONTH 2007-2010



	20	07	20	08	20	09	20	10
Causes	Crashes	VICTIMS	Crashes	VICTIMS	Crashes	VICTIMS	CRASHES	VICTIMS
Alcohol/Drugs Speed Road/Weather Inattention/Distraction/Emotion Fatigue/Illness Other Pedestrian Error Failure to Yield Right of Way Unknown Driver Error	39 15 5 9 12 4 6 10 2 20	43 16 5 10 13 4 6 10 2 20	51 17 3 15 4 8 3 8 2 16	58 19 3 15 4 8 3 8 2 18	33 10 2 11 9 4 5 11 11	35 12 12 10 4 5 13 1 16	41 12 5 14 9 2 5 13 1 18	40 13 5 14 9 2 5 13 1 18
	122	129	127	138	97	110	120	120

Chart No. 26 Fatal Crashes – Primary Causes

PROBLEM IDENTIFICATION

The leading contributing factors in crashes involving both incapacitating and non-incapacitating injuries (Chart 23) were driver inattention/distraction, illegal/unsafe speed, and failure to yield the right of way.

On average, the greatest number of fatal motor vehicle crashes occur during the months of June and August, followed by April and May. (Chart 25)

Alcohol/drugs, speed, driver error, and inattention/distraction are the leading causes in fatal crashes (Chart 26).

GOALS AND OBJECTIVES

To decrease speeding-related fatalities 10 percent from the 2009 calendar base year (FARS) of 39 to 35 by December 31, 2012. (C-6)

To decrease the number of crashes resulting in a non-incapacitating injury where illegal/unsafe speed was a contributing factor from the four-year average (2007–2010) of 649 to 597 in 2011.

To decrease the number of fatal crashes occurring during the months of June through September from the four-year average (2007-2010) of 49.0 to 44.0 in 2011.

PROBLEM SOLUTION TASKS:

- 1. State Police Enforcement. This task will provide funds to support overtime pay for 1,600 hours of State Police patrols. Primary emphasis will be on speed enforcement; however, adherence to all traffic laws will be monitored and enforced. The State Police budget for state fiscal year 2012 provides approximately \$26,895,080. for the Traffic Division which covers regular traffic enforcement activities. It is estimated that for every hour of overtime, the state expends an additional \$12.60 per hour in other expenses representing a state match of \$20,160. Funding: \$110,000.00 (402)
- 2. Local Police Enforcement Patrols. This task will provide funds to approximately 100 local and county law enforcement agencies to conduct overtime enforcement patrols in two to six-hour blocks based on identified need. Saturated enforcement patrols involving multiple police agencies will also be conducted along major corridors (routes) that carry larger traffic volumes. It is estimated that local/county law enforcement agencies expend approximately \$63,744. per year for each of the 2,812 full-time police officers a total of \$179,248,128. On the assumption that an officer spends approximately 80 percent of his/her time in traffic-related activities, this amounts to an annual expenditure of \$143,398,502. PSP 12-02 (Alcohol) includes \$4,790,179. of this amount as the estimated cost of DWI surveillance and arrests, and PSP 12-12 (Drunk Driving Prevention Programs) includes \$9,580,359., leaving approximately \$129,334,837. for other selective enforcement activities. Funding: \$300,000.00 (402)
- 3. Radar Equipment. This task will provide funds to assist sixty (60) local, county, and state law enforcement agencies with the purchase of new and replacement radar units (hand-held, dash-mounted, laser, and/or radar/display trailers including traffic data recorders). Ranging in price from \$2,000. for a radar unit to \$9,000-\$15,000 for a radar/display trailer, office policy limits federal funding assistance for a radar unit to 50 percent not to exceed \$2,500. per unit, with a funding level of 50 percent not to exceed \$6,000. per unit for a radar display trailer. Approval of this task for radar equipment exceeding the \$5,000. federal threshold will allow the Agency to provide assistance in a timely manner and eliminate the need to solicit NHTSA approval for each application.

Funding: \$72,000.00 (402)

- 4. Operation Safe Commute. This task will provide funds to approximately 80 state/county/local law enforcement agencies to participate in an aggressive, statewide "Operation Safe Commute" enforcement campaign. Crashes occur at all hours of the day and night; however, they are most prevalent during the morning and afternoon/early evening commute hours when traffic is heaviest. Instead of focusing attention on the task of driving and operating their vehicles safely, drivers are frequently distracted as they talk on the cell phone, text, eat, read, etc...often in combination with speeding, following too close, and making improper lane changes. These combined tasks are a recipe for disaster that leads to crashes and the loss of life, injuries, and property damage. Funding: \$205,872.50
- 5. Computer Equipment and Software. This task will provide assistance to police departments in Antrim, Canaan, Dover, Fremont, Grafton County, Lee, Rockingham County, and Salem, as well as other law enforcement agencies for the purchase of computers (including laptops) and software used in highway safety-related activities. Agency policy limits federal funding assistance for computers to 50 percent not to exceed \$2,500. per unit and software to 50 percent with a \$1,500. per unit ceiling. Approval of this task for computer equipment exceeding the \$5,000. federal threshold will allow the Agency to provide assistance in a timely manner and eliminate the need to solicit NHTSA approval for each application. Funding: \$70,000.00 (402)

- 6. *Highway Safety Conferences/Training.* This task will provide funds to cover expenses associated with Agency staff and others attending NHTSA conferences/training sessions, GHSA and NAWHSL Annual Conferences, Lifesavers, National CARE, etc.; enable state and local officials to attend highway safety related conferences and training sessions; and the NH Highway Safety Agency to conduct regional training sessions for local and county law enforcement agencies relative to highway safety programs and the use of highway safety funds. Funding: \$5,000.00 (402)
- 7. *Audit Expense.* This task will provide for the payment of audit funds to the NH Department of Administrative Services as the Agency's share of the audit of federal assistance programs as required by the Office of Management and Budget Circular A-133 and NH RSA 124:16. Funding: \$700.00 (402)
- 8. *Motorcycles.* This task will provide funding for the lease of motorcycles for a six-month period for local police departments during summer months when traffic is extremely congested. Funding: \$18,000.00 (402)
- 9. *Media and Materials.* This project will provide funding for the production and distribution of media and handout materials to enhance the public's awareness of the consequences of violating speed limits and other motor vehicle laws, as well as researching and developing educational materials aimed at curbing crashes involving moose and motor vehicles. Funding: \$20,000.00 (402)
- 10. *TAR Equipment.* This task will provide funds to assist fifteen (15) local, county, and state law enforcement agencies with the purchase of equipment (cameras, total station computer/laser equipment, etc.) to be used to reconstruct traffic crashes. Agency policy limits funding assistance to 50 percent for the purchase of this equipment. Approval of this task for equipment exceeding the \$5,000. federal threshold will allow the Agency to provide assistance in a timely manner and eliminate the need to solicit NHTSA approval for each application. Funding: \$15,000.00 (402)
- 11. *Tire Deflation Devices.* This task will provide funds to assist twenty (20) local, county, and state law enforcement agencies (including departments in Deering, Farmington, Lancaster, Northwood, Rye, Winchester and others) in the purchase of tire deflation devices to be used to stop vehicles attempting to elude police. Funding: \$3,000.00 (402)
- 12. *PS&TC Officer Training*. This task will enable the NH Police Standards & Training Council to contract for training to be offered to local, county, and state law enforcement officers in areas related to highway safety. Based on the identification of need, funds will cover trainings costs for two (2) courses to be determined. Funding: \$20,000.00 (402)
- 13. *Red Light Running Enforcement Patrols.* This task will support overtime to enable the Bedford, Derry, Dover, Greenland, Manchester, Nashua, Plaistow, Portsmouth, and Rye Police Departments and other law enforcement agencies to conduct enforcement of traffic lights, stop signs, and other motor vehicle violations. Funding: \$30,000.00 (402)
- 14. School Bus Enforcement Patrols. This task will provide funds to the Concord, Manchester, Moultonborough, Nashua, and Sandwich Police Departments and other local law enforcement agencies to conduct overtime enforcement of RSA 265.54 (overtaking and passing school buses). These patrols, dedicated to enforcing motor vehicle laws relating to school bus and pupil safety, will be conducted along school bus routes and in "school zones" during the morning and afternoon hours when students are being transported to and from school. Funding: \$20,000.00 (402)

- 15. Judicial Traffic Court Training. This task will provide funds to enable newly appointed district court judges to attend conferences sponsored by the ABA Judicial Division focusing on effects of drugs, traffic court law, speed, drug recognition evidence; legal issues concerning photo enforcement; innovative sentencing, etc. Funding: \$ (402)
- 15. *NHTSA Attitude Survey*. This task will provide funds to cover expenses related to hiring a contractor to conduct the annual attitude survey in accordance with NHTSA/GHSA recommendations designed to measure changes in public attitudes regarding occupant protection, impaired driving, and speeding. Funding for this attitude survey is also provided in PSP 12-01, Occupant Protection and PSP 12-02, Alcohol in Relation to Highway Safety. Funding: \$3,000.00
- 17. HSA Photocopier. This task will provide for the lease of a photocopier with color and scanning capabilities for the Highway Safety Agency. Funds are also provided in PSP 12-01, Occupant Protection and PSP 12-02, Alcohol in Relation to Highway Safety. Funding: \$600.00 (402)
- 18. Highway Safety Media Campaign. This project will provide funding for a contract with a public relations firm to conduct a public information and education campaign, an electronic media campaign, or an in-house program to promote and encourage the use of safety restraints. Funds will support a contract to coordinate print and audio activities that will include airings surrounding the Thanksgiving/Christmas/New Year's holidays, Super Bowl, the NHTSA seat belt mobilization, July Fourth, and the NHTSA Labor Day mobilization. This is part of a total program which also includes funding in PSP 12-01, Occupant Protection; PSP 12-02, Alcohol in Relation to Highway Safety; PSP 12-07, Pedestrian and Bicycle Safety; and PSP 12-08, Motorcycle Safety. The outcome of these comprehensive paid media efforts will be best measured by a reduction in motor vehicle crashes and the deaths and injuries that result from speed, distracted driving, and alcohol and/or drug impaired driving.

Funding: \$60,000.00 (402)

19. *Highway Safety Computerization.* This task will provide funds, if needed, to enable the Highway Safety Agency to upgrade the integration of its grants management system and computer equipment (hardware, software, supplies, personnel training, etc.). It is estimated a personal computer or laptop will not exceed \$2,000. per unit, while contracting to upgrade the Agency's grants management database system is estimated at \$10,000.-\$15,000. Funding included in PSP 12-02, Alcohol; 12-03, Police Traffic Services; 12-04, Traffic Records, and PSP 12-06, Planning and Administration. Funding: \$2,000.00 (402)

PSP NO. 12-03 PT POLICE TRAFFIC SERVICES

	(1) 402	(2) 402	(3) Transfer	(4)	(5)	(6)	(7) Amount
	Current	Prior	Funds	State	Local		То
Project Titles	Year	Year	Prior Year	Share	Share	Total	Local
1. State Police Overtime Enforcement Patrols (SC)	90.0	20.0	Tour	20.2		130.2	
2. Local Police Overtime Patrols (SC)	200.0	100.0			129,334.8	129,634.8	300.0
3. Additional Radars (SC)	72.0				32.0	104.0	40.0
4. Operation Safe Commute Campaign	205.9			14.1		220.0	150.0
5. Computer Equipment/Software	50.0	20.0			70.0	140.0	70.0
6. HSA Conferences/Training		5.0				5.0	
7. Audit Expense	.5	.2				.7	
8. Motorcycles	10.0	8.0			18.0	36.0	18.0
9. Media & Materials (HSA)	20.0					20.0	20.0
10. TAR Equipment	10.0	5.0			15.0	30.0	15.0
11. Tire Deflation Devices	2.0	1.0			3.0	6.0	3.0
12. PS&TC Training		20.0				20.0	20.0
13. Red Light Running Enforcement	20.0	20.0				40.0	40.0
14. School Bus Enforcement	10.0	10.0				20.0	20.0
15. Judicial Traffic Court Training							
16. NHTSA Attitude Survey		3.0				3.0	
17. HSA Photocopier	.6					.6	
18. HSA Media Campaign(PM)	30.0	30.0				60.0	60.0
19. HSA Computerization	2.0					2.0	
Totals	723.0	242.2		34.3	129,472.8	130,472.3	756.0

PSP 12-04

TRAFFIC RECORDS

GOALS AND OBJECTIVES

To improve the Highway Safety Agency's computer capabilities and work with other agencies in maintaining and updating the State's traffic records system.

PROGRAM SOLUTION TASKS

- 1. Integrated Statewide Traffic Records System. The Department of Safety's mainframe computer allows the Department to migrate all data and data systems from the host computers at the Division of Information Services and the Department of Transportation, and to integrate all major data system functions that are appropriate into the Integrated Statewide Traffic Records System (ISTRS). The data base fully integrates across all major data files. All major files (Driver License File, Accident Violation File, Integrated Accident File, Motor Vehicle Registration File, and Motor Vehicle Title File) are on line. This explanation of the ISTRS is for informational purposes only to demonstrate that the State has a comprehensive computerized traffic record keeping system.
- Fatal Accident Reporting System. The Fatal Accident Reporting System (FARS) gathers data on the 2. most severe traffic crashes that occur each year - those that result in loss of human life. This data is essential in order to evaluate existing and proposed highway and motor vehicle safety standards, to identify traffic safety problems, and to establish better ways of dealing with these problems. This task will supplement other federal funds that support the data analyst position. Funding: \$42,000.00 (402)
- 3. Highway Safety Computerization. This task will provide funds, if needed, to enable the Highway Safety Agency to upgrade the integration of its grants management system and computer equipment (hardware, software, supplies, personnel training, etc.). It is estimated a personal computer or laptop will not exceed \$2,000. per unit, while contracting to upgrade the Agency's grants management database system is estimated at \$10,000-\$15,000. Funding also provided in PSP 12-02, Alcohol in Relation to Highway Safety; PSP-12-03, Police Traffic Services; and PSP-12-06, Planning and Administration. Funding: \$30,000.00 (402)
- 4. DMV Traffic Crash Records Update. This task will enable the NH Division of Motor Vehicles to hire staff (part-time or overtime basis) for the manual data entry of crash reports (not including commercial vehicles and fatalities). Accurate data collection and reporting activities play a critical role in the state being able to identify highway safety problems and causes to develop corrective countermeasures and programs. Funding: \$30,000.00 (402)
- 5. Highway Safety Conferences/Training. This task will provide funds to cover travel expenses associated with Agency staff and others attending conferences/training sessions related to traffic records improvement. Funding: \$2,000.00 (402)
- Section 408 State Traffic Safety Information System Improvement Grant. This task will provide funds 6. to support effective programs to improve the timeliness, accuracy, completeness, uniformity, integration, and accessibility of the state's data used to identify priorities for state and local highway safety programs. Funding: \$1,375,700.00 (408)

PSP NO. 12-04 TR TRAFFIC RECORDS

	(1) 402	(2)		(3) Section 408 (K9)		(5) Other	(6)	(7) Amount
Project Titles	Current Year	Prior Year	Current Year	Prior Year	State Share	Federal Funds	Total	To Local
1. Integrated Statewide TR System								
2. Fatal Accident Reporting System (FARS)	22.0	20.0				36.0	78.0	
3. HSA Computerization	15.0	15.0					30.0	
4. DMV Traffic Crash Records Update		30.0					30.0	
5. HSA Conferences/Training		2.0					2.0	
6. Section 408 Traffic Data Grant Audit				1,374.3 1.4	345.0		1,720.7	
Totals	37.0	67.0		1,375.7	345.0	36.0	1,860.7	

PSP 12-05

EMERGENCY MEDICAL SERVICES

PROBLEM IDENTIFICATION

Time is of the essence in reaching the victims of highway crashes and providing definitive care and treatment. Sometimes it is nearly impossible to remove victims from heavily damaged vehicles without the use of special extrication equipment, and it is imperative that it be moved to the scene without delay. Frequently such equipment is only available from other communities which may be some distance away. Therefore, it is the purpose of this countermeasure to assist in locating extrication equipment strategically throughout the state.

GOALS AND OBJECTIVES

To continue to provide assistance to local entities in the purchase of extrication equipment.

PROBLEM SOLUTION TASKS

- 1. *Emergency Medical Services.* The goal of the Bureau of Emergency Medical Services is to ensure adequacy and appropriateness of all emergency medical services throughout the state. This task is included to show the cost to local entities in maintaining services. There are approximately 4,729 EMTs in the state who have to be recertified every two years at a cost ranging from approximately \$250-\$500 each. There are 308 licensed EMS services (174 transporting and 134 non-transporting) in the state that utilize 451 licensed and inspected ambulances.
- 2. Extrication Equipment. This task will provide funds to assist the communities of Claremont and Deering, as well as others that may be identified, in the purchase of extrication equipment (spreaders, cutters, rams, airbags, related accessories, etc.). The cost of pieces of extrication equipment ranges from \$500.00 for accessories to over \$5,000.00 for a set of airbags or a combination cutter/spreader. Agency policy limits federal funding assistance to 50 percent, not to exceed \$4,500.00 of the total cost, with the applicant agency responsible for providing the balance. Approval of this task for extrication equipment exceeding the \$5,000.00 federal threshold will allow the Agency to provide assistance in a timely manner and eliminate the need to solicit NHTSA approval for each application. Funding: \$15,000.00 (402)

Page 54

PSP NO. 12-05 EM EMERGENCY MEDICAL SERVICES

	(1) 402	(2) 402	(3) Transfer	(4)	(5)	(6)	(7) Amount
	Current	Prior	Funds	State	Local		То
Project Titles	Year	Year	Prior Year	Share	Share	Total	Local
1. Emergency Medical Services							
2. Extrication Equipment	10.0	5.0			15.0	30.0	15.0
Totals	10.0	5.0			15.0	30.0	15.0

PSP 12-06

PROGRAM MANAGEMENT

GOALS AND OBJECTIVES

The Highway Safety Agency will support traffic safety activities at the state, county and local levels and maintain a close working relationship with state and national organizations. The Agency will continue to provide public information to develop support for the goal of the highway safety program: the reduction of traffic crashes and the resulting loss of life, personal injuries, and property damage. Agency staff will continue to work with local, county, and state agencies to provide information on federal highway safety programs, Highway Safety Agency procedures, and to assist in applying for grant funds.

PROBLEM SOLUTION TASKS

1. *Planning and Administration.* Funds provided under this task cover a portion of the costs associated with administering the Highway Safety Agency (salaries, operating expenses, computer hardware/software, etc.). Highway Safety Agency staff will review and evaluate the 2011 Strategic Action Plan, analyze all available traffic records data and identify highway safety problems, implement state and local projects designed to solve these problems, monitor and evaluate current projects, audit completed projects, and develop the Year 2013 Strategic Action Plan. Funding: \$176,152.50 (402)

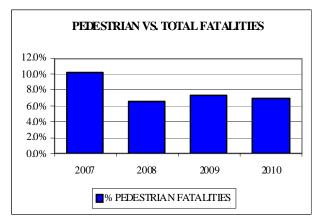
PSP NO. 12-06 PA/FPA PROGRAM MANAGEMENT

	(1) 402	(2) 402	(3) Transfer	(4)	(5)	(6)	(7) Amount
Droja at Titlas	Current	Prior	Funds Drier Veer	State	Local Share	Totol	To
Project Titles	Year 176.2	Year	Prior Year	Share	Share	Total	Local
1. Program Management Personnel Services/Other Expenses	170.2			497.4		673.6	
Personnel services/Other expenses							
Totals	176.2			497.4		673.6	

<u>PSP 12-07</u>

PEDESTRIAN AND BICYCLE SAFETY

	CHART NO. 27						
	F	edestria	AN FATAL	ITIES			
				Total	Pedestrian		
Year	Child	Adult	Total	Fatalities	% Of Total		
2007	2	11	13	129	10.1%		
2008	0	9	9	138	6.5%		
2009	1	7	8	110	7.3%		
2010	0	9	9	128	7.0%		
Totals	3	36	39	505	7.1%		



PROBLEM IDENTIFICATION

There was an average of 10.0 pedestrian fatalities during the four-year period 2007-2010 (Chart No. 27).

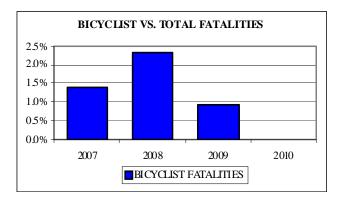
GOALS AND OBJECTIVES - PEDESTRIANS

To reduce pedestrian fatalities 10 percent from the 2010 calendar base year of 9 to 8 by December 31, 2012. (C-10)

CHART NO. 28

BICYCUST FATALITIES

				Total	Bicyclist
Year	Child	<u>Adult</u>	Total	Fatalities	<u>% of Total</u>
2007	1	2	3	129	1.4%
2008	2	0	2	138	2.3%
2009	1	0	1	1 10	0.9%
2010	0	0	0	128	0.0%
Totals	4	2	6	505	1.2%



NOTE: Child is 15 years old or younger.

		Injuries						
	Bicycle		Non-	No				
Year	Crashes	Incapacitating	Incapacitating	Apparent	Possible	Unknown	Fatality	
2007	115	3	71	17	13	8	3	
2008	131	9	89	15	14	3	1	
2009	138	6	85	0	30	16	1	
2010	166	3	89	0	27	21	0	
Total	550	21	334	32	84	48	5	
4-Year								
Average	138	5	84	8	21	12	1	

Chart No. 29 BICYCLE CRASHES AND RESULTING INJURIES

New Hampshire RSA 265:144, x, mandates the use of bicycle helmets by persons "no less than 16 years of age" when riding a bicycle on any public way. The NH Highway Safety Agency continues to work with law enforcement to educate parents, children, and the general public about the requirements of this law which became effective January 1, 2006.

PROBLEM IDENTIFICATION (BICYCLISTS)

There was an average of 2.0 bicycle fatalities during the four-year period 2007-2010 (Chart No. 28).

There was an average of 138 crashes involving bicycles during the four-year period 2007-2010 (Chart No. 29) resulting in 5 bicyclists suffering incapacitating injuries and 84 suffering non-incapacitating injuries.

GOALS AND OBJECTIVES (BICYCLISTS)

To have no bicyclist fatalities through the year 2012 but not to exceed 1 bicycle fatality.

PROBLEM SOLUTION TASKS

- Media and Materials. This task will provide funding for the production and distribution of media and materials for an in-house program to increase public awareness of the need for bicycle and pedestrian safety. Funding: \$20,000.00 (402)
- Bicycle Helmets. This task will enable the NH Highway Safety Agency to purchase approximately 700 bicycle helmets to be distributed by local law enforcement agencies while conducting bicycle safety programs. Funding: \$6,000.00 (402)

- 3. *Pedestrian/Bicycle Enforcement Patrols.* This task will provide funds to enable the Claremont, Concord, Derry, Dover, Durham, Nashua, Newport, and Portsmouth Police Departments and others to conduct overtime patrols aimed at enforcing the state's pedestrian/bicycle laws. Funding: \$55,000.00 (402)
- 4. Highway Safety Media Campaign. This project will provide funding for a contract with a public relations firm to conduct a public information and education campaign, an electronic media campaign, or an in-house program to promote and encourage the use of safety restraints. Funds will support a contract to coordinate print and audio activities that will include airings surrounding the Thanksgiving/Christmas/New Year's holidays, Super Bowl, the NHTSA seat belt mobilization, July Fourth, and the NHTSA Labor Day mobilization. This is part of a total program which also includes funding in PSP 12-01, Occupant Protection; PSP 12-02, Alcohol in Relation to Highway Safety; PSP 12-03, Police Traffic Services; and PSP 12-08, Motorcycle Safety. The outcome of these comprehensive paid media efforts will be best measured by a reduction in motor vehicle crashes and the deaths and injuries that result from speed, distracted driving, and alcohol and/or drug impaired driving. Funding: \$30,000.00

PSP NO. 12-07 PS PEDESTRIAN & BICYCLE SAFETY

	(1)	(2)	(3)	(4)	(5)	(6)	(7)
	402	402	Transfer				Amount
	Current	Prior	Funds	State	Local		То
Project Titles	Year	Year	Prior Year	Share	Share	Total	Local
1. Media & Materials (HSA)	20.0					20.0	20.0
2. Bicycle Helmets	4.0	2.0				6.0	6.0
3. Pedestrian/Bicycle Enforcement Patrols	45.0	10.0				55.0	55.0
4. Highway Safety Media Campaign (PM)	30.0					30.0	30.0
Totals	99.0	12.0				111.0	111.0

<u>PSP 12-08</u>

	Chart No. 30 <u>Motorcycle Fatalities/Helmet Use/NH Residents</u> <u>2007 – 2010</u>								
					No. Victims	No. Victims			
				Percent of	Wearing	NH			
Year	Operators	Passengers	Total	Fatalities	Helmets	Residents			
2007	23	2	25	19.4	12	20			
2008	28	1	29	21.7	11	24			
2009	16	5	21	19.1	8	11			
2010	26	2	28	21.9	20	26			
Total	93	10	103		51	81			
4-Year									
Average	23	3	26		13	20			

	Chart No. 31						
		<u>SHES – ALCOHOL-RELATED</u> - 2010					
	Number of Fatal	Number of Crashes	Percent of Crashes				
Year	Motorcycle Crashes	Alcohol-Related	Alcohol-Related				
2007	23	5	21.7				
2008	29	12	41.4				
2009	20	4	20.0				
2010	28	8	28.6				
Total 100 29 29.0							
4-Year Average	25	7	28.0				

	Chart No. 32 <u>Motorcycle Crashes & Injuries</u> <u>Alcohol-Related & Helmet Use</u> <u>2007 – 2010</u>								
	All Mc	otorcycle C	rashes	Ir	ijury Crashe	es Involving	Motorcycle	es	
Year							Percent Helmet Used		
2007	876	53	6.1	641	45	7.0	267	41.7	
2008	910	57	6.3	634	30	4.7	267	42.1	
2009	851	35	4.1	626	30	4.8	292	46.6	
2010	782	23	2.9						
Total	3,419	168	4.9	2,527	126	5.0	1,061	42.0	

PROBLEM IDENTIFICATION

During the four-year period 2007-2010 there were 103 motorcycle fatalities; 51, or 49.5 percent, were wearing helmets (Chart No. 30).

During the four-year period 2007-2010 there were 100 fatal crashes involving motorcycles; 29, or 29.0 percent, involved alcohol (Chart No. 31).

Of the 3,419 crashes in the years 2007-2010 involving motorcycles, 168, or 4.9 percent, were alcohol-related (Chart No. 32).

During the years 2007-2010 of the 3,419 motorcycle crashes, 2,527, or 73.9 percent, resulted in injury crashes (Chart No. 32).

During the years 2007-2010 alcohol was involved in 126, or 5.0 percent of the 2,527 motorcycle crashes resulting in injuries (Chart No. 32).

During the years 2007-2010 helmets were worn in 1,061, or 42.0 percent of the 2,527 motorcycle crashes resulting in injuries (Chart No. 32).

GOALS AND OBJECTIVES

To decrease motorcyclists fatalities 10 percent from the 2009 calendar base year of 21 to 19 by December 31, 2012. (C-7)

To decrease unhelmeted motorcyclist fatalities 10 percent from the 2010 calendar base year of 8 to 7 by December 31, 2012. (C-8)

To increase the number of motorcycle operators who complete the state-sanctioned basic, intermediate, and advanced rider safety courses.

PROBLEM SOLUTION TASKS

- 1. *Motorcycle Rider Education Program.* This task is provided for informational purposes. The Rider Education Program within the Division of Motor Vehicles, NH Department of Safety, is responsible for offering the 20-hour Basic Rider Course, one-day Intermediate Rider Course, and one-day Experienced Rider Course. In order to make the courses available to more riders, the state contracts with two vendors (Meredith Harley Davidson and the Motorcycle Operator Safety Training (MOST) program) that also offer the various training courses. In 2002 a total of 2,382 operators completed the courses compared to 3,029 in 2006, 3,024 in 2007, 2,991 in 2008, and 2,927 in 2009, and 2850 in 2010.
- 2. Highway Safety Media Campaign. This project will provide funding for a contract with a public relations firm to conduct a public information and education campaign, an electronic media campaign, or an in-house program to promote and encourage the use of safety restraints. Funds will support a contract to coordinate print and audio activities that will include the Thanksgiving/Christmas/New Year's holidays, Super Bowl, the NHTSA seat belt mobilization, July Fourth, and the NHTSA Labor Day mobilization. This is part of a total program which also includes funding in PSP 12-01, Occupant Protection; PSP 12-02, Alcohol in Relation to Highway Safety; and PSP 12-03, Police Traffic Services, and PSP 12-07, Pedestrian Bicycle Safety. The outcome of these comprehensive paid media efforts will be best measured by a reduction in motor vehicle and motorcycle crashes and the deaths and injuries that result from speed, distracted driving, and alcohol and/or drug impaired driving. Funding: \$30,000.00 (402)

- 3. *Highway Safety Conference/Training.* This task will provide funds to cover travel expenses associated with Agency staff, Task Force members, and others attending conferences/training sessions related to motorcycle safety. Funding: \$1,000.00 (402)
- 4. *Motorcyclists Safety Grant.* Section 2010 will be used for motorcyclist safety training and motorcyclist awareness programs throughout New Hampshire. Funding: \$420,000.00 (2010)

PSP NO. 12-08 MC MOTORCYCLE SAFETY

	(1) 402	(2) 402	(3) 2010 (K6)	(4)	(5)	(6)	(7) Amount
	Current	Prior	Prior Year	State	Local		То
Project Titles	Year	Year	Funds	Share	Share	Total	Local
1. Motorcycle Rider Education							
2. Highway Safety Media Campaign (PM)	30.0					30.0	30.0
3. Highway Safety Conferences/Training		1.0				1.0	
4. Motorcyclist Safety Grant Audit			419.6 .4			420.00	
Totals	30.0	1.0	420.0			451.0	30.0

<u>PSP 12-09</u>

PUPIL TRANSPORTATION

	Chart No. 33 <u>School Bus Crashes/Injuries</u> <u>2007-2010</u>					
Year	Number of Crashes*	Number of Injuries				
2007	45	15				
2008	49	21				
2009	208	27				
2010 223 22						
*All school bus crashes, regardless of amount of property damage and/or injury, are						

reported to the Division of Motor Vehicles.

Source: NH Department of Safety

Currently there is no data available on the severity of injuries.

Chart No. 34 <u>Number Of School Buses Inspected</u> <u>2007-2010</u>								
Year	Year 2007 2008 2009 2010							
Number	2,949	2,648	2,255	3,534				

Source: NH Department of Safety

PROBLEM IDENTIFICATION

The number of school buses inspected by the Department of Safety fluctuates, and New Hampshire continues to have a very safe record in the pupil transportation area. However, personal observations by state officials, school bus drivers, and the New Hampshire School Transportation Association confirm there are an increasing number of motorists disregarding laws governing proper driving in the vicinity of school buses where students are boarding or exiting buses.

GOALS AND OBJECTIVES

To continue to work with those interested in improving the safety of pupil transportation and enforcing the laws regarding school bus and pupil transportation.

PROBLEM SOLUTION TASKS

1. *Pupil Transportation Safety.* This task is included for informational purposes to show the state's annual expenditure for school bus inspections and driver training/certification. In 2010 the Enforcement Bureau at the Department of Safety inspected 3,534 school buses that transport New Hampshire's children to and from school.

PSP NO. 12-09 SB PUPIL TRANSPORTATION SAFETY

	(1)	(2)	(3) Transfor	(4)	(5)	(6)	(7)
	402 Current	402 Prior	Transfer Funds	State	Local		Amount To
Project Titles	Year	Year	Prior Year	Share	Share	Total	Local
Project Titles 1. Pupil Transportation Safety	Tear	Teal	Thorreal	Jildie	Jildie	Total	LOCAI
1. Fupil mansportation safety							
Tatala							
Totals							

<u>PSP 12-10</u>

COMMUNITY TRAFFIC SAFETY PROGRAMS/SAFE COMMUNITIES

PROBLEM IDENTIFICATION (COMMUNITY TRAFFIC SAFETY PROGRAMS)

In recent years there has been a growth in programs at the community level to address highway safety issues such as safety belt/child seat use, pedestrian/bicycle safety, school bus safety, and impaired driving.

GOALS AND OBJECTIVES

To provide assistance for local law enforcement agencies to conduct programs on occupant protection, pedestrian/bicycle safety, school bus safety, impaired driving, bicycle patrols, and the development of public information to promote highway safety at the community level.

PROBLEM IDENTIFICATION (SAFE COMMUNITIES)

In 1997, following the death of several teenagers in motor vehicle crashes in the Derry, Windham and Salem areas, the Community Alliance for Teen Safety (CATS) was formed to address the problem and funds were provided for four years. During the same period, Parents Against Speeding Teens (PAST) was formed in Exeter following the death of two teenagers in a high-speed crash, and funding was provided during their first year. Nine years ago, an injury prevention group was formed in Concord to focus on problem areas on Loudon Road where two child pedestrians had been struck by motor vehicles. The program, expanded to cover activities throughout the city, continues to grow and the Safety and Health Council of Northern New England administers the program.

GOALS AND OBJECTIVES

Funds will be allocated to assist at least one community in establishing a Safe Community organization.

PROBLEM SOLUTION TASKS

1. *Safe Communities.* If interest can be generated at the local level, this task will provide funding to establish a safe community group in at least one community in the state. Funding: \$10,000.00 (402)

PSP NO. 12-10 CP/SA COMMUNITY TRAFFIC SAFETY PROGRAMS/SAFE COMMUNITIES

	(1) 402	(2) 402	(3) Transfer	(4)	(5)	(6)	(7) Amount
	Current	Prior	Funds	State	Local		То
Project Titles	Year	Year	Prior Year	Share	Share	Total	Local
1. Safe Communities							
Totals							

PSP 12-11

ROADWAY SAFETY/FHWA

This PSP encompasses the areas of Traffic Engineering Services; Identification of Accident Locations; and Highway Design, Construction and Maintenance.

GOALS AND OBJECTIVES

Educate the public regarding potential hazards at railroad crossings and promote safety at railroad crossings through a contractual agreement with New Hampshire Operation Lifesaver, Inc...

Educate the motoring public of roadway construction zones and location of incident areas (motor vehicle crashes, changed traffic patterns, etc.)

PROBLEM SOLUTION TASKS

1. "Operation Lifesaver". This task will provide funds through a contractual agreement with New Hampshire Operation Lifesaver, Inc. to promote safety at railroad crossings. This will involve distribution of such items as lapel pins, key rings and activity books to the motoring public and school children, and attendance by the state coordinator at the Operation Lifesaver annual conference.

Funding: \$20,000.00 (402)

2. Variable Message Boards. This task will provide funds to assist three (3) public works departments with the purchase of message boards to be used along the roadways to notify the motoring public of motor vehicle crashes, changes in traffic patterns, and other roadway emergencies. Ranging in price from \$9,000.00 to \$15,000.00, office policy limits federal funding assistance to 50 percent not to exceed \$6,000.00 for message boards. Approval of this task for equipment exceeding the \$5,000.00 federal threshold will allow the Agency to provide assistance in a timely manner and eliminate the need to solicit NHTSA approval for each application. Funding: \$15,000.00 (402)

Page 70

PSP NO. 12-11 RS/FRS ROADWAY SAFETY/FHWA

	(1)	(2)	(3)	(4)	(5)	(6)	(7)
	402	402	Transfer				Amount
	Current	Prior	Funds	State	Local		То
Project Titles	Year	Year	Prior Year	Share	Share	Total	Local
1. "Operation Lifesaver"	20.0					20.0	16.0
2. Variable Message Boards	15.0				15.0	30.0	15.0
Totals	35.0				15.0	50.0	31.0

<u>PSP 12-12</u>

SECTION 410 - DRUNK DRIVING PREVENTION PROGRAMS

PROBLEM IDENTIFICATION

There is a continued need to address the highway safety problem of the alcohol/drug-impaired driver. The percentage of alcohol/drug-related fatalities has fluctuated over recent years from a high of 37.0 percent in 2003 to a low of 29.1 percent in 2009. (New Hampshire alcohol-related fatalities: .02 BAC drivers under age 21 and .04 BAC for all other drivers conforms with National CDL level)

GOALS AND OBJECTIVES

Prior year Section 410 Incentive Grant funds will enable state, county, and local law enforcement agencies to conduct overtime patrols dedicated to the detection and apprehension of impaired drivers. In addition, the state, county, and local law enforcement community will coordinate their activities and conduct sobriety checkpoints throughout the state. Funding will assist in the purchase of additional in-cruiser video equipment, support attendance at appropriate conferences, and continue the services of a traffic safety resource prosecutor at the NH Department of Justice.

PROBLEM SOLUTION TASKS

- 1. Video Equipment. This task will provide the funds to assist 50 local, county, and state law enforcement agencies with the purchase of video equipment (including in-cruiser systems) that historically cost between \$2,000.00 and \$5,000.00 per unit. Throughout the fiscal year applications are received and approved based on identified need. Agency policy limits funding assistance to 50 percent, not to exceed \$2,500.00 per unit, for the purchase of video equipment. Approval of this task for video equipment exceeding the \$5,000.00 federal threshold with allow the Agency to provide assistance in a timely manner and eliminate the need to solicit NHTSA approval for each application. Funding: \$490,000.00 (410)
- DWI Patrol Local and County. This task will provide funds for local and county police departments to conduct overtime DWI patrols. Funding: \$800,000.00 (410)
- 3. Sobriety Checkpoints. This task will provide funds to enable the State Police, county sheriff's, and local police departments to work together to conduct overtime sobriety checkpoints throughout the state. Funding: \$400,000.00 (410)
- 4. Statewide DWI Hunter Patrols. Local and county police departments are currently making more than 3,931 DWI arrests annually by approximately 2,812 full-time personnel. This task will provide funds to local and county law enforcement agencies and the State Police to conduct overtime DWI Hunter patrols throughout the state that will focus on DWI and other offenses such as open container, illegal possession, underage drinking, etc. Funding: \$800,000.00

- 5. DUI Van Administration/"Last Drink Survey". This task will provide funds to the Enforcement Bureau of the NH Liquor Commission to cover administrative costs (i.e. overtime, transporttation, etc.) associated with making the DUI van available at sobriety checkpoints and educational events throughout the state, as well as covering van upgrades. Funds will also enable the Enforcement Bureau to conduct "Last Drink Surveys" on an overtime basis at sobriety checkpoints. Funding: \$10,000.00
- 6. *Audit Expense.* This task will provide for the payment of audit funds to the NH Department of Administrative Services as the Agency's share of the audit of federal assistance programs as required by the Office of Management and Budget Circular A-133 and NH RSA 124:16. Funding: \$2,635.00 (410)
- Conferences. This task will provide funds for prosecutors, police officers, public health laboratory personnel, and others involved to attend conferences/seminars related to alcohol/drug impaired driving. Funding: \$2,000.00 (410)
- 8. *Traffic Safety Resource Prosecutor (Department of Justice).* This task will provide funds to enable the NH Department of Justice to continue the services of a full-time Traffic Safety Resource Prosecutor (TSRP). The purpose of a TSRP is to improve the ability of the State's prosecutors to effectively prosecute traffic safety violations, provide educational opportunities for prosecutor readiness, and serve as a resource and liaison among prosecutors, law enforcement, and the traffic safety community. Funding: \$130,000.00 (410)

PSP NO. 12-12 K8 SECTION 410 – DRUNK DRIVING PREVENTION PROGRAMS

	(1)	(2)	(3)	(4)	(5)	(6)	(7)
	410 (K8)	410 (J8)	Other				Amount
	Prior Year	Prior Year	NHTSA	State	Local		То
Project Titles	Funds	Funds	Funds	Share	Share	Total	Local
1. Video Equipment	490.0				490.0	980.0	490.0
2. DWI Patrols – Local & County	800.0				9,580.4	10,380.4	800.0
3. Sobriety Checkpoints	400.0					400.0	400.0
4. DWI Hunter Patrols	800.0					800.0	800.0
5. DWI Van/Last Drink Survey	10.0					10.0	10.0
6. Audit	2.6					2.6	
7. Conferences	2.0					2.0	
8. Traffic Safety Resource Prosecutor (DOJ)	130.0					130.0	97.5
Totals	2,634.6				10,070.4	12,705.0	2,597.5