

State of Ohio FFY 2015 Highway Safety Plan Table of Contents

Mission Statement
Executive Summary
402 Program
Highway Safety Office Program3
Fatalities and Injuries4
Top Priorities4
Major Strategies5
Key Partners6
Highway Safety Planning Process7
Problem Identification9
Problem Identification Process9
Ohio Demographics10
Vehicle Registration/Driver License Data12
Ohio Data Analysis and Identified Problem Areas14
Ohio Performance Measures
Performance Measure and Target Setting37
Project Selection Process
Fatal/Serious Injury Program Area
Impaired Driving Program Area41
Occupant Protection Program Area55
Speed Program Area62
Motorcycle Safety Program Area66
Youthful Driver Program Area72
Pedestrian Safety Program Area74
Distracted Driving Program Area75
Traffic Records Program Area78
Bicycle Safety Program Area82
Traffic Safety Program Management Program Area82
Performance Report
Appendix A - State Certifications and Assurances93
Appendix B - HSP Cost Summary – HS 217118

Appendix C – Teen Traffic Safety Program Certifications and Assurances	.128
Appendix D – Section 405 Certifications and Assurances	.129
Part 1: Occupant Protection (23 CFR 1200.21)	.130
☑ Part 2: State Traffic Safety Information System Improvements (23 CFR 1200.22)	.132
Part 3: Impaired Driving Countermeasures (23 CFR 1200.23)	.133
Part 4: Distracted Driving (23 CFR 1200.24)	.134
Part 5: Motorcyclist Safety (23 CFR 1200.25)	.135
□ Part 6: State Graduated Driver Licensing Laws (23 CFR 1200.26)	.137
Additional Requirements During Both Learner's Permit and Intermediate Stages	.137
Attachment A	.139
Attachment B	.164
Attachment C	.168
Attachment D	.169
Attachment E	.173
Attachment F	.175
Attachment G	.184
Attachment H	.186
Attachment I	.187
Attachment J	.190
Attachment K	.191
Appendix E – Local Benefit	.229
Glossary	.231

Mission Statement

The Ohio Traffic Safety Office (OTSO) mission is to save lives and reduce injuries on Ohio's roads through leadership and partnering efforts with others interested in traffic safety, utilizing the most innovative and efficient methods possible of managing state and federal resources.

Executive Summary

402 Program

The Federal Highway Safety Act of 1966 directed the U.S. Department of Transportation to administer various highway safety programs. This grant program provides federal funds administered through the Ohio Department of Public Safety / Ohio State Highway Patrol (OSHP) to eligible entities to be used for such projects as traffic safety education, enforcement and engineering. Funds are to be used for highway safety support based on problem identification, with the intent of reducing overall fatal and injury crashes. This program operates on a reimbursement basis.

Highway Safety Office Program

Housed under the Ohio Department of Public Safety (ODPS) within the Ohio State Highway Patrol (OSHP), the Ohio Traffic Safety Office (OTSO) administers the Section 402 State and Community grants, related National Highway Traffic Safety Administration (NHTSA) awards and initiatives and contracts for traffic safety activities. The staff consists of the Traffic Safety Commander, Traffic Safety Program Administrator, Grants Administrator, Regional Programs Manager/LEL Coordinator, Traffic Safety Resource Prosecutor (TSRP), Special Projects Coordinator, Program Administrator, Management Analyst, three Planners, Grants Coordinator and a Fiscal Specialist. The programmatic staff oversees a geographical region of the state, rather than focusing solely on grant program area(s). The state is divided into eight patrol districts. Planners and LELs are assigned grants based on the highway patrol districts so that each district will have the same planner and LEL. The Planner is responsible for overseeing the programmatic activity on each grant. The Regional Programs Manager/LEL Coordinator oversees the planners and coordinates the four regional Law Enforcement Liaisons. The Program Administrator oversees the Ignition Interlock program, assists with the web-based grants management system, the Grant Solicitation Package, HSP and AER. The Grants Coordinator and Fiscal Specialist are responsible for the fiscal activity The Grants Administrator oversees the Program Administrator, Grants on each grant. Coordinator and Fiscal Specialist, manages the web-based grants management system, coordinates the Grant Solicitation Package, HSP and AER. The Management Analyst and Special Projects Coordinator assist with the national campaigns, planning assessments, and other projects as needed throughout the year. The Traffic Safety Program Administrator oversees all staff mentioned above and is responsible for all activities of the office. The TSRP increases the ability of prosecutors and law enforcement to effectively present and prosecute traffic safety violations, particularly focusing on impaired driving and reports to ODPS Legal. The Traffic Safety Commander oversees the OTSO.

Competitive grant proposals are accepted and reviewed annually by OTSO, with funds awarded to traffic safety projects that will have the greatest impact on reducing fatal crashes

or that significantly improve traffic safety systems. Since partnerships are critical to the longterm success of a project effort, applicants are encouraged to develop broad-based support and commitment by officials and constituent groups toward addressing traffic safety concerns.

Each grant proposal must focus on one or more of these priority program areas – restraint use, impaired driving, speed management, motorcycle safety, youthful driver, distracted driving, traffic records and / or engineering. In addition, competitive grant proposals must include an evaluation strategy designed to assess the impact of proposed project activities on the selected priority area(s). Based on the proposed strategies, each grant proposal must show how the effectiveness of the proposed activities will be measured. Each proposal is compared to the *Countermeasures that Works* to ensure the projects selected for funding are evidence based.

The FFY 2015 competitive grant process solicited grant proposals for highway safety activities from state agencies, non-profit organizations, colleges, universities, hospitals, political subdivisions and other interested groups within Ohio counties and jurisdictions (based upon the number of fatal crashes). OTSO uses a targeted approach to ensure a statewide effort that will satisfy state highway safety goals and that a minimum of 40 percent of federal funds are allocated to local jurisdictions. Two hundred and eighty-three grant proposals have been received for FFY 2015. Federal funds have been tentatively allocated to 72 of Ohio's 88 counties representing 93.9 percent of Ohio's population (not counting the Ohio State Highway Patrol, whose grants operate on a statewide basis).

Many components of the FFY 2015 Highway Safety Plan are reflected in Ohio's Strategic Highway Safety Plan (SHSP). The SHSP strategically addresses Ohio's most problematic traffic safety issues and relies on a collaborative approach by the State's many safety partners to implement effective programs that impact motor vehicle crashes on Ohio's roadways. The SHSP was developed in conjunction with various safety agencies and focuses on safety for all road users, including cars, trucks, trains, motorcycles, pedestrians and bikes. The SHSP committee includes representative from various local, state and federal safety agencies. The committee meets quarterly to review crash trends and discuss key strategies being implemented across agencies to reduce crashes.

Fatalities and Injuries

In 2012, there were 1,123 fatalities and 9,780 serious injuries in traffic crashes. The number of fatalities in Ohio has decreased 5.71 percent since 2008 and the number of injuries has decreased 3.29 percent in the same timeframe.

Top Priorities

Ohio has prioritized its problem areas as follows: Impaired Driving, Occupant Protection, Speed, Motorcycles, Youth, Pedestrian, Distracted Driving, Traffic Records and Bicycle. This selection was determined based upon problem identification as it relates to the core measures.

Major Strategies

Impaired Driving

Reducing impaired driving fatalities to 328 is a strategy to reducing Ohio's overall death and injury rates. This will be accomplished through earned media, paid media, high visibility enforcement (including saturation patrols and checkpoints), and evaluation. Ohio plans to have the Impaired Driving Model fully implemented in FFY 2015. This model will reach areas of the state that have an impaired driving problem, but do not meet the minimum requirements for OVI Task Force or Impaired Driving Enforcement Program funding. Ohio is also entering its fifth year of being a DRE state and plans to have 126 DREs by the end of FFY 2015 to help remove drug-impaired drivers from the roads.

Occupant Protection

Reducing unbelted fatalities to 392 is a strategy to reducing Ohio's overall death and injury rates. Increasing seat belt usage will be accomplished through earned media, paid media, high visibility enforcement, and evaluation. Ohio will also continue to fund the Ohio Department of Health to coordinate the statewide Occupant Protection Coordinator program that addresses child passenger safety as well as older children and adults through education.

Speed

Reducing speed related fatalities to 295 is a strategy to reducing Ohio's overall death and injury rates. In FFY 2014, the Ohio State Highway Patrol (OSHP) purchased eight speed trailers. One speed trailer is housed in each OSHP District. The speed trailers are available for any law enforcement agency in the district to deploy. Speeds are being captured to determine problem identification. This information is used to assign highly visible enforcement in an effort to reduce speed related fatalities and serious injuries. This will continue in FFY 2015.

Motorcycles

Reducing motorcycle fatalities to 145 and un-helmeted fatalities to 115 are strategies to reducing Ohio's overall death and injury rates. Both of these will be accomplished through earned media, paid media, high visibility enforcement, and evaluation.

Youth

Reducing the number of driver 20 or younger that are involved in fatal crashes to 140 is a strategy to reducing Ohio's overall death and injury rates. Reducing this number will be accomplished through working with teens statewide through a peer-to-peer program. These peer-to-peer efforts are designed to: increase seat belt use; reduce speeding; reduce impaired driving; reduce distracted driving; reduce underage drinking; and reduce other risky behaviors that contribute to injuries and fatalities.

Pedestrian

Reducing the number of pedestrian fatalities to 95 is a strategy to reducing Ohio's overall death and injury rates. Since this number is a small percentage of Ohio's fatality number, this reduction will be accomplished by concentrating efforts at the local level where the highest number of pedestrian fatalities are occurring. Columbus Health Department (Franklin County) requested funding for pedestrian activities in their Safe Communities proposal.

Distracted Driving

Reducing the number of distracted driving fatal crashes to 12 and the number of distracted driving injury crashes to 1,552 is a strategy to reducing Ohio's overall death and injury rates. In 2011, Ohio began adding fields to the OH-1 (Crash Report) to capture distracted driving data. The revised OH-1 was available for use in 2012, but was not mandatory until 2013. Distracted driving data is incomplete for 2011 and 2012. Prior to the new fields, all distracted driving was captured under one field, Driver Inattention. Decreasing this number will be accomplished through earned media, paid media, high visibility enforcement, and evaluation.

Traffic Records

Through the Traffic Records Coordinating Committee, several projects have been approved for funding for FFY 2015. These projects include: Crash Reconstruction to improve the data collection at crash scenes for problem identification; Road Intersection Inventory for better data collection of intersection crashes for problem identification. Existing projects such as Crash Mapping (accurate / timely crash reporting), Crash Data Export (accurate / timely crash reporting), Crash Mapping (accurate / timely crash reporting), Citation Tracking (accurate / timely crash reporting), Citation Tracking (accurate / timely citation reporting), and EMS Trauma/Rehabilitation Registry (accurate / timely EMS data) will continue until the projects are complete.

Bicycle

Reducing the number of bicycle fatalities to 15 is a strategy to reducing Ohio's overall death and injury rates. Since this number is a small percentage of Ohio's fatality number, this reduction will be accomplished by concentrating efforts at the local level where the highest number of bicycle fatalities are occurring.

Key Partners

Ohio works closely with many partners throughout the year to assist in identifying problems and infrastructure needs. These partners include but are not limited to: NHTSA, Federal Highway Administration (FHWA), Governor's Highway Safety Association (GHSA), Ohio Department of Transportation (ODOT), Public Utilities Commission (PUCO), Buckeye State Sheriff's Association (BSSA), Ohio Association of Chiefs of Police (OACP), Mid-Ohio Regional Planning Committee (MORPC), Crash Outcome Data Evaluation System (CODES), Ohio State Highway Patrol, (OSHP), Motorcycle Ohio, American Motorcycle Association (AMA), Emergency Medical Services (EMS), University of Akron, Miami University of Ohio, Countywide OVI Task Forces, Safe Communities and sub-grantees.

OTSO is a member of the SHSP committee and heads one of the sub-committees. OTSO is also a member of the TRCC. Many of the agencies listed above are also members of the SHSP and TRCC. Working with these agencies in different committees allows for coordination of data and programming across many disciplines in Ohio to achieve our common goals.

Highway Safety Planning Process

At any given time during the year staff may be working on previous, current and upcoming fiscal year plans. While the planning process may be interrupted by unforeseen events and mandates, there is a general "rhythm" to putting an annual plan together.

Please note that meetings with federal, state and local partners occur continuously throughout the year; these meetings assist in identifying traffic safety problems and infrastructure needs.



Activity	Time Frame	Parties Involved
Obtain Input for Future Programming	Year – round	All Staff (Management, Planners, Grant Coordinator, Special Projects Coordinator, Program Administrator, Management Analyst, Law Enforcement Liaisons), District Staff, Post Commanders, Sub-grantees, Federal Partners, State Partners, Local Partners
Evaluate Previous Programs	October – December	Management, Planners, District Staff, Post Commanders
Annual Evaluation Report (AER) Submitted	December 31	Management, Planners
Begin Problem ID	January – February	Management
Finalize Problem ID	March	Management
Notify Eligible Agencies	March - April	Planners, Law Enforcement Liaisons, District Staff, Post Commanders
Finalize Proposal Package	March	Management
Pre-Grant Web Presentations	April	Management, Program Administrator, Planners, LELs, Potential Sub-Grantees
Highway Safety Plan (HSP) Development	May – June	Management, Program Administrator, Planners, Recommendations from "Obtain Input for Future Programming"
Proposal Deadline	May 15	
Proposal Review	May - July	Management, Planners, Program Administrator, Grant Coordinator, Law Enforcement Liaisons, District Staff, Post Commanders
Proposal Recommendations	June	Management, Planners, Program Administrator, Grant Coordinator, Law Enforcement Liaisons, District Staff, Post Commanders
HSP Submission	July 1	Management, Program Administrator
Grant Executions	September	Management, Planners, Program Administrator, Grant Coordinator
Pre-Activity Web Presentations	September	Management, Program Administrator, Planners, LELs, Sub- Grantees
HSP and Grant Implementation	October 1	Management, Planners, Program Administrator, Grant Coordinator

Problem Identification

Problem Identification Process

A variety of resources are used to determine and prioritize the State's traffic safety problems and traffic safety-related infrastructure needs. Federal priorities, past evaluations and recommendations from resources such as the most recent National Highway Traffic Safety Administration (NHTSA) assessments (motorcycle, impaired driving, occupant protection, traffic records and EMS), *Countermeasures That Work*, results from University of Akron's data analysis on motorcycle crashes and results from annual observational seat belt surveys and telephone surveys are reviewed to identify program direction.

Meetings with federal, state and local partners throughout the year also assist in identifying problems and infrastructure needs. Examples of these meetings include but are not limited to the following partners: Ohio's Strategic Highway Safety Plan (SHSP) planning committee and subcommittees, Traffic Records Coordinating Committee (TRCC), ODOT's Office of Systems Planning and Program Management Section, Ohio Department of Health's Alcohol and Drug Testing Section, Ohio Department of Health's Injury Prevention Section, OVI Task Forces, Safe Communities, district traffic safety meetings, motorcycle safety strategic planning committee, Crash Outcome Data Evaluation System (CODES), Commercial Vehicle Strategic Plan planning committee, national and regional NHTSA meetings, the Governor's Highway Safety Association annual meeting and the national LifeSavers conference. Strategic plans developed as a result of several of these meetings provide clear direction on prioritizing the state's identified problems and countermeasures that will be considered for funding.

In addition to the document review and participation in meetings, OTSO analyzes Ohio's demographic, registration, driver license and crash data. For FFY 2015, an in-depth analysis of traffic crash data was conducted to not only identify and prioritize the states traffic safety problems, but to target fatal crash locations for traffic safety programming. The traffic crash data used for this analysis was from Fatality Analysis Reporting System (FARS) calendar years 2008, 2009, 2010, 2011 and 2012 and the Ohio Department of Public Safety (ODPS) Ohio Crash Facts calendar years 2008, 2009, 2010, 2011 and 2012. Ohio's demographic, registration, driver license and crash data can be found on pages 10 through 35.

Once the state's problems have been identified, the grant solicitation package is developed. The grant solicitation package identifies the types of grants that will be considered for review (e.g., high visibility enforcement overtime, OVI Task Force, Safe Communities, and general). Each year, the solicitation package is available online at http://ghsogrants.dps.ohio.gov. Depending on the type of grant, potential grantees identify required goals, project activities and evaluation measures as part of the application process.

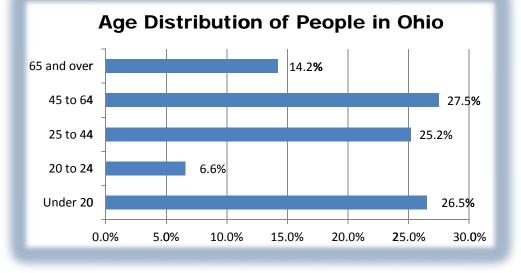
Pre-proposal presentations were developed and released electronically for potential subgrantees to review statewide goals, OTSO's expectations and to serve as a guide to submit the proposal using the online GRANTS System.

Ohio has prioritized its problem areas as follows: Impaired Driving, Occupant Protection, Speed, Motorcycles, Youth, Pedestrian, Distracted Driving, Traffic Records and Bicycle. This selection was determined based upon problem identification as it relates to the core measures.

Ohio Demographics

The following Ohio-specific information is from the U.S. Census Bureau's American Community Survey, 2012 5 – Year Estimates Survey.

Populati	ion	
Total	11,533,561	White
Male	5,630,373	Black/African A
Female	5,903,188	Hispanic or Lati
		Asian
also al Essa	Il an and	
chool Enro		
otal	3,052,669	
ursery/Pre-School	187,359	Na
lementary (grades K-8	-	Native Born
gh School (grades 9-		Foreign Born
	854,110	i ereigii zeini
bliege/Graduate		
bliege/Graduate		
ollege/Graduate		
Educati	on	
Educati	on 88.2 Percent	English
Educati h School or higher		
Educati h School or higher	88.2 Percent	English
Educati gh School or higher	88.2 Percent	English
Educati igh School or higher	88.2 Percent 24.7 Percent	English Other Language
ligh School or higher achelor's or higher	88.2 Percent 24.7 Percent	English Other Language Other
Educati igh School or higher achelor's or higher Work Com	88.2 Percent 24.7 Percent mute	English Other Language Other Spanish
Education gh School or higher achelor's or higher Work Com rove Alone arpooled	88.2 Percent 24.7 Percent mute 83.1 Percent	English Other Language Other Spanish Asian/Pacific Isla
Education gh School or higher achelor's or higher Work Com rove Alone arpooled alked	88.2 Percent 24.7 Percent mute 83.1 Percent 8.3 Percent	Other Language Other Spanish Asian/Pacific Isla Other Language
Education Education Education Education Education Education Education Education Education Education Education Education Education Ight Education Ight Ight Ight Ight Ight Ight Ight Ight	88.2 Percent 24.7 Percent mute 83.1 Percent 8.3 Percent 2.3 Percent	English Other Language Other Spanish Asian/Pacific Isla



In the U.S. Census Bureau's *American Community Survey, 2012 5 – Year Estimates Survey,* Ohio has a population of 11,533,561. Ohio has 88 counties, 251 cities, 681 villages and 1,309 townships. There are 121,342.161 miles of roads. About 16 percent, or 19,256.327, miles are state maintained (IR, US and SR) and 84 percent, or 102,085.834 miles, are local maintained.

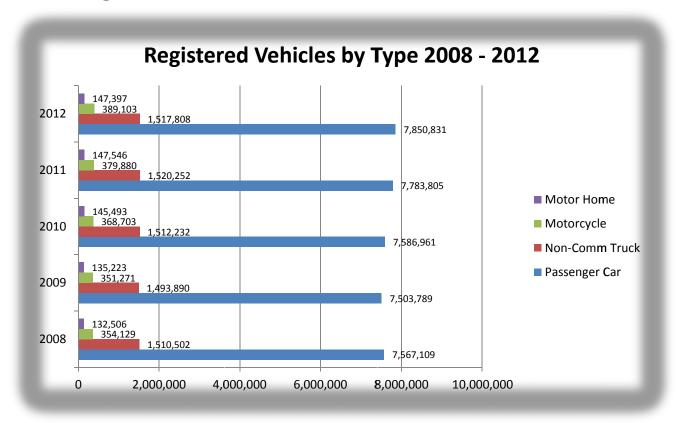
<u>Climate</u>

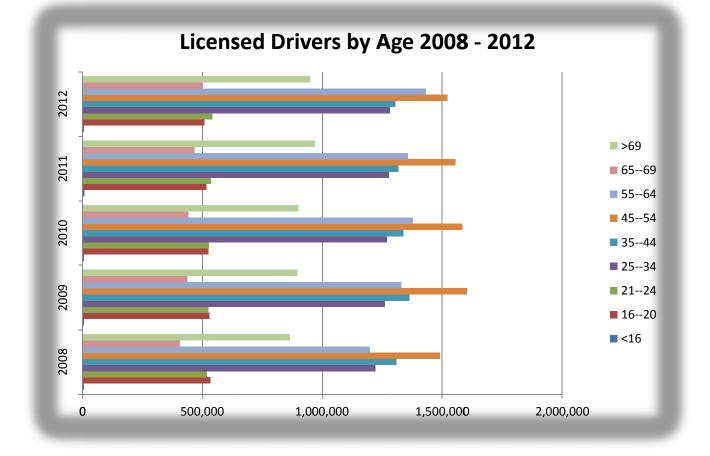
While Ohio's winters range from cool to cold with moderate year-round precipitation, severe lake effect snowstorms are not uncommon in the area southeast of Lake Erie. Snow is not uncommon throughout the state between November and March (5 out of 12 months – 41.67 percent of the year). However, only 35.58 percent of fatalities and 36.03 percent of serious injuries (2008 – 2012) occurred November – March.

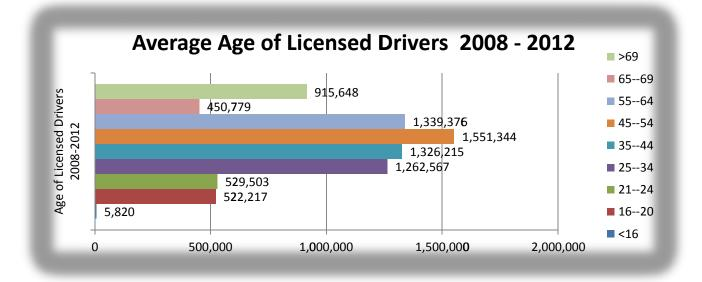
<u>Media</u>

Ohio has 42 TV stations, 550 commercial radio stations, 81 daily newspapers, 154 weekly newspapers and 12,539 outdoor billboards. There are nine markets in Ohio and five of these markets cover areas in five (Indiana, Kentucky, Michigan, Pennsylvania, West Virginia) neighboring states.

Vehicle Registration/Driver License Data





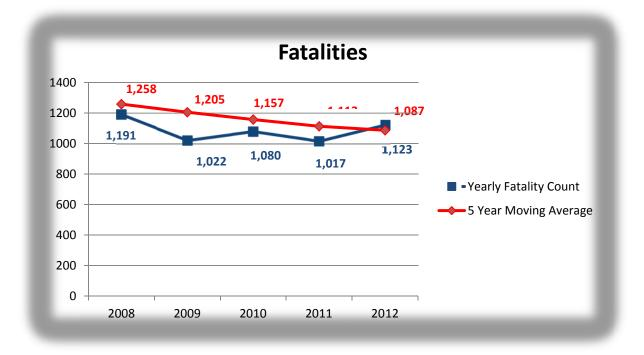




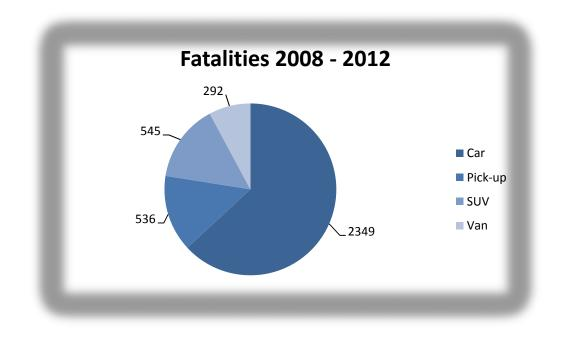
Ohio Data Analysis and Identified Problem Areas

Fatality/Serious Injury

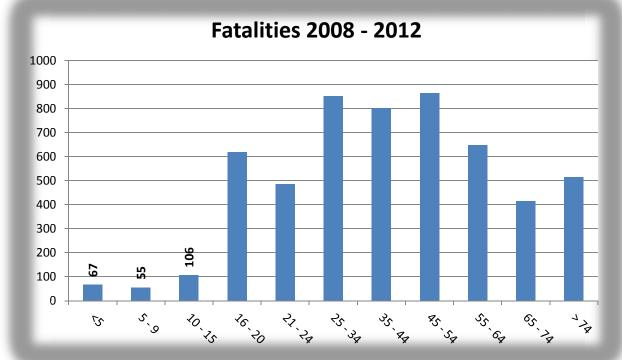
The number of traffic fatalities has decreased 5.71 percent over the five-year period (2008 – 2012). The five year average has decreased 13.5 percent since 2008.



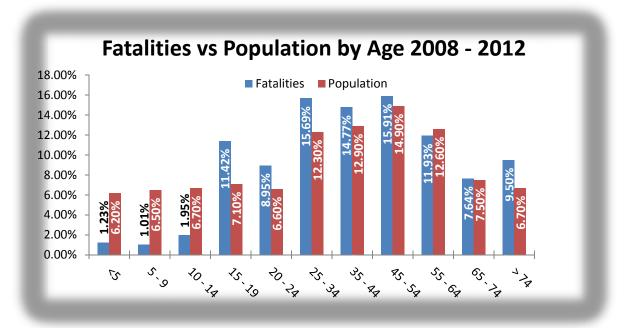
Between 2008 and 2012, 63.11 percent of all fatalities occurred in cars and 14.40 percent occurred in pick-up trucks. This shows a decrease in passenger car fatalities (2007 – 2011 was 64.08 percent) and an increase in pick-up trucks (2007 – 2011 was 13.69 percent).



Fatalities occurred most often in the 45 - 54 age group, then the 25 - 34 age group and the 35 - 44 age group. This is similar to the 2007 - 2011 data with the 25 - 34 age group then the 45 - 54 age group.

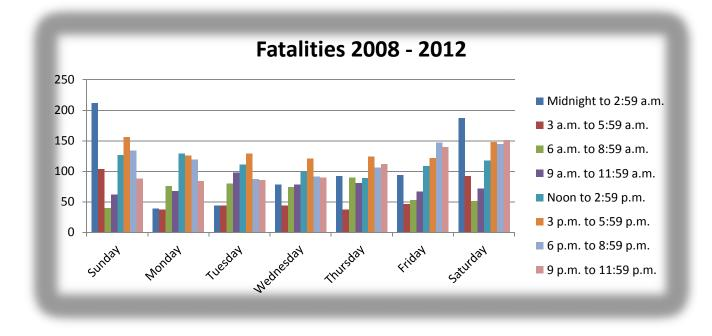


When we reduce the fatalites by age group to the percent of all fatalites then compare that percentage to the percantage that the same same age group is of Ohio's population, we can see what age group is over represented in fatalities. The largest over represented age group is 15 - 19. Next is the 25 - 34 age group. Also over represented are the over 74 age group, the 20 - 24 age group, the 35 - 44 age group and the 45 - 54 age group.



Ohio

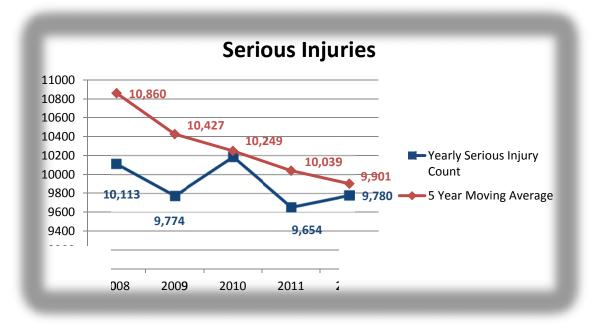
Between 2008 and 2012, 7.35 percent of fatal crashes occurred between midnight and 3:00 am on Saturday and Sunday mornings. These times are much higher than any other day of week/time frame. This is up slightly from the 2007 through 2011 timeframe where 7.14 percent of all fatal crashes occurred during these times/dates.



Between 2008 and 2012, 63.84 percent of all fatal crashes occurred on rural roadways.

The 2008-2012 average fatality rate (fatalities/vehicle miles traveled) is 0.98. The fatality rate has decreased 8.18 percent over the five year period (2008 - 2012). The average urban fatality rate is 0.53 and has increased 3.39 percent and the average rural fatality rate is 1.90 and has decreased 18.60 percent during the same time period.

The number of serious injuries has decreased 3.29 percent over the five-year period (2008 – 2012). The five year average has decreased 8.83 percent since 2008.



Analysis

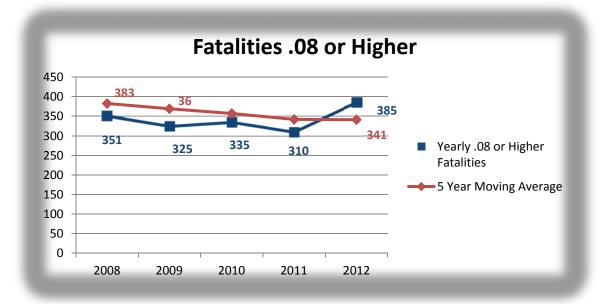
Fatalities increased 10.53 percent in 2012; however provisional 2013 numbers show an 11.84 percent decrease to 990. The five year moving average continues to show a decrease each year. Ohio continues to base funding decisions on a three year trend, however current trends are monitored to ensure all possible countermeasures are being pursued to enable Ohio to continue towards the National goal of Towards Zero Deaths.

Only 32.37 percent of Ohio's Vehicle Miles Traveled (VMTs) are rural, however 61.62 percent of all fatal crashes occur on rural roadways. Ohio will use the model (earned media (education/outreach), paid media, enforcement and evaluation) to reach these segments of Ohio's roadways.

Despite an increase in serious injuries in 2012, Ohio's five year moving average is showing a decrease of 8.83 percent over the last five years. Ohio will continue to monitor data on serious injuries to see if the increase in 2012 indicates a problem that warrants additional attention in this area.

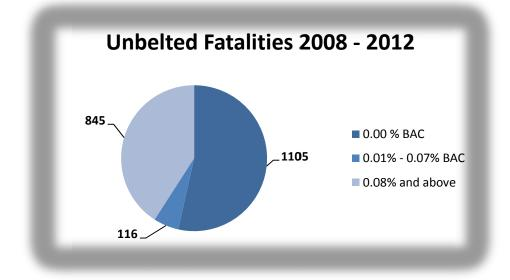
Impaired Driving

The number of fatalities in crashes involving a driver or motorcycle operator with a blood alcohol concentration of .08 g/dL or higher has increased 9.69 percent over the five-year period (2008 – 2012). The five year average has decreased 10.97 percent since 2008.

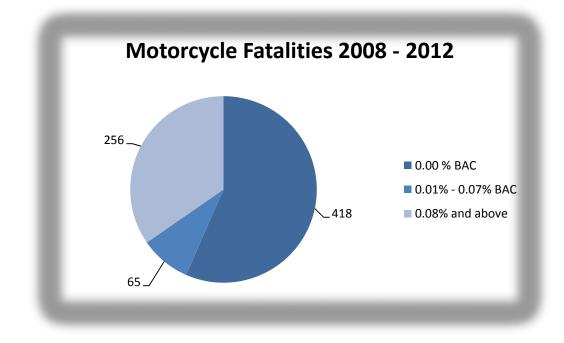


Between 2008 and 2012 Ohio averaged 385 alcohol-related (any impairment level) fatal crashes (Ohio Traffic Crash Facts) in Ohio. The five year moving average has decreased 11.69 percent in the last five years.

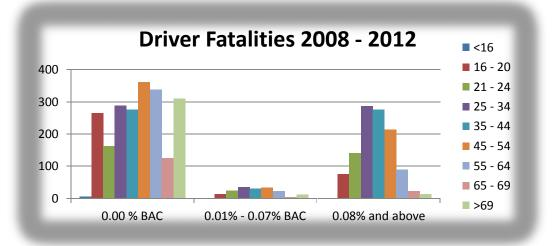
Unbelted fatalities that tested between .01 and .07 BAC accounted for 5.61 percent of all unbelted fatalities between 2008 and 2012. Test results showing 0.00 BAC accounted for 53.48 percent and .08 percent and above accounted for 40.90 percent. Although the overall number of unbelted fatalities that were .08 and above decreased from the 2007 - 2011 average, .08 and above now represent a greater portion of our unbelted fatalities.



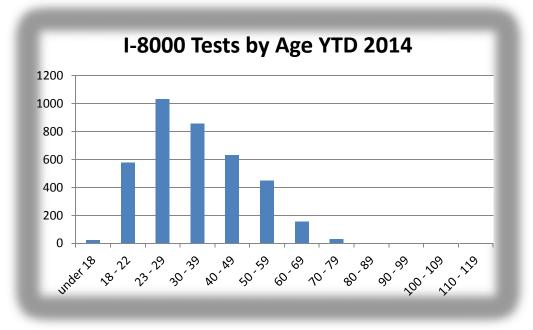
Motorcycle operator fatalities that tested between .01 and .07 BAC accounted for 8.80 percent of all motorcycle fatalities between 2008 and 2012. Test results showing 0.00 BAC accounted for 56.56 percent and .08 and above accounted for 34.64 percent. Similar to the unbelted numbers, the overall number of motorcycle fatalities that were .08 and above decreased from the 2007- 2011 average but .08 and higher now represents a greater portion of the motorcycle fatalities.



Between the years of 2008 and 2012, the age groups of 25 - 34 and 35 - 44 were nearly identical in number and were significantly higher than any other age group in driver fatalities with a BAC of .08 or higher. This was the same in the 2007 – 2011 data.



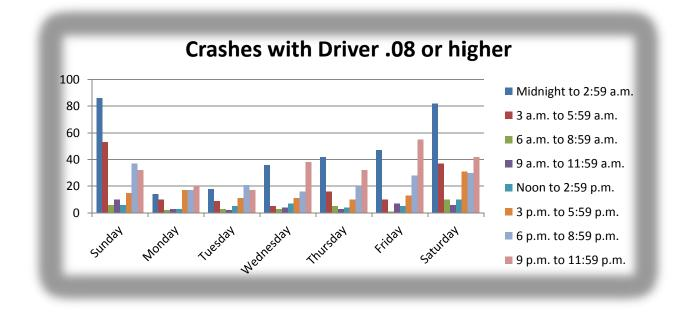
Year to date tests from the I-8000s show the highest age groups tested are 23 - 29 and 30 - 39.



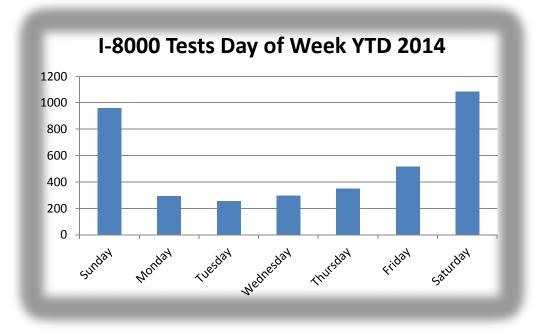
Pedestrian fatalities that tested between .01 and .07 BAC accounted for 24.10 percent of all pedestrian fatalities between 2008 and 2012. Test results showing 0.00 BAC accounted for 47.36 percent and .08 percent and above accounted for 28.54 percent. The percent of pedestrian fatalities that tested .08 and above has increased since the 2007 – 2011 data. See chart under Pedestrian.

Between 2008 and 2012, 85.72 percent of the crashes involving a driver with a BAC of .08 or higher were male; this is down slightly from the 2007 - 2011 data. Over sixty-three percent of the crashes involving a driver with a BAC of .08 or higher, occurred on a rural roadway. Again this is down slightly from the 2007 - 2011 data.

Between 2008 and 2012, 15.51 percent of the crashes involving a driver with a BAC of .08 or higher occurred between midnight and 3:00 am on Saturday and Sunday mornings. This is similar to the 2007 – 2011 data.



Year to date tests from the I-8000s also show Saturday and Sunday are the highest test days in Ohio.



Analysis

Over 40 percent of all unbelted fatalities tested .08 BAC or higher. Ohio will continue to examine this data to determine what countermeasures will be effective on this target audience.

Ohio will continue to focus efforts toward impaired riding. Almost 35 percent of motorcycle operator fatalities tested a .08 BAC or higher.

Drivers between 25 - 34 and 35 - 44 are the two highest age groups of driver fatalities that tested .08 or higher. These two groups were nearly identical in number (286 and 275 respectively) and were significantly higher than any other age group. Year to date test results from the I-8000s also show that the 23 - 29 age group and the 30 - 39 age group are the highest test age groups.

On 85.72 percent of fatal crashes where the driver tested a .08 BAC or higher, the driver was male. Male drivers only account for 48.14 percent of licensed drivers.

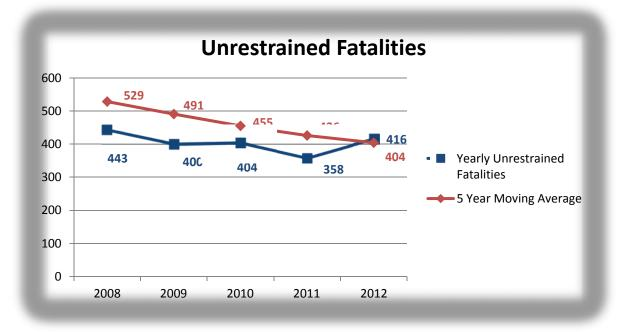
Over 63 percent of crashes that had the driver test a .08 or higher occurred on a rural roadway. Only 32.37 percent of Ohio's VMTs are rural.

Ohio will continue to use the model (earned media (education/outreach), paid media, enforcement and evaluation) to reach the target audiences of: motorcyclists, males aged 25 – 44 and rural Ohio during the peak alcohol times of weekend nights.

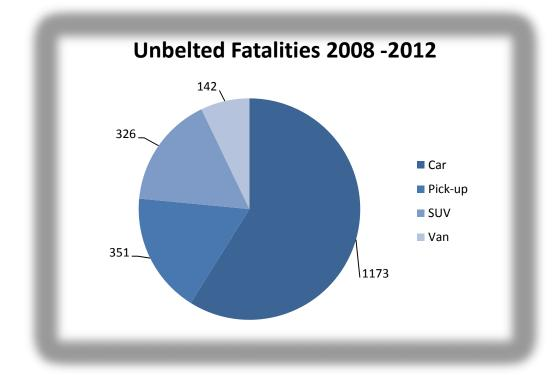
Occupant Protection

In 2013, Ohio reached an 84.5 percent observed seat belt use rate, using the new NHTSA methodology.

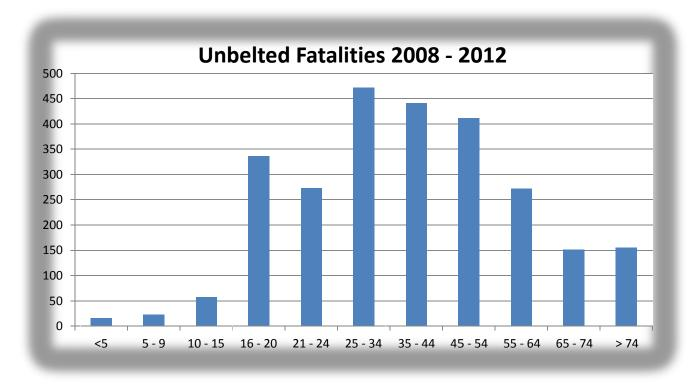
The number of unrestrained fatalities has decreased 6.09 percent over the five-year period (2008 – 2012). The five year average has decreased 23.63 percent since 2008.



Between 2008 and 2012, 58.89 percent of all unbelted fatalities occurred in cars and 17.62 percent occurred in pick-up trucks. The percentage of unbelted fatalities in pick-up trucks is up slightly from the 2007 – 2011 data of 16.73 percent.

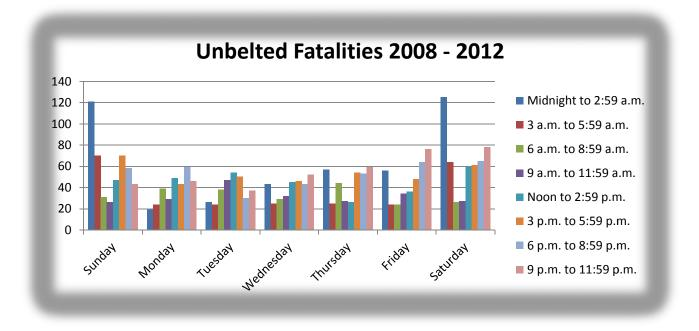


Unbelted fatalities occurred most often in the 25 - 34 age group, then the 35 - 44 age group and the 45- 54 age group.



Between 2008 and 2012, 73.57 percent of unbelted fatalities were male. Between 2008 and 2012, 64.14 percent of all unbelted fatalities occurred on a rural roadway.

Between 2008 and 2012, 9.44 percent of unbelted fatalities occurred between midnight and 3:00 am on Saturday and Sunday mornings.



Unbelted fatalities that tested between .01 and .07 BAC accounted for 5.61 percent of all unbelted fatalities between 2008 and 2012. Test results showing 0.00 BAC accounted for 53.48 percent and .08 percent and above accounted for 40.90 percent. Although the overall number of unbelted fatalities that were .08 and above decreased from the 2007 - 2011 average, .08 and above now represent a greater portion of our unbelted fatalities. See chart under Impaired Driving.

Analysis

Ohio's observed seat belt usage rate increased from 82.0 percent to 84.5 percent. Ohio will continue to use the model (earned media (education/outreach), paid media, enforcement and evaluation) to increase observed the seat belt usage rate.

Between 2008 and 2012, 58.89 percent of all unbelted fatalities occurred in cars and 17.62 percent occurred in pick-up trucks. In comparison, 63.11 percent of all fatalities occurred in cars and 14.40 percent occurred in pick-up trucks.

Unbelted fatalities are occurring most often in the 25 - 34 age group. However, the 35 - 44 and 45 - 54 are not far behind. Although the 16 - 20 year old age group ranks fourth overall, this age group represent 12.89 percent of all unbelted fatalities but only 7.10 percent of Ohio's population.

Ohio's licensed drivers are 48.14 percent male; however 73.57 percent of the unbelted fatalities are male.

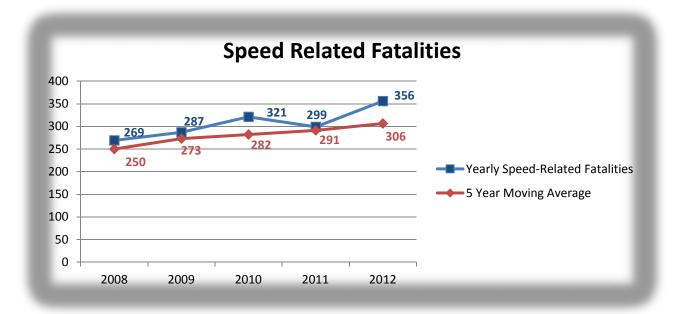
Only 32.57 percent of Ohio's VMTs are rural; however 64.14 percent of the unbelted fatalities occurred on rural roadways.

Between the years of 2008 and 2012, 37.20 percent of all fatalities were unbelted. This percent decreased 2.52 percent over the previous five year average. Over nine percent of all

unbelted fatalities occurred between midnight and 3:00 am Saturday and Sunday mornings. Ohio will also focus efforts on the areas mentioned above (pick-up truck drivers, ages 16 - 20 and 25 - 54, males and rural roadways) to decrease the percent of unbelted fatalities.

Speed

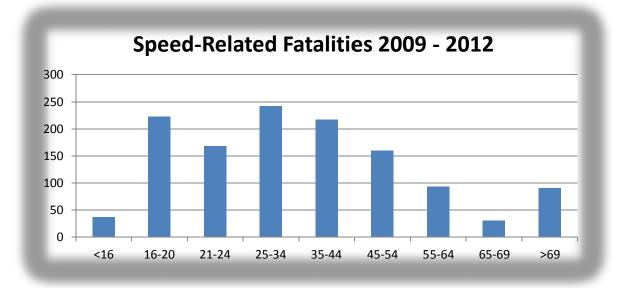
The number of speed related fatalities has increased 32.34 percent over the five-year period (2008 – 2012). The five year average has increased 22.40 percent since 2008.



Speed was a factor in 32.53 percent of the fatal motorcycle crashes between 2009 and 2012.

Speed was a factor in 39.88 percent of the youth (under 20) fatalities between 2009 and 2012.

Speed related fatalities occurred most often in the 25-34 age group, then the 16-20 age group and the 35-44 age group.

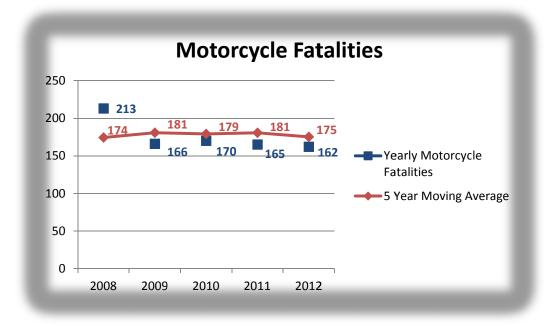


Analysis

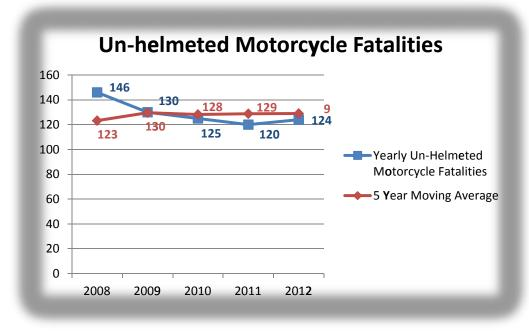
Speed-related fatal crashes have fluctuated in the last three years. Speed is a factor in 32.58 percent of fatal motorcycle crashes and 39.88 percent of youth fatalities. Ohio has purchased eight speed trailers for use around the state. One trailer has been assigned to each patrol district for use by all law enforcement within the district to help battle this issue.

Motorcycle Safety

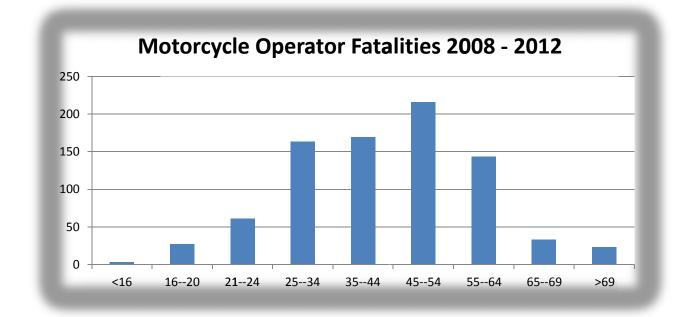
The number of motorcycle fatalities has decreased 23.94 percent over the five-year period (2008 – 2012). The five year average has increased .57 percent since 2008.



The number of un-helmeted motorcycle fatalities has decreased 15.07 percent over the fiveyear period (2008 – 2012). The five year average has increased 4.88 percent since 2008.

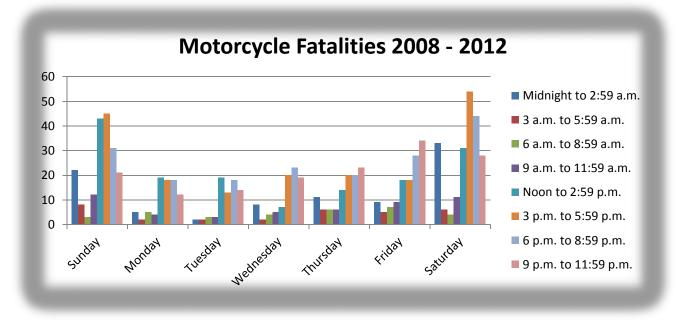


Motorcycle fatalities occurred most often in the 45 - 54 age group, then the 35 – 44 age group and the 25 - 34 age group. These are the same groups and order as the 2007-2011 data.



Between 2008 and 2012, 96.14 percent of motorcycle operator fatalities were male. This is a slight decrease from the 2007 through 2011 data of 96.40 percent. Over 61 percent of the motorcycle fatal crashes occurred on a rural roadway; down from 62 percent in the 2007 – 2011 data.

Between 2008 and 2012, 6.17 percent of motorcycle fatalities occurred between 3:00 pm and 6:00 pm on Saturday afternoons. This is down 4.71 percent from the 2007 through 2011 data. The next highest periods are 5.14 percent between 3:00 pm and 6:00 pm Sunday afternoon, 5.03 percent between 6:00 pm and 9:00 pm Saturday evening and 4.91 percent between noon and 3:00 pm on Sunday afternoon. These four time frames make up 21.26 percent of motorcycle fatalities compared to 21.09 percent in the 2007 – 2011 data.



FFY2015 Highway Safety Plan

Motorcycle operator fatalities that tested between .01 and .07 BAC accounted for 8.80 percent of all motorcycle fatalities between 2008 and 2012. Test results showing 0.00 BAC accounted for 56.56 percent and .08 and above accounted for 34.64 percent. Similar to the unbelted numbers, the overall number of motorcycle fatalities that were .08 and above decreased from the 2007- 2011 average but .08 and higher now represents a greater portion of the motorcycle fatalities. See chart under Impaired Driving.

Speed was a factor in 32.53 percent of the fatal motorcycle crashes between 2009 and 2012.

Analysis

Many of the numbers involving motorcycles are moving the right direction; however Ohio still has problems to address. The number of motorcycle fatalities has decreased over the last five years. However over 73 percent of the motorcycle fatalities between 2008 and 2012 are un-helmeted. The number of motorcycle fatalities has decreased; however motorcycle fatalities represent over 16 percent over Ohio's fatalities compared to just under four percent of Ohio's registered vehicles.

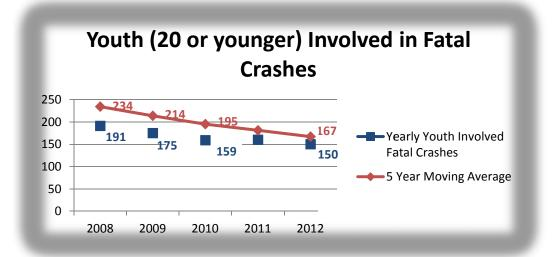
Most of the operator fatalities continue to occur in the following age groups: 45 - 54, 35 - 44 and 25 - 34.

Only 32.37 percent of Ohio's VMTs are rural; however over 61 percent of the motorcycle fatal crashes are occurring on rural roadways.

Based on this data, Ohio will focus its efforts to increase helmet use, reduce impaired riding and speeding among males aged 25 - 54 riding on Ohio's rural roadways during the peak times of Saturday and Sunday afternoons.

Youthful Driver

The number of young drivers (20 or younger) involved in fatal crashes has decreased 21.47 percent over the five-year period (2008 - 2012). The five year average has decreased 28.63 percent since 2008.



Speed was a factor in 39.88 percent of the youth (20 and under) fatalities between 2009 and 2012.

In 2012, there were 9 fatalities where the driver, 20 or younger, had a BAC of .08 or higher. This number is down 40 percent since 2008.

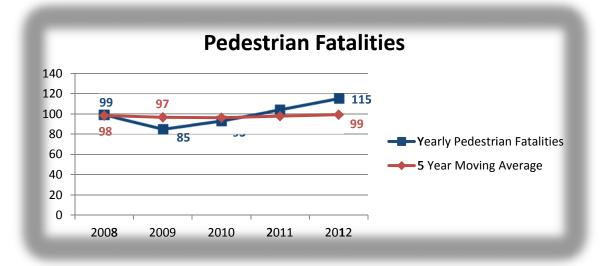
Analysis

Ohio has reduced the number of drivers aged 20 or younger involved in fatal crashes steadily over the last five years. This number is down over 21 percent. Speed continues to be a problem among youth fatalities (20 and under). The number of drivers ages 20 or younger involved in fatal crashes with a BAC of .08 or higher has decreased 40 percent over the last five years.

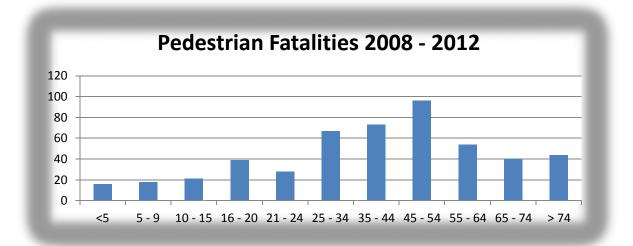
Ohio will continue to focus efforts towards this age group with an emphasis on speed, impaired driving and distracted driving.

Pedestrian Safety

The number of pedestrian fatalities has increased 16.16 percent over the five-year period (2008 – 2012). The five year average has increased 1.02 percent since 2008.

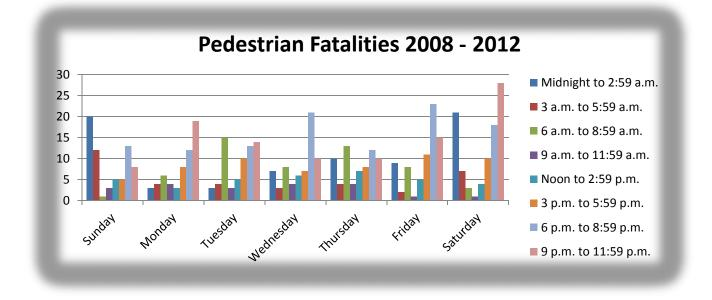


Pedestrian fatalities occurred most often in the 45 - 54 age group, then the 35 - 44 age group and the 25 - 34 age groups.

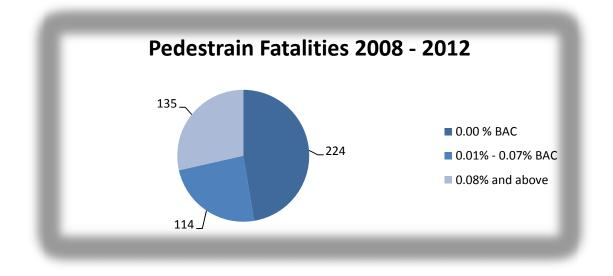


Between 2008 and 2012, 67.22 percent of pedestrian fatalities were male. This is a slight decrease from the 2007-2011 data. Almost 62 percent of the pedestrian fatalities occurred on an urban roadway. This is an increase from the 2007-2011 data.

Between 2008 and 2012, 5.68 percent of pedestrian fatalities occurred between 9:00 pm and midnight Saturday night. The next highest periods are 4.67 percent between 6:00 pm and 9:00 pm Friday evening and 4.26 percent between midnight and 3:00 am Saturday morning and 4.26 percent between 6:00 pm and 9:00 pm Wednesday evening. This is fairly consistent with the 2007 through 2011 data with the exception of the Wednesday evening. This has increased 29.48 percent from the 2007-2011 data. There appears to be an anomaly in 2012 for that day/time period.



Pedestrian fatalities that tested between .01 and .07 BAC accounted for 24.10 percent of all pedestrian fatalities between 2008 and 2012. Test results showing 0.00 BAC accounted for 47.36 percent and .08 percent and above accounted for 28.54 percent. The percent of pedestrian fatalities that tested .08 and above has increased since the 2007 – 2011 data.



Analysis

Ohio has seen an increase in pedestrian fatalities. Pedestrian fatalities are occurring most often in the 45 - 54 age group. Fatalities in the next age groups (35 - 44 and 25 - 34) are significantly lower than those in the 45 - 54 age group.

Ohio's population is 48.81 percent male; however 67.22 percent of pedestrian fatalities are male.

Almost 63 percent of pedestrian fatalities occur on urban roadways.

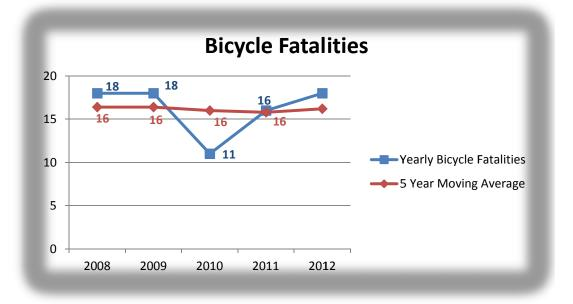
Over 52 percent of all pedestrian fatalities tested some level of alcohol: 24.10 percent .01 - .07 BAC and 28.54 percent .08 BAC or higher.

Pedestrian fatalities occur most often between 9:00 pm and midnight on Saturday night. The next highest day/time frames are between 6:00 pm and 9:00 pm Friday evening and between midnight and 3:00 am Saturday morning.

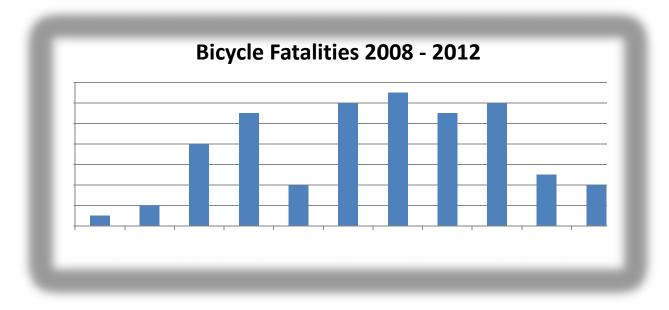
Looking at the statistics statewide, the pedestrian problem appears to be among adults, in urban areas, that have some level of alcohol involvement on the weekends. However, since pedestrian fatalities are only 9.14 percent of all fatalities, Ohio will fund local projects that have pedestrian fatality problems based on local problem identification. In FFY 2015, Columbus Health Department (Franklin County) requested funding for pedestrian activities in their Safe Communities proposals. Franklin County had 50 pedestrian fatalities between 2010 – 2012. These fatalities are 16.3 percent of the statewide pedestrian fatalities in those years.

Bicycle Safety

The number of bicycle fatalities has fluctuated between 11 and 18 over the five-year period (2008 – 2012). The five year average has remained at 16 since 2008.

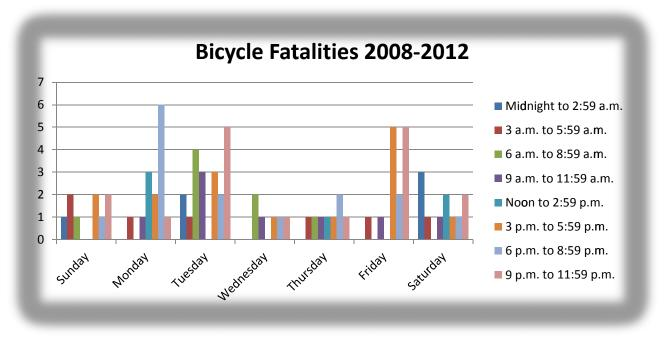


Bicycle fatalities occurred most often in the 35-44 age group, closely followed by the 25-34 and 55-64 age groups.



Between 2008 and 2012, 85.37 percent of bicycle fatalities were male. Over 62 percent of the bicycle fatalities occurred on an urban roadway.

Between 2008 and 2012, 7.32 percent of bicycle fatalities occurred between 6:00 pm and 9:00 pm Monday evenings. The next highest periods are 9:00 pm to midnight Tuesday nights; 3:00 pm to 6:00 pm Friday afternoons and 9:00 pm to midnight Friday nights with 6.10 percent each.



Bicycle fatalities that tested between .01 and .07 accounted for 6.56 percent of tested bicycle fatalities between 2008 and 2012. Test results showing 0.00 BAC accounted for 73.77 percent and .08 and above accounted for 19.67 percent.

Analysis

Ohio has remained constant in bicycle fatalities with a five year average of 16 since the 2004 – 2008 data. Although the fatalities are occurring most often in the 35-44 age group, the next highest groups (25-34 and 55-64) are each only one fatality behind and the next highest groups (45-54 and 16-20) are each only one fatality behind them. So the fatalities are occurring between ages 16-20 and 25-64.

Over 73 percent of the tested bicycle fatalities tested .00 BAC. Over 85 percent are male and over 62 percent occur on urban roadways.

In regards to the time of day/day of week, even though the data shows 6:00 pm to 9:00 pm on Monday as the time when most of the fatalities are occurring; the next three time periods mentioned (9:00 pm to midnight Tuesdays, 3:00 pm to 6:00 pm and 9:00 pm to midnight Fridays) are each only one fatality behind. The total number of bicycle fatalities between 2008 and 2012 for all four time frames is 21.

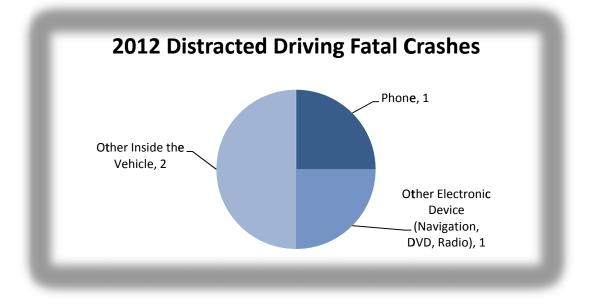
Looking at the statistics statewide, the bicycle problem appears to be mainly among adults, in urban areas. However, since bicycle fatalities are only 1.49 percent of all fatalities, Ohio will fund local projects if warranted based on problem identification.

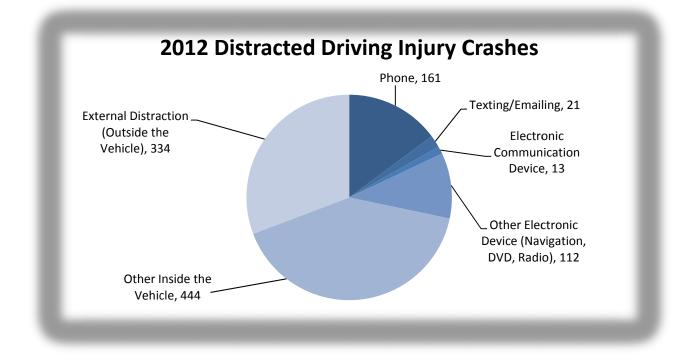
Distracted Driving

In 2011, Ohio began adding fields to the OH-1 (Crash Report) to capture distracted driving data. The revised OH-1 was available for use in 2012, but was not mandatory until 2013. Distracted driving data is incomplete for 2011 and 2012. Prior to the new fields, all distracted driving was captured under one field, Driver Inattention.

The 2008 - 2012 five year average for fatal crashes attributed to distracted driving is 13 and the average for the same time period for injury crashes is 1,612. Ohio has set targets using the old data, but will be collecting data using the updated distracted driving fields to monitor trends and will adjust the targets according the data.

Beginning in 2012, distracted driving is broken down into multiple categories.





Traffic Records

In 2009, Ohio participated in a Traffic Records Assessment. The report identified that improvements could be made in the following areas: timeliness of crash report submission and timeliness of data processing electronic citations. The Traffic Records Coordinating Committee (TRCC) meets every other month to review progress made in the areas mentioned in the assessment; update members on current projects; and propose new projects that will address the concerns highlighted in the most recent assessment.

Analysis

Ohio will be working on the following projects this year: LBRS, Crash Data Export, Crash Mapping, Crash Pad, Citation Tracking, Crash Reconstruction, EMS Trauma Registry, EMS Rehabilitation Registry and Road Intersection Inventory. These projects will improve the accuracy and the timeliness of crash reporting and timeliness of data processing electronic citations.

Performance Targets

- C-1) Reduce traffic fatalities 7.45 percent from 1,087 (2008 2012 average) to 1,006 by 2015.
- C-2) Reduce serious traffic injuries 6.74 percent from 9,901 (2008 2012 average) to 9,234 by 2015.
- C-3a) Reduce the fatalities/VMT rate 6.12 percent from 0.98 (2008 2012 average) to 0.92 by 2015.
- C-3b) Reduce the rural fatalities/VMT rate 5.79 percent from 1.90 (2008 2012 average) to 1.79 by 2015.
- C-3c) Reduce the urban fatalities/VMT rate 5.66 percent from .53 (2008 2012 average) to .50 by 2015.
- C-4) Reduce unrestrained passenger vehicle occupant fatalities (all seat positions) 2.97 percent from 404 (2008 2012 average) to 392 by 2015.
- C-5) Reduce impaired driving fatalities (.08 and above) 3.81 percent from 341 (2008 2012 average) to 328 by 2015.
- Increase the number of DRE evaluations 6.09 percent from 575 (2012 2013 average) to 610 by 2015.*
- Increase the number of DREs from 112 (2014 baseline) to 136 by 2015.
- C-6) Reduce speed-related fatalities 3.59 percent from 306 (2008 2012 average) to 295 by 2015.
- C-7) Reduce motorcyclist fatalities 17.14 percent from 175 (2008 2012 average) to 145 by 2015.
- C-8) Reduce un-helmeted motorcyclist fatalities 10.85 percent from 129 (2008 2012 average) to 115 by 2015.
- C-9) Reduce drivers age 20 or younger involved in fatal crashes 16.17 percent from 167 (2008 2012 average) to 140 by 2015.
- C-10) Reduce pedestrian fatalities 4.04 percent from 99 (2008 2012 average) to 95 by 2015.**
- C-11) Reduce bicycle fatalities 6.25 percent from 16 (2008 2012 average) to 15 by 2015.**
- Reduce distracted driving fatal crashes 7.69 percent from 13 (2008 2012 average) to 12 by 2015.***
- Reduce distracted driving injury crashes 3.72 percent from 1,612 (2008 2012 average) to 1,552 by 2015.***
- B-1) Increase statewide seat belt compliance 0.59 percent from 84.5 (2013 baseline) to 85.0 by 2015.
- Ohio has 76 out of 88 counties that are LBRS (Location Based Response System) compliant with an additional 5 counties that are in the process. Ohio's goal is to have 79 counties compliant by December 31, 2015
- Currently 45 percent of Ohio's crash reports are submitted electronically. Ohio's goal is to increase this to 47 percent by December 31, 2015.
- Currently Ohio does not have a statewide citation tracking system. Ohio's goal is to have a pilot project up and running by December 31, 2014.

- Ohio will process sub-grantee reimbursement claims in an average of 6 days. In FFY 2013, the average was 13.6 days.
- Ohio will award at least 45 percent of awarded grant funds to local benefit. Currently 48.4 percent is awarded to local benefit.
- Ohio will liquidate 60 percent of its funds in FFY 2015. In FFY 2013, Ohio liquidated 39.82 percent.****
- Ohio will increase mobilization reporting to 85 percent from 71.32 percent in FFY 2013.
- The FFY 2015 goal is for the TSRP to attend regional and national training and to provide at least 30 training opportunities statewide for prosecutors and law enforcement.

*2012 was the first full year of DRE evaluations in Ohio. Once multiple years of data have been collected, Ohio will begin using the same goal setting methods based on trends as described on page 35.

**The trends for speed, pedestrian, and bicycle were increases. A standard 1.25 percent per year from 2012 reduction was used for each of these goals to ensure the goal was a reduction by 2015.

*** In 2011, Ohio began adding fields to the OH-1 (Crash Report) to capture distracted driving data. The revised OH-1 was available for use in 2012, but was not mandatory until 2013. Distracted driving data is incomplete for 2011 and 2012. The trend method was used to set the goals, however the goals may need to be re-evaluated as the new data becomes available.

**** Liquidation rate does not include 164-HE funds.

Ohio Performance Measures

	Description	2008	2009	2010	2011	2012	2015 Goal
C-1	Number of traffic fatalities	1,191	1,022	1,080	1,017	1,123	1,006
	5-year moving average	1,258	1,205	1,157	1,113	1,113	1,000
C-2	Number of serious injuries in traffic crashes	10,113	9,774	10,175	9,665	9,781	9,234
	5-year moving average	10,855	10,422	10,246	10,039	9,902	-,
C 3a	Fatalities Per 100 Million Vehicle Miles Traveled (Total)	1.10	.92	.97	.91	1.01	.92
	5-year moving average	1.14	1.09	1.05	1.01	.98	
C 3b	Fatalities Per 100 Million Vehicle Miles Traveled (Rural)	2.15	1.82	1.97	1.82	1.75	1.79
	5-year moving average	2.19	2.14	2.09	2.00	1.90	
C-3c	Fatalities Per 100 Million Vehicle Miles Traveled (Urban)	.59	.49	.48	.47	.61	.50
	5-year moving average	.61	.57	.54	.52	.53	
C-4	Number of unrestrained passenger vehicle occupant	443	400	404	358	416	392
	fatalities, all seat positions						
	5-year moving average	529	491	455	426	404	
C-5	Number of fatalities in crashes involving a driver or	351	325	335	310	385	328
	motorcycle operator with .08 BAC or above						
	5-year moving average	383	369	357	342	341	
C-6	Number of speeding-related fatalities	269	287	321	299	356	295
	5-year moving average	250	273	282	291	306	
C-7	Number of motorcyclist fatalities	213	166	170	165	162	145
	5-year moving average	174	181	179	181	175	
C-8	Number of un-helmeted motorcyclist fatalities	146	130	125	120	124	115
	5-year moving average	123	130	128	129	129	4.40
C-9	Number of drivers 20 or younger involved in fatal crashes	191	175	159	160	150	140
0.40	5-year moving average	234	214	195	181	167	05
C 10	Number of pedestrian fatalities	99 <u>98</u>	85 97	93	104	115	95
C 11	5-year moving average Number of bicycle fatalities			96 11	<u>98</u> 16	<mark>99</mark> 18	15
	•	18 <u>16</u>	18 16	16	16 16	18 16	15
	5-year moving average	10	10	10	10	10	

Core Outcome Measures 2008 - 2012

Source: FARS and State Crash Data Files

Core Behavior Measure 2009 - 2013

	Description	2009	2010	2011	2012	2013	2015 Goal
B-1	Observed seat belt use for passenger vehicles, front seat outboard occupants	83.6	83.8	- 84.1	82.0*	84.5	85.0

Source: Ohio Statewide Observational Seat Belt Survey

*2012 Statewide Seat Belt Survey was conducted using NHTSA's new methodology.

Core Activity Measure 2009 - 2013

	Description	2009	2010	2011	2012	2013
A-1	Number of seat belt citations	41,890	37,163	39,714	41,397	46,135
A-2	Number of impaired driving arrests	8,268	7,185	8,079	8,298	8,140
A-3	Number of speeding citations issued	123,447	126,127	128,464	128,488	150,142

Source: Citations are issued during grant-funded enforcement activities are reported in the Ohio GRANTS System

Ohio Vehicle Miles of Travel

Year	Vehicle Miles of Travel
2008	108,333,967,350
2009	110,775,675,000
2010	113,503,615,650
2011	111,748,348,900
2012	111,467,908,450

Source: Ohio Department of Transportation

Performance Measure and Target Setting

Historically, Ohio crash data, VMT and population have been used to establish goals for priority areas including occupant protection, alcohol, speed and motorcycle. OTSO analyzes the previous five years of data from FARS, Ohio Crash Facts, Ohio Statewide Observational Seat Belt Surveys and ODOT to set their goals for the upcoming fiscal year. These goals also take into account the national and regional goals developed by NHTSA. The amount of reduction/increase for each goal was set based on past trends. Each individual year's data is averaged into a five year average. The amount of increase/decrease between each year is averaged. This average is used to calculate the amount of increase/decrease from the five year average to the single year goal. Miami University of Ohio reviewed and approved the initial methodology used. OTSO met with the SHSP chair to review the fatal, fatality rate and serious injury goals.

Project Selection Process

A review team (Commander, Traffic Safety Administrator, Grants Administrator, Regional Programs Manager, Program Administrator, Grant Coordinator, the assigned regional Planner, regional Law Enforcement Liaison, and OSHP District Staff) reviewed the grant proposals. The review team determined if each proposal: met the submission requirements; addressed an identified problem; was likely to have an impact; clearly stated proposal activities; contained an adequate evaluation plan; and contained a cost effective budget. Each proposal is compared to *Countermeasures that Work* to ensure the project proposed is evidence based. County Fact Sheets that provide detailed problem identification information for the county were reviewed to ensure activities proposed were aligned with local problem identification. These fact sheets are developed by ODOT and were provided to the sub-grantee during the proposal process.

The grant management staff compiles a list of all proposals received. The list is submitted to the Traffic Safety Commander with funding recommendations. The Traffic Safety Commander and ODPS Director/GR make the final decision on which proposals are funded.

Ohio focuses the majority of its grant funding toward counties and jurisdictions with the highest number of fatal crashes. Programming in these locations is likely to have the greatest impact on statewide goals. Throughout the year, grants are monitored to verify that funding is being utilized as stipulated in the project's work plan.

Target:

Performance Targets

- C-1) Reduce traffic fatalities 7.45 percent from 1,087 (2008 2012 average) to 1,006 by 2015.
- C-2) Reduce serious traffic injuries 6.74 percent from 9,901 (2008 2012 average) to 9,234 by 2015.
- C-3a) Reduce the fatalities/VMT rate 6.12 percent from 0.98 (2008 2012 average) to 0.92 by 2015.
- C-3b) Reduce the rural fatalities/VMT rate 5.79 percent from 1.90 (2008 2012 average) to 1.79 by 2015.
- C-3c) Reduce the urban fatalities/VMT rate 5.66 percent from .53 (2008 2012 average) to .50 by 2015.
- C-4) Reduce unrestrained passenger vehicle occupant fatalities (all seat positions) 2.97 percent from 404 (2008 2012 average) to 392 by 2015.
- C-5) Reduce impaired driving fatalities (.08 and above) 3.81 percent from 341 (2008 2012 average) to 328 by 2015.
- Increase the number of DRE evaluations 6.09 percent from 575 (2012 2013 average) to 610 by 2015.*
- Increase the number of DREs from 112 (2014 baseline) to 136 by 2015.
- C-6) Reduce speed-related fatalities 3.59 percent from 306 (2008 2012 average) to 295 by 2015.
- C-7) Reduce motorcyclist fatalities 17.14 percent from 175 (2008 2012 average) to 145 by 2015.
- C-8) Reduce un-helmeted motorcyclist fatalities 10.85 percent from 129 (2008 2012 average) to 115 by 2015.
- C-9) Reduce drivers age 20 or younger involved in fatal crashes 16.17 percent from 167 (2008 2012 average) to 140 by 2015.
- C-10) Reduce pedestrian fatalities 4.04 percent from 99 (2008 2012 average) to 95 by 2015.**
- C-11) Reduce bicycle fatalities 6.25 percent from 16 (2008 2012 average) to 15 by 2015.**
- Reduce distracted driving fatal crashes 7.69 percent from 13 (2008 2012 average) to 12 by 2015.***
- Reduce distracted driving injury crashes 3.72 percent from 1,612 (2008 2012 average) to 1,552 by 2015.***
- B-1) Increase statewide seat belt compliance 0.59 percent from 84.5 (2013 baseline) to 85.0 by 2015.
- Ohio has 76 out of 88 counties that are LBRS (Location Based Response System) compliant with an additional 5 counties that are in the process. Ohio's goal is to have 79 counties compliant by December 31, 2015
- Currently 45 percent of Ohio's crash reports are submitted electronically. Ohio's goal is to increase this to 47 percent by December 31, 2015.

- Currently Ohio does not have a statewide citation tracking system. Ohio's goal is to have a pilot project up and running by December 31, 2014.
- Ohio will process sub-grantee reimbursement claims in an average of 6 days. In FFY 2013, the average was 13.6 days.
- Ohio will award at least 45 percent of awarded grant funds to local benefit. Currently 48.4 percent is awarded to local benefit.
- Ohio will liquidate 60 percent of its funds in FFY 2014. In FFY 2012, Ohio liquidated 39.82 percent.****
- Ohio will increase mobilization reporting to 85 percent from 71.32 percent in FFY 2013.
- The FFY 2015 goal is for the TSRP to attend regional and national training and to provide at least 30 training opportunities statewide for prosecutors and law enforcement.

*2012 was the first full year of DRE evaluations in Ohio. Once multiple years of data have been collected, Ohio will begin using the same goal setting methods based on trends as described on page 35.

**The trends for speed, pedestrian, and bicycle were increases. A standard 1.25 percent per year from 2012 reduction was used for each of these goals to ensure the goal was a reduction by 2015.

*** In 2011, Ohio began adding fields to the OH-1 (Crash Report) to capture distracted driving data. The revised OH-1 was available for use in 2012, but was not mandatory until 2013. Distracted driving data is incomplete for 2011 and 2012. The trend method was used to set the goals, however the goals may need to be re-evaluated as the new data becomes available.

**** Liquidation rate does not include 164-HE funds.

Project Number: NF-2015-00-00-00

Project Title: Ohio Strategic Highway Safety Plan (SHSP) Coordinating Committee

Description:

Ohio's SHSP identifies the State's most critical traffic safety issues and problems, countermeasures being implemented and partners contributing resources to impact those problems and issues. OTSO participates in the SHSP coordinating committee and chairs the High-Risk Behaviors/Drivers subcommittee. MAP 21 requires the HSP and the SHSP coordinate. Ohio has had an active role in the SHSP committee since the inception and this will continue.

Budget:

Funding Level \$0 Funding So	e N/A Local Benefit \$0
------------------------------	-------------------------

Project Number: SA-2015-00-00-00

Project Title: Safe Communities

Description:

The Countermeasures That Work: A Highway Safety Countermeasure Guide for State Highway Safety Offices Seventh Edition, 2013, lists Communication and Outreach as an effective strategy for impaired driving, seat belt usage, speed, distracted driving, motorcycle safety, older drivers and pedestrians. According to NHTSA's website, "the U.S. Department of Transportation has made a commitment to the philosophy that communities are in the best position to affect improvements in motor vehicle and other transportation-related safety

problems." In FFY 2014, the OTSO conducted an in-depth analysis of traffic crash data to identify and prioritize traffic safety problems and to target fatal crash locations for traffic safety programming. Maximum amounts for each county were set based on the average number of fatal crashes for 2011, 2012 and 2013. New programs had to have a minimum of a 3 year average of 2 fatal crashes to be eligible for funding. For FFY 2015, Ohio will fund 48 countywide Safe Communities programs which will involve more than 1,300 communities. These counties reach 83.5 percent of Ohio's population.

These coordinated communities will play an active role in addressing traffic safety issues. Each program must include strategies focusing on seat belt use, impaired driving and motorcycle safety. Ohio's Safe Communities network uses local coalitions to deliver traffic safety messages and programs throughout the year at the local level. Safe Communities provides the education/earned media portion of our enforcement campaigns while our law enforcement agencies including the Ohio State Highway Patrol conduct the enforcement portion.



Since Safe Communities are multi-jurisdictional with many different agencies and organizations within the county making up the coalitions, traffic safety will be addressed through partnerships with local businesses, law enforcement, engineering, hospitals, health care providers, schools, faith-based organizations, ethnic/non-English speaking communities, community groups and others that have a vested interest in traffic safety.

All Safe Community sub-grantees are required to attend District meetings. Items discussed at the District meetings include: Re-caps of previous blitzes/national campaigns, upcoming blitzes/national campaigns, current crash trends, enforcement activities, educational activities and other timely traffic related information specific to the district. Sub-grantees coordinate activities and plan locations based on local data and data shared at these meeting to ensure all activities are highly visible and are based on problem identification.

Budget:

Funding Level\$2,400,000Funding Source402 SALocal Benefit\$2,400,000

Project Number: RS-2015-00-00-00

Project Title: Roadway Safety Training

Description:

In conjunction with Ohio's SHSP, Ohio works with ODOT to provide safety related courses for engineers and surveyors from ODOT as well as locals (county and municipal governments). Courses are approved by OTSO prior to scheduling to ensure that topics are highway safety related. Courses that may be approved for funding in FFY 2015 include: Principles and Tools for Road Weather Management, Road Safety Audits/Assessments, Roadside Safety Design, Modern Roundabouts: Intersections Designed for Safety, and Developing a Pedestrian Safety Action Plan.

Budget:

Fatal/Serious Injury Strategies: Program and Budget Summary

Project Number	Project Title	Fundi	ng Level	Funding Source
NF-2015-00-00-00	Ohio Strategic Highway Safety Plan Coordinating Committee	\$	0	N/A
SA-2015-00-00-00	Safe Communities	\$2	2,400,000	402 SA
	Subtotal	\$2	,400,000	402 SA
		-		
RS-2015-00-00-00	Roadway Safety Training	\$	156,000	402 RS
	Subtotal	\$	156,000	402 RS
Total Funding Fatal/Serious Injury Program Area \$2,556,000				

Impaired Driving Program Area

Target:

- C-5) Reduce impaired driving fatalities (.08 and above) 3.81 percent from 341 (2008 2012 average) to 328 by 2015.
- Increase the number of DRE evaluations 6.09 percent from 575 (2012 2013 average) to 610 by 2015.*
- Increase the number of DREs from 112 (2014 baseline) to 136 by 2015.

*2012 was the first full year of DRE evaluations in Ohio. Once multiple years of data have been collected, Ohio will begin using the same goal setting methods based on trends as described on page 35.

Project Number: NF-2015-00-00-00

Project Title: Drive Sober or Get Pulled Over Earned Media Plan

Description:

The Countermeasures That Work: A Highway Safety Countermeasure Guide for State Highway Safety Offices Seventh Edition, 2013, states there are four basic strategies to reduce impaired driving: deterrence, prevention, communications and outreach, and alcohol Mass Media Campaigns are specifically mentioned as an effective treatment. countermeasure. Earned media is one of Ohio's communication and outreach strategies to inform the public of the dangers of impaired driving. Ohio uses many different networks to ensure earned media is achieved statewide (e.g. law enforcement, Safe Communities, Ohio Partnership for Traffic Safety (OPTS), etc.). OPTS is a statewide network of employers and safety advocates that Ohio uses to distribute messages and materials to reach the 21 - 40 year old age group. The earned media plan will span the entire federal fiscal year with the heaviest emphasis during the Drive Sober or Get Pulled Over Crackdown. Messaging will be consistent with the National Communication Plan and will consist of the following components:

- Campaign toolkit developed for distribution to Ohio's law enforcement partners, Safe Communities programs, corporate partners and others that have a vested interest in traffic safety.
- The toolkit will include updated sample news releases, letter to the editors, fact sheets, newsletter articles and artwork.
- Broadcast e-mails to all safety partners directing them to the National Highway Traffic Safety Administration (NHTSA) Web site as the mini-planners are released.
- Coordinated media events by the Ohio Department of Public Safety (ODPS), Ohio's Safe Communities programs and law enforcement partners.
- Weekly traffic safety e-mail broadcast.

ODPS will continue to partner with other state agencies to issue joint press releases and assist with media exposure.

Budget:

Funding Level \$0Funding SourceN/CLocal Benefit\$0

Project Number: M6OT-2015-00-00-00

Project Title: Impaired Driving Materials

Description:

The Countermeasures That Work: A Highway Safety Countermeasure Guide for State Highway Safety Offices Seventh Edition, 2013, states there are four basic strategies to reduce impaired driving: deterrence, prevention, communications and outreach, and alcohol treatment. Impaired driving materials are one of Ohio's communication and outreach strategies to inform the public of the dangers of impaired driving. The national Drive Sober or Get Pulled Over alcohol crackdown around the Labor Day Holiday combines highly visible law enforcement with both local and national media exposure. Paid media during the crackdown will highlight that law enforcement will be strictly enforcing impaired driving laws. Law enforcement agencies across the state will be encouraged to participate in the 2015 crackdown scheduled tentatively for August 21 – September 7, 2015. This money will be spent to provide law enforcement agencies and other partners (Safe Communities, traffic safety partners, etc.) around the state with materials (e.g., banners, signs, bumper magnets etc.) to promote the message.

Budget:

Funding Level\$150,000Funding Source405dLocal Benefit\$150,000

Project Number: K8PM-2015-00-00-00

Project Title: Drive Sober or Get Pulled Over Alcohol Crackdown Paid Media

Description:

The Countermeasures That Work: A Highway Safety Countermeasure Guide for State Highway Safety Offices Seventh Edition, 2013, states there are four basic strategies to

reduce impaired driving: deterrence, prevention, communications and outreach, and alcohol treatment. Mass Media Campaigns are specifically mentioned as an effective countermeasure. Paid media is a big component of Ohio's communication and outreach strategies to inform the public of the dangers of impaired driving. The national Drive Sober or Get Pulled Over alcohol crackdown around the Labor Day holiday combines highly visible law enforcement with both local and national media exposure. Advertising during the crackdown highlights that law enforcement will be strictly enforcing impaired driving laws during the crackdown period. Law enforcement agencies across the state will be encouraged to participate in the 2015 crackdown scheduled tentatively for August 21 – September 7, 2014.

The goal of the paid media plan for the 2015 alcohol crackdown is to decrease the number of impaired drivers and alcohol related fatalities. The media objective is to increase awareness of highly visible law enforcement with both local and national media exposure.

The target audience is defined as anyone who drives impaired or is likely to drive impaired on Ohio's roadways. In 2015, media will be heavily directed toward a younger male audience. Once again, the primary media target will be 18 - 34 year old males; however, other demographic audiences might be targeted based on Ohio's current crash data and on data from the 2014 statewide telephone surveys when they become available. Media will also be directed toward Ohio's multicultural communities.

The following is a projected media strategy for the paid media plan during the 2015 alcohol crackdown.

The following parameters will be adhered to:

- The total budget will not exceed \$400,000.
- The advertising will provide broadcast coverage in the major Ohio markets to Cleveland, Cincinnati, Columbus and Dayton, as in 2014.
- Flight weeks will be 8/21/2015 9/7/2015.
- Creative units available will include a :30 television spot and :30 radio spots.
- The target audience will be men 18 34 years.
- PSA units (unpaid media) will be no less than 30 40 percent of the buy and will be scheduled within the flight as much as possible.
- Media will complement the national NHTSA media buy.

Media tactics will include a combination of television, radio and print media that will be used to maximize the amount of resources for the sustained alcohol paid media plan. Bonus inventory will be required by each station. Regional radio will be negotiated in counties receiving less significant impact from the larger cities. Additional cost-efficiency and greater message reach are available in many of the smaller regions by employing spot radio as a part of this plan.

The final comprehensive paid media plan will be submitted to NHTSA for review and approval prior to implementation.

The sample media buy plan which is provided as an example of what will be purchased in 2015 can be found in Appendix K. The plan will be adjusted, based upon feedback from

NHTSA's media buyer, Ohio's current crash data and information received from the 2014 telephone survey analysis.

Budget:

 Funding Level
 \$400,000
 Funding Source
 410 PM
 Local Benefit
 \$0

Project Number: M6OT-2015-00-00-00

Project Title: Drive Sober or Get Pulled Over Mobilization

Description:

The Countermeasures That Work: A Highway Safety Countermeasure Guide for State Highway Safety Offices Seventh Edition, 2013 states that Short-Term, High-Visibility Impaired Driving Law Enforcement has demonstrated to be effective. Ohio will continue to implement and expand the national impaired driving mobilization efforts in FFY 2015. Following the national model, campaign components will include earned media (education and outreach), paid media, high visibility law enforcement and evaluation.

OTSO will work to increase the level of law enforcement participation, partner reporting levels and expand its partnership network. More than 570 agencies are expected to participate in the 2015 enforcement mobilization.

With approximately 671 law enforcement agencies in the state, OTSO is unable to fund high visibility enforcement overtime for all agencies to support the mobilizations. Offering equipment rewards has been proven to be an effective incentive to participate and generates a large amount of earned media during the national mobilization. Traffic safety related equipment will continue to be awarded to agencies who participate in the 2014 national mobilizations. Awards will be based on the level of involvement, including high visibility enforcement, media outreach and timely reporting. The DSOGPO evaluation strategy is detailed under evaluation strategies. The following funding level is for law enforcement incentives only; it does not include the paid media described in the previous section or the evaluation strategies.

Budget:

Funding Level\$100,000Funding Source405dLocal Benefit\$0

Project Number: K8PM-2015-00-00-00

Project Title: Holiday Drive Sober or Get Pulled Over Alcohol Crackdown Paid Media

Description:

The Countermeasures That Work: A Highway Safety Countermeasure Guide for State Highway Safety Offices Seventh Edition, 2013, states there are four basic strategies to reduce impaired driving: deterrence, prevention, communications and outreach, and alcohol treatment. Mass Media Campaigns are specifically mentioned as an effective countermeasure. Paid media is a big component of Ohio's communication and outreach

strategies to inform the public of the dangers of impaired driving. The goal of the paid media plan for the December/January crackdown is to decrease the number of impaired drivers and alcohol related fatalities. The media objective is to increase awareness of highly visible law enforcement with both local and national media exposure.



The target audience is defined as anyone who drives impaired or is likely to drive impaired on Ohio's roadways. In 2015, media will be heavily directed toward a younger male audience. Once again, the primary media target will be 18 - 34 year old males; however, other demographic audiences might be targeted based on Ohio's current crash data and on data from the 2014 statewide telephone surveys when they become

available. Media will also be directed toward Ohio's multicultural communities.

The following is a projected media strategy for the paid media plan during the December/January crackdown.

The following parameters will be adhered to:

- The total budget will not exceed \$150,000.
- The advertising will provide broadcast coverage in the major Ohio markets to Cleveland, Cincinnati, Columbus and Dayton.
- Flight weeks are TBD.
- Creative units available will include a :30 television spot and :30 radio spots.
- The target audience will be men 18 34 years.
- PSA units (unpaid media) will be no less than 30 40 percent of the buy and will be scheduled within the flight as much as possible.
- Media will complement the national NHTSA media buy.

Media tactics will include a combination of television, radio and print media that will be used to maximize the amount of resources for the sustained alcohol paid media plan. Bonus inventory will be required by each station. Regional radio will be negotiated in counties receiving less significant impact from the larger cities. Additional cost efficiency and greater message reach are available in many of the smaller regions by employing spot radio as part of this plan.

The final comprehensive paid media plan will be submitted to NHTSA for review and approval prior to implementation. The sample media buy plan which is provided as an example of what will be purchased in 2015 can be found in Attachment K. The plan will be adjusted, based upon feedback from NHTSA's media buyer, Ohio's current crash data and information received from the 2014 telephone survey analysis.

Budget:

Funding Level \$150,000

Funding Source 410 PM

Local Benefit

45

\$0

Project Number: K8PM-2015-00-00-00

Project Title: Sustained Impaired Driving Paid Media Plan

Description:

The Countermeasures That Work: A Highway Safety Countermeasure Guide for State Highway Safety Offices Seventh Edition, 2013, states there are four basic strategies to reduce impaired driving: deterrence, prevention, communications and outreach, and alcohol treatment. Mass Media Campaigns are specifically mentioned as an effective countermeasure. Paid media is a big component of Ohio's communication and outreach strategies to inform the public of the dangers of impaired driving. In FFY 2015, Ohio will continue to model the national communications media plan to bridge the media gaps around

the national alcohol crackdowns with an appropriate mix of media, enforcement and social-norming initiatives to extend highway safety messages.

The goal will be to sustain alcohol messaging throughout the year with the highest concentration of paid media conducted during the Drive Sober or Get Pulled Over Crackdown and the December/January crackdown. Between these times, using other recognized brands like *Fans Don't Let Fans Drive*



Drunk. and *Buzzed Driving is Drunk Driving*. provides an opportunity to extend the core safety messages. Embracing social-norming messages allows us to look for marketing alliances with businesses and organizations already branded and important to our target audiences.

An emphasis is being placed on working with media partners who not only reach our target audience, but also embrace traffic safety messages and are willing to go above and beyond the traditional media buy to provide additional bonus spots, public service announcements with high profile talent, on the ground events and integrating traffic safety messaging into social media and enforcement campaigns, live reads during major events and other innovative and unique options that will help reach specific segments of our targeted audience.

Media tactics will include a combination of television, radio and print media that will be used to maximize the amount of resources for the sustained alcohol paid media plan.

- The networks and major cable systems will be selected in each of the major statewide markets. Presently the Ohio markets have a 70 75 percent cable penetration.
- Radio buys will be planned with Morning Drive, Afternoon Drive, Evenings and Weekends. Primary formats planned are Sports, Rock, Alternative, Urban Contemporary and Country, as appropriate for each demographic.
- Sports sponsorships with college and professional teams in Ohio will be used to promote responsible drinking throughout the season.
- Bonus inventory will be negotiated with each media outlet as available and will be a requirement to participate.
- Outdoor advertising will be limited and used only when it reaches the segment of the desired target audience.

The sustained alcohol paid media plan will complement the 2015 NHTSA National Communications Plan and the 2015 NHTSA Marketing Calendar which prioritizes NHTSA special events and messaging opportunities throughout the year. The final comprehensive paid media plan will be submitted to NHTSA for review and approval prior to implementation.

Budget:

Funding Level \$600,000 **Funding Source** 410 PM

Local Benefit

\$0

Project Number: 164AL-2015-00-00-00

Project Title: OVI Task Force Program

Description:

The Countermeasures That Work: A Highway Safety Countermeasure Guide for State Highway Safety Offices Seventh Edition, 2013, states there are four basic strategies to reduce impaired driving: deterrence, prevention, communications and outreach, and alcohol treatment. High Visibility Sobriety checkpoints and High Visibility Saturation Patrols are both specifically mentioned as effective Enforcement Deterrence strategies. Ohio's OVI Task Force program is a countywide initiative to conduct high visibility enforcement, public awareness and education focusing on impaired driving. In order to reach our goal of reducing fatalities in crashes involving a driver or motorcycle operator with a blood alcohol concentration of .08 g/dL or higher, Ohio is concentrating its OVI Task Force program in the counties that experience the highest number of alcohol-related crashes. The counties that have a yearly average of at least six alcohol related fatal crashes were eligible to apply. Almost 45 percent of all the alcohol related fatal crashes in 2011, 2012 and 2013 (470 of 1,045) occurred in the 12 counties eligible to apply for funding.

Butler County	Mahoning County
Clark County	Medina County
Cuyahoga County	Montgomery County
Franklin County	Stark County
Hamilton County	Summit County
Lucas County	Trumbull County

These 12 counties represent 44.98 percent of the alcohol related fatal crashes and 54.38 percent of Ohio's population. Each Countywide OVI Task Force is required to conduct a minimum of 16 checkpoints* (2 during the Drive Sober or Get Pulled Over Crackdown), 3 press events (1 during Drive Sober or Get Pulled Over). Saturation patrols are conducted in conjunction with the checkpoints. OVI Task Forces conduct meetings with participating agencies to coordinate activities within the task force. All OVI Task Force sub-grantees are required to attend District meetings. Items discussed at the District meetings include: Recaps of previous blitzes/national campaigns, upcoming blitzes/national campaigns, current crash trends, enforcement activities, educational activities and other timely traffic related information specific to the district. Sub-grantees coordinate activities and plan locations based on local data and data shared at these meeting to ensure all activities are highly visible and are based on problem identification.

*Clark and Medina County did not meet the eligibility requirements for a task force. Both counties are being funded through an exit strategy. Medina County is funded at 75 percent of the FFY2013 level (9 checkpoints) and Clark County is funded at 50 percent of FFY 2012 level (6 checkpoints).

Budget:

Funding Level \$2,500,000 Funding Source 164 AL Local Be

Local Benefit \$2,500,000

Project Number: M6OT-2015-00-00

Project Title: Metro Checkpoint Grant

Description:

The Countermeasures That Work: A Highway Safety Countermeasure Guide for State Highway Safety Offices Seventh Edition, 2013, states there are four basic strategies to reduce impaired driving: deterrence, prevention, communications and outreach, and alcohol treatment. High Visibility Sobriety checkpoints and High Visibility Saturation Patrols are both specifically mentioned as effective Enforcement Deterrence strategies. There were 156 alcohol related fatal crashes and 2,356 alcohol related injury crashes in Franklin County between 2008 and 2012. Of these, 109 fatal (69.87 percent) and 1,586 injury (67.32 percent) crashes occurred inside Columbus city limits. Until late FFY 2010, checkpoints were not conducted inside the city limits. In FFY 2015 Columbus Police Department is planning 16 checkpoints. The police department has equipped a BAC Truck with city funds to have out during peak OVI times. This will allow the road officers to spend more time on the road stopping OVI offenders.

Budget:

Funding Level \$225,000 Funding Source 405d Local Benefit \$225,000

Project Number: M6OT-2015-00-00-00

Project Title: Impaired Driving Enforcement Program (IDEP)

Description:

The Countermeasures That Work: A Highway Safety Countermeasure Guide for State Highway Safety Offices Seventh Edition, 2013 lists High Visibility Enforcement as a countermeasure that produces different results. High Visibility is designed to convince the public that there are consequences to traffic violations. Grants are awarded to law enforcement agencies whose jurisdictions experienced an average of 2.0 or more fatal crashes over the three-year period of 2011, 2012 and 2013. Each agency must conduct impaired driving enforcement activity to impact their fatal crashes. Highly visible enforcement activities are conducted at strategic times throughout the year consistent with the NHTSA Communications Calendar. In addition to the required Blitzes and National Campaign listed below, overtime enforcement based on local fatal/serious injury crash problem identification is eligible for funding. All IDEP sub-grantees are required to also submit for the Selective Traffic Enforcement Program (STEP) grant to conduct all other traffic related overtime activities (i.e. speed, seat belts, aggressive, etc.). All IDEP sub-grantees are required to attend District meetings. Items discussed at the District meetings include: Re-caps of Ohio FFY2015 Highway Safety Plan 48

previous blitzes/national campaigns, upcoming blitzes/national campaigns, current crash trends, enforcement activities, educational activities and other timely traffic related information specific to the district. Sub-grantees coordinate activities and plan locations based on local data and data shared at these meeting to ensure all activities are highly visible and are based on problem identification.

Dates	Blitz/National Campaign
October 24 – October 31, 2014	Halloween
November 21 – November 30, 2014	Thanksgiving
December 12, 2014 – January 2, 2015	Christmas/New Years
February 1 – February 2, 2015	Super Bowl
March 14 – March 18, 2015	St. Patrick's Day
April – May 2015	Prom
July 3 – July 5, 2015	4 th of July
August 21 – September 7, 2015	Drive Sober or Get Pulled Over
October 2014 and/or September 2015	Homecoming

Awarded agencies

Agency	County	Population	Agency	County	Population
Allen County Sheriff's Office	Allen	105.298	Logan Co. Sheriff's Office	Logan	45,481
Lima Police Department	Allen		Lorain Co. Sheriff's Office	Lorain	302,827
Ashland Co. Sheriff's Office	Ashland	50.043	Elyria Police Dept.	Lorain	
Ashtabula Co. Sheriff's Office	Ashtabula	99,811	North Ridgeville Police Dept.	Lorain	
Athens Co. Sheriff's Office	Athens	64,681	Lucas Co. Sheriff's Office	Lucas	436,393
Auglaize Co. Sheriff's Office	Auglaize	45,920	Toledo Co. Sheriff's Office	Lucas	
Belmont Co. Sheriff's Office	Belmont	69,571	Mahoning Co. Sheriff's Office	Mahoning	233,869
Brown Co. Sheriff's Office	Brown	44,264	Boardman Police Dept.	Mahoning	
Butler Co. Sheriff's Office	Butler	371,272	Youngstown Police Dept.	Mahoning	
Hamilton Police Dept.	Butler		Marion Co. Sheriff's Office	Marion	65,905
Middletown Police Dept.	Butler		Medina Co. Sheriff's Office	Medina	174,915
Carroll Co. Sheriff's Office	Carroll	28,275	Mercer Co. Sheriff's Office	Mercer	40,784
Clark Co. Sheriff's Office	Clark	136,167	Miami Co. Sheriff's Office	Miami	103,439
Springfield Police Dept.	Clark		Monroe Co. Sheriff's Office	Monroe	14,585
Clermont Co. Sheriff's Office	Clermont	200,218	Montgomery Co. Sheriff's Office	Montgomery	535,846
Miami Twp. Police Dept.	Clermont		Clay Twp. Police Dept.	Montgomery	
Union Twp. Police Dept.	Clermont		Dayton Police Dept.	Montgomery	
Coshocton Co. Sheriff's Office	Coshocton	36,760	Moraine Police Division	Montgomery	
Crawford Co. Sheriff's Office	Crawford	42,808	Trotwood Police Dept.	Montgomery	
Cuyahoga Co. Sheriff's Office	Cuyahoga	1,263,154	Morrow Co. Sheriff's Office	Morrow	35,033
Cleveland Police Dept.	Cuyahoga		Muskingum Co. Sheriff's Office	Muskingum	85,231
Euclid Police Dept.	Cuyahoga		Ottawa Co. Sheriff's Office	Ottawa	41,153
Garfield Heights Police Dept.	Cuyahoga		Paulding Co. Sheriff's Office	Paulding	19,254
Delaware Co. Sheriff's Office	Delaware	184,979	Pickaway Co. Sheriff's Office	Pickaway	56,304
Erie Co. Sheriff's Office	Erie	76,048	Pike Co. Sheriff's Office	Pike	28,367
Perkins Twp. Police Dept.	Erie		Portage	Portage	163,862
Fayette Co. Sheriff's Office	Fayette	28,800	Putnam Co. Sheriff's Office	Putnam	34,088
Franklin Co. Sheriff's Office	Franklin	1,212,263	Richland Co. Sheriff's Office	Richland	121,773
Columbus Police Dept.	Franklin		Sandusky Co. Sheriff's Office	Sandusky	60,098
Fulton Co. Sheriff's Office	Fulton	42,488	Scioto Co. Sheriff's Office	Scioto	78,153
Geauga Co. Sheriff's Office	Geauga	93,972	Seneca Co. Sheriff's Office	Seneca	55,914
Greene Co. Sheriff's Office	Greene	163,204	Stark Co. Sheriff's Office	Stark	375,432
Beavercreek Police Dept.	Greene		Canton Police Dept.	Stark	
Guernsey Co. Sheriff's Office	Guernsey	39,636	Jackson Twp. Police Dept.	Stark	
Hamilton Co. Sheriff's Office	Hamilton	804,520	Summit Co. Sheriff's Office	Summit	541,824
Cincinnati Police Dept.	Hamilton		Akron Police Dept.	Summit	

Colerain Twp. Police Dept.	Hamilton		Trumbull Co. Sheriff's Office	Trumbull	206,442
Sharonville Police Dept.	Hamilton		Howland Twp. Police Dept.	Trumbull	
Hancock Co. Sheriff's Office	Hancock	75,773	Warren Police Dept.	Trumbull	
Hardin Co. Sheriff's Office	Hardin	31,641	Tuscarawas Co. Sheriff's Office	Tuscarawas	92,672
Harrison Co. Sheriff's Office	Harrison	15,622	Vinton Co. Sheriff's Office	Vinton	13,276
Highland Co. Sheriff's Office	Highland	43,299	Warren Co. Sheriff's Office	Warren	219,169
Hocking Co. Sheriff's Office	Hocking	28,665	Clearcreek Twp. Police Dept.	Warren	
Holmes Co. Sheriff's Office	Holmes	43,593	Washington Co. Sheriff's Office	Washington	61,310
Jefferson Co. Sheriff's Office	Jefferson	67,964	Wayne Co. Sheriff's Office	Wayne	115,071
Knox Co. Sheriff's Office	Knox	60,810	Williams Co. Sheriff's Office	Williams	37,500
Lake Co. Sheriff's Office	Lake	229,857	Wood Co. Sheriff's Office	Wood	129,264
Willoughby Police Dept.	Lake		Lake Twp. Police Dept.	Wood	
Licking Co. Sheriff's Office	Licking	168,375	Wyandot Co. Sheriff's Office	Wyandot	22,447
Newark Police Dept.	Licking				

Local police departments are listed underneath the county they are located in. The population is left blank because the county population includes the local jurisdiction.

IDEP Grants have tentatively been approved in 66 of Ohio's 88 counties and represent 86.05 percent of the fatal crashes in 2011, 2012 and 2013 (2,479 of 2,881) and 90.92 percent of Ohio's population.

Budget:

Funding Level\$2,700,000Funding Source405dLocal Benefit\$2,700,000

Project Numbers:	K8-2015-00-00-00
	M6OT-2015-00-00-00

Project Title: District Impaired Driving Model

Description:

Ohio's 2008 – 2012 average number of alcohol-related (any impairment level) fatal crashes is 386. This is only one less than the previous five year (2007 – 2011) average. It is important that we continue to aggressively attack the problem of impaired driving with countermeasures that have been proven to be effective. Based on evidence based research using a problem identification approach, Ohio has implemented several successful countermeasures. One of the countermeasures that have been successful in Ohio is the Countywide OVI Task Force Model. This approach combines high visibility enforcement via checkpoints and saturations patrols that include law enforcement within a county. This approach also includes strong education/media and evaluation components. The District Impaired Driving Model is an expansion of the Countywide OVI Task force concept to include all OSP Districts using the same methods to achieve the goal of reducing alcohol-related fatalities within the district. The model will include:

Checkpoints/Saturations Patrols – mini-grants will be offered based on problem identification within each OSP District to local departments (police) to ensure a district wide effort in reducing alcohol-related fatalities.

Equipment – small mobile command units will be purchased and strategically placed throughout each District. These vehicles provide a dual purpose. They allow for multiple checkpoints within a District and serve as a deterrent containing the "Drive Sober of Get

Pulled Over" message prominently displayed on the vehicle. The vehicles would also be mobilized strategically as a visual reminder and deterrent at specific events and locations.

Training – Checkpoint, SFST and ARIDE training will be conducted within the District for all agencies. This will create a consistent and uniform model throughout the state and provide each District with the opportunity to increase local agency support.

See Drive Sober or Get Pulled Over Earned Media; Impaired Driving Materials; Drive Sober or Get Pulled Over Crackdown Paid Media; Sustained Paid Media and University Evaluation for the communication/outreach, media and evaluation components that will be used with this project.

Budget:

Funding Level	\$1,000,000	Funding Source	410	Local Benefit	\$ 700,000
	\$2,500,000		405d		\$ 700,000

Project Number: M6OT-2015-00-00

Project Title: Statewide Impaired Driving Enforcement

Description:

The Countermeasures That Work: A Highway Safety Countermeasure Guide for State Highway Safety Offices Seventh Edition, 2013, states there are four basic strategies to reduce impaired driving: deterrence, prevention, communications and outreach, and alcohol treatment. High Visibility Sobriety checkpoints and High Visibility Saturation Patrols are both specifically mentioned as effective Enforcement Deterrence strategies. There were 1,932 alcohol related fatal crashes and 27,715 alcohol related injury crashes in Ohio between 2008 and 2012. In FFY 2015, the Ohio State Highway Patrol (OSHP) will continue with their Impaired Driving Enforcement grant. They will conduct 100 checkpoints and saturation patrols. There are eight OSHP districts in the state. Each district will conduct 11-14 low man-power checkpoints with coordinating saturation patrols. At least eight of checkpoints will be conducted during Drive Sober or Get Pulled Over. OSHP will conduct Basic, Regional and Judicial Standardized Field Sobriety Testing to train law enforcement officers throughout the state.

Budget:

Funding Level\$1,100,000Funding Source405dLocal Benefit\$0

Project Number: M6OT-2015-00-00-00

Project Title: Officer Training (Impaired)

Description:

The Countermeasures That Work: A Highway Safety Countermeasure Guide for State Highway Safety Offices Seventh Edition, 2013, lists enforcement as an effective strategy for impaired driving. The Attorney General's Office/Ohio Peace Officer Training Academy (OPOTA) will offer Basic Standardized Field Sobriety Testing (SFST) and Roadside Impaired Driving Enforcement (ARIDE) courses. Training Ohio's officers will allow them to conduct effective enforcement programs to remove impaired drivers from Ohio's roads before fatal crashes occur.

Budget:

Funding Level	\$66.000	Funding Source	405d	Local Benefit	\$66,000
	,				

Project Number: M6OT-2015-00-00-00

Project Title: Trace Back Program

Description:

The Countermeasures That Work: A Highway Safety Countermeasure Guide for State Highway Safety Offices Seventh Edition, 2013, states there are four basic strategies to reduce impaired driving: deterrence, prevention, communications and outreach, and alcohol treatment. Responsible Beverage Service is mentioned as a prevention strategy that shows different effectiveness. The guide states that enforcement of alcohol service laws is key, but often lacking. The Ohio State Highway Patrol, Ohio Investigative Unit will continue to implement a statewide Trace Back program that was initiated in FFY 2013 where Agents will be called out to alcohol-involved fatal and serious injury crashes to interview suspect/witnesses to "trace back" where the alcohol was consumed prior to crash. Agents will open a case to determine if alcohol was served or consumed in violation of the law in an effort to hold establishments accountable for over serving and/or selling to minors. Grant funding will pay for trace back investigations that are completed in an overtime status.

Budget:

Project Number: M6OT-2015-00-00-00

Project Title: Drug Recognition Expert (DRE) Program

Description:

The Countermeasures That Work: A Highway Safety Countermeasure Guide for State Highway Safety Offices Seventh Edition, 2013, states there are four basic strategies to reduce impaired driving: deterrence, prevention, communications and outreach, and alcohol treatment. Enforcement of Drugged Driving is mentioned as an enforcement strategy that is likely to be effective. Ohio currently has 94 certified DREs. Three DRE classes are planned in FFY 2015, meaning Ohio will have as many as 126 certified DREs. Twenty Advance Roadside Impairment Driving Enforcement (ARIDE) courses are planned to train 400 officers. Ohio currently has 13 DRE instructors. The OSHP is the statewide DRE Coordinator.

Budget:

Funding Level \$180,000	Funding Source	405d Local Benefit	\$0
-------------------------	----------------	--------------------	------------

Project Number: M6OT-2015-00-00

Project Title: Drug Recognition Expert (DRE) Conference

Description:

Ohio is hosting the national DRE Conference in FFY 2015. The conference will take place in Cincinnati, Ohio. Exact funding and details have not yet been determined. A revision will be made to the HSP to update once details are finalized.

Budget:

Funding Level\$100,000Funding Source405dLocal Benefit\$0

Project Number: M6OT-2015-00-00-00

Project Title: Mothers Against Drunk Driving

Description:

Mothers Against Drunk Driving (MADD) will train volunteers in advanced data collection, tracking/disseminating results to increase courtroom visibility and collect the data/results. Data will be compiled by the program coordinator to track strengths, weaknesses and inconsistencies. The program Coordinator will meet with judges, prosecutors and bailiffs to strengthen court relationships. OVI Court cases will be monitored in Franklin, Pickaway, Delaware, Hamilton, Butler, Warren, Montgomery, Cuyahoga, Lorain, Portage, Lucas and Noble Counties.

Budget:

Funding Level\$28,000Funding Source405dLocal Benefit\$0

Project Number: SF-2015-00-00-00

Project Title: State Funded Impaired Driving Enforcement

Description:

The Countermeasures That Work: A Highway Safety Countermeasure Guide for State Highway Safety Offices Seventh Edition, 2013 lists High Visibility Enforcement as a countermeasure that produces different results. The Ohio State Highway Patrol (OSHP) conducts speed, occupant restraint, alcohol-related and motorcycle enforcement activity statewide to impact fatal crashes. The state funds activity that occurs during regular working hours. The portion of these funds that are alcohol-related is used towards match and MOE for the 410 and 405d funds.

Budget:

Funding Level\$50,000,000Funding SourceStateLocal Benefit\$0

Impaired Driving: Program and Budget Summary

Project Number	Project Title	Funding Level	Funding Source
NF-2015-00-00-00	DSOGPO Earned Media Plan	\$ 0	N/A
		Ψ Ψ	
164AL-2015-00-00-00	OVI Task Force Program	\$2,500,000	164 AL
	Subtotal	\$2,500,000	164 AL
M6OT-2015-00-00-00	Impaired Driving Materials	\$ 150,000	405d
M6OT-2015-00-00-00	DSOGPO Mobilization	\$ 100,000	405d
M6OT-2015-00-00-00	Metro Checkpoint Grant	\$ 225,000	405d
M6OT-2015-00-00-00	Impaired Driving Enforcement Program	\$2,700,000	405d
M6OT-2015-00-00-00	District Impaired Driving Model	\$2,500,000	405d
M6OT-2015-00-00-00	Statewide Impaired Driving Enforcement	\$1,100,000	405d
	Officer Training	\$ 66,000	405d
M6OT-2015-00-00-00	Trace Back Program	\$ 80,000	405d
M6OT-2015-00-00-00	DRE Program	\$ 180,000	405d
M6OT-2015-00-00-00	DRE Conference	\$ 100,000	405d
M6OT-2015-00-00-00	Mothers Against Drunk Driving	\$ 28,000	405d
	Subtotal	\$7,229,000	405d
		440
K8-2015-00-00-00	District Impaired Driving Model	\$1,000,000	410
	Subtotal	\$1,000,000	410
K8PM-2015-00-00-00	DSOGPO Paid Media	\$ 400,000	410 PM
K8PM-2015-00-00-00	Holiday DSPGPO Paid Media	\$ 150,000	410 PM
K8PM-2015-00-00-00	Sustained Impaired Driving Paid Media	\$ 600,000	410 PM
	Subtotal	\$1,150,000	410 PM
	Total 410	\$2,150,000	410
SF-2015-00-00-00	State Funded Impaired Driving	\$50,000,000	State
Total Funding Impaire	ed Driving Program Area	\$61,8	579,000

Occupant Protection Program Area

Target:

- C-4) Reduce unrestrained passenger vehicle occupant fatalities (all seat positions) 2.97 percent from 404 (2008 2012 average) to 392 by 2015.
- B-1) Increase statewide seat belt compliance 0.59 percent from 84.5 (2013 baseline) to 85.0 by 2015.

Project Number: NF-2015-00-00-00

Project Title: Click It or Ticket (CIOT) Earned Media Plan

Description:

The Countermeasures That Work: A Highway Safety Countermeasure Guide for State Highway Safety Offices Seventh Edition, 2013 states that effective, high-visibility communications and outreach are an essential part of successful seat belt law high-visibility enforcement programs. Ohio's earned media plan will span the entire federal fiscal year with the heaviest emphasis during the national CIOT mobilization. Ohio uses many different networks to ensure earned media is achieved statewide (e.g. law enforcement, Safe Communities, Ohio Partnership for Traffic Safety (OPTS), etc.). OPTS is a statewide network of employers and safety advocates that Ohio uses to distribute messages and materials to reach the 21 - 40 year old age group. Messaging will be consistent with the National Communications Plan and will consist of the following components:

- Campaign toolkit developed for distribution to Ohio's law enforcement partners, Safe Communities programs, corporate partners and others that have a vested interest in traffic safety.
- The toolkit will include updated sample new releases, letter to the editors, fact sheets, newsletter articles and artwork.
- Broadcast e-mails to all safety partners directing them to the National Highway Traffic Safety Administration (NHTSA) web site as the mini-planners are released.
- Coordinated media kick off events by both the Ohio Department of Public Safety (ODPS) and Ohio's Safe Communities programs.
- Weekly traffic safety e-mail broadcast.
- ODPS will continue to partner with other state agencies to issue joint press releases and assist with media exposure.

Budget:

Funding Level \$0	Funding Source	N/C Local Benefit	\$0
-------------------	----------------	-------------------	-----

Project Number: OP-2015-00-00-00

Project Title: Seat Belt Materials

Description:

The Countermeasures That Work: A Highway Safety Countermeasure Guide for State Highway Safety Offices Seventh Edition, 2013 states that effective, high-visibility

communications and outreach are an essential part of successful seat belt law high-visibility enforcement programs. In FFY 2015, Ohio will continue to use the CIOT and What's Holding You Back? (WHYB) for sustained seat belt messaging throughout the year. The goal of the sustained effort is to increase statewide usage of seat belts. The objective is to elevate awareness of the seat belt message while coupled with heightened enforcement throughout the state of Ohio during periods other than the CIOT mobilization.

This money will be spent to provide law enforcement agencies and other partners (Safe Communities, traffic safety partners, etc.) around the state with materials (e.g., banners, signs, posters, etc.) to promote seat belt use.

Budget:

Funding Level \$150,000 Funding Source 402 OP Local Benefit \$150,000

Project Number: M2X-2015-00-00-00

Project Title: Click It or Ticket Paid Media

Description:

The Countermeasures That Work: A Highway Safety Countermeasure Guide for State Highway Safety Offices Seventh Edition, 2013 states that effective, high-visibility communications and outreach are an essential part of successful seat belt law high-visibility enforcement programs. Ohio will continue to implement and expand the national seat belt mobilization model in FFY 2015. Campaign components will include earned media (education and outreach), paid media, high visibility law enforcement and evaluation.



A higher frequency of messaging directed at low usage populations helps increase awareness and equates to a higher overall compliance rate for belt use. New media partnerships and earned media will help expand the campaign's message into the low usage populations. In FFY 2015, TV and radio spots will continue to be concentrated and aired on stations most likely to reach Ohio's targeted demographic. Media will also be directed toward Ohio's multicultural communities. Additionally, a limited

amount of targeted outdoor and print media will be used during this effort.

The target audience is defined as anyone who drives or rides in a motor vehicle within the State of Ohio. According to the ODPS's 2013 Observational Survey of Safety Belt Use, younger drivers/passengers (ages $15 \frac{1}{2} - 25$) and men are less likely to use seat belts. Throughout 2015, a heavy emphasis of paid media will be directed toward younger men with the primary media target being 18 - 34 year olds. A secondary emphasis will continue to be male urban audiences, rural and pick-up truck drivers. Gross Rating Points (GRPs) will not be calculated until the national placement has been completed.

The following is a projected media strategy for the paid media plan during the 2015 CIOT campaign.

The following parameters will be adhered to:

• The total budget will not exceed \$600,000.

- The advertising will provide broadcast coverage in the major Ohio markets to Cleveland, Cincinnati, Columbus and Dayton.
- Flight weeks are 5/11/2015 5/25/2015.
- Creative units available will include a :30 television spot and :30 radio spots.
- The target audience will be men 18 34 years.
- PSA units (unpaid media) will be no less than 30 40 percent of the buy and will be scheduled within the flight as much as possible.
- Media will complement the national NHTSA media buy.

Media tactics will include a combination of television, radio and print media that will be used to maximize the amount of resources for the sustained alcohol paid media plan. Bonus inventory will be required by each station. Regional radio will be negotiated in counties receiving less significant impact from the larger cities. Additional cost-efficiency and greater message reach are available in many of the smaller regions by also employing a statewide radio network in part for this effort.

The final comprehensive paid media plan will be submitted to NHTSA for review and approval prior to implementation. The sample media buy plan, which is provided as an example of what will be purchased in 2015, can be found in Attachment K. The plan will be adjusted based upon feedback from NHTSA's media buyer, Ohio's current crash data and information received from the 2014 telephone survey analysis.

Budget:

Funding Level\$600,000Funding Source405bLocal Benefit\$0

Project Number: PT-2015-00-00-00

Project Title: Click It or Ticket Mobilization

Description:

The Countermeasures That Work: A Highway Safety Countermeasure Guide for State Highway Safety Offices Seventh Edition, 2013 states that Short-Term, High-Visibility Belt Law Enforcement has demonstrated to be effective. Ohio will continue to implement and expand the national seat belt mobilization efforts in FFY 2015. Following the national model, campaign components will include earned media (education and outreach), paid media, high visibility law enforcement and evaluation.

OTSO will work to increase the level of law enforcement participation, partner reporting levels and expand its partnership network. More than 570 agencies are expected to participate in the 2015 enforcement mobilization. Click It or Ticket – Day or Night will continue to be emphasized during the mobilization.

With approximately 671 law enforcement agencies in the state, OTSO is unable to fund high visibility enforcement overtime for all agencies to support the mobilizations. Offering equipment rewards has been proven to be an effective incentive to participate and generates a large amount of earned media during the national mobilization. Traffic safety related equipment will continue to be awarded to agencies who participate in the 2014 national

mobilizations. Awards will be based on the level of involvement, including high visibility enforcement, media outreach and timely reporting. The CIOT evaluation strategy is detailed under evaluation strategies. The following funding level is for law enforcement incentives only; it does not include the paid media described in the previous section or the evaluation strategies.

Budget:

Funding Level\$300,000Funding Source402 PTLocal Benefit\$0

Project Number: M2X-2015-00-00-00

Project Title: Sustained Belt Paid Media Plan

Description:

The Countermeasures That Work: A Highway Safety Countermeasure Guide for State Highway Safety Offices Seventh Edition, 2013 states that effective, high-visibility communications and outreach are an essential part of successful seat belt law high-visibility enforcement programs. In FFY 2015, Ohio will continue to model the national communications media plan to bridge the media gaps around the national seat belt mobilization with an appropriate mix of media, enforcement and social-norming initiatives to extend highway safety messages.

The goal will be to sustain the message throughout the year and to hit the highest peak during the national mobilization when we are deploying what we know works best in changing behavior. Throughout the year, using other recognized brands like What's Holding You Back? provides an opportunity to extend the core safety messages. Embracing social-norming messages allows us to look for marketing alliances with businesses and organizations already branded and important to our target audiences. We have learned that many partners are not comfortable spending their resources to aggressively promote a strong enforcement message. A year-round mix of enforcement and social-norming messages helps to avoid these conflicts and provides us with more opportunities to keep our messages in front of the public and our target audiences.

An emphasis is being placed on working with media partners who not only reach our target audience, but also embrace traffic safety messages and are willing to go above and beyond the traditional media buy to provide additional bonus spots, public service announcements with high profile talents, on the ground event and integrating traffic safety messaging into social media and enforcement campaigns, live reads during major events and other innovative and unique options that will help reach specific segments of our targeted audience.

Media tactics will include a combination of radio, television, outdoor advertising, theater ads and print materials to maximize the amount of resources for the sustained belt paid media plan.

• The networks and major cable systems will be selected in each of the major statewide markets. Presently the Ohio markets have a 70 – 75 percent cable penetration.

- Radio buys will be planned with Morning Drive, Afternoon Drive, Evenings and Weekends. Primary formats planned are Sports, Rock, Alternative, Urban Contemporary and Country, as appropriate for each demographic.
- Sports sponsorships with college and professional teams in Ohio will be used to promote seat belt use throughout the season.
- Bonus inventory will be negotiated with each media outlet as available and will be a requirement to participate.
- Outdoor advertising will be limited and used only when it reaches the segment of the desired target audience.

High Risk Populations

Teens

Ohio is working to target rural teen seat belt usage. Huddle High Schools, Inc. distributes high school tickets for regular season events (sports, plays, etc.) for high schools throughout Ohio. Last year, OTSO cosponsored over 130 high schools (2 million ticket backs) in southeast Ohio, Columbus and Cleveland markets with a "Buckle-Up in Your Truck" seat belt message during the school year to direct target this audience.

Rural

Ohio is working to target rural seat belt usage. Through Huddle, high school sport tickets are printed with the "Buckle-Up in Your Truck" message in rural areas. Currently, 50 rural school bus shelter locations statewide are also printed with the same message. These bus shelters are located along rural routes. The message is placed on the outside of the shelter for passing traffic to see.

18 – 34 year old Male

This target audience has been identified throughout the state of Ohio as a low-usage population. Qualitative research information has generally identified the younger men (16 -24 years) within this demographic as the most "high risk" drivers and passengers. These men are also less likely to use seat belts if they travel in pic-up trucks, consume alcohol, or ride at night and/or are African American and Latino. Ohio works closely with both the state and national media buyer to target 18 - 34 year old male seat belt usage. Ohio runs seat belt messages during home games throughout the season with the following sports teams in Ohio to target this high risk population: Cincinnati Reds, Cleveland Indians, Columbus Clippers, Toledo Mudhens, and The Ohio State University. These partners generally include television, radio, interior and exterior signage. The broadcast coverage for the MLB (Major League Baseball) teams includes a broad network of stations in the region beyond just the metro market that in primarily serves.

The sustained belt paid media plan will complement the 2015 NHTSA National Communications Plan, the 2015 NHTSA Marketing Calendar which prioritizes NHTSA special events and messaging opportunities throughout the year. The final comprehensive media plan will be submitted to NHTSA for review and approval prior to implementation.

Budget:

Funding Level \$250,000	Funding Source	405b Local Benefit	\$0
-------------------------	----------------	--------------------	------------

Project Number: M2X-2015-00-00-00

Project Title: Occupant Protection Coordinator (OPC) Program

Description:

The Countermeasures That Work: A Highway Safety Countermeasure Guide for State Highway Safety Offices Seventh Edition, 2013 list Communications and Outreach Strategies for Booster Seat Use, Child Distribution Restraint Programs, and Inspection Stations as countermeasures producing different results. In FFY 2015, Ohio Department of Health (ODH) will continue to be the lead agency for the OPC program. ODH plans to contract with seven OPC Coordinators to provide occupant restraint programming to all 88 Ohio counties. The OPC responsibilities include coordinating a child safety seat distribution program for low-income families, conducting car seat check-up

events,

coordinating the NHTSA 32-hour Standardized CPS Technician Training course and associated refresher course, disseminating occupant protection education and training for youth, and the National Campaigns for CPS and booster seats. The OPC program will continue to emphasize Ohio's booster seat law. This program has been scaled back over the last several years to keep funding in line with problem identification. Ohio has a low number of unbelted fatalities up to age nine. Ohio law requires children to be in either a car seat or booster seat until the age of eight. In addition to checking car seat and/or booster seats, technicians use the opportunity to provide seat belt education and tips to the entire family (parents, caregivers and older siblings). ODH will now oversee a program to provide special needs child safety seat clinics; provide training on how to safely transport children with special needs, and provide special needs safety seats to low income families. The OPC Coordinator that oversees the special needs program will serve as a statewide resource.

Budget:

Funding Level\$428,000Funding Source405bLocal Benefit\$367,500

Project Number: M2X-2015-00-00

Project Title: Observational Seat Belt Survey

Description:

Miami University of Ohio (MU) will oversee the observational seat belt survey. In FFY 2015 MU's activities will include:

- Training observers, collecting and analyzing the statewide observational seat belt survey data to determine the annual usage rate for the state using NHTSA's new established methodology.
- Collecting and analyzing observational seat belt survey data to determine countywide usage rates.

Budget:

0

Project Number: SF-2015-00-00-00

Project Title: State Funded Seat Belt Enforcement

Description:

The Countermeasures That Work: A Highway Safety Countermeasure Guide for State Highway Safety Offices Seventh Edition, 2013 lists High Visibility Enforcement as a countermeasure that produces different results. The Ohio State Highway Patrol (OSHP) conducts speed, occupant restraint, alcohol-related and motorcycle enforcement activity statewide to impact fatal crashes. The state funds activity that occurs during regular working hours. The portion of these funds that are alcohol-related is used towards match and MOE for the 405b funds.

Budget:

	Funding Level	\$380,000	Funding Source	State Local Benefit	\$0
--	---------------	-----------	----------------	---------------------	-----

Occupant Protection: Program and Budget Summary

Project Number	Project Title	Funding Level	Funding Source
NF-2015-00-00-00	CIOT Earned Media	\$0	N/A
OP-2015-00-00-00	Seat Belt Materials	\$ 150,000	402 OP
	Subtotal	\$ 150,000	402 OP
PT-2015-00-00-00	CIOT Mobilization	\$ 300,000	402 PT
	Subtotal	\$ 300,000	402 PT
M2X-2015-00-00-00	CIOT Paid Media	\$ 600,000	405b
M2X-2015-00-00-00	Sustained Belt Paid Media	\$ 250,000	405b
M2X-2015-00-00-00	OP Coordinator Program	\$ 428,000	405b
M2X-2015-00-00-00	Observational Seat Belt Survey	\$ 240,000	405b
	Subtotal	\$ 1,518,000	405b
SF-2015-00-00-00	State Funded Seat Belt	\$ 380,000	405b
	Enforcement		
Total Funding Occup	pant Protection Program Area	\$1,9	68,000

Speed Program Area

Target:

- C-1) Reduce traffic fatalities 7.45 percent from 1,087 (2008 2012 average) to 1,006 by 2015.
- C-2) Reduce serious traffic injuries 6.74 percent from 9,901 (2008 2012 average) to 9,234 by 2015.
- C-3a) Reduce the fatalities/VMT rate 6.12 percent from 0.98 (2008 2012 average) to 0.92 by 2015.
- C-3b) Reduce the rural fatalities/VMT rate 5.79 percent from 1.90 (2008 2012 average) to 1.79 by 2015.
- C-3c) Reduce the urban fatalities/VMT rate 5.66 percent from .53 (2008 2012 average) to .50 by 2015.
- C-4) Reduce unrestrained passenger vehicle occupant fatalities (all seat positions) 2.97 percent from 404 (2008 2012 average) to 392 by 2015.
- C-5) Reduce impaired driving fatalities (.08 and above) 3.81 percent from 341 (2008 2012 average) to 328 by 2015.
- C-6) Reduce speed-related fatalities 3.59 percent from 306 (2008 2012 average) to 295 by 2015.
- C-7) Reduce motorcyclist fatalities 17.14 percent from 175 (2008 2012 average) to 145 by 2015.
- C-8) Reduce un-helmeted motorcyclist fatalities 10.85 percent from 129 (2008 2012 average) to 115 by 2015.
- C-9) Reduce drivers age 20 or younger involved in fatal crashes 16.17 percent from 167 (2008 2012 average) to 140 by 2015.
- C-10) Reduce pedestrian fatalities 4.04 percent from 99 (2008 2012 average) to 95 by 2015.**
- C-11) Reduce bicycle fatalities 6.25 percent from 16 (2008 2012 average) to 15 by 2015.**
- B-1) Increase statewide seat belt compliance 0.59 percent from 84.5 (2013 baseline) to 85.0 by 2015.

**The trends for speed, pedestrian, and bicycle were increases. A standard 1.25 percent per year from 2012 reduction was used for each of these goals to ensure the goal was a reduction by 2015.

Project Number: PT-2015-00-00-00

Project Title: Selective Traffic Enforcement Program

Description:

The Countermeasures That Work: A Highway Safety Countermeasure Guide for State Highway Safety Offices Seventh Edition, 2013 lists High Visibility Enforcement as a countermeasure that produces different results. High Visibility is designed to convince the public that there are consequences to traffic violations. Grants are awarded to law enforcement agencies whose jurisdictions experienced an average of 2.0 or more fatal crashes over the three-year period of 2011, 2012 and 2013. Each agency must conduct enforcement activity (i.e., speed, seat belt, aggressive, etc.) to impact their fatal crashes. *FFY2015 Highway Safety Plan* Highly visible enforcement activities are conducted at strategic times throughout the year consistent with the NHTSA Communications Calendar. In addition to the required Blitzes and National Campaign listed below, overtime enforcement based on local fatal/serious injury crash problem identification is eligible for funding. All STEP sub-grantees are required to also submit for the Impaired Driving Enforcement (IDEP) grant to conduct impaired driving related overtime activities. All STEP sub-grantees are required to attend District meetings. Items discussed at the District meetings include: Re-caps of previous blitzes/national campaigns, upcoming blitzes/national campaigns, current crash trends, enforcement activities, educational activities and other timely traffic related information specific to the district. Sub-grantees coordinate activities and plan locations based on local data and data shared at these meeting to ensure all activities are highly visible and are based on problem identification.

Dates	Blitz/National Campaign
November 21 – November 30, 2014	Thanksgiving
April – May 2015	Prom
May 18 – May 31, 2015	Click It or Ticket
October 2014 and/or September 2015	Homecoming

Awarded agencies

Agency	County	Population	Agency	County	Population
Allen County Sheriff's Office	Allen	105.298	Logan Co. Sheriff's Office	Logan	45,481
Lima Police Department	Allen		Lorain Co. Sheriff's Office	Lorain	302,827
Ashland Co. Sheriff's Office	Ashland	50.043	Elyria Police Dept.	Lorain	
Ashtabula Co. Sheriff's Office	Ashtabula	99,811	North Ridgeville Police Dept.	Lorain	
Athens Co. Sheriff's Office	Athens	64,681	Lucas Co. Sheriff's Office	Lucas	436,393
Auglaize Co. Sheriff's Office	Auglaize	45,920	Toledo Co. Sheriff's Office	Lucas	
Belmont Co. Sheriff's Office	Belmont	69,571	Mahoning Co. Sheriff's Office	Mahoning	233,869
Brown Co. Sheriff's Office	Brown	44,264	Boardman Police Dept.	Mahoning	
Butler Co. Sheriff's Office	Butler	371,272	Youngstown Police Dept.	Mahoning	
Hamilton Police Dept.	Butler		Marion Co. Sheriff's Office	Marion	65,905
Middletown Police Dept.	Butler		Medina Co. Sheriff's Office	Medina	174,915
Carroll Co. Sheriff's Office	Carroll	28,275	Mercer Co. Sheriff's Office	Mercer	40,784
Clark Co. Sheriff's Office	Clark	136,167	Miami Co. Sheriff's Office	Miami	103,439
Springfield Police Dept.	Clark		Monroe Co. Sheriff's Office	Monroe	14,585
Clermont Co. Sheriff's Office	Clermont	200,218	Montgomery Co. Sheriff's Office	Montgomery	535,846
Miami Twp. Police Dept.	Clermont		Clay Twp. Police Dept.	Montgomery	
Union Twp. Police Dept.	Clermont		Dayton Police Dept.	Montgomery	
Coshocton Co. Sheriff's Office	Coshocton	36,760	Moraine Police Division	Montgomery	
Crawford Co. Sheriff's Office	Crawford	42,808	Trotwood Police Dept.	Montgomery	
Cuyahoga Co. Sheriff's Office	Cuyahoga	1,263,154	Morrow Co. Sheriff's Office	Morrow	35,033
Cleveland Police Dept.	Cuyahoga		Muskingum Co. Sheriff's Office	Muskingum	85,231
Euclid Police Dept.	Cuyahoga		Ottawa Co. Sheriff's Office	Ottawa	41,153
Garfield Heights Police Dept.	Cuyahoga		Paulding Co. Sheriff's Office	Paulding	19,254
Delaware Co. Sheriff's Office	Delaware	184,979	Pickaway Co. Sheriff's Office	Pickaway	56,304
Erie Co. Sheriff's Office	Erie	76,048	Pike Co. Sheriff's Office	Pike	28,367
Perkins Twp. Police Dept.	Erie		Portage	Portage	163,862
Fayette Co. Sheriff's Office	Fayette	28,800	Putnam Co. Sheriff's Office	Putnam	34,088
Franklin Co. Sheriff's Office	Franklin	1,212,263	Richland Co. Sheriff's Office	Richland	121,773
Columbus Police Dept.	Franklin		Sandusky Co. Sheriff's Office	Sandusky	60,098
Fulton Co. Sheriff's Office	Fulton	42,488	Scioto Co. Sheriff's Office	Scioto	78,153
Geauga Co. Sheriff's Office	Geauga	93,972	Seneca Co. Sheriff's Office	Seneca	55,914
Greene Co. Sheriff's Office	Greene	163,204	Stark Co. Sheriff's Office	Stark	375,432

Beavercreek Police Dept.	Greene		Canton Police Dept.	Stark	
Guernsey Co. Sheriff's Office	Guernsey	39,636	Jackson Twp. Police Dept.	Stark	
Hamilton Co. Sheriff's Office	Hamilton	804,520	Summit Co. Sheriff's Office	Summit	541,824
Cincinnati Police Dept.	Hamilton		Akron Police Dept.	Summit	
Colerain Twp. Police Dept.	Hamilton		Trumbull Co. Sheriff's Office	Trumbull	206,442
Sharonville Police Dept.	Hamilton		Howland Twp. Police Dept.	Trumbull	
Hancock Co. Sheriff's Office	Hancock	75,773	Warren Police Dept.	Trumbull	
Hardin Co. Sheriff's Office	Hardin	31,641	Tuscarawas Co. Sheriff's Office	Tuscarawas	92,672
Harrison Co. Sheriff's Office	Harrison	15,622	Vinton Co. Sheriff's Office	Vinton	13,276
Highland Co. Sheriff's Office	Highland	43,299	Warren Co. Sheriff's Office	Warren	219,169
Hocking Co. Sheriff's Office	Hocking	28,665	Clearcreek Twp. Police Dept.	Warren	
Holmes Co. Sheriff's Office	Holmes	43,593	Washington Co. Sheriff's Office	Washington	61,310
Jefferson Co. Sheriff's Office	Jefferson	67,964	Wayne Co. Sheriff's Office	Wayne	115,071
Knox Co. Sheriff's Office	Knox	60,810	Williams Co. Sheriff's Office	Williams	37,500
Lake Co. Sheriff's Office	Lake	229,857	Wood Co. Sheriff's Office	Wood	129,264
Willoughby Police Dept.	Lake		Lake Twp. Police Dept.	Wood	
Licking Co. Sheriff's Office	Licking	168,375	Wyandot Co. Sheriff's Office	Wyandot	22,447
Newark Police Dept.	Licking				

Local police departments are listed underneath the county they are located in. The population is left blank because the county population includes the local jurisdiction.

IDEP Grants have tentatively been approved in 66 of Ohio's 88 counties and represent 86.05 percent of the fatal crashes in 2011, 2012 and 2013 (2,479 of 2,881) and 90.92 percent of Ohio's population.

Budget:

Funding Level\$1,800,000Funding Source402 PTLocal Benefit\$1,800,000

Project Number: PT-2015-00-00-00

Project Title: Statewide STEP and Training

Description:

The Countermeasures That Work: A Highway Safety Countermeasure Guide for State Highway Safety Offices Seventh Edition, 2013 lists High Visibility Enforcement as a



countermeasure that produces different results. The Ohio State Highway Patrol (OSHP) conducts speed, occupant restraint, alcohol-related and motorcycle enforcement activity statewide to impact fatal crashes. Highly visible enforcement activities are conducted at strategic times consistent with the NHTSA Communications calendar. OSHP will conduct Basic Crash Investigation, Intermediate Crash Investigation, Technical Crash Investigation, Electronic Speed Measuring Device (ESMD), ESMD

402 PT

Instructor, ESMD Judicial Seminar; to train law enforcement officers throughout the state.

Budget:

Funding Level \$600,000

Funding Source

Local Benefit

\$0

Project Number: PT-2015-00-00-00

Project Title: Officer Training

Description:

The Countermeasures That Work: A Highway Safety Countermeasure Guide for State Highway Safety Offices Seventh Edition, 2013, lists enforcement as an effective strategy for seat belts, speeding, distracted driving, young drivers, and pedestrians. The Attorney General's Office/Ohio Peace Officer Training Academy (OPOTA) will offer Crash Investigation Techniques for the Patrol Officer, Traffic Collision Investigation Level 1, Advanced Collision Investigation Level II, Vehicle Dynamics, Electronic Speed Measuring Device (ESMD), ESMD Re-certification, and ESMD Instructor. Training Ohio's officers will allow them to conduct effective enforcement programs to remove speeding and drivers displaying other unsafe driving behaviors from Ohio's roads before fatal crashes occur.

Budget:

Funding Level \$54,000 Funding Source 402 PT Local Benefit \$54,000

Project Number: SF-2015-00-00-00

Project Title: Construction Zone Safety Project

Description:

The Countermeasures That Work: A Highway Safety Countermeasure Guide for State

Highway Safety Offices Seventh Edition, 2013 lists High Visibility Enforcement as a countermeasure that produces different results. ODOT and ODPS have formalized a partnership to reduce crashes in Ohio's construction zones. The purpose of this program is to have an enforcement presence and education campaign in identified interstate



highway construction zones. Grants are awarded to sub-grantees (local police departments, county sheriff's offices and / or the Ohio State Highway Patrol) to conduct traffic enforcement in an effort to reduce construction zone crashes. This activity will continue in FFY 2015. Between 2008 and 2012, there have been 71 fatal crashes and 6,301 injury crashes in construction zones.

Budget:

Funding Level\$400,000Funding SourceODOTLocal Benefit\$240,000

Project Number: SF-2015-00-00-00

Project Title: State Funded High Visibility Enforcement

Description:

The Countermeasures That Work: A Highway Safety Countermeasure Guide for State Highway Safety Offices Seventh Edition, 2013 lists High Visibility Enforcement as a countermeasure that produces different results. The Ohio State Highway Patrol (OSHP) conducts speed, occupant restraint, alcohol-related and motorcycle enforcement activity statewide to impact fatal crashes. The state funds activity that occurs during regular working hours.

Budget:

Speed: Program and Budget Summary

Project Number	Project Title	Funding Level	Funding Source		
PT-2015-00-00-00	Selective Traffic Enforcement Program	\$1,800,000	402 PT		
PT-2015-00-00-00	Statewide STEP	\$ 600,000	402 PT		
PT-2015-00-00-00	Officer Training	\$ 54,000	402 PT		
	Subtotal	\$2,454,000	402 PT		
SF-2015-00-00-00	Construction Zone Project	\$ 400,000	ODOT		
	Subtotal	\$ 400,000	ODOT		
SF-2015-00-00-00	State Funded High Visibility Enforcement	\$159,620,000	State		
	Subtotal	\$159,620,000	State		
Total Funding Speed Program Area		\$162,474,000			

Motorcycle Safety Program Area

Target:

- C-7) Reduce motorcyclist fatalities 17.14 percent from 175 (2008 2012 average) to 145 by 2015.
- C-8) Reduce un-helmeted motorcyclist fatalities 10.85 percent from 129 (2008 2012 average) to 115 by 2015.

Project Number: NF-2015-00-00-00

Project Title: Motorcycle Safety Earned Media Plan

Description:

The Countermeasures That Work: A Highway Safety Countermeasure Guide for State Highway Safety Offices Seventh Edition, 2013 lists Communications and Outreach as a strategy that has limited or no high-quality evaluation evidence. Ohio's earned media plan will span the entire motorcycle riding season. Ohio uses many different networks to ensure earned media is achieved statewide (e.g. law enforcement, Safe Communities, Ohio Partnership for Traffic Safety (OPTS), etc.) OPTS is a statewide network of employers and safety advocates that Ohio uses to distribute messages and materials to reach the 21 - 40 year old age group. Ohio's messaging contains messages to both the motorcyclist about

riding "SMART" (Sober, Motorcycle endorsed, Alert, with the Right gear, and properly Trained) and to the motoring public about sharing the road with motorcyclists. The earned media plan consists of the following components:

- Campaign toolkit developed for distribution to Ohio's law enforcement partners, Safe Communities programs, corporate partners and others that have a vested interest in traffic safety.
- The toolkit will include updated sample new releases, letter to the editors, fact sheets, newsletter articles and artwork.
- Broadcast e-mails to all safety partners directing them to the National Highway Traffic Safety Administration (NHTSA) web site as the mini-planners are released.
- Coordinated media kick off events by both the Ohio Department of Public Safety (ODPS) and Ohio's Safe Communities programs.
- Weekly traffic safety e-mail broadcast.
- ODPS will continue to partner with other state agencies to issue joint press releases and assist with media exposure.

Budget:

Funding Level \$0 Funding Source N/A Local Benefit \$0
--

Project Numbers: K6-2015-00-00-00 M9MA-2015-00-00-00

Project Title: Motorcycle Awareness (Share the Road)

Description:

The Countermeasures That Work: A Highway Safety Countermeasure Guide for State Highway Safety Offices Seventh Edition, 2013 lists Communications and Outreach as a strategy that has limited or no high-quality evaluation evidence. Ohio's messaging contains messages to both the motorcyclist about riding "SMART" (Sober, Motorcycle endorsed, Alert, with the Right gear, and properly Trained) and to the motoring public about sharing the road with motorcyclists. In FFY 2015, any remaining Section 2010 Funding and Section 405f funding will be used to purchase motorcycle awareness materials (e.g., banners, magnets, yard signs, etc.) aimed to increase motorists' awareness of motorcyclists, motorcycles for the training program and a truck with trailer to transport the motorcycles to the training sites.

In addition to distributing materials directly to traffic safety partners, OTSO distributes materials to the Safe Community programs for distribution.

Budget:

Funding Level	\$150,000	Funding Source	2010	Local Benefit	\$150,000
	\$319,799		405f		\$319,799

Project Number:MC-2015-00-00Project Title:Motorcyclist Safety Materials

Description:

The Countermeasures That Work: A Highway Safety Countermeasure Guide for State Highway Safety Offices Seventh Edition, 2013 lists Communications and Outreach as a strategy that has limited or no high-quality evaluation evidence. Ohio's messaging contains messages to both the motorcyclist about riding "SMART" (Sober, Motorcycle endorsed, Alert, with the Right gear, and properly Trained) and to the motoring public about sharing the road with motorcyclists. In addition to the materials focusing on motorist awareness that will be purchased with Section 2010 and Section 405f funds, OTSO is committing 402 funds to provide law enforcement agencies and other partners (Safe Communities, traffic safety partners, etc.) around the state with materials (e.g., banners, signs, posters, etc.) to motorcyclist safety messages (Ride SMART – Sober, Motorcycle Endorsed, Alert, Right gear, Trained).

Budget:

Funding Level\$50,000Funding Source402 MCLocal Benefit\$50,000

Project Number: PM-2015-00-00-00

Project Title: Motorcycle Safety Paid Media

Description:

The Countermeasures That Work: A Highway Safety Countermeasure Guide for State Highway Safety Offices Seventh Edition, 2013 lists Communications and Outreach as a strategy that has limited or no high-quality evaluation evidence. Ohio's messaging contains messages to both the motorcyclist about riding "SMART" (Sober, Motorcycle endorsed, Alert, with the Right gear, and properly Trained) and to the motoring public about sharing the road with motorcyclists. Ohio's motorcycle paid media plan will complement the 2015 NHTSA National Communications Plan for the motorcycle safety. Messaging will be submitted to NHTSA for review prior to implementation.

An emphasis is being placed on working with media partners who not only reach our target audience, but also embrace traffic safety messages and are willing to go above and beyond the traditional media buy to provide additional bonus spots, public service announcements with high profile talent, on the ground events and integrating traffic safety messaging into social media and enforcement campaigns, live reads during major events and other innovative and unique options that will help reach specific segments of our targeted audience.

The final comprehensive paid media plan will be submitted to NHTSA for review and approval prior to implementation. The sample media buy plan, which is provided as an example of what will be purchased in 2015, can be found in Attachment K. The plan will be adjusted

based upon feedback from NHTSA's media buyer, Ohio's current crash data and information received from the 2014 telephone survey analysis.

Budget:

Funding Level\$400,000Funding Source402 PMLocal Benefit\$0

Project Number: SC-2015-00-00-00

Project Title: Safe Communities

Description:

See Fatal/Serious Injury Program Area for full description of Safe Communities. *The Countermeasures That Work: A Highway Safety Countermeasure Guide for State Highway Safety Offices Seventh Edition, 2013* lists Communications and Outreach as a strategy that has limited or no high-quality evaluation evidence. Each Safe Communities program must have activity in their grant for the motorcycle riding season. Each Safe Communities is required to develop partnerships and hold events at the grassroots level to reach motorcyclists in their communities. Safe Communities provides the education/earned media portion of the motorcycle campaign while our law enforcement agencies including the OSHP conduct motorcycle enforcement.

Budget:

Funding: Included in Fatal/Injury Program Area

Project Number: SF-2015-00-00-00

Project Title: Motorcycle Ohio Program

Description:

The Countermeasures That Work: A Highway Safety Countermeasure Guide for State Highway Safety Offices Seventh Edition, 2013 lists Motorcycle Rider Training as a strategy that has limited or no high-quality evaluation evidence. NHTSA's Motorcycle Safety Program Plan states that motorcycle rider training provides opportunities for novice riders to learn basic skills and returning riders can refresh and refine their skills. This plan recommends that



States conduct frequent training. This training is also a component in the Section 405f funding. The state-mandated Motorcycle Ohio (MO) program provides motorcycle safety courses to the public. In addition to training Ohio motorcyclists, MO develops and distributes public information and education materials, makes presentations regarding motorcycle safety issues and works to improve the driver licensing system for motorcyclists. MO is funded from \$6.00 of each motorcycle registration. Course tuition of \$50.00 also helps support program costs.

A 16-hour basic riding course is mandatory for 16 and 17 year olds to obtain a motorcycle endorsement. The basic course is offered at 22 fixed and four mobile training sites across the state. Successful completion of the basic course waives the state on-cycle skill test.

Separate courses are available for experienced riders and motorcyclists interested in becoming a motorcycle instructor; tuition is charged for all three of these courses. The experienced rider course is offered at seven of these sites, while the instructor preparation course is offered on an as needed basis at select training sites across the state. It is anticipated that more than 14,500 Ohioans will participate in courses in 2014.

Budget:

Funding Level	\$2,438,133	Funding Source	State	Local Benefit	N/A
---------------	-------------	----------------	-------	---------------	-----

Project Number: PT-2015-00-00-00

Project Title: Selective Traffic Enforcement Program

Description:

See Speed Program Area for full description of Selective Traffic Enforcement Program (STEP). *The Countermeasures That Work: A Highway Safety Countermeasure Guide for State Highway Safety Offices Seventh Edition, 2013* lists High Visibility Enforcement as a countermeasure that produces different results. High Visibility is designed to convince the public that there are consequences to traffic violations. Each STEP grant is required to conduct highly visible enforcement based on local problem identification. STEP enforcement (speed, aggressive, etc.) applies to all vehicles including motorcycles. Enforcement activities specific to motorcycles would be based on local problem identification.

Budget:

Funding: Included in Speed Program Area

Project Number: M6OT-2015-00-00-00

Project Title: Impaired Driving Enforcement Program

Description:

See Impaired Driving Program Area for full description of Impaired Driving Enforcement Program (IDEP). *The Countermeasures That Work: A Highway Safety Countermeasure Guide for State Highway Safety Offices Seventh Edition, 2013* lists High Visibility Enforcement as a countermeasure that produces different results. High Visibility is designed to convince the public that there are consequences to traffic violations. Each IDEP grant is required to conduct highly visible enforcement based on local problem identification. IDEP enforcement applies to all vehicles including motorcycles. Enforcement activities specific to motorcycles would be based on local problem identification.

Budget:

Funding: Included in Impaired Driving Program Area

Project Number: CP-2015-00-00-00

Project Title: Motorcycle Campaign Evaluation (University Evaluation)

Description:

As required in the national model, campaign components will include earned media (education and outreach), paid media, high visibility law enforcement and evaluation. See Evaluation under Traffic Safety Program Management for evaluation description.

Budget:

Funding: Included in Traffic Safety Program Management Area

Motorcycle Safety: Program and Budget Summary

Project Number	Project Title	Fundin	g Level	Funding Source
NF-2015-00-00-00	Motorcycle Safety Earned Media	\$	0	N/A
K6-2015-00-00-00	Motorcycle Awareness	\$	150,000	2010
Subtotal		\$	150,000	2010
MC-2015-00-00-00	Motorcyclist Safety Materials	\$	50,000	402 MC
	Subtotal	\$	50,000	402 MC
PM-2015-00-00-00	Motorcycle Safety Paid Media	\$	400,000	402 PM
Subtotal		\$	400,000	402 PM
		•		
M9MA-2015-00-00-00	Motorcycle Awareness	\$	319,000	405f
Subtotal		\$	319,000	405f
SF-2015-00-00-00	Motorcycle Ohio Program	\$2	2,438,133	State
	Subtotal	\$2,438,133 Sta		State
SC-2015-00-00-00	Safe Communities	Incl. in Fatal/Injury Program Area		
PT-2015-00-00-00	STEP Grants	Incl. in Speed Program Area		
M6OT-2015-00-00-00	IDEP Grants	Incl. in Impaired Driving Program Area		
CP-2015-00-00-00	Motorcycle Campaign Evaluation	Incl. in Traffic Safety Program Mgmt		
Total Funding Motorcycle Safety Program Area			\$3,35	57,133

71

Youthful Driver Program Area

Target:

- C-9) Reduce drivers age 20 or younger involved in fatal crashes 16.17 percent from 167 (2008 – 2012 average) to 140 by 2015.
- Reduce distracted driving fatal crashes 7.69 percent from 13 (2008 2012 average) to 12 by 2015.***
- Reduce distracted driving injury crashes 3.72 percent from 1,612 (2008 2012 average) to 1,552 by 2015.***

*** In 2011, Ohio began adding fields to the OH-1 (Crash Report) to capture distracted driving data. The revised OH-1 was available for use in 2012, but was not mandatory until 2013. Distracted driving data is incomplete for 2011 and 2012. The trend method was used to set the goals, however the goals may need to be re-evaluated as the new data becomes available.

Project Number: TSP-2015-00-00-00

Project Title: Statewide Youth Program

Description:

As required in MAP-21, Ohio will offer statewide peer-to-peer youth programming through a grant with Impact Teen Drivers. Impact teen drivers will facilitate peer-to-peer education by brining leaders from student organizations, student governments and other organizations together in a statewide youth summit. Student leaders will be trained to engage their peers in promoting a safe driving culture and they will be given tools to help maintain high-profile distracted driving awareness programs/activities throughout the school year. Impact will also facilitate the evidence-based program "What Do You Consider Lethal?" program in high schools throughout the state. Priority will be given to schools in counties with high teen traffic Impact Teen Drivers plans to use a combination of school assemblies, fatality rates. classroom presentations, parent-teen workshops, and lead-the-leaders workshops to convey the message to teens. The third approach Impact Teen Drivers plans for FFY 2015 is to conduct Train-the-Trainer workshops, participate in community outreach events and disseminate education kits. These peer-to-peer efforts are designed to: increase seat belt use; reduce speeding; reduce impaired driving; reduce distracted driving; reduce underage drinking; and reduce other risky behaviors that contribute to injuries and fatalities.

Budget:

Funding Level \$150,000	Funding Source	402 TSP Local Benefit	\$0 _
-------------------------	----------------	-----------------------	--------------

Project Number: SC-2015-00-00-00

Project Title: Safe Communities

Description:

See Fatal/Serious Injury Program Area for full description of Safe Communities. Each Safe communities program must have activity in their grant for Prom and Homecoming. Safe Communities will conduct programming in schools that is evidence based.

Budget:

Funding: Included in Fatal/Injury Program Area

Project Number: PT-2015-00-00-00

Project Title: Selective Traffic Enforcement Program

Description:

See Speed Program Area for full description of Selective Traffic Enforcement Program (STEP). Each STEP grant must have overtime enforcement for Prom and Homecoming. *The Countermeasures That Work: A Highway Safety Countermeasure Guide for State Highway Safety Offices Seventh Edition, 2013* lists High Visibility Enforcement as a countermeasure that produces different results. High Visibility is designed to convince the public that there are consequences to traffic violations. The goal of this program is to publicize the fact that enforcement will be conducted around Prom and Homecoming events and then follow through with the enforcement to reduce the risky behaviors that could lead to teen traffic fatalities and serious injuries.

Budget:

Funding: Included in Speed Program Area

Project Number:	M6OT-2015-00-00-00
-----------------	--------------------

Project Title: Impaired Driving Enforcement Program

Description:

See Impaired Driving Program Area for full description of Impaired Driving Enforcement Program (IDEP). Each IDEP grant must have overtime enforcement for Prom and Homecoming. *The Countermeasures That Work: A Highway Safety Countermeasure Guide for State Highway Safety Offices Seventh Edition, 2013* lists High Visibility Enforcement as a countermeasure that produces different results. High Visibility is designed to convince the public that there are consequences to traffic violations. The goal of this program is to publicize the fact that enforcement will be conducted around Prom and Homecoming events and then follow through with the enforcement to reduce the risky behaviors that could lead to teen traffic fatalities and serious injuries.

Budget:

Funding: Included in Impaired Driving Program Area

Youthful Driver: Program and Budget Summary

Project Number	Project Title	Funding Level	Funding Source		
TSP-2015-00-00-00	Statewide Youth Program	\$ 150,000	402 TSP		
	Subtotal	\$ 150,000	402 TSP		
SC-2015-00-00-00	Safe Communities	Incl. in Fatal/Inj	ury Program Area		
PT-2015-00-00-00	STEP Grants	Incl. in Speed Program Area			
M6OT-2015-00-00-00	IDEP Grants	Incl. in Impaired Driving Program			
		A	rea		
Total Funding You	thful Driver Program Area	\$ 1	50,000		

Pedestrian Safety Program Area

Target:

C-10) Reduce pedestrian fatalities 4.04 percent from 99 (2008 – 2012 average) to 95 by 2015.**

**The trends for speed, pedestrian, and bicycle were increases. A standard 1.25 percent per year from 2012 reduction was used for each of these goals to ensure the goal was a reduction by 2015.

Project Number:	SC-2015-00-00-00
-----------------	------------------

Project Title: Safe Communities

Description:

See Fatal/Serious Injury Program Area for full description of Safe Communities. Each Safe Communities program can direct programming based on local problem identification. Franklin County has proposed pedestrian activities in their grant to address their pedestrian issues. Franklin County had 26 pedestrian fatalities in 2011, 13 in 2010 and 12 in 2009. Hamilton County had 5 pedestrian fatalities in 2011, 5 in 2010 and 7 in 2009. These fatalities are 24.11 percent of the statewide fatalities in those years. Franklin County Safe Communities will conduct evidence based programs that will specifically address their pedestrian problem identification.

Budget:

Funding: Incl. in Fatal/Serious Injury Program Area

Project Number: NF-2015-00-00-00

Project Title: SHSP Pedestrian Programs

Description:

Through the SHSP, ODOT is working with local governments to identify areas with a disproportionate number of pedestrian crashes and to make recommendations and

investments that improve safety for pedestrians. ODOT also continues to fund Safe Routes to assist communities in developing and implementing projects and programs that encourage and enable children in grades K-8 to walk or bike to school safely.

Budget:

Pedestrian Safety: Program and Budget Summary

Project Number	Project Title	Funding Level	Funding Source		
SC-2015-00-00-00	Safe Communities	Incl. in Fatal/Inj	ury Program Area		
NF-2015-00-00 SHSP Pedestrian Programs		\$0			
Total Funding Pe	destrian Safety Program Area		\$0		

Distracted Driving Program Area

Target:

- Reduce distracted driving fatal crashes 7.69 percent from 13 (2008 2012 average) to 12 by 2015.***
- Reduce distracted driving injury crashes 3.72 percent from 1,612 (2008 2012 average) to 1,552 by 2015.***

*** In 2011, Ohio began adding fields to the OH-1 (Crash Report) to capture distracted driving data. The revised OH-1 was available for use in 2012, but was not mandatory until 2013. Distracted driving data is incomplete for 2011 and 2012. The trend method was used to set the goals, however the goals may need to be re-evaluated as the new data becomes available.

Project Number: NF-2015-00-00-00

Project Title: Distracted Driving Earned Media Plan

Description:

The Countermeasures That Work: A Highway Safety Countermeasure Guide for State Highway Safety Offices Seventh Edition, 2013 lists Communications and Outreach as a strategy that has limited or no high-quality evaluation evidence. Ohio's earned media plan will span the entire year. Ohio uses many different networks to ensure earned media is achieved statewide (e.g. law enforcement, Safe Communities, Ohio Partnership for Traffic Safety (OPTS), etc.) OPTS is a statewide network of employers and safety advocates that Ohio uses to distribute messages and materials to reach the 21 – 40 year old age group. The earned media plan consists of the following components:

- Campaign toolkit developed for distribution to Ohio's law enforcement partners, Safe Communities programs, corporate partners and others that have a vested interest in traffic safety.
- The toolkit will include updated sample new releases, letter to the editors, fact sheets, newsletter articles and artwork.
- Broadcast e-mails to all safety partners directing them to the National Highway Traffic Safety Administration (NHTSA) web site as the mini-planners are released.

- Coordinated media kick off events by both the Ohio Department of Public Safety (ODPS) and Ohio's Safe Communities programs.
- Weekly traffic safety e-mail broadcast.
- ODPS will continue to partner with other state agencies to issue joint press releases and assist with media exposure.

Budget:

Funding Level\$0Funding SourceN/CLocal Benefit\$0

Project Number: DD-2015-00-00-00

Project Title: Distracted Driving Materials

Description:

The Countermeasures That Work: A Highway Safety Countermeasure Guide for State Highway Safety Offices Seventh Edition, 2013 lists Communications and Outreach as a strategy that has limited or no high-quality evaluation evidence. This money will be spent to provide law



enforcement agencies and other partners (Safe Communities, traffic safety partners, etc.) around the state with materials (e.g. banners, signs, posters, etc.) to promote the distracted driving message.

Budget:

Funding Level\$150,000Funding Source402 DDLocal Benefit\$150,000

Project Number: PT-2015-00-00-00

Project Title: Selective Traffic Enforcement Program

Description:

See Speed Program Area for full description. *The Countermeasures That Work: A Highway Safety Countermeasure Guide for State Highway Safety Offices Seventh Edition, 2013* lists High Visibility Enforcement as a countermeasure that produces different results. High Visibility is designed to convince the public that there are consequences to traffic violations. Each law enforcement agency must conduct high visibility enforcement activities to impact their fatal crashes. In addition to speed and seat belts, law enforcement will be focusing on distracted driving. Highly visible enforcement activities are conducted at strategic times throughout the year consistent with the NHTSA Communication Calendar. All STEP subgrantees will be encouraged to participate in multiple Distracted Driving blitzes throughout the year. One will be during National Distracted Driving Month in April. The second blitz will be the last week of July through the first week of August. These HVE activities will follow the model to include publicizing the activity, earned media, and enforcement. Educational and promotional materials will be sustained throughout the year educating motorists on Ohio's texting law.

76

Budget:

Funding: Incl. in Speed Program Area

Project Number:PT-2015-00-00Project Title:Statewide STEP and Training

Description:

See Speed Program Area for full description. *The Countermeasures That Work: A Highway Safety Countermeasure Guide for State Highway Safety Offices Seventh Edition, 2013* lists High Visibility Enforcement as a countermeasure that produces different results. The Ohio State Highway Patrol (OSHP) conducts speed, occupant restraint, alcohol-related and motorcycle enforcement activity statewide to impact fatal crashes. Highly visible enforcement activities are conducted at strategic times consistent with the NHTSA Communications calendar. In addition to alcohol, speed and seat belts, OSHP will take the lead on enforcing distracted driving violations. OSHP will conduct multiple Distracted Driving blitzes throughout the year. One will be during National Distracted Driving Month in April. The second blitz will be the last week of July through the first week of August. These HVE activities will follow the model to include publicizing the activity, earned media, and enforcement. Educational and promotional materials will be sustained throughout the year educating motorists on Ohio's texting law.

Budget:

Funding: Incl. in Speed Program Area

Project Number: SC-2015-00-00-00

Project Title: Safe Communities

Description:

See Fatal/Serious Injury Program Area for full description of Safe Communities. Our Safe Community partners will support the Distracted Driving blitzes by providing outreach, earned media and education on the dangers of distracted driving and the legal consequences. One blitz will be during National Distracted Driving Month in April. The second blitz will be the last week of July through the first week of August. Educational and promotional materials will be sustained throughout the year educating motorists on Ohio's texting law.

Budget:

Funding: Incl. in Fatal/Serious Injuly Program Area

Project Number: CP-2015-00-00-00

Project Title: Distracted Driving Campaign Evaluation (University Evaluation)

As required in the national model, campaign components will include earned media (education and outreach), paid media, high visibility law enforcement and evaluation. See Evaluation under Traffic Safety Program Management for evaluation description.

Budget:

Funding: Incl. in Traffic Safety Program Management

Distracted Driving: Program and Budget Summary

Project Number	Project Title	Funding Level	Funding Source
NF-2015-00-00-00	Distracted Earned Media	\$0	N/A
DD-2015-00-00-00	Distracted Driving Materials	\$ 150,000	402 DD
	Subtotal	\$ 150,000	402 DD
SC-2015-00-00-00	Safe Communities	Incl. in Fatal/Ser	ous Injury Program
			Area
PT-2015-00-00-00	STEP Grants	Incl. in S	beed Program Area
PT-2015-00-00-00	Statewide STEP and Training	Incl. in S	beed Program Area
CP-2015-00-00-00	Distracted Driving Campaign	Incl. in Traffic S	Safety Program Mgt
	Eval		
Total Funding Dis	tracted Driving Program Area	\$ 1	50,000

Traffic Records Program Area

Target:

- Ohio has 76 out of 88 counties that are LBRS (Location Based Response System) compliant with an additional 5 counties that are in the process. Ohio's goal is to have 79 counties compliant by December 31, 2015
- Currently 45 percent of Ohio's crash reports are submitted electronically. Ohio's goal is to increase this to 47 percent by December 31, 2015.
- Currently Ohio does not have a statewide citation tracking system. Ohio's goal is to have a pilot project up and running by December 31, 2014.

Project Number: NF-2015-00-00-00

Project Title: Traffic Records Coordinating Committee (TRCC)

Description:

As required in 23 U.S.C. 405(c), Ohio continues the TRCC committee. The TRCC is comprised of state, local and federal agencies who are stakeholders in the traffic crash records system. Committee members oversee implementations of the Traffic Records Strategic Plan. OTSO participates in the TRCC working group which meets at least bi-

monthly. In FFY 2015, the TRCC will focus on implementing the priority projects that were identified in the 2009 Traffic Records Assessment.

Budget:

Funding Level \$0 Funding Source N/A Local Benefit \$0
--

Project Number: K9-2015-00-00-00 **Project Title:** Location Based Response System (LBRS)

Description:

As an identified project to improve the accuracy of crash reports, in a joint partnership with the Ohio Department of Transportation (ODOT), Ohio will continue the LBRS project. The purpose of this project is to provide a multi-jurisdictional statewide asset containing accurate street centerline information, valid address ranges for every road throughout the state, along with other critical roadway inventory items that will improve traffic crash location information and highway safety analysis, as well as enable quick response of emergency responders. This project is identified as a priority in the TRCC's strategic plan. Counties that have been completed are available online at: http://ogrip.oit.ohio.gov/ProjectsInitiatives/LBRS.aspx

Budget:

Funding Level	\$350.000	Funding Source	408	Local Benefit	\$800.000

Project Numbers:	K9-2015-00-00-00
	M3DA-2015-00-00-00
Project Title:	TRCC Projects Grant

Description:

The Ohio State Highway Patrol chairs the TRCC committee. In an effort to streamline the project management process, the OSHP has been awarded a grant to oversee the TRCC grant projects. All project suggestions will continue to be submitted to the TRCC Committee. The committee will decide as a whole on whether or not to submit the project(s) to NHTSA for funding approval. Projects that will be completed by internal ODPS agencies will be overseen by the patrol through this grant. Projects that will be completed by external agencies through a grant process will continue to be awarded as sub-grants to the individual agencies. This should help liquidate the 408/405c funds in a more efficient manner. The projects being funded under the OSHP grant include:

Crash Data Export

Agencies with existing electronic records management systems still have to submit hard copy crash reports to ODPS. In order for those agencies to submit electronically, their existing software needs to be modified to be compatible with ODPS' software. After the modifications, these agencies will be able to submit crash reports electronically. In 2013, 36 percent of all crash reports were received electronically. Currently 45 percent of all crash reports are received electronically. This shows an increase of nine percent. Electronic crash reporting increases accuracy and timeliness. - \$263,223.00 FFY2015 Highway Safety Plan Ohio 79

Crash Mapping

This project will develop an application for in-vehicle crash location collection as well as a web-based map solution. This application will target in-vehicle (police cruiser) deployment to better facilitate more accurate and timely crash location data entry and capture. It will also include the ability to provide analytical and mapping capabilities both in-vehicle and downstream via a complimentary web application. Crash information will be processed and distributed to ODPS and ODOT for reporting, statistical analysis and mitigation strategy development. There will be less data clean-up efforts required and a higher level of confidence in the data that is coming directly from the reporting law enforcement officer filling out the crash reports. This will better facilitate more efficient means to provide real-time crash location mapping and analysis and eliminate the post processing that has historically occurred to prepare the data for use. The improved crash data will be used to develop safety mitigation strategies and implement roadside improvements in a more efficient manner. **\$250,000.00**

Crash Pad

This project is to create a centralized electronic traffic crash submission currently being utilized as the Law Enforcement Officer Toolkit (LEOT) and integrate the Ohio Law Enforcement Gateway (OLEG) for more up-to-date data collection from all Ohio Law Enforcement Agencies. This project allows for another method of electronic submission to increase the accuracy and timeliness of crash reports. - **\$300,000.00**

Crash Reconstruction

This project will enhance the ability of the Ohio State Highway Patrol's Crash Reconstruction Unit to collect information and accurately process evidence from crash scenes. The information is used to determine the causative factors of traffic crashes, identify problem areas, problem behaviors and prosecute individuals involved in crashes. The Crash Reconstruction Unit is available to all law enforcement in Ohio. - **\$237,000.00**

EMS Trauma Registry / Incident Reporting System

The project will be based on data definition and programming specification provided by the National Trauma Data Standards (NTDS). The goal will be to create a system that meets the data collection needs of the state of Ohio and is capable of providing improved analysis of the state trauma systems and trauma care, as well as allowing for comparison of data with other state and national data. The Traffic Records Assessment recommended upgrading the Ohio Trauma Registry to meet the National Trauma Data Standard.

The purpose of this project is to improve the accuracy of the data in the EMS Incident Reporting System to meet the standards set forth by National EMS Information System (NEMSIS). In order to be able to collect information that not only meets the standards but also allows for business rules and edit checks to be done automatically by the software will help ensure the completeness and consistency of the data. - **\$280,000.00**

EMS Rehabilitation Registry

The project will upgrade the Rehabilitation Registry to the same standards and the Trauma Registry. - **\$200,000.00**

Citation Tracking

This project will be based on documents from federal and state sources and interviews with key personnel from representative agencies and stakeholders within the State. Ohio's goal for FFY 2015 will be to continue the pilot project with one urban and one rural agency. By the end of the FFY 2015, Ohio will have a baseline of number of citations captured to base future goals for this project. Funds will be spent on software development and equipment. **\$3,153,336**

Road Intersection Inventory Project

This project will improve data collection and reporting of intersection crashes. This will improve the accuracy of crashes and problem identification. - **\$73,000.00**

Budget:

Funding Level	\$	650,000	Funding Source	408	Local Benefit	\$0
	\$4	,106,560		405c		\$0

Project Number: SF-2015-00-00-00

Project Title: State Funded Traffic Records

Description:

The state funds staff to review, correct, update traffic records to improve the accuracy and availability of Ohio's crash records. These funds are used for match/MOE for 408/405c.

Budget:

Funding Level \$400,000 Funding Source State Local Benefit	Funding Level	\$400,000	Funding Source	State Local Benefit	\$0
--	---------------	-----------	----------------	---------------------	-----

Traffic Records: Program and Budget Summary

Project Number	Project Title	Funding Level	Funding Source
NF-2015-00-00-00	TRCC	\$ 0	N/A
K9-2015-00-00-00	LBRS	\$ 350,000	408
K9-2015-00-00-00	TRCC Projects Grant	\$ 650,000	408
	Subtotal	\$1,000,000	408
M3DA-2015-00-00-00	TRCC Projects Grant	\$4,106,560	405c
	Subtotal	\$4,106,560	405c
SF-2015-00-00-00	State Funded Traffic	\$ 400,000	State
	Records		
	Subtotal	\$ 400,000	State
Total Funding Traf	ic Records Program Area	\$5,10)6,560

Bicycle Safety Program Area

Target:

C-11) Reduce bicycle fatalities 6.25 percent from 16 (2008 – 2012 average) to 15 by 2015.**

**The trends for speed, pedestrian, and bicycle were increases. A standard 1.25 percent per year from 2012 reduction was used for each of these goals to ensure the goal was a reduction by 2015.

Project Number: NF-2015-00-00-00

Project Title: SHSP Bicycle Programs

Description:

Through the SHSP, ODOT is working with local governments to identify areas with a disproportionate number of bicycle crashes and to make recommendations and investments that improve safety for bicyclists. ODOT also continues to fund Safe Routes to assist communities in developing and implementing projects and programs that encourage and enable children in grades K-8 to walk or bike to school safely.

Budget:

Funding Level \$0	Funding Source	N/A Local Benefit	\$
-------------------	----------------	-------------------	----

Bicycle Safety: Program and Budget Summary

Project Number	Project Title	Funding L	evel	Funding Source		
NF-2015-00-00-00	SHSP Bicycle Programs	\$ 0		N/A		
Subtotal		\$	0	N/A		
Total Funding Traf		\$	50			

Traffic Safety Program Management Program Area

Target:

- Ohio will process sub-grantee reimbursement claims in an average of 6 days. In FFY 2013, the average was 13.6 days.
- Ohio will award at least 45 percent of awarded grant funds to local benefit. Currently 48.4 percent is awarded to local benefit.
- Ohio will liquidate 60 percent of its funds in FFY 2015. In FFY 2013, Ohio liquidated 39.82 percent.****
- Ohio will increase mobilization reporting to 85 percent from 71.32 percent in FFY 2013.
- The FFY 2015 goal is for the TSRP to attend regional and national training and to provide at least 30 training opportunities statewide for prosecutors and law enforcement.

**** Liquidation rate does not include 164-HE funds.

Project Numbers:	PA-2015-00-00-00		
	CP-2015-00-00-00		

Project Title: Traffic Safety Grant Program Management

Description:

Housed under the Ohio Department of Public Safety (ODPS) within the Ohio State Highway Patrol (OSHP), OTSO administers the Section 402 State and Community grants, related National Highway Traffic Safety Administration (NHTSA) awards and initiatives and contracts for traffic safety activities. Expenses incurred include: direct office expenditures, staff salaries, benefits, staff travel, equipment, supplies and other costs necessary to carry out the functions of the Traffic Safety Section. OCJS's Grants Fiscal Monitoring and Compliance Section will monitor traffic safety grants. Each grant will be fiscally monitored each grant year.

402 PA		402 CP		
Title	Time Charged	Title	Time Charged	
Traffic Safety Program	100%	Regional Programs Manager	AHW*	
Administrator				
Grants Administrator	100%	Planner	100%	
Regional Programs Manger	AHW*	Planner	100%	
Special Projects Coord.	100%	Planner	100%	
Program Administrator	100%		<u></u>	
Grants Coordinator	100%			
Management Analyst	100%			
Fiscal Specialist	AHW*			
Director, Grants Monitoring	AHW*			
On-site Monitor	AHW*			
On-site Monitor	AHW*			
On-site Monitor	AHW*			
On-site Monitor	AHW*			

*AHW is actual hours worked under this funding category. Certified time and attendance records are kept to reflect actual breakdown.

Budget:

Funding Level	\$900,000	Funding Source	402 PA	Local Benefit	\$0
	\$315,000		402 CP		\$0

Project Number: PA-2015-00-00-00

Project Title: Web-Based Grants Management System

Description:

The Web-based grants management system called GRANTS (Grant Records and Application Network for Traffic Safety) was launched in 2005 to receive grant proposals for FFY 2006. The online system makes the



entire grant management process more efficient and accessible. This system eliminated paper submission while enhancing grant tracking because all agencies are required to submit

their proposal, reports, reimbursement claims and grant revisions through the online system. A grant file can be accessed by multiple viewers from different agencies at the same time provided they have the security level to view the grant. In FFY 2015, the grant management system begins the tenth year of use. The funding allocated to this project is for maintenance service, training and system enhancements.

Budget:

Funding Level \$109,500 Funding Source 402 PA Local Benefit \$0

Project Number: NF-2015-00-00-00

Project Title: Regional Strategy

Description:

The programmatic staff oversees a geographical region of the state, rather than focusing solely on grant program area(s). The state is divided into eight patrol districts and a planner is assigned to manage most agreements within each district. The regional approach will continue in FFY 2015.

The regional strategy:

- Reinforces the national goals by focusing planning staff on lowering the fatal crashes within their region;
- Encourages staff to build relationships with a broader array of traffic safety advocates who have interest in a geographic area of the State and allows staff to identify potential partners who are not involved in the planning and implementation of traffic safety initiatives;
- Reduces the number of planning staff assigned to a grantee agency, allowing for more consistency;
- Broadens planning staff's knowledge of other grant program areas; and
- Encourages communications among planning staff which results in more consistency in the management of grants, both within their region and across the state.

Quarterly meetings, chaired by the OSHP District Captain, are a requirement for each FFY 2015 sub-grantee. Other agencies are encouraged to attend as well. These quarterly meetings are designed to have all sub-grantees coordinating activities and resources within each district. Using this approach, OTSO anticipates more involvement from our partners, better use of resources, and increased liquidation.

Budget:

Funding Level \$0

Funding Source

N/A Local Benefit

\$0

Project Number: CP-2015-00-00-00

Project Title: Traffic Safety Resource Prosecutor Program (TSRP)

Description:

Ohio currently has one TSRP. A TSRP's role is designed to increase the ability of prosecutors and law enforcement to effectively present and prosecute traffic safety violations, particularly focusing on impaired driving. The TSRP works closely with the Law Enforcement Liaisons (LELs) and is a valuable resource to the office and to all of our partners. Throughout *The Countermeasures That Work: A Highway Safety Countermeasure Guide for State Highway Safety Offices Seventh Edition, 2013* laws are mentioned as effective strategies for almost every program area. The TSRP is a vital resource for local communities in traffic safety laws. The TSRP will be conducting classes for law enforcement and prosecutors in FFY 2015 on various traffic safety related issues. The TSRP plans to conduct 20 Cops In Court Classes to train cops throughout Ohio on testifying in court. Also planned for FFY 2015 are ten DUI Boot Camp courses designed for prosecutors in Ohio. This course is designed to update prosecutors on DUI laws and prosecution strategies. Both courses are intended to help DUI Convictions in Ohio.

Budget:

Funding Level\$225,000Funding Source402 CPLocal Benefit\$0

Project Numbers:	PT-2015-00-00-00
	PA-2015-00-00-00
Project Title:	Law Enforcement Liaisons

Description:

The goal of the Law Enforcement Liaison (LEL) Program is to enhance all aspects of OTSO's relationship with Ohio's law enforcement agencies. The LEL Program consists of a state LEL Coordinator and five field LELs who are placed geographically throughout Ohio. The LELs primary role is to:

- Seek commitments from agencies to participate in the national mobilizations;
- Increase participation in the mobilizations to more than 570 agencies in 2015;
- Increase percentage of agencies reporting in the mobilizations to 85% in 2015. Currently approximately 71 percent of participating agencies are reporting;
- Visit law enforcement agencies to encourage the agencies to issue citations for seat belt and child passenger restraint violations and take a zero tolerance approach on impaired driving and improperly licensed motorcyclists;
- Educate agencies on the need for their officers to wear seat belts at all times;
- Educate law enforcement on laws and regulations pertaining to motorcycles;
- Disseminate information and materials on NHTSA programs and projects;
- Disseminate information and address any traffic safety related issues that arise around the state;
- Encourage accurate and timely submission of crash reports;

- Assist with training for law enforcement agencies and other traffic safety funded agencies;
- Maintain federally funded equipment database to include physically inspecting equipment;
- Assist with TSRP/DRE Training (i.e., ARIDE, Cops In Court, Judges & Prosecutors, etc.);
- DRE Recruitment.

Budget:

Funding Level	\$382,000	Funding Source	402 PT	Local Benefit	\$0
	\$ 96,000		402 PA		\$0

Project Number: CP-2015-00-00-00

Project Title: University Evaluation

Description:

Miami University of Ohio (MU) will assist by evaluating the effectiveness of several campaigns and programs such as the seat belt mobilization, the alcohol crackdowns, motorcycle safety initiatives and pilot projects. In FFY 2015, MU's activities will include:

- Conduct four statewide telephone surveys (approximate cost is \$25,000 per survey) to evaluate and measure the effects of earned, paid and sustained paid media for the seat belt mobilization, impaired driving, distracted driving and motorcycle safety initiatives;
- Additional evaluation projects as identified throughout FFY 2015.

Budget:

Funding Level	\$240,000	Funding Source	402 CP	Local Benefit	\$0
---------------	-----------	----------------	--------	---------------	-----

Project Number: SF-2015-00-00-00

Project Title: State Match for 402 PA

Description:

The State of Ohio will use state funds spent to support the Ohio Traffic Safety Office to meet the 50 percent match requirement on the 402 PA funds. The funds can include, but are not limited to: personal costs, fringe benefits, office supplies, etc.

Budget:

Funding Level	\$1,105,500	Funding Source	State Lo	ocal Benefit	\$0
---------------	-------------	----------------	----------	--------------	-----

Traffic Safety Program Mgmt: Program and Budget Summary

Project Number	Project Title		Funding	g Level	Funding Source
NF-2015-00-00-00	Regional Strategy		\$	0	N/A
PA-2015-00-00-00	Traffic Safety Grant Management		\$	900,000	402 PA
PA-2015-00-00-00	Web Based Grants Management		\$	109,500	402 PA
PA-2015-00-00-00	Law Enforcement Liaison		\$	96,000	402 PA
	Sul	btotal	\$1	,105,500	402 PA
CP-2015-00-00-00	Traffic Safety Grant Management		\$	315,000	402 CP
CP-2015-00-00-00	TSRP Program		\$	225,000	402 CP
CP-2015-00-00-00	University Evaluation		\$	240,000	402 CP
	Sul	btotal	\$	780,000	402 CP
PT-2015-00-00-00	Law Enforcement Liaison		\$	382,000	402 PT
	Sul	btotal	\$	382,000	402 PT
SF-2015-00-00-00	State Match 402 PA		\$1	,105,000	State Match
	Sul	btotal	\$1	,105,500	State Match
Total Funding Tra	ffic Safety Program Mgmt.	Area		\$3,37	/3,000

C-1) To decrease traffic fatalities 3.14 percent from the 2007 - 2011 calendar base year average of 1,113 to a 2008 - 2012 year average of 1,078 by December 31, 2013 and to a 2010 - 2014 year average of 1,011 by December 31, 2015.

Current Status:

Ohio's 2008 – 2012 average is 1,087. Ohio will not meet the goal of 1,078. Ohio had a decrease on 2.34 percent, not the 3.14 percent stated. Ohio has restructured its programming and began using a district approach in 2013 to make an impact on these numbers. The preliminary numbers for 2013 show an 11.75 decrease from 2012 to 991. This is a record for Ohio.

FFY 2014 HSP Goal:

C-2) To decrease serious traffic injuries 2.33 percent from the 2007 - 2011 calendar base year average of 10,039 to a 2008 - 2012 year average of 9,805 by December 31, 2013 and to a 2010 - 2014 year average of 9,353 by December 31, 2015.

Current Status:

Ohio's 2018 – 2012 average is 9,901. Ohio will not meet the goal of 9,805. Ohio had a decrease of 1.37 percent instead of the projected 2.33 percent. The redistricting mentioned for the fatality goal has also impacted the serious injury numbers. Preliminary 2013 numbers show an 8.39 percent decrease from 2012 to 8,959.

FFY 2014 HSP Goal:

C-3a) To decrease the fatalities/VMT rate 3.11 percent from the 2007 – 2011 calendar base year average of 1.00 to a 2008 – 2012 year average of .97 by December 31, 2013 and to a 2010 – 2014 year average of .91 by December 31, 2015.

C-3b) To decrease the rural fatalities/VMT rate 2.22 percent from the 2007 – 2011 calendar base year average of 1.98 to a 2008 – 2012 year average of 1.94 by December 31, 2013 and to a 2010 – 2014 year average of 1.85 by December 31, 2015.

C-3c) To decrease the urban fatalities/VMT rate 4.24 percent from the 2007 - 2011 calendar base year average of .53 to a 2008 - 2012 year average of .51 by December 31, 2013 and to a 2010 - 2014 year average of .47 by December 31, 2015.

Current Status:

Ohio's 2008 – 2012 average fatalities/VMT rate is .98. Ohio will not meet the goal of .97. Ohio had a decrease of 2.00 percent instead of the projected 3.11 percent. Ohio's 2008 – 2012 average rural fatalities/VMT rate is 1.90. Ohio exceeded the goal of 1.94. Ohio's 2008 – 2012 average urban fatalities/VMT rate is .53. Ohio will not meet the goal of .51. Ohio's average remained the same from the 2007 – 2011 average. As stated in the fatality goal (C-1), Ohio has restructured its programming and began using a district approach in 2013 to make an impact on these numbers.

C-5) To decrease alcohol impaired driving fatalities 2.31 percent from the 2007 - 2011 calendar base year average of 344 to a 2008 - 2012 year average of 336 by December 31, 2013 and to a 2010 - 2014 year average of 321 by December 31, 2015.

NOTE: Alcohol-impaired driving fatalities are all fatalities in crashes involving a driver or motorcycle operator with a BAC of .08 or greater.

Current Status:

Ohio's 2010 – 2012 average will be 341 which exceeds the goal of 344. Impaired driving is a primary focus in Ohio to keep Ohio's alcohol impaired driving fatalities (.08 or higher) on the decline.

FFY 2014 HSP Goal:

To decrease alcohol related fatal crashes (any impairment level where alcohol was a factor) 2.59 percent from the 2007 - 2011 calendar base year average of 385 to a 2008 - 2012 year average of 375 by December 31, 2013 and to a 2010 - 2014 year average of 356 by December 31, 2015.

Current Status:

Ohio's 2010 – 2012 average alcohol related fatal crashes will be 385. This is the same as the 2007 – 2011 average. Ohio's impaired driving programming is being evaluated to reverse this trend. Plans for increased alcohol enforcement are projected to occur late in FFY 2014 and continue into FFY 2015.

FFY 2014 HSP Goal:

To decrease the number of alcohol related fatal crashes from the 2007 - 2011 calendar base year average of 37.54 percent of all fatal crashes to a 2008 - 2012 average of no more than 37.07 percent of all fatal crashes by December 31, 2013 and to a 2012 - 2014 year average of no more than 36.15 percent by December 31, 2015.

Current Status:

Ohio's 2010 – 2012 average will be 38.47 percent. This is an 2.48 percent increase, not the decrease that was projected. See the above goal status for programming adjustment to correct this.

FFY 2014 HSP Goal:

C-4) To decrease unrestrained passenger vehicle occupant fatalities (all seat positions) 6.25 percent from the 2007 - 2011 calendar base year average of 426 to a 2008 – 2012 year average of 399 by December 31, 2013 and to a 2010 – 2014 year average of 351 by December 31, 2015.

Current Status:

Ohio's 2010 – 2012 average unrestrained passenger vehicle occupant fatalities is 404. Ohio will not meet the goal of 399. This is a decrease of 5.16 percent not the 6.25 percent projected based on trend data.

To decrease the number of unrestrained passenger vehicle occupant fatalities from the 2007 – 2011 calendar base year average of 38.14 percent of all traffic fatalities to a 2008 – 2012 average of no more than 36.92 percent of all traffic fatalities by December 31, 2013 and to a 2010 - 2014 average of no more than 34.61 percent of all traffic fatalities by December 31, 2015.

Current Status:

Ohio's 2010 – 2012 average unrestrained fatality percent of all fatalities is 37.20 percent. While this does not meet the goal of 36.92 percent, it does represent 2.46 percent decrease.

FFY 2014 HSP Goal:

B-1) To increase statewide seat belt compliance 1.27 percent from the 2012 calendar base year usage rate of 82.0 percent to 83.0 percent by December 31, 2013 and to 85.2 percent by December 31, 2015.

Current Status:

FFY 2013 seat belt observations were conducted pre and post CIOT. Last year's results were used to locate low usage areas to increase education, awareness and enforcement prior to observations this year. The FFY 2013 rate is 84.5 percent. This exceeds the goal of 83.0 percent.

FFY 2014 HSP Goal:

C-6) To decrease speeding-related fatalities 1.25 percent from the 2007 - 2011 calendar base year average of 288 to a 2010 - 2012 year average of 284 by December 31, 2013 and to a 2010 - 2014 year average of 277 by December 31, 2015.

Current Status:

Ohio's speed related fatality 2010 – 2012 average is 306. This does not meet the goal of 284. It is an increase of 6.25 percent. Ohio continues to analyze speed related data to determine the best programming methods to begin decreasing speed related fatalities. Speed has been approached on a district level. In FFY 2014, The Ohio State Highway Patrol has purchased a speed trailer for each district (eight) with grant funds. The trailer is housed at the district headquarters, but is available for every law enforcement agency in the district to use to collect speed data on roadway to help determine problem identification to address the speed related fatal crash problems in the district.

FFY 2014 HSP Goal:

To decrease the number of speeding-related fatalities from the 2007 - 2011 calendar base year average of 26.17 percent of all traffic fatalities to a 2008 - 2012 average of no more than 25.84 percent of all traffic fatalities by December 31, 2013 and to a 2010 - 2014 average of no more than 25.20 percent of all traffic fatalities by December 31, 2015.

Current Status:

Ohio's 2010 – 2012 average will be a 8.14 percent increase over the 2009 – 2011 average. Ohio's speed related fatalities will be 28.30 percent of all fatalities. As the speed related fatal crashes are decreased, this number will improve.

C-7) To decrease motorcyclist fatalities 1.25 percent from the 2007 - 2011 calendar base year average of 181 to a 2008 – 2012 year average of 179 by December 31, 2013 and to a 2010 – 2014 year average of 174 by December 31, 2015.

Current Status:

Ohio's 2010 – 2012 average will be 175 which exceeds the goal of 179. Ohio continually analyzes motorcycle crash data to ensure programming is effective.

FFY 2014 HSP Goal:

C-8) To decrease un-helmeted motorcyclist fatalities 1.25 percent from the 2007 - 2011 calendar base year average of 129 to a 2008 - 2012 year average of 127 by December 31, 2013 and to a 2010 - 2014 year average of 124 by December 31, 2015.**

Current Status:

Ohio's 2008 – 2012 un-helmeted motorcyclist fatalities average is 129. Ohio will not meet the goal of 127. Ohio continues to analyze programming to determine what will be effective in the particular area.

FFY 2014 HSP Goal:

To decrease the number of motorcycle fatalities from the 2007 - 2011 calendar base year average of 16.23 percent of all traffic fatalities to a 2008 - 2012 average of no more than 16.03 percent of all traffic fatalities by December 31, 2013 and to a 2010 - 2014 average of no more than 15.63 percent of all traffic fatalities by December 31, 2015.

Current Status:

Ohio's 2008 – 2012 average of 16.10 percent. Ohio will not meet the goal of 16.03 percent projected by past trends. Ohio will continue to focus effective programming towards both motorcyclists and the motoring public (based on problem ID) to keep these numbers declining.

FFY 2014 HSP Goal:

C-9) To decrease drivers age 20 or younger involved in fatal crashes 8.17 percent from the 2007 - 2011 calendar base year average of 181 to a 2008 – 2012 year average of 166 by December 31, 2013 and to a 2010 – 2014 year average of 140 by December 31, 2015.

Current Status:

Ohio's 2010 – 2012 average will be 167, which is well below the 181 projected by past trends. Ohio implemented a statewide peer-to-peer program aimed at youth in FFY 2014 to ensure this trend continues.

FFY 2014 HSP Goal:

To decrease the number of youth (age 20 and under) fatalities from the 2007 - 2011 calendar base year average of 16.36 percent of all traffic fatalities to a 2008 - 2012 average of no more than 15.69 percent of all traffic fatalities by December 31, 2013 and to a 2010 - 2014 average of no more than 14.42 percent of all traffic fatalities by December 31, 2015.

Current Status:

Ohio's 2008 – 2012 average youth (20 and under) fatalities will be 15.61 percent of all traffic fatalities. This will exceed the goal of 15.69 percent. Ohio's statewide peer-to-peer program will help to continue this trend.

FFY 2014 HSP Goal:

C-10) To decrease pedestrian fatalities 1.25 percent from the 2007 - 2011 calendar base year average of 98 to a 2008 - 2012 year average of 97 by December 31, 2013 and to a 2010 - 2014 year average of 94 by December 31, 2015.

Current Status:

Ohio's 2008 – 2012 average is 99. This is an increase of 1.02 percent. Ohio continues to focus pedestrian efforts at the local level.

FFY 2014 HSP Goal:

To decrease the number of pedestrian fatalities from the 2007 - 2011 calendar base year average of 8.82 percent of all fatalities to a 2008 - 2012 average of no more than 8.71 percent of all fatalities by December 31, 2013 and to a 2010 - 2014 average of no more than 8.49 percent by December 31, 2015.

Current Status:

Due to the increase in pedestrian fatalities, the percent of total fatalities has also increased. Ohio will not meet the goal of 8.71 percent. Ohio's 2008 – 2012 is 9.14 percent. As local programming reduces the number of fatalities, this number will improve.

APPENDIX A TO PART 1200 – CERTIFICATION AND ASSURANCES FOR HIGHWAY SAFETY GRANTS (23 U.S.C. CHAPTER 4)

State: Ohio

Fiscal Year: 2015

Each fiscal year the State must sign these Certifications and Assurances that it complies with all requirements including applicable Federal statutes and regulations that are in effect during the grant period. (Requirements that also apply to subrecipients are noted under the applicable caption.)

In my capacity as the Governor's Representative for Highway Safety, I hereby provide the following certifications and assurances:

GENERAL REQUIREMENTS

To the best of my personal knowledge, the information submitted in the Highway Safety Plan in support of the State's application for Section 402 and Section 405 grants is accurate and complete. (Incomplete or incorrect information may result in the disapproval of the Highway Safety Plan.)

The Governor is the responsible official for the administration of the State highway safety program through a State highway safety agency that has adequate powers and is suitably equipped and organized (as evidenced by appropriate oversight procedures governing such areas as procurement, financial administration, and the use, management, and disposition of equipment) to carry out the program. (23 U.S.C. 402(b)(1)(A))

The State will comply with applicable statutes and regulations, including but not limited to:

- 23 U.S.C. Chapter 4—Highway Safety Act of 1966, as amended
- 49 CFR Part 18—Uniform Administrative Requirements for Grants and Cooperative Agreements to State and Local Governments
- 23 CFR Part 1200—Uniform Procedures for State Highway Safety Grant Programs

The State has submitted appropriate documentation for review to the single point of contact designated by the Governor to review Federal programs, as required by Executive Order 12372 (Intergovernmental Review of Federal Programs).

FEDERAL FUNDING ACCOUNTABILITY AND TRANSPARENCY ACT (FFATA)

The State will comply with FFATA guidance, OMB Guidance on FFATA Subward and Executive Compensation Reporting, August 27, 2010, (https://www.fsrs.gov/documents/OMB_Guidance_on_FFATA_Subaward_and_Executive_Compensation_Reporting_08272010.pdf) by reporting to FSRS.gov for each sub-grant awarded:

- Name of the entity receiving the award;
- Amount of the award;

• Information on the award including transaction type, funding agency, the North American Industry Classification System code or Catalog of Federal Domestic Assistance number (where applicable), program source;

• Location of the entity receiving the award and the primary location of performance under the award, including the city, State, congressional district, and country; and an award title descriptive of the purpose of each funding action;

• A unique identifier (DUNS);

• The names and total compensation of the five most highly compensated officers of the entity if:

(i) the entity in the preceding fiscal year received—

(I) 80 percent or more of its annual gross revenues in Federal awards;

(II) \$25,000,000 or more in annual gross revenues from Federal awards; and

(ii) the public does not have access to information about the compensation of the senior executives of the entity through periodic reports filed under section 13(a) or 15(d) of the Securities Exchange Act of 1934 (15 U.S.C. 78m(a), 78o(d)) or section 6104 of the Internal Revenue Code of 1986;

• Other relevant information specified by OMB guidance.

NONDISCRIMINATION

(APPLIES TO SUBRECIPIENTS AS WELL AS STATES)

The State highway safety agency will comply with all Federal statutes and implementing regulations relating to nondiscrimination. These include but are not limited to: (a) Title VI of the Civil Rights Act of 1964 (Pub. L. 88-352), which prohibits discrimination on the basis of race, color or national origin (and 49 CFR Part 21); (b) Title IX of the Education Amendments of 1972, as amended (20 U.S.C. 1681-1683 and 1685-1686), which prohibits discrimination on the basis of sex: (c) Section 504 of the Rehabilitation Act of 1973, as amended (29 U.S.C. 794), and the Americans with Disabilities Act of 1990 (Pub. L. 101-336), as amended (42 U.S.C. 12101, et seq.), which prohibits discrimination on the basis of disabilities (and 49 CFR Part 27); (d) the Age Discrimination Act of 1975, as amended (42 U.S.C. 6101-6107), which prohibits discrimination on the basis of age; (e) the Civil Rights Restoration Act of 1987 (Pub. L. 100-259), which requires Federal-aid recipients and all subrecipients to prevent discrimination and ensure nondiscrimination in all of their programs and activities; (f) the Drug Abuse Office and Treatment Act of 1972 (Pub. L. 92-255), as amended, relating to nondiscrimination on the basis of drug abuse; (g) the comprehensive Alcohol Abuse and Alcoholism Prevention, Treatment and Rehabilitation Act of 1970 (Pub. L. 91-616), as amended, relating to nondiscrimination on the basis of alcohol abuse or alcoholism: (h) Sections 523 and 527 of the Public Health Service Act of 1912, as amended (42 U.S.C. 290dd-3 and 290ee-3), relating to confidentiality of alcohol and drug abuse patient records; (i) Title VIII of the Civil Rights Act of 1968, as amended (42 U.S.C. 3601, et seq.), relating to nondiscrimination in the sale, rental or financing of housing; (j) any other nondiscrimination provisions in the specific statute(s) under which application for Federal assistance is being made: and (k) the requirements of any other nondiscrimination statute(s) which may apply to the application.

THE DRUG-FREE WORKPLACE ACT OF 1988 (41 U.S.C. 8103)

The State will provide a drug-free workplace by:

• Publishing a statement notifying employees that the unlawful manufacture, distribution, dispensing, possession or use of a controlled substance is prohibited in the grantee's workplace and specifying the actions that will be taken against employees for violation of such prohibition;

• Establishing a drug-free awareness program to inform employees about:

- o The dangers of drug abuse in the workplace.
- o The grantee's policy of maintaining a drug-free workplace.
- o Any available drug counseling, rehabilitation, and employee assistance programs.

o The penalties that may be imposed upon employees for drug violations occurring in the workplace.

o Making it a requirement that each employee engaged in the performance of the grant be given a copy of the statement required by paragraph (a).

• Notifying the employee in the statement required by paragraph (a) that, as a condition of employment under the grant, the employee will—

o Abide by the terms of the statement.

o Notify the employer of any criminal drug statute conviction for a violation occurring in the workplace no later than five days after such conviction.

• Notifying the agency within ten days after receiving notice under subparagraph (d)(2) from an employee or otherwise receiving actual notice of such conviction.

• Taking one of the following actions, within 30 days of receiving notice under subparagraph (d)(2), with respect to any employee who is so convicted—

o Taking appropriate personnel action against such an employee, up to and including termination.

o Requiring such employee to participate satisfactorily in a drug abuse assistance or rehabilitation program approved for such purposes by a Federal, State, or local health, law enforcement, or other appropriate agency.

• Making a good faith effort to continue to maintain a drug-free workplace through implementation of all of the paragraphs above.

BUY AMERICA ACT

(APPLIES TO SUBRECIPIENTS AS WELL AS STATES)

The State will comply with the provisions of the Buy America Act (49 U.S.C. 5323(j)), which contains the following requirements:

Only steel, iron and manufactured products produced in the United States may be purchased with Federal funds unless the Secretary of Transportation determines that such domestic purchases would be inconsistent with the public interest, that such materials are not reasonably available and of a satisfactory quality, or that inclusion of domestic materials will increase the cost of the overall project contract by more than 25 percent. Clear justification for the purchase of non-domestic items must be in the form of a waiver request submitted to and approved by the Secretary of Transportation.

POLITICAL ACTIVITY (HATCH ACT)

(APPLIES TO SUBRECIPIENTS AS WELL AS STATES)

The State will comply with provisions of the Hatch Act (5 U.S.C. 1501-1508) which limits the political activities of employees whose principal employment activities are funded in whole or in part with Federal funds.

CERTIFICATION REGARDING FEDERAL LOBBYING

(APPLIES TO SUBRECIPIENTS AS WELL AS STATES)

Certification for Contracts, Grants, Loans, and Cooperative Agreements

The undersigned certifies, to the best of his or her knowledge and belief, that:

1. No Federal appropriated funds have been paid or will be paid, by or on behalf of the undersigned, to any person for influencing or attempting to influence an officer or employee of any agency, a Member of Congress, an officer or employee of Congress, or an employee of a Member of Congress in connection with the awarding of any Federal

contract, the making of any Federal grant, the making of any Federal loan, the entering into of any cooperative agreement, and the extension, continuation, renewal, amendment, or modification of any Federal contract, grant, loan, or cooperative agreement.

2. If any funds other than Federal appropriated funds have been paid or will be paid to any person for influencing or attempting to influence an officer or employee of any agency, a Member of Congress, an officer or employee of Congress, or an employee of a Member of Congress in connection with this Federal contract, grant, loan, or cooperative agreement, the undersigned shall complete and submit Standard Form-LLL, "Disclosure Form to Report Lobbying," in accordance with its instructions.

3. The undersigned shall require that the language of this certification be included in the award documents for all sub-award at all tiers (including subcontracts, subgrants, and contracts under grant, loans, and cooperative agreements) and that all subrecipients shall certify and disclose accordingly.

This certification is a material representation of fact upon which reliance was placed when this transaction was made or entered into. Submission of this certification is a prerequisite for making or entering into this transaction imposed by section 1352, title 31, U.S. Code. Any person who fails to file the required certification shall be subject to a civil penalty of not less than \$10,000 and not more than \$100,000 for each such failure.

RESTRICTION ON STATE LOBBYING

(APPLIES TO SUBRECIPIENTS AS WELL AS STATES)

None of the funds under this program will be used for any activity specifically designed to urge or influence a State or local legislator to favor or oppose the adoption of any specific legislative proposal pending before any State or local legislative body. Such activities include both direct and indirect (e.g., "grassroots") lobbying activities, with one exception. This does not preclude a State official whose salary is supported with NHTSA funds from engaging in direct communications with State or local legislative officials, in accordance with customary State practice, even if such communications urge legislative officials to favor or oppose the adoption of a specific pending legislative proposal.

CERTIFICATION REGARDING DEBARMENT AND SUSPENSION

(APPLIES TO SUBRECIPIENTS AS WELL AS STATES)

Instructions for Primary Certification

1. By signing and submitting this proposal, the prospective primary participant is providing the certification set out below.

2. The inability of a person to provide the certification required below will not necessarily result in denial of participation in this covered transaction. The prospective participant shall submit an explanation of why it cannot provide the certification set out below. The certification or explanation will be considered in connection with the department or agency's determination whether to enter into this transaction. However, failure of the prospective primary participant to furnish a certification or an explanation shall disqualify such person from participation in this transaction.

3. The certification in this clause is a material representation of fact upon which reliance was placed when the department or agency determined to enter into this transaction. If it is later determined that the prospective primary participant knowingly rendered an erroneous certification, in addition to other remedies available to the Federal Government, the department or agency may terminate this transaction for cause or default.

4. The prospective primary participant shall provide immediate written notice to the department or agency to which this proposal is submitted if at any time the prospective primary participant learns its certification was erroneous when submitted or has become erroneous by reason of changed circumstances.

5. The terms covered transaction, debarred, suspended, ineligible, lower tier covered transaction, participant, person, primary covered transaction, principal, proposal, and voluntarily excluded, as used in this clause, have the meaning set out in the Definitions and coverage sections of 49 CFR Part 29. You may contact the department or agency to which this proposal is being submitted for assistance in obtaining a copy of those regulations.

6. The prospective primary participant agrees by submitting this proposal that, should the proposed covered transaction be entered into, it shall not knowingly enter into any lower tier covered transaction with a person who is proposed for debarment under 48 CFR Part 9, subpart 9.4, debarred, suspended, declared ineligible, or voluntarily excluded from participation in this covered transaction, unless authorized by the department or agency entering into this transaction.

7. The prospective primary participant further agrees by submitting this proposal that it will include the clause titled "Certification Regarding Debarment, Suspension, Ineligibility and Voluntary Exclusion-Lower Tier Covered Transaction," provided by the department or agency entering into this covered transaction, without modification, in all lower tier covered transactions and in all solicitations for lower tier covered transactions.

8. A participant in a covered transaction may rely upon a certification of a prospective participant in a lower tier covered transaction that it is not proposed for debarment under 48 CFR Part 9, subpart 9.4, debarred, suspended, ineligible, or voluntarily excluded from the covered transaction, unless it knows that the certification is erroneous. A participant may decide the method and frequency by which it determines the eligibility of its principals. Each participant may, but is not required to, check the list of Parties Excluded from Federal Procurement and Non-procurement Programs.

9. Nothing contained in the foregoing shall be construed to require establishment of a system of records in order to render in good faith the certification required by this clause. The knowledge and information of a participant is not required to exceed that which is normally possessed by a prudent person in the ordinary course of business dealings.

10. Except for transactions authorized under paragraph 6 of these instructions, if a participant in a covered transaction knowingly enters into a lower tier covered transaction with a person who is proposed for debarment under 48 CFR Part 9, subpart 9.4, suspended, debarred, ineligible, or voluntarily excluded from participation in this transaction, in addition to other remedies available to the Federal Government, the department or agency may terminate this transaction for cause or default.

Certification Regarding Debarment, Suspension, and Other Responsibility Matters-Primary Covered Transactions

(1) The prospective primary participant certifies to the best of its knowledge and belief, that its principals:

(a) Are not presently debarred, suspended, proposed for debarment, declared ineligible, or voluntarily excluded by any Federal department or agency;

(b) Have not within a three-year period preceding this proposal been convicted of or had a civil judgment rendered against them for commission of fraud or a criminal offense in connection with obtaining, attempting to obtain, or performing a public (Federal, State or

local) transaction or contract under a public transaction; violation of Federal or State antitrust statutes or commission of embezzlement, theft, forgery, bribery, falsification or destruction of record, making false statements, or receiving stolen property;

(c) Are not presently indicted for or otherwise criminally or civilly charged by a governmental entity (Federal, State or Local) with commission of any of the offenses enumerated in paragraph (1)(b) of this certification; and

(d) Have not within a three-year period preceding this application/proposal had one or more public transactions (Federal, State, or local) terminated for cause or default.

(2) Where the prospective primary participant is unable to certify to any of the Statements in this certification, such prospective participant shall attach an explanation to this proposal.

Instructions for Lower Tier Certification

1. By signing and submitting this proposal, the prospective lower tier participant is providing the certification set out below.

2. The certification in this clause is a material representation of fact upon which reliance was placed when this transaction was entered into. If it is later determined that the prospective lower tier participant knowingly rendered an erroneous certification, in addition to other remedies available to the Federal government, the department or agency with which this transaction originated may pursue available remedies, including suspension and/or debarment.

3. The prospective lower tier participant shall provide immediate written notice to the person to which this proposal is submitted if at any time the prospective lower tier participant learns that its certification was erroneous when submitted or has become erroneous by reason of changed circumstances.

4. The terms covered transaction, debarred, suspended, ineligible, lower tier covered transaction, participant, person, primary covered transaction, principal, proposal, and voluntarily excluded, as used in this clause, have the meanings set out in the Definition and Coverage sections of 49 CFR Part 29. You may contact the person to whom this proposal is submitted for assistance in obtaining a copy of those regulations.

5. The prospective lower tier participant agrees by submitting this proposal that, should the proposed covered transaction be entered into, it shall not knowingly enter into any lower tier covered transaction with a person who is proposed for debarment under 48 CFR Part 9, subpart 9.4, debarred, suspended, declared ineligible, or voluntarily excluded from participation in this covered transaction, unless authorized by the department or agency with which this transaction originated.

6. The prospective lower tier participant further agrees by submitting this proposal that it will include the clause titled "Certification Regarding Debarment, Suspension, Ineligibility and Voluntary Exclusion—Lower Tier Covered Transaction," without modification, in all lower tier covered transactions and in all solicitations for lower tier covered transactions. (See below)

7. A participant in a covered transaction may rely upon a certification of a prospective participant in a lower tier covered transaction that it is not proposed for debarment under 48 CFR Part 9, subpart 9.4, debarred, suspended, ineligible, or voluntarily excluded from the covered transaction, unless it knows that the certification is erroneous. A participant may decide the method and frequency by which it determines the eligibility of its

principals. Each participant may, but is not required to, check the List of Parties Excluded from Federal Procurement and Non-procurement Programs.

8. Nothing contained in the foregoing shall be construed to require establishment of a system of records in order to render in good faith the certification required by this clause. The knowledge and information of a participant is not required to exceed that which is normally possessed by a prudent person in the ordinary course of business dealings.

9. Except for transactions authorized under paragraph 5 of these instructions, if a participant in a covered transaction knowingly enters into a lower tier covered transaction with a person who is proposed for debarment under 48 CFR Part 9, subpart 9.4, suspended, debarred, ineligible, or voluntarily excluded from participation in this transaction, in addition to other remedies available to the Federal government, the department or agency with which this transaction originated may pursue available remedies, including suspension and/or debarment.

Certification Regarding Debarment, Suspension, Ineligibility and Voluntary Exclusion—Lower Tier Covered Transactions:

1. The prospective lower tier participant certifies, by submission of this proposal, that neither it nor its principals is presently debarred, suspended, proposed for debarment, declared ineligible, or voluntarily excluded from participation in this transaction by any Federal department or agency.

2. Where the prospective lower tier participant is unable to certify to any of the statements in this certification, such prospective participant shall attach an explanation to this proposal.

POLICY ON SEAT BELT USE

In accordance with Executive Order 13043, Increasing Seat Belt Use in the United States, dated April 16, 1997, the Grantee is encouraged to adopt and enforce on-the-job seat belt use policies and programs for its employees when operating company-owned, rented, or personally-owned vehicles. The National Highway Traffic Safety Administration (NHTSA) is responsible for providing leadership and guidance in support of this Presidential initiative. For information on how to implement such a program, or statistics on the potential benefits and cost-savings to your company or organization, please visit the Buckle Up America section on NHTSA's Web site at *www.nhtsa.dot.gov.* Additional resources are available from the Network of Employers for Traffic Safety (NETS), a public-private partnership headquartered in the Washington, DC metropolitan area, and dedicated to improving the traffic safety practices of employers and employees. NETS is prepared to provide technical assistance, a simple, user-friendly program kit, and an award for achieving the President's goal of 90 percent seat belt use. NETS can be contacted at 1 (888) 221-0045 or visit its Web site at *www.trafficsafety.org.*

POLICY ON BANNING TEXT MESSAGING WHILE DRIVING

In accordance with Executive Order 13513, Federal Leadership On Reducing Text Messaging While Driving, and DOT Order 3902.10, Text Messaging While Driving, States are encouraged to adopt and enforce workplace safety policies to decrease crashed caused by distracted driving, including policies to ban text messaging while driving company-owned or - rented vehicles, Government-owned, leased or rented vehicles, or privately-owned when on official Government business or when performing any work on or behalf of the Government. States are also encouraged to conduct workplace safety initiatives in a manner commensurate with the size of the business, such as establishment of new rules and programs or re-evaluation of existing programs to prohibit text messaging while driving, and

education, awareness, and other outreach to employees about the safety risks associated with texting while driving.

ENVIRONMENTAL IMPACT

The Governor's Representative for Highway Safety has reviewed the State's Fiscal Year highway safety planning document and hereby declares that no significant environmental impact will result from implementing this Highway Safety Plan. If, under a future revision, this Plan is modified in a manner that could result in a significant environmental impact and trigger the need for an environmental review, this office is prepared to take the action necessary to comply with the National Environmental Policy Act of 1969 (42 U.S.C. 4321, *et seq.*) and the implementing regulations of the Council on Environmental Quality (40 CFR Parts 1500-1517).

SECTION 402 REQUIREMENTS

The political subdivisions of this State are authorized, as part of the State highway safety program, to carry out within their jurisdictions local highway safety programs which have been approved by the Governor and are in accordance with the uniform guidelines promulgated by the Secretary of Transportation. (23 U.S.C. 402(b)(1)(B))

At least 40 percent (or 95 percent, as applicable) of all Federal funds apportioned to this State under 23 U.S.C. 402 for this fiscal year will be expended by or for the benefit of the political subdivision of the State in carrying out local highway safety programs (23 U.S.C. 402(b)(1)(C), 402(h)(2)), unless this requirement is waived in writing.

The State's highway safety program provides adequate and reasonable access for the safe and convenient movement of physically handicapped persons, including those in wheelchairs, across curbs constructed or replaced on or after July 1, 1976, at all pedestrian crosswalks. (23 U.S.C. 402(b)(1)(D))

The State will provide for an evidenced-based traffic safety enforcement program to prevent traffic violations, crashes, and crash fatalities and injuries in areas most at risk for such incidents. (23 U.S.C. 402(b)(1)(E))

The State will implement activities in support of national highway safety goals to reduce motor vehicle related fatalities that also reflect the primary data-related crash factors within the State as identified by the State highway safety planning process, including:

- Participation in the National high-visibility law enforcement mobilizations;
- Sustained enforcement of statutes addressing impaired driving, occupant protection, and driving in excess of posted speed limits;
- An annual statewide seat belt use survey in accordance with 23 CFR Part 1340 for the measurement of State seat belt use rates;
- Development of statewide data systems to provide timely and effective data analysis to support allocation of highway safety resources;
- Coordination of Highway Safety Plan, data collection, and information systems with the State strategic highway safety plan, as defined in 23 U.S.C. 148(a).

(23 U.S.C. 402(b)(1)(F))

The State will actively encourage all relevant law enforcement agencies in the State to follow the guidelines established for vehicular pursuits issued by the International Association of Chiefs of Police that are currently in effect. (23 U.S.C. 402(j))

The State will not expend Section 402 funds to carry out a program to purchase, operate, or maintain an automated traffic enforcement system. (23 U.S.C. 402(c)(4))

I understand that failure to comply with applicable Federal statutes and regulations may subject State officials to civil or criminal penalties and/or place the State in a high risk grantee status in accordance with 49 CFR 18.12.

I sign these Certifications and Assurances based on personal knowledge, after appropriate inquiry, and I understand that the Government will rely on these representations in awarding grant funds.

Signature Governor's Representative for Highway Safety

6.3014 Date

John Born Printed name of Governor's Representative for Highway Safety

FFY 2015 Sub-Grantee Certifications and Assurances

The following terms and conditions must be met in order to obtain and conduct a federallyfunded traffic safety program. Upon approval of this grant award, these terms and conditions will become a part of the executed agreement. The term "sub-grantee" refers to the Administering Agency of the project.

1.) Agreement

Any inconsistencies between agreements and any attached documents shall be resolved in favor of the most current revised agreement on the online system, which shall be the controlling document. All activities conducted under this grant program must address problem ID as shown in the county profile and be data driven and evidence-based. "Countermeasures That Work" must be used to determine the work plan activities to achieve the goals of the grant.

2.) Legislative Authority

The Authorizing Official shall obtain the legal legislative authority necessary to implement the activity, to make expenditures and to receive funds, as set forth by this agreement.

3.) Nondiscrimination

The sub-grantee and any sub-contractors (if applicable) shall comply with affirmative action as required by the Ohio Department of Public Safety/Ohio State Highway Patrol (OSHP) program policies and procedures and federal/state regulations. These include but are not limited to: (a) Title VI of the Civil Rights Act of 1964 (Pub. L. 88-352(, which prohibits discrimination on the basis of race, color or national origin (and 49 CFR Part 21); (b) Title IX of the Education Amendments of 1972, as amended (20 U.S.C. 1681 -1683 and 1685-1686), which prohibits discrimination on the basis of sex; (c) Section 504 of the Rehabilitation Act of 1973, as amended (29 U.S.C. 794), and the Americans with Disabilities Act of 1990 (Pub. L. 101-336), as amended (42 U.S.C. 12101, et seq.), which prohibits discrimination on the basis of disabilities (and 49 CFR Part 27); (d) the Age Discrimination Act of 1975, as amended (42 U.S.C. 6101-6107), which prohibits discrimination on the basis of age; (3) the Civil Rights Restoration Act of 1987 (Pub. L. 100-259), which requires Federal-aid recipients and all subrecipients to prevent discrimination and ensure nondiscrimination in all of their programs and activities; (f) the Drug Abuse Office and Treatment Act of 1972 (Pub. L. 92-255), as amended, relating to nondiscrimination on the basis of drug abuse; (g) the comprehensive Alcohol Abuse and Alcoholism Prevention, Treatment and Rehabilitation Act of 1970 (Pub. L. 91-616(, as amended, relating to nondiscrimination on the basis of alcohol abuse or alcoholism; (h) Sections 523 and 527 of the Public Health Service Act of 1912, as amended (42 U.S.C.290dd-3 and 290ee-3), relating to confidentiality of alcohol and drug abuse patient records; (i) Title VIII of the Civil Rights Act of 1968, as amended (42 U.S.C. 3601, et seq.), relating to nondiscrimination in the sale, rental or financing of housing; (i) any other nondiscrimination provisions in the specific statute(s) under which application for Federal assistance is being made; and (k) the requirements of any other nondiscrimination statute(s) which may apply to the application.

4.) The Drug-Free Workplace Act of 1988 (41 U.S.C. 8103)

The sub-grantee will provide a drug-free workplace by:

- A.) Publishing a statement notifying employees that the unlawful manufacture, distribution, dispensing, possession or use of a controlled substance is prohibited in the sub-grantee's workplace and specifying the actions that will be taken against employees for violation of such prohibition;
- B.) Establishing a drug-free awareness program to inform employees about:
 - a. The dangers of drug abuse in the workplace.
 - b. The sub-grantee's policy of maintaining a drug-free workplace.
 - c. Any available drug counseling, rehabilitation, and employee assistance programs.
 - d. The penalties that may be imposed upon employees for drug violations occurring in the workplace.
 - e. Making it a requirement that each employee engaged in the performance of the grant be given a copy of the statement required by paragraph (a).
- C.) Notifying the employee in the statement required by paragraph (A) that, as a condition of employment under the grant, the employee will:
 - a. Abide by the terms of the statement.
 - b. Notify the employer of any criminal drug statute conviction for a violation occurring in the workplace no later than five days after such conviction.
- D.) Notifying the agency within ten days after receiving notice under subparagraph (C)(b) from an employee or otherwise receiving actual notice of such conviction.
- E.) Taking one of the following actions, within 30 days of receiving notice under subparagraph (C)(b), with respect to any employee who is so convicted:
 - a. Taking appropriate personnel action against such an employee, up to and including termination.
 - b. Requiring such employee to participate satisfactorily in a drug abuse assistance or rehabilitation program approved for such purposes by federal, state, or local health, law enforcement, or other appropriate agency.
- F.) Making a good faith effort to continue to maintain a drug-free workplace through implementation of all of the paragraphs above.

5.) Buy America Act

The sub-grantee will comply with the provisions of the Buy America Act (49 U.S.C. 5323(j)) which contains the following requirements:

Only steel, iron and manufactured products produced in the United States may be purchased with federal funds unless the Secretary of Transportation determines that such domestic purchases would be inconsistent with the public interest; that such materials are not reasonably available and of a satisfactory quality; or that inclusion of domestic materials will increase the cost of the overall project contract by more than 25 percent. Clear justification for the purchase on non-domestic items must be in the form of a waiver request submitted to and approved by the Secretary of Transportation.

6.) Political Activity (Hatch Act)

The sub-grantee will comply, as applicable, with provision of the Hatch Act (5 U.S.C. 1501-1508) which limits the political activities of employees whose principal employment activities are funded in whole or in part with federal funds.

7.) Certification Regarding Federal Lobbying

- A.) No federal appropriated funds have been paid or will be paid, by or on behalf of the undersigned, to any person for influencing or attempting to influence an officer or employee of any agency, a Member of Congress, and officer or employee of Congress, or an employee of a Member of Congress in connection with the awarding of any federal contract, the making of any federal grant, the making of any federal loan, the entering into of any cooperative agreement, and the extension, continuation, renewal, amendment, or modifications of any federal contract, grant, loan, or cooperative agreement.
- B.) If any funds other than federal appropriated funds have been paid or will be paid to any person for influencing or attempting to influence and officer or employee of any agency, a Member of Congress, an officer or employee of Congress, or an employee of a Member of Congress in connection with this federal contract, grant, loan, or cooperative agreement, the undersigned shall complete and submit Standard Form-LLL, "Disclosure Form to Report Lobbying," in accordance with its instructions.
- C.) The undersigned shall require that the language of this certification be included in the award documents for all sub-awards at all tiers (including sub-contracts, subgrants, and contracts under grant, loans, and cooperative agreements) and that all sub-recipients shall certify and disclose accordingly.

This certification is a material representation of fact upon which reliance was placed when this transaction was made or entered into. Submission of this certification is a prerequisite for making or entering into this transaction imposed by section 1352, title 31, U.S. Code. Any person who fails to file the required certification shall be subject to a civil penalty of no less than \$10,000 and not more than \$100,000 for each such failure.

8.) Restriction on State Lobbying

None of the funds under this program will be used for any activity specifically designed to urge or influence a state or local legislator to favor or oppose the adoption of any specific legislative proposal pending before any state or local legislative body. Such activities include both direct and indirect (e.g., "grassroots") lobbying activities, with one exception. This does not preclude a state official whose salary is supported with NHTSA funds from engaging in direct communications with state or local legislative officials, in accordance with customary state practice, even if such communications urge legislative officials to favor or oppose the adoption of a specific pending legislative proposal.

9.) Certification Regarding Debarment and Suspension Instructions for Primary Certification

- A.) By signing and submitting this proposal, the prospective primary participant is providing the certification set out below.
- B.) The inability of a person to provide the certification required below will not necessarily result in denial of participation in this covered transaction. The prospective participant shall submit an explanation of why it cannot provide the certification set out below. The certification or explanation will be considered in connection with the department or agency's determination whether to enter into this transaction. However, failure of the prospective primary participant to furnish a certification or an explanation shall disqualify such person from participation in this transaction.
- C.) The certification in this clause is a material representation of fact upon which reliance was placed when the department or agency determined to enter into this transaction. If it is later determined that the prospective primary participant knowingly rendered an erroneous certification, in addition to other remedies available to the Federal Government, the department or agency may terminate this transaction for cause or default.
- D.) The prospective primary participant shall provide immediate written notice to the department or agency to which this proposal is submitted if at any time the prospective primary participant learns its certification was erroneous when submitted or has become erroneous by reason of changed circumstances.
- E.) The terms covered transaction, debarred, suspended, ineligible, lower tier covered transaction, participant, person, primary covered transaction, principal, proposal, and voluntarily excluded, as used in this clause, have the meaning set out in the Definitions and Coverage sections of 49 CFR Part 29. You may contact the department or agency to which this proposal is being submitted for assistance in obtaining a copy of those regulations.
- F.) The prospective primary participant agrees by submitting this proposal that, should the proposed covered transaction be entered into, it shall not knowingly enter into any lower tier covered transaction with a person who is proposed for debarment under 48 CFR Part 9, subpart 9.4, debarred, suspended, declared ineligible, or voluntarily excluded from participation in this covered transaction, unless authorized by the department or agency entering into this transaction.
- G.) The prospective primary participant further agrees by submitting this proposal that it will include the clause titled "Certification Regarding Debarment, Suspension, Ineligibility and Voluntary Exclusion-Lower Tier Covered Transaction," provided by the department or agency entering into this covered transaction, without modification, in all lower tier covered transactions and in all solicitations for lower tier covered transactions.
- H.) A participant in a covered transaction may rely upon a certification of a prospective participant in a lower tier covered transaction that it is not proposed for debarment under 48 CFR Part 9, subpart 9.4, debarred, suspended, ineligible, or voluntarily excluded from the covered transaction, unless it knows that the certification is

erroneous. A participant may decide the method and frequency by which it determines the eligibility of its principals. Each participant may, but is not required to, check the list of Parties Excluded from Federal Procurement and Non-procurement Programs.

- I.) Nothing contained in the foregoing shall be construed to require establishment of a system of records in order to render in good faith the certification required by this clause. The knowledge and information of a participant is not required to exceed that which is normally possessed by a prudent person in the ordinary course of business dealings.
- J.) Except for transactions authorized under paragraph F of these instructions, if a participant in a covered transaction knowingly enters into a lower tier covered transaction with a person who is proposed for debarment under 48 CFR Part 9, subpart 9.4, suspended, debarred, ineligible, or voluntarily excluded from participation in this transactions, in addition to other remedies available to the Federal Government, the department or agency may terminate this transaction for cause or default.

<u>Certification Regarding Debarment, Suspension, and Other Responsibility Matters-</u> <u>Primary Covered Transactions:</u>

- A.) The prospective primary participant certifies to the best of its knowledge and belief, that its principals:
 - a. Are not presently debarred, suspended, proposed for debarment, declared ineligible, or voluntarily excluded by any federal department or agency;
 - b. Have not within a three-year period preceding this proposal been convicted of or had a civil judgment rendered against them for commission of fraud or a criminal offense in connection with obtaining, attempting to obtain, or performing a public (federal, state or local) transaction or contract under a public transaction; violation of federal or state antitrust statutes or commission of embezzlement, theft, forgery, bribery, falsification or destruction of record, making false statements, or receiving stolen property;
 - c. Are not presently indicted for or otherwise criminally or civilly charged by a governmental entity (federal, state or local) with commission of any of the offenses enumerated in paragraph (A)(b) of this certification; and
 - d. Have not within a three-year period preceding this application/proposal had one or more public transactions (federal, state, or local) terminated for cause or default.
- B.) Where the prospective primary participant is unable to certify to any of the statements in this certification, such prospective participant shall attach an explanation to this proposal.

Instructions for Lower Tier Certification

- A.) By signing and submitting this proposal, the prospective lower tier participant is providing the certification set out below.
- B.) The certification in this clause is a material representation of fact upon which reliance was placed when this transaction was entered into. If it is later determined that the prospective lower tier participant knowingly rendered an erroneous

certification, in addition to other remedies available to the federal government, the department or agency with which this transaction originated may pursue available remedies, including suspension and/or debarment.

- C.) The prospective lower tier participant shall provide immediate written notice to the person to which this proposal is submitted if at any time the prospective lower tier participant learns that its certification was erroneous when submitted or has become erroneous by reason of changed circumstances.
- D.) The terms covered transaction, debarred, suspended, ineligible, lower tier covered transaction, participant, person, primary covered transaction, principal, proposal, and voluntarily excluded, as used in this clause, have the meanings set out in the Definition and Coverage sections of 49 CFR Part 29. You may contact the person to whom this proposal is submitted for assistance in obtaining a copy of those regulations.
- E.) The prospective lower tier participant agrees by submitting this proposal that, should the proposed covered transaction be entered into, it shall not knowingly enter into any lower tier covered transaction with a person who is proposed for debarment under 48 CFR Part 9, subpart 9.4, debarred, suspended, declared ineligible, or voluntarily excluded from participation in this covered transaction, unless authorized by the department or agency with which this transaction originated.
- F.) The prospective lower tier participant further agrees by submitting this proposal that it will include the clause titled "Certification Regarding Debarment, Suspension, Ineligibility and Voluntary Exclusion – Lower Tier Covered Transactions," without modification, in all lower tier covered transactions and in all solicitations for lower tier covered transactions. (See below)
- G.) A participant in a covered transaction may rely upon a certification of a prospective participant in a lower tier covered transaction that it is not proposed for debarment under 48 CFR Part 9, subpart 9.4, debarred, suspended, ineligible, or voluntarily excluded from the covered transaction, unless it knows that the certification is erroneous. A participant may decide the method and frequency by which it determines the eligibility of its principals. Each participant may, but is not required to, check the List of Parties Excluded from Federal Procurement and Non-procurement Programs.
- H.) Nothing contained in the foregoing shall be construed to require establishment of a system of records in order to render in good faith the certification required by this clause. The knowledge and information of a participant is not required to exceed that which is normally possessed by a prudent person in the ordinary course of business dealings.
- I.) Except for transactions authorized under paragraph E of these instructions, if a participant in a covered transaction knowingly enters into a lower tier covered transaction with a person who is proposed for debarment under 48 CFR Part 9, subpart 9.4, suspended, debarred, ineligible, or voluntarily excluded from participation in this transactions, in addition to other remedies available to the

federal government, the department or agency with which this transaction originated may pursue available remedies, including suspension and/or debarment.

<u>Certification Regarding Debarment, Suspension, Ineligibility and Voluntary Exclusion –</u> <u>Lower Tier Covered Transactions:</u>

- A.) The prospective lower tier participant certifies, by submission of this proposal, that neither it nor its principals is presently debarred, suspended, proposed for debarment, declared ineligible, or voluntarily excluded from participation in this transaction by any federal department or agency.
- B.) Where the prospective lower tier participant is unable to certify to any of the statements in this certification, such prospective participant shall attach an explanation to this proposal.

10.) Policy on Seat Belt Use

In accordance with Executive Order 13043, Increasing Seat Belt Use in the United States, dated April 16, 1997, the Grantee is encouraged to adopt and enforce on-thejob seat belt use policies and programs for its employees when operating companyowned, rented, or personally-owned vehicles. The National Highway Traffic Safety Administration (NHTSA) is responsible for providing leadership and guidance in support of this Presidential initiative. For information on how to implement such a program, or statistics on the potential benefits and cost-savings to your company or organization, please visit the Buckle Up America section on NHTSA's website at www.nhtsa.dot.gov. Additional resources are available from the Network of Employers for Traffic Safety (NETS), a public-private partnership headquartered in the Washington, D.C. metropolitan area, and dedicated to improving the traffic safety practices of employers and employees. NETS is prepared to provide technical assistance, a simple, user-friendly program kit, and an award for achieving the President's goal of 90 percent seat belt use. NETS can be contacted at 9 (888) 221-0045 or visit its website at 222.trafficsafety.org.

The Administering Agency certifies that an "employee seat belt usage policy" is in place that requires employees to wear seat belts while working on agency business. This policy will be made available for review by OTSO representatives upon request.

11.) Policy to Ban Texting Messaging While Driving

In accordance with Executive Order 13513, Federal Leadership On Reducing Text Messaging While Driving, and DOT Order 3902.10, Text Messaging While Driving, States are encouraged to adopt and enforce workplace safety policies to decrease crashes caused by distracted driving, including policies to ban text messaging while driving company-owned or rented vehicles, Government-owned, leased or rented vehicles, or privately-owned when on official Government business or when performing any work on behalf of the Government. States are also encouraged to conduct workplace safety initiatives in a manner commensurate with the size of the business, such as establishment of new rules and programs or re-evaluation of existing programs to prohibit text messaging while driving, and education, awareness, and other outreach to employees about the safety risks associated with testing while driving.

12.) Environmental Impact

The Governor's Representative for Highway Safety reviews the state's fiscal year highway safety planning document (which includes all individual approved grants) and declares that no significant environmental impact will result from implementing projects listed in the Highway Safety Plan. If, under a future revision, this grant will be modified in such a manner that a project would be instituted that could affect environmental quality to the extent that a review and statement would be necessary, this office is prepared to take the action necessary to comply with the National Environmental Policy Act of 1969 (42 U.S.C. 4321 et seq.) and the implementing regulations of the Council on Environmental Quality (40 CFR Parts 1500-1517).

13.) Limitations

This agreement is a commitment to perform the work identified herein and this authorization is limited to:

- A.) The scope of work performed after the "Authorized to Proceed" and before the "Agreement Termination" dates, as specified in the transmittal letter.
- B.) The scope of work, rates of participations, federal funds, special conditions, and cost category amounts as defined by the Work Plan, Budget, Addendum (as appropriate), and other attachments;
- C.) Actual costs that are incurred in accordance with OMB Circulars A-87, A-21, A-122, 45 CFR Part 74 Appendix E limited to the approved activity.

14.) **Supplanting**

Federal funds must not be used to supplant state or local funds, meaning that federal funds must not be used to replace routine or local expenditures for costs of activities that constitute general expenses required to carry out the overall responsibilities of the sub-grantee and/or its sub-grantees.

15.) **Food**

Costs relating to food for meetings, award banquets, etc. are not allowable.

16.) Pre-Activity

A grant pre-activity is required before any costs can be eligible for reimbursement. OTSO will notify the sub-grantee of the availability of the pre-activity prior to the "Authorized to Proceed Date" in the transmittal letter for the executed agreement. The pre-activity must be reviewed by, but not limited to, the designated project director and fiscal officer. Changes in the project director and/or fiscal officer will required a new pre-activity.

17.) Regional Meetings

Attend regional meetings to coordinate and review activity including current crash data throughout the region to achieve high visibility enforcement and awareness.

18.) Press Release

Each sub-grantee is required to submit a press release to their local media announcing the grant award, including amount and purpose of award. Additional

press releases are required depending on grant type; see Special Conditions beginning on page 22 for additional requirements.

19.) Grant Revisions

Any changes, additions, or deletions to this agreement must be submitted online and approved by OTSO prior to implementing proposed changes. All final revisions to this agreement (either programmatic or fiscal), must be submitted online prior to September 1, 2015. Any requests for revisions after this date will not be approved.

OTSO reserves the right to limit grant amounts at any time based on performance and/or available funding. Any changes made to the executed agreement limiting grant amounts by OTSO shall be made in writing.

20.) Required Personnel

Each proposal/grant is required to have, at a minimum, an authorizing official, a project director and a fiscal officer. See pages 6-7 for a description of each. This information must be kept current. See the help menu on the GRANTS system for directions on how to update/change personnel information.

21.) **GRANTS User Accounts/Password Security**

For security purposes, each person using the GRANTS system must have a separate user name and password. Each account must have its own email account. **Sub-grantee agency personnel must not share passwords with agency staff or ODPS staff.**

22.) Labor Costs

All work (personnel labor costs) reimbursed under this grant must be for actual hours worked. Labor costs based on a percentage of hours worked will not be accepted for reimbursement. Leave hours (i.e., sick, vacation, personal, holiday, etc.) are not reimbursable as direct labor. The employer's share of fringe benefits (i.e., retirement, Workers' Compensation, Medicare, etc.) are eligible for reimbursement. Documentation verifying fringe percentages must be available to the OTSO upon request.

23.) Personnel Activity Reports

Personnel activity reports may be required for any individual working on this federal grant program. These reports, at a minimum, must document date worked, actual activity performed and the number of hours per day to be charged to this agreement. This document must be signed by the individual and his/her immediate supervisor, maintained by the administering agency and submitted as a part of the reimbursement documentation required.

24.) **Sub-Contracts**

All sub-contracts and all purchases made under a sub-contract with any one vendor in excess of a combined total of \$5,000 must be submitted to the OTSO for review prior to their execution and are subject to the same laws, regulations, and policies that govern this agreement. Contracts and procurements must include "Special Provisions" as provided by OTSO. Do not include a specific contractor's name/vendor's name in the proposal/grant.

All supplies, materials, incentives, promotional items, education materials, and/or equipment that are purchased as a part of this sub-contract must be submitted to and approved by OTSO on a Request to Purchase form prior to incurring the cost.

Any training courses must be submitted to and approved by OTSO on a Request to Purchase form prior to scheduling.

25.) Equipment

All non-expendable equipment (i.e., having a useful life of one year or more and cost \$1,000 or more) shall be entered into the OTSO equipment inventory system. All purchased equipment must be used for approved traffic safety activities throughout its useful life. All purchases must be submitted to and approved by OTSO on a Request to Purchase form prior to incurring the cost.

26.) Central Services

Costs for certain operational services provided to an agency on a centralized basis are unallowable. To be eligible for a reimbursement, a cost must be documented with an actual transfer of funds.

27.) Rate/Cost Allocation Charges

Costs that cannot be charged as an actual cost and are charged to a program on a percentage basis (e.g., phone, copies, postage, etc.) can be reimbursed based on a rate/cost allocation plan. Any agency wanting to claim these costs must submit to OTSO a copy of their agency's rate/cost allocation plan showing the following: the list of programs/grants the costs are being distributed between, the percentage being charged to each program/grant, the list of costs being charged (with explanation if not clear), the dollar amount being charged for those costs, and the grand total being charged to the programs/grants. If the rate/cost allocation plan shows more costs than you want to claim on your grant, mark which costs you are claiming on the grant.

28.) Supplies, Materials, Incentives, Promotion Items, Educational Materials

All supplies, materials, incentives, promotional items and educational materials must be used for approved traffic safety activities throughout its useful life. All purchases must be submitted to and approved by the OTSO on a Request to Purchase form prior to incurring the cost. Outreach efforts should be made and materials should be provided to reach the county's ethnic and/or limited English speaking populations.

Alcohol is not allowed to be purchased with funds from this grant.

The sub-grantee must submit a final draft copy of all promotional materials to the OTSO for approval prior to production. In addition:

- A.) All materials shall include federal sponsorship credit and/or disclaimer clauses as directed by the OTSO. The credit line shall state: Funded by U.S. DOT/NHTSA and ODPS.
- B.) All public service announcements funded with federal funds, in whole or in part, must be closed captioned for the hearing impaired.

C.) All data results, reports, equipment, supplies and other materials (including but not limited to electronic versions) developed by the sub-grantee must be available to the ODPS/OTSO upon request.

29.) Request for Bids

OTSO will not reimburse for costs incurred by a sub-grantee for "requests for bids" for any services or purchases.

30.) Travel

Any request for travel and associated costs must be submitted to and approved by OTSO on a Request to Purchase form prior to incurring any travel related costs.

Attendance at any conference/seminar/workshop that charges a registration fee must be submitted to and approved by OTSO on a Request to Purchase form prior to registration. All conferences/seminars/workshops must be traffic safety related; an agenda must be provided to OTSO.

A current travel policy must be submitted with the grant proposal. OTSO will not reimburse for meals provided by the conference. Alcohol is not allowed to be purchased with funds from this grant.

All claims for travel reimbursement must be accompanied by a Conference Workshop Reporting form.

31.) Training

The cost of training personnel for traffic safety purposes may be funded when the training supports both the goals and scope of work of the approved grant program and the goals of the OTSO. All training requests and purchases must be submitted to and approved by OTSO on a Request to Purchase form prior to incurring the cost.

32.) **Program Income**

NHTSA and OTSO encourage grantees/sub-grantees to generate program income. Program income means gross income received by the grantee or sub-grantee directly generated by a grant-supported activity or earned only as a result of the grant agreement during the grant period. Program income may be added to the funds committed to the grant agreement. Program income shall be used to further the objectives of the program area under which it was generated. Program income generated through the federal grant agreement must be properly and accurately documented (e.g., activity generating income, amount generated, how funds were/will be used in support of traffic safety, invoices, etc.). Income will be reviewed during an OTSO grant monitoring visit, and this information must be reported as part of the activity report.

33.) Reimbursement Claims

This agreement will operate on a reimbursement basis only. The administering agency must first incur the costs for approved expenditures and then apply for the reimbursement. Appropriate and accurate documentation will be required for each expense. Claim schedules are set up either monthly or quarterly based on sub-grantees selection on the pre-activity form. Any changes from this schedule must be

made by the sub-grantee in writing. Each sub-grantee must submit reimbursement claims by the due date assigned to the claim in the GRANTS System.

34.) Denial of Costs

OTSO may deny costs for non-compliance with OTSO policies and procedures, terms and conditions and/or federal and state regulations by requesting the cost(s) be removed from the online claim. A written response to all denials must be provided to OTSO within 30 days after the date transmitted to the sub-grantee or the sub-grantee relinquishes all rights to the denied cost(s).

35.) Narrative Progress Reports

The timetable for submission of narrative progress reports will be determined by OTSO. Each sub-grantee must submit progress reports by the due date assigned to the report in the GRANTS System.

36.) Monitoring

Programmatic and fiscal monitoring of grants shall be conducted in accordance with U.S. DOT/NHTSA and OTSO guidelines. Programmatic and fiscal monitoring may include representatives from the federal and/or state government.

37.) Sub-Grantee on Notice

Sub-Grantees that fail to meet performance standards and/or grant requirements may be placed in "Sub-Grantee on Notice" status. This designation will last until an agency satisfies agreed upon requirements. For more information about Sub-Grantee on Notice, contact OTSO.

38.) Final Report and Final Claim

A final comprehensive annual project activity report must be submitted to OTSO by November 1.

- A.) Final reports not received by November 1 will result in a 10 percent penalty deduction to the final claim reimbursement.
- B.) If a final project activity report is received after November 15, the final claim will not be reimbursed.

A properly documented final claim for reimbursement must be submitted to OTSO by November 1.

- A.) Final claims not received by November 1 will result in a 10 percent penalty deduction in final claim reimbursement.
- B.) Final claims received after November 15 will not be reimbursed.

39.) **Records Retention**

All records relating to project activity and/or expenditures must be maintained for review by representatives of the federal or state government for at least three years following the final reimbursement payment.

40.) Management Letter/Audit Report Submission

As a pass-through agency for federal funding, OTSO is required by the Office of Management and Budget (OMB) Circular A-133 Audits of States, Local Governments,

and Non-Profit Organizations to ensure you have met the audit requirements of the circular.

To access the Circular, visit: <u>http://www.whitehouse.gov/omb/circulars/index.html</u>

You are required to retain a copy of your most recent Audit Report, Management Letter and/or Single Audit Report and provide to ODPS/OTSO upon request.

41.) **Termination of Agreement**

Either OTSO or the sub-grantee may terminate this Agreement for any reason by giving the other party 30 days written notice. If the Agreement is cancelled under this provision, OTSO shall reimburse the sub-grantee for approved work completed and documented to that date. Upon termination all data results, reports and other materials developed by the sub-grantee will become the property of OTSO. All of the equipment, materials and/or supplies provided to the sub-grantee for use under this agreement must be returned to OTSO upon request within 30 days of said written notice. Should any change in federal funding adversely affect OTSO's ability to complete the fiscal year's activities, OTSO has the right to revise or terminate the agreement in writing.

42.) End of Grant

If a subsequent grant is not awarded after the end of the grant period, all data results, reports, equipment, supplies and other materials developed by the sub-grantee must be returned to OTSO upon request within 30 days.

Special Conditions

In addition to Terms and Conditions # 1 – 42, the following Special Conditions apply to OVI Task Forces (OVITF), Selective Traffic Enforcement Program (STEP), Impaired Driving Enforcement Program (IDEP), Safe Communities (SC) and General (GG) grant awards:

Selective Traffic Enforcement Program/Impaired Driving Enforcement Program/OVI Task Forces

43.) Enforcing Seat Belt Laws

The agency will enforce all seat belt and child restraint laws on all traffic stops made under this grant.

44.) Site Selection

Justification for sites selected for enforcement activities must be documented and maintained as a part of the sub-grantee's file for this agreement.

45.) Training Certification

The sub-grantee must assure that all enforcement personnel involved in approved overtime enforcement-related activities are certified in the following type(s) of training, as appropriate:

Alcohol-related traffic enforcement – (Arresting officer only): Standard Field Sobriety Testing (SFST)

Speed management-related traffic enforcement – Electronic Speed Measuring Device Training (ESMD)

46.) Mandatory Blitzes

Funding for all OTSO identified blitzes must be used for saturation patrols and OVI checkpoints only. Directing traffic, conducting parking detail at events, crash investigations, any non-traffic safety related activities, or any activities not identified in scope of work or work plan are not reimbursable activities.

47.) National Enforcement Campaigns

All agencies utilizing overtime enforcement funds from OTSO are required to participate in the "Click It or Ticket" (CIOT) mobilization and the "Drive Sober or Get Pulled Over" (DSOGPO) alcohol crackdown.

Scheduled dates for the national enforcement campaigns are:

CIOT: May 18 – May 31, 2015

DSOGPO: August 21 – September 7, 2015

48.) Press Releases

In addition to the grant award press release, OVI Task Forces are required to conduct three press conference events (one in coordination with the Drive Sober or Get Pulled Over alcohol crackdown), promote the task force through press releases and publicize checkpoints as required by law. STEP and IDEP must attempt to publicize its local efforts during each blitz and national enforcement campaign prior to the enforcement activity and again with the results of the enforcement effort. OTSO will provide media toolkits for the blitzes and enforcement campaigns to assist with these efforts.

49.) Enforcement Hours Eligibility

Direct labor hours expended in traffic safety enforcement programs must be over and above the normal active pay status work week as defined in the sub-grantee's current labor agreement or departmental policy. Part-time permanent staff members are eligible for funding, with prior approval by OTSO. Only one officer per patrol car will be funded as part of traffic enforcement grants. All full time officers working on the OTSO grant must be paid their actual overtime hourly rate.

50.) Monthly Enforcement Reports

Whether or not a sub-grantee conducts grant-related activity, each sub-grantee must submit an enforcement report monthly. The monthly enforcement report must be submitted online to OTSO by the 15th calendar day of the following month. Failure to submit these reports in a timely manner will cause a delay in payment of claims, may jeopardize funding for present and future projects and may result in being placed in "Sub-Grantee on Notice" status.

51.) Transportation Costs

OTSO will reimburse a maximum of five percent (dollars) of direct labor costs (saturation patrol and checkpoint hours for both the lead and participating agencies) for the agency to put towards fuel/transportation costs. Do not include coordination or education costs in the labor costs. Mileage logs, receipts, etc. are not required to be submitted with reimbursement claims, but must be maintained by the agency for auditing purposes.

52.) Education Efforts

OTSO will reimburse for hour/costs spent towards education efforts. These efforts can be used towards educating students, the general public at events, or officers and must be consistent with problem identification. Education efforts must be submitted to and approved by OTSO on a Request to Purchase form prior to incurring any costs. A total of five percent (dollars) of direct labor costs (saturation patrol and checkpoint hours for both the lead and participating agencies) will be allowed towards education efforts. Do not include coordination costs in the labor costs.

OVI Task Forces Only

53.) Participating Law Enforcement Agencies

Participating law enforcement agencies performing activity under this grant must be paid for activity performed before reimbursement will be paid to the lead agency.

54.) **Documentation for Overtime Activity with Participating Agencies**

Documentation (check numbers, EFT, or DD) that the lead agency paid participating agencies working under the grant must be provided. Additional information may be requested.

Safe Communities

55.) Coalition Meetings

Safe Communities programs must conduct a minimum of four coalition meetings during the grant period. Copies of signature rosters and the coalition meeting agenda must be kept on file and made available during an OTSO grant monitoring visit.

56.) Kick-Off Events

Each Safe Communities program is required to conduct a "Click It or Ticket" and a "Drive Sober or Get Pulled Over" kick-off event. Each Safe Communities must conduct their own event in their own county. The CIOT event must be no earlier than May 11, 2015 and no later than May 22, 2015. The DSOGPO event must be no earlier than August 14, 2015 and no later than August 28, 2015. These events must include participation, at a minimum, by your coalition members, local law enforcement, community leaders, and the media. Additional participation in an adjacent county's event will be considered on a case by case basis.

57.) Fatal Crash Data Review Committee

A Fatal Data Review Committee will meet in any quarter that a fatality has been reported in the county to review fatal crash reports to identify patterns or trends that could increase impact of traffic safety countermeasures.

58.) Reporting of Fatality Information

In order for communities to be kept informed on fatal crashes occurring in their areas, each Safe Communities program is required to report to their local media, at least quarterly, on the fatal crashes occurring in the communities. This notification will be structured similar to a template developed by OTSO. Notification shall be sent to the media no later than the 15th of the month following the ending quarter. For example: Fatalities occurring in October, November and December must be reported by January

15th. Media can include: television, radio, newspapers, etc. Copies of these releases must be kept in file and will be subject to review by OTSO.

59.) Monthly Activity Report

Each sub-grantee must submit online monthly reports by the 15th calendar day of the following month.

60.) **Personnel Activity Reports**

Personnel activity reports are required for all individuals working on this federal grant program. These reports, at a minimum, must document date worked, actual activity performed and the number of hours per day to be charged to this agreement. This document must be signed by the individual and his/her immediate supervisor. It must be included as a part of the reimbursement documentation.

61.) Self-sufficiency

All Safe Communities programs must work towards self-sufficiency. Efforts to work towards this goal should be reported in activity reports, but as a minimum in the final comprehensive annual activity report.

General Grants

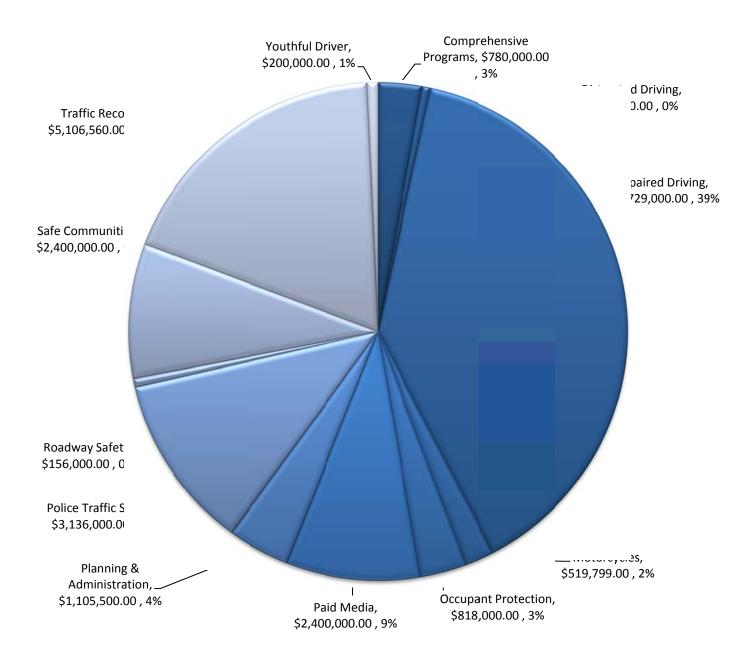
62.) **Personnel Activity Reports**

Personnel activity reports are required for all individuals working on this federal grant program. These reports, at a minimum, must document date worked, actual activity performed and the number of hours per day to be charged to this agreement. This document is to be signed by the individual and his/her immediate supervisor. It must be included as a part of the reimbursement documentation.

Appendix B - HSP Cost Summary -- HS 217

Program Area	Project	Description	Prior Approved Program	State Funds	Previous Balance	Incre/(Decre)	Current Balance	Share to Local
NHTSA								
NHTSA 40								
	and Administration		¢ 00	¢4 405 500 00	¢ 00	¢4.405.500.00	¢4 405 500 00	¢ 00
	A-2015-00-00-00 and Administration		\$.00	\$1,105,500.00	\$.00	\$1,105,500.00	\$1,105,500.00	\$.00
rianning	Total		\$.00	\$1,105,500.00	\$.00	\$1,105,500.00	\$1,105,500.00	\$.00
Motorcycle	-							
	C-2015-00-00-00		\$.00	\$1,026,375.00	\$.00	\$50,000.00	\$50,000.00	\$50,000.00
	orcycle Safety Total		\$.00	\$1,026,375.00	\$.00	\$50,000.00	\$50,000.00	\$50,000.00
	Protection	[• ·		
_	P-2015-00-00-00		\$.00	\$379,500.00	\$.00	\$150,000.00	\$150,000.00	\$150,000.00
	Dccupant Protection flic Services		\$.00	\$379,500.00	\$.00	\$150,000.00	\$150,000.00	\$150,000.00
	F-2015-00-00-00		\$.00	\$449,625.00	\$.00	\$3,136,000.00	\$3,136,000.00	\$1,854,000.00
	raffic Services Total		\$.00	\$449,625.00	\$.00 \$.00	\$3,136,000.00	\$3,136,000.00	\$1,854,000.00
	ty Traffic Safety Project	ct	<i>QIOO</i>	¢110,020100	¢.00	\$6,100,000,000	\$0,100,000100	¢ 1,00 1,000100
	P-2015-00-00-00		\$.00	\$.00	\$.00	\$780,000.00	\$780,000.00	\$.00
Comn	nunity Traffic Safety		\$.00	\$.00	\$.00	\$780,000.00	\$780,000.00	\$.00
Deerter	Total		φ.00	φ.00	φ.00	<i>ψ</i> , 00,000.00	φ. 00,000.00	φ.00
Roadway	Safety S-2015-00-00-00		\$.00	\$.00	\$.00	¢156,000,00	\$156,000.00	¢150,000,00
	oadway Safety Total		\$.00 \$.00	\$.00 \$.00	\$.00 \$.00	\$156,000.00 \$156,000.00	\$156,000.00 \$156,000.00	\$156,000.00 \$156,000.00
Safe Com	, ,		\$.00	\$.00	φ . 00	\$150,000.00	\$150,000.00	\$150,000.00
	A-2015-00-00-00		\$.00	\$.00	\$.00	\$2,400,000.00	\$2,400,000.00	\$2,400,000.00
I	Communities Total		\$.00	\$.00	\$.00	\$2,400,000.00	\$2,400,000.00	\$2,400,000.00
Paid Adve	rtising		· · · · ·				. , ,	. , ,
PN	M-2015-00-00-00		\$.00	\$.00	\$.00	\$400,000.00	\$400,000.00	\$.00
Pa	id Advertising Total		\$.00	\$.00	\$.00	\$400,000.00	\$400,000.00	\$.00
Distracted	-							
	D-2015-00-00-00		\$.00	\$.00	\$.00	\$150,000.00	\$150,000.00	\$150,000.00
	racted Driving Total		\$.00	\$.00	\$.00	\$150,000.00	\$150,000.00	\$150,000.00
	ty Program SP-2015-00-00-00		¢ 00	¢ 00	¢ 00	¢450,000,00	¢450.000.00	¢ 00
	een Safety Program		\$.00 \$.00	\$.00 \$.00	\$.00 \$.00	\$150,000.00 \$150,000.00	\$150,000.00 \$150,000.00	\$.00 \$.00
•	een Salety Program			ş.00	\$.00	\$150,000.00	\$150,000.00	
	NHTSA 402 Total		\$.00	\$2,961,000.00	\$.00	\$8,477,500.00	\$8,477,500.00	\$4,760,000.00
408 Data P	Program SAFETEA-LU	1						
KS	9-2015-00-00-00		\$.00	\$250,000.00	\$.00	\$1,000,000.00	\$1,000,000.00	\$350,000.00
408 Data	Program SAFETEA-		\$.00	\$250,000.00	\$.00	\$1,000,000.00	\$1,000,000.00	\$350,000.00
A10 Micoh	LU Total ol SAFETEA-LU		,	,,	P	,,,,,,,,,,,,,,,,,,,,,,,,,,,,,,,,,,,,,,,	, ,,	,,
	3-2015-00-00-00		\$.00	\$6,450,000.00	\$.00	\$1,000,000.00	\$1,000,000.00	\$700,000.00
	Icohol SAFETEA-LU							
	Total		\$.00	\$6,450,000.00	\$.00	\$1,000,000.00	\$1,000,000.00	\$700,000.00
	ol SAFETEA-LU Paid	Media	· · · ·		-			
-	3PM-2015-00-00-00		\$.00	\$.00	\$.00	\$1,150,000.00	\$1,150,000.00	\$.00
410 A	Icohol SAFETEA-LU Paid Media		\$.00	\$.00	\$.00	\$1,150,000.00	\$1,150,000.00	\$.00
410 A	Icohol SAFETEA-LU		¢ 00	¢6 450 000 00	¢ 00	\$2,150,000.00	\$2,150,000.00	\$700.000.00
	Total		\$.00	\$6,450,000.00	\$.00	φ 2 ,150,000.00	φ2,150,000.00	\$700,000.00
	rcycle Safety			A	* • •	6 4 F 0 5 55 5 5	A FO O O O O O O O O O	
	6-2015-00-00-00 0 Motorcycle Safety		\$.00	\$.00	\$.00	\$150,000.00	\$150,000.00	\$150,000.00
201	Incentive		\$.00	\$.00	\$.00	\$150,000.00	\$150,000.00	\$150,000.00
2010 Mot	torcycle Safety Total		\$.00	\$.00	\$.00	\$150,000.00	\$150,000.00	\$150,000.00
164 Transf	fer Funds							
16	AAL-2015-00-00-00		\$.00	\$.00	\$.00	\$2,500,000.00	\$2,500,000.00	\$2,500,000.00
	164 Alcohol Total		\$.00	\$.00	\$.00	\$2,500,000.00	\$2,500,000.00	\$2,500,000.00
164 7	Transfer Funds Total		\$.00	\$.00	\$.00	\$2,500,000.00	\$2,500,000.00	\$2,500,000.00

Program Area	Project	Description	Prior Approved Program	State Funds	Previous Balance	Incre/(Decre)	Current Balance	Share to Local
MAP 21 40	05b OP Low							
M	2X-2015-00-00-00		\$.00	\$379,500.00	\$.00	\$1,518,000.00	\$1,518,000.00	\$367,500.00
	405b OP Low Total		\$.00	\$379,500.00	\$.00	\$1,518,000.00	\$1,518,000.00	\$367,500.00
Map 2	1 405b OP Low Total		\$.00	\$379,500.00	\$.00	\$1,518,000.00	\$1,518,000.00	\$367,500.00
MAP 21 40	05c Data Program	I						
М	3DA-2015-00-00-00		\$.00	\$1,026,640.00	\$.00	\$4,106,560.00	\$4,106,560.00	\$.00
405c	: Data Program Total		\$.00	\$1,026,640.00	\$.00	\$4,106,560.00	\$4,106,560.00	\$.00
4050	: Data Program Total		\$.00	\$1,026,640.00	\$.00	\$4,106,560.00	\$4,106,560.00	\$.00
MAP 21 40	05d Impaired Driving L	ow						
Μ	6OT-2015-00-00-00		\$.00	\$1,807,250.00	\$.00	\$7,229,000.00	\$7,229,000.00	\$3,841,000.00
405d	Low Other Based on Problem ID		\$.00	\$1,807,250.00	\$.00	\$7,229,000.00	\$7,229,000.00	\$3,841,000.00
MAP 21 40	05d Impaired Driving Low		\$.00	\$1,807,250.00	\$.00	\$7,229,000.00	\$7,229,000.00	\$3,841,000.00
MAP 21 40	05f Motorcycle Progra	ms						
M	I9MA-2015-00-00-00		\$.00	\$79,950.00	\$.00	\$319,799.00	\$319,799.00	\$319,799.00
	orcyclist Awareness Total		\$.00	\$79,950.00	\$.00	\$319,799.00	\$319,799.00	\$319,799.00
MAI	P 21 405f Motorcycle Program		\$.00	\$79,950.00	\$.00	\$319,799.00	\$319,799.00	\$319,799.00
	NHTSA Total		\$.00	\$12,954,340.00	\$.00	\$27,450,859.00	\$27,450,859.00	\$12,988,299.00
	Total		\$.00	\$12,954,340.00	\$.00	\$27,450,859.00	\$27,450,859.00	\$12,988,299.00



FFY 2015 Project List

Project Number	Proposal Number (Grant Number TBD)	Agency Name	Tentative Award Amount
164AL-2015-00-00-00	2015-OVITF-0016-00	Fairfield Police Dept.	\$225,000.00
164AL-2015-00-00-00	2015-OVITF-0030-00	Warren Police Dept.	\$225,000.00
164AL-2015-00-00-00	2015-OVITF-0057-00	Lucas County Sheriff's Office	\$225,000.00
164AL-2015-00-00-00	2015-OVITF-0060-00	Blue Ash Police Dept.	\$225,000.00
164AL-2015-00-00-00	2015-OVITF-0084-00	Brunswick Division of Police	\$125,778.77
164AL-2015-00-00-00	2015-OVITF-0086-00	Summit County Sheriff's Office	\$225,000.00
164AL-2015-00-00-00	2015-OVITF-0257-00	Franklin County Sheriff's Office	\$225,000.00
164AL-2015-00-00-00	2015-OVITF-0267-00	Clark County Combined Health	\$81,708.59
164AL-2015-00-00-00	2015-OVITF-0270-00	University Hospitals of Cleveland	\$225,000.00
164AL-2015-00-00-00	2015-OVITF-0272-00	University of Akron Research Foundation	\$225,000.00
164AL-2015-00-00-00	2015-OVITF-0294-00	AAA Allied Group, Inc.	\$225,000.00
164AL-2015-00-00-00	2015-OVITF-0314-00	Canfield Police Department	\$225,000.00
CP-2015-00-00-00	2015-GG-0269-00	Miami University	\$240,000.00
CP-2015-00-00-00		OTSO	\$315,000.00
CP-2015-00-00-00		OTSO	\$225,000.00
DD-2015-00-00-00		OTSO	\$150,000.0
K6-2015-00-00-00		OTSO	\$150,000.0
K8PM-2015-00-00-00		OTSO	\$400,000.00
K8PM-2015-00-00-00		OTSO	\$150,000.00
K8PM-2015-00-00-00		OTSO	\$600,000.00
K9-2015-00-00-00	2015-LBRS-0065-00	Summit County Dept. of Community & Economic Affairs	\$350,000.00
K9-2015-00-00-00;		Ohio State Highway Datrol	
M3DA-2015-00-00-00	2015-GG-0191-00	Ohio State Highway Patrol	\$4,756,559.02
M2X-2015-00-00-00 M2X-2015-00-00-00	2015-GG-0114-00 2015-GG-0165-00	Ohio Department of Health Miami University	\$427,535.70 \$240,000.00
M2X-2015-00-00-00 M2X-2015-00-00-00	2013-00-0105-00	OTSO	\$600,000.00
M2X-2015-00-00-00 M2X-2015-00-00-00		OTSO	\$250,000.00
M60T-2015-00-00-00	2015-GG-0157-00	Ohio Attorney General's Office	\$66,000.00
M60T-2015-00-00-00	2015-GG-0162-00	Ohio State Highway Patrol	\$1,098,962.98
M60T-2015-00-00-00	2015-GG-0232-00	Ohio State Highway Patrol	\$78,156.00
M60T-2015-00-00-00	2015-GG-0261-00	Mothers Against Drunk Driving	\$78,150.00
M60T-2015-00-00-00	2015-IDEP-0014-00	Cincinnati Police Department	\$56,964.08
M60T-2015-00-00-00	2015-IDEP-0019-00	Highland County Sheriff's Office	\$15,939.49
M60T-2015-00-00-00	2015-IDEP-0022-00	Erie County Sheriff's Office	\$22,297.00
M60T-2015-00-00-00	2015-IDEP-0023-00	Wood County Sheriff's Office	\$32,003.02
M60T-2015-00-00-00	2015-IDEP-0026-00	Allen County Sheriff's Office	\$34,543.00
M60T-2015-00-00-00	2015-IDEP-0027-00	Harrison County Sheriff's Office	\$13,142.15
M60T-2015-00-00-00	2015-IDEP-0029-00	North Ridgeville Police Dept.	\$27,487.00
M60T-2015-00-00-00	2015-IDEP-0031-00	Pike County Sheriff's Office	\$16,453.67
M60T-2015-00-00-00	2015-IDEP-0032-00	Warren Police Dept.	\$23,412.92
M60T-2015-00-00-00	2015-IDEP-0037-00	Sharonville Police Dept.	\$33,716.00
M60T-2015-00-00-00	2015-IDEP-0040-00	Mercer County Sheriff's Office	\$18,092.00
M60T-2015-00-00-00	2015-IDEP-0051-00	Putnam County Sheriff's Office	\$14,764.02
M6OT-2015-00-00-00	2015-IDEP-0052-00	Clark County Sheriff's Office	\$27,363.00

Project Number	Proposal Number	Agency Name	Tentative Award
	(Grant Number TBD)		Amount
M60T-2015-00-00-00	2015-IDEP-0053-00	Pickaway County Sheriff's Office	\$18,372.75
M60T-2015-00-00-00	2015-IDEP-0055-00	Tuscarawas County Sheriff's Office	\$17,468.49
M6OT-2015-00-00-00	2015-IDEP-0056-00	Lucas County Sheriff's Office	\$39,625.12
M6OT-2015-00-00-00	2015-IDEP-0059-00	Logan County Sheriff's Office	\$22,129.72
M6OT-2015-00-00-00	2015-IDEP-0062-00	Middletown Police Department	\$30,933.79
M6OT-2015-00-00-00	2015-IDEP-0067-00	Lake County Sheriff's Office	\$27,067.24
M6OT-2015-00-00-00	2015-IDEP-0068-00	Stark County Sheriff's Office	\$42,845.75
M60T-2015-00-00-00	2015-IDEP-0076-00	Perkins Twp. Police Dept.	\$22,933.00
M60T-2015-00-00-00	2015-IDEP-0078-00	Ottawa County Sheriff's Office	\$20,284.00
M6OT-2015-00-00-00	2015-IDEP-0087-00	Richland County Sheriff's Office	\$39,814.00
M6OT-2015-00-00-00	2015-IDEP-0089-00	Toledo Police Dept.	\$50,572.00
M6OT-2015-00-00-00	2015-IDEP-0092-00	Lorain County Sheriff's Office	\$41,142.00
M60T-2015-00-00-00	2015-IDEP-0095-00	Belmont County Sheriff's Office	\$14,369.00
M6OT-2015-00-00-00	2015-IDEP-0096-00	Summit County Sheriff's Office	\$49,719.55
M6OT-2015-00-00-00	2015-IDEP-0101-00	Cuyahoga County Sheriff's Office	\$45,818.00
M6OT-2015-00-00-00	2015-IDEP-0108-00	Garfield Hts. Police Department	\$29,151.01
M6OT-2015-00-00-00	2015-IDEP-0112-00	Geauga County Sheriff's Office	\$27,741.74
M60T-2015-00-00-00	2015-IDEP-0119-00	Sandusky County Sheriff's Office	\$21,171.43
M60T-2015-00-00-00	2015-IDEP-0125-00	Miami County Sheriff's Office	\$33,625.00
M60T-2015-00-00-00	2015-IDEP-0126-00	Trumbull County Sheriff's Office	\$29,678.39
M60T-2015-00-00-00	2015-IDEP-0128-00	Carroll County Sheriff's Office	\$15,898.25
M60T-2015-00-00-00	2015-IDEP-0130-00	Springfield Police Department	\$22,890.66
M60T-2015-00-00-00	2015-IDEP-0135-00	Morrow County Sheriff's Office	\$14,576.78
M60T-2015-00-00-00	2015-IDEP-0137-00	Knox County Sheriff's Office	\$19,697.38
M60T-2015-00-00-00	2015-IDEP-0138-00	Licking County Sheriff's Office	\$35,520.00
M60T-2015-00-00-00	2015-IDEP-0144-00	Crawford County Sheriff's Office	\$16,621.00
M60T-2015-00-00-00	2015-IDEP-0151-00	Fulton County Sheriff's Office	\$18,602.53
M60T-2015-00-00-00	2015-IDEP-0152-00	Guernsey County Sheriff's Office	\$6,281.94
M60T-2015-00-00-00	2015-IDEP-0158-00	Elyria Police Department	\$28,612.00
M60T-2015-00-00-00	2015-IDEP-0166-00	Coshocton Sheriff's Office	\$18,312.00
M60T-2015-00-00-00	2015-IDEP-0167-00	Euclid Police Department	\$30,809.41
M60T-2015-00-00-00	2015-IDEP-0169-00	Paulding County Sheriff's Office	\$15,850.37
M60T-2015-00-00-00	2015-IDEP-0170-00	Seneca County Sheriff's Office	\$19,174.59
M60T-2015-00-00-00	2015-IDEP-0173-00	Canton Police Department	\$26,679.00
M60T-2015-00-00-00	2015-IDEP-0176-00	Clermont County Sheriff's Office	\$33,537.00
M60T-2015-00-00-00	2015-IDEP-0177-00	Ashtabula County Sheriff's Office	\$37,606.64
M60T-2015-00-00-00	2015-IDEP-0179-00	Auglaize County Sheriff's Office	\$18,998.00
M60T-2015-00-00-00	2015-IDEP-0181-00	Trotwood Police Department	\$28,984.00
M60T-2015-00-00-00	2015-IDEP-0184-00	Washington County Sheriff's Office	\$22,353.00
M60T-2015-00-00-00	2015-IDEP-0189-00	Wayne County Sheriff's Office	\$19,927.68
M60T-2015-00-00-00	2015-IDEP-0194-00	Portage County Sheriff's Office	\$13,532.56
M60T-2015-00-00-00	2015-IDEP-0196-00	Clearcreek Twp. Police Department	\$24,815.71
M60T-2015-00-00-00	2015-IDEP-0199-00	Holmes County Sheriff's Office	\$18,655.84
M60T-2015-00-00-00	2015-IDEP-0200-00	Marion County Sheriff's Office	\$23,529.42
M60T-2015-00-00-00	2015-IDEP-0204-00	Newark Police Department	\$11,162.55
M60T-2015-00-00-00	2015-IDEP-0206-00	Brown County Sheriff's Office	\$13,565.90
M60T-2015-00-00-00	2015-IDEP-0207-00	Jackson Twp. Police Department	\$29,555.31
Ohio		FFY2015 Highway Safety Plan	122

FFY2015 Highway Safety Plan

Project Number	Proposal Number (Grant Number TBD)	Agency Name	Tentative Award Amount
M60T-2015-00-00-00	2015-IDEP-0213-00	Wyandot County Sheriff's Office	\$18,216.29
M60T-2015-00-00-00	2015-IDEP-0215-00	Fayette County Sheriff's Office	\$15,693.30
M60T-2015-00-00-00	2015-IDEP-0217-00	Hardin County Sheriff's Office	\$16,407.00
M60T-2015-00-00-00	2015-IDEP-0218-00	Union Twp. Police Department	\$27,832.30
M60T-2015-00-00-00	2015-IDEP-0226-00	Jefferson County Sheriff's Office	\$16,712.00
M60T-2015-00-00-00	2015-IDEP-0227-00	Hancock County Sheriff's Office	\$20,770.43
M60T-2015-00-00-00	2015-IDEP-0229-00	Dayton Police Department	\$41,776.00
M60T-2015-00-00-00	2015-IDEP-0231-00	Muskingum County Sheriff's Office	\$18,956.97
M60T-2015-00-00-00	2015-IDEP-0234-00	Monroe County Sheriff's Office	\$14,764.68
M60T-2015-00-00-00	2015-IDEP-0235-00	Vinton County Sheriff's Office	\$11,249.91
M60T-2015-00-00-00	2015-IDEP-0237-00	Akron Police Department	\$40,138.81
M60T-2015-00-00-00	2015-IDEP-0238-00	Hamilton County Sheriff's Office	\$43,701.24
M60T-2015-00-00-00	2015-IDEP-0241-00	Greene County Sheriff's Office	\$23,235.00
M60T-2015-00-00-00	2015-IDEP-0242-00	Moraine Police Department	\$24,359.99
M60T-2015-00-00-00	2015-IDEP-0248-00	Mahoning County Sheriff's Office	\$33,306.00
M60T-2015-00-00-00	2015-IDEP-0251-00	Willoughby Police Department	\$36,467.82
M60T-2015-00-00-00	2015-IDEP-0258-00	Franklin County Sheriff's Office	\$60,503.65
M60T-2015-00-00-00	2015-IDEP-0260-00	Delaware County Sheriff's Office	\$46,026.00
M60T-2015-00-00-00	2015-IDEP-0264-00	Beavercreek Police Department	\$29,996.00
M60T-2015-00-00-00	2015-IDEP-0266-00	Howland Twp. Police Department	\$15,053.67
M60T-2015-00-00-00	2015-IDEP-0268-00	Lake Twp. Police Department	\$21,125.20
M60T-2015-00-00-00	2015-IDEP-0271-00	Montgomery County Sheriff's Office	\$49,345.83
M60T-2015-00-00-00	2015-IDEP-0277-00	Columbus Police Department	\$66,052.00
M60T-2015-00-00-00	2015-IDEP-0281-00	Medina County Sheriff's Office	\$48,964.50
M60T-2015-00-00-00	2015-IDEP-0283-00	Ashland County Sheriff's Office	\$18,378.73
M60T-2015-00-00-00	2015-IDEP-0289-00	Athens County Sheriff's Office	\$15,705.84
M60T-2015-00-00-00	2015-IDEP-0300-00	Boardman Police Department	\$24,574.47
M60T-2015-00-00-00	2015-IDEP-0301-00	Hamilton Police Department	\$26,131.19
M60T-2015-00-00-00	2015-IDEP-0302-00	Williams County Sheriff's Office	\$5,000.00
M60T-2015-00-00-00	2015-IDEP-0311-00	Butler County Sheriff's Office	\$49,183.92
M60T-2015-00-00-00	2015-IDEP-0312-00	Lima Police Department	\$24,784.87
M60T-2015-00-00-00	2015-IDEP-0315-00	Clay Township Police Department	\$14,098.01
M60T-2015-00-00-00	2015-IDEP-0317-00	Hocking County Sheriff's Office	\$14,619.41
M60T-2015-00-00-00	2015-IDEP-0319-00	Scioto County Sheriff's Office	\$19,748.59
M60T-2015-00-00-00	2015-IDEP-0322-00	Colerain Township Police Department	\$21,180.57
M60T-2015-00-00-00	2015-IDEP-0326-00	Cleveland Police Department	\$38,448.42
M60T-2015-00-00-00	2015-IDEP-0332-00	Youngstown Police Department	\$25,274.00
M60T-2015-00-00-00	2015-IDEP-0333-00	Warren County Sheriff's Office	\$41,376.29
M60T-2015-00-00-00		OTSO	\$150,000.00
M60T-2015-00-00-00		OTSO	\$100,000.00
M6OT-2015-00-00-00		OTSO	\$180,000.00
M60T-2015-00-00-00		OTSO	\$100,000.00
M6OT-2015-00-00-00	2015-OVITF-0278-00	Columbus Police Department	\$225,000.00
M9MA-2015-00-00-00		OTSO	\$319,799.00
MC-2015-00-00-00		OTSO	\$50,000.00
OP-2015-00-00-00		OTSO	\$150,000.00
PA-2015-00-00-00		OTSO	\$900,000.00

Project Number	Proposal Number (Grant Number TBD)	Agency Name	Tentative Award Amount
PA-2015-00-00-00		OTSO	\$109,500.00
PA-2015-00-00-00	2015-GG-0330-00	Hilliard Police Department	\$95,386.00
PM-2015-00-00-00		OTSO	\$400,000.00
PT-2015-00-00-00	2015-GG-0104-00	Upper Arlington Division of Police	\$95,386.00
PT-2015-00-00-00	2015-GG-0113-00	Shawnee Township Police Dept.	\$95,386.00
PT-2015-00-00-00	2015-GG-0139-00	Ohio State Highway Patrol	\$596,805.36
PT-2015-00-00-00	2015-GG-0180-00	Ohio Attorney General's Office	\$54,000.00
PT-2015-00-00-00	2015-GG-0192-00	Blue Ash Police Dept.	\$95,386.00
PT-2015-00-00-00	2015-GG-0233-00	Summit County Sheriff's Office	\$95,386.00
PT-2015-00-00-00		OTSO	\$300,000.00
PT-2015-00-00-00	2015-STEP-0015-00	Cincinnati Police Department	\$37,976.05
PT-2015-00-00-00	2015-STEP-0018-00	Lake County Sheriff's Office	\$18,044.83
PT-2015-00-00-00	2015-STEP-0020-00	Highland County Sheriff's Office	\$10,626.33
PT-2015-00-00-00	2015-STEP-0025-00	Allen County Sheriff's Office	\$23,029.00
PT-2015-00-00-00	2015-STEP-0033-00	Warren Police Dept.	\$15,608.61
PT-2015-00-00-00	2015-STEP-0034-00	Pike County Sheriff's Office	\$10,969.12
PT-2015-00-00-00	2015-STEP-0038-00	Erie County Sheriff's Office	\$14,865.00
PT-2015-00-00-00	2015-STEP-0039-00	North Ridgeville Police Dept.	\$17,484.23
PT-2015-00-00-00	2015-STEP-0041-00	Mercer County Sheriff's Office	\$12,085.00
PT-2015-00-00-00	2015-STEP-0042-00	Putnam County Sheriff's Office	\$12,235.38
PT-2015-00-00-00	2015-STEP-0044-00	Wood County Sheriff's Office	\$21,335.35
PT-2015-00-00-00	2015-STEP-0045-00	Licking County Sheriff's Office	\$23,680.00
PT-2015-00-00-00	2015-STEP-0046-00	Ottawa County Sheriff's Office	\$13,509.00
PT-2015-00-00-00	2015-STEP-0054-00	Tuscarawas County Sheriff's Office	\$11,756.19
PT-2015-00-00-00	2015-STEP-0058-00	Lucas County Sheriff's Office	\$26,416.75
PT-2015-00-00-00	2015-STEP-0061-00	Middletown Police Department	\$20,622.53
PT-2015-00-00-00	2015-STEP-0064-00	Knox County Sheriff's Office	\$13,131.59
PT-2015-00-00-00	2015-STEP-0070-00	Stark County Sheriff's Office	\$28,561.75
PT-2015-00-00-00	2015-STEP-0071-00	Pickaway County Sheriff's Office	\$12,248.50
PT-2015-00-00-00	2015-STEP-0077-00	Perkins Twp. Police Dept.	\$14,698.06
PT-2015-00-00-00	2015-STEP-0079-00	Toledo Police Dept.	\$33,318.00
PT-2015-00-00-00	2015-STEP-0080-00	Richland County Sheriff's Office	\$26,301.19
PT-2015-00-00-00	2015-STEP-0082-00	Monroe County Sheriff's Office	\$9,843.12
PT-2015-00-00-00	2015-STEP-0083-00	Ashtabula County Sheriff's Office	\$23,926.00
PT-2015-00-00-00	2015-STEP-0088-00	Medina County Sheriff's Office	\$32,578.00
PT-2015-00-00-00	2015-STEP-0090-00	Belmont County Sheriff's Office	\$9,948.00
PT-2015-00-00-00	2015-STEP-0093-00	Lorain County Sheriff's Office	\$27,577.00
PT-2015-00-00-00	2015-STEP-0094-00	Summit County Sheriff's Office	\$33,146.36
PT-2015-00-00-00	2015-STEP-0102-00	Cuyahoga County Sheriff's Office	\$30,544.87
PT-2015-00-00-00	2015-STEP-0103-00	Clark County Sheriff's Office	\$22,924.94
PT-2015-00-00-00	2015-STEP-0105-00	Sharonville Police Dept.	\$22,477.00
PT-2015-00-00-00	2015-STEP-0106-00	Auglaize County Sheriff's Office	\$13,172.22
PT-2015-00-00-00	2015-STEP-0111-00	Jackson Twp. Police Department	\$19,703.54
PT-2015-00-00-00	2015-STEP-0115-00	Logan County Sheriff's Office	\$14,690.80
PT-2015-00-00-00	2015-STEP-0116-00	Hardin County Sheriff's Office	\$10,524.92
PT-2015-00-00-00	2015-STEP-0122-00	Geauga County Sheriff's Office	\$18,494.49
PT-2015-00-00-00	2015-STEP-0124-00	Miami County Sheriff's Office	\$22,736.72

Project Number	Proposal Number (Grant Number TBD)	Agency Name	Tentative Award Amount
PT-2015-00-00-00	2015-STEP-0127-00	Trumbull County Sheriff's Office	\$23,167.52
PT-2015-00-00-00	2015-STEP-0131-00	Carroll County Sheriff's Office	\$10,598.83
PT-2015-00-00-00	2015-STEP-0132-00	Springfield Police Department	\$16,023.46
PT-2015-00-00-00	2015-STEP-0133-00	Guernsey County Sheriff's Office	\$12,047.56
PT-2015-00-00-00	2015-STEP-0134-00	Morrow County Sheriff's Office	\$9,717.86
PT-2015-00-00-00	2015-STEP-0141-00	Harrison County Sheriff's Office	\$8,761.43
PT-2015-00-00-00	2015-STEP-0146-00	Beavercreek Police Department	\$19,998.00
PT-2015-00-00-00	2015-STEP-0149-00	Willoughby Police Department	\$24,311.88
PT-2015-00-00-00	2015-STEP-0155-00	Fulton County Sheriff's Office	\$12,104.99
PT-2015-00-00-00	2015-STEP-0159-00	Butler County Sheriff's Office	\$32,789.28
PT-2015-00-00-00	2015-STEP-0163-00	Coshocton Sheriff's Office	\$12,722.00
PT-2015-00-00-00	2015-STEP-0168-00	Euclid Police Department	\$20,497.09
PT-2015-00-00-00	2015-STEP-0171-00	Seneca County Sheriff's Office	\$12,783.06
PT-2015-00-00-00	2015-STEP-0172-00	Elyria Police Department	\$19,075.00
PT-2015-00-00-00	2015-STEP-0178-00	Canton Police Department	\$18,164.00
PT-2015-00-00-00	2015-STEP-0182-00	Trotwood Police Department	\$18,444.00
PT-2015-00-00-00	2015-STEP-0183-00	Muskingum County Sheriff's Office	\$11,013.10
PT-2015-00-00-00	2015-STEP-0186-00	Clermont County Sheriff's Office	\$18,260.00
PT-2015-00-00-00	2015-STEP-0187-00	Washington County Sheriff's Office	\$14,211.22
PT-2015-00-00-00	2015-STEP-0190-00	Wayne County Sheriff's Office	\$13,274.52
PT-2015-00-00-00	2015-STEP-0193-00	Sandusky County Sheriff's Office	\$14,114.29
PT-2015-00-00-00	2015-STEP-0195-00	Portage County Sheriff's Office	\$8,176.73
PT-2015-00-00-00	2015-STEP-0198-00	Holmes County Sheriff's Office	\$12,437.23
PT-2015-00-00-00	2015-STEP-0201-00	Marion County Sheriff's Office	\$15,686.28
PT-2015-00-00-00	2015-STEP-0203-00	Newark Police Department	\$6,083.30
PT-2015-00-00-00	2015-STEP-0205-00	Clearcreek Twp. Police Department	\$16,543.14
PT-2015-00-00-00	2015-STEP-0210-00	Brown County Sheriff's Office	\$4,651.16
PT-2015-00-00-00	2015-STEP-0212-00	Miami Twp. Police Department	\$20,677.16
PT-2015-00-00-00	2015-STEP-0214-00	Fayette County Sheriff's Office	\$10,462.20
PT-2015-00-00-00	2015-STEP-0216-00	Wyandot County Sheriff's Office	\$12,371.00
PT-2015-00-00-00	2015-STEP-0219-00	Union Twp. Police Department	\$18,555.00
PT-2015-00-00-00	2015-STEP-0220-00	Hamilton County Sheriff's Office	\$29,134.16
PT-2015-00-00-00	2015-STEP-0224-00	Paulding County Sheriff's Office	\$10,566.92
PT-2015-00-00-00	2015-STEP-0228-00	Hancock County Sheriff's Office	\$13,848.06
PT-2015-00-00-00	2015-STEP-0230-00	Dayton Police Department	\$26,572.66
PT-2015-00-00-00	2015-STEP-0239-00	Akron Police Department	\$26,759.21
PT-2015-00-00-00	2015-STEP-0243-00	Moraine Police Department	\$14,700.14
PT-2015-00-00-00	2015-STEP-0249-00	Crawford County Sheriff's Office	\$11,080.39
PT-2015-00-00-00	2015-STEP-0250-00	Lake Twp. Police Department	\$14,083.47
PT-2015-00-00-00	2015-STEP-0252-00	Mahoning County Sheriff's Office	\$22,180.00
PT-2015-00-00-00	2015-STEP-0259-00	Franklin County Sheriff's Office	\$40,335.76
PT-2015-00-00-00	2015-STEP-0262-00	Delaware County Sheriff's Office	\$30,690.00
PT-2015-00-00-00	2015-STEP-0263-00	Jefferson County Sheriff's Office	\$10,398.00
PT-2015-00-00-00	2015-STEP-0273-00	Montgomery County Sheriff's Office	\$32,897.22
PT-2015-00-00-00	2015-STEP-0274-00	Garfield Hts. Police Department	\$19,434.01
PT-2015-00-00-00	2015-STEP-0276-00	Columbus Police Department	\$44,035.00
PT-2015-00-00-00	2015-STEP-0282-00	Greene County Sheriff's Office	\$25,172.00

Project Number	Proposal Number (Grant Number TBD)	Agency Name	Tentative Award Amount
PT-2015-00-00-00	2015-STEP-0284-00	Ashland County Sheriff's Office	\$12,252.49
PT-2015-00-00-00	2015-STEP-0290-00	Hamilton Police Department	\$17,420.79
PT-2015-00-00-00	2015-STEP-0295-00	Athens County Sheriff's Office	\$10,470.56
PT-2015-00-00-00	2015-STEP-0299-00	Williams County Sheriff's Office	\$5,053.00
PT-2015-00-00-00	2015-STEP-0303-00	Lima Police Department	\$16,523.25
PT-2015-00-00-00	2015-STEP-0306-00	Hocking County Sheriff's Office	\$9,749.00
PT-2015-00-00-00	2015-STEP-0308-00	Howland Twp. Police Department	\$13,152.93
PT-2015-00-00-00	2015-STEP-0313-00	Clay Township Police Department	\$9,398.67
PT-2015-00-00-00	2015-STEP-0318-00	Vinton County Sheriff's Office	\$7,499.94
PT-2015-00-00-00	2015-STEP-0320-00	Scioto County Sheriff's Office	\$13,165.73
PT-2015-00-00-00	2015-STEP-0321-00	Colerain Township Police Department	\$18,136.27
PT-2015-00-00-00	2015-STEP-0324-00	Boardman Police Department	\$16,382.98
PT-2015-00-00-00	2015-STEP-0327-00	Cleveland Police Department	\$30,155.62
PT-2015-00-00-00	2015-STEP-0331-00	Youngstown Police Department	\$16,774.00
PT-2015-00-00-00	2015-STEP-0334-00	Warren County Sheriff's Office	\$27,584.93
RS-2015-00-00-00	2015-GG-0097-00	Ohio Department of Transportation	\$156,000.00
SA-2015-00-00-00	2015-SC-0017-00	University of Cincinnati	\$25,000.00
PT-2015-00-00-00	2015-STEP-0276-00	Columbus Police Department	\$44,035.00
SA-2015-00-00-00	2015-SC-0021-00	Wyandot County Health Department	\$25,000.00
SA-2015-00-00-00	2015-SC-0024-00	Stark County Sheriff's Office	\$65,000.00
SA-2015-00-00-00	2015-SC-0028-00	Brunswick Division of Police	\$35,000.00
SA-2015-00-00-00	2015-SC-0036-00	Ross County Health Department	\$42,000.00
SA-2015-00-00-00	2015-SC-0043-00	Family Recovery Center	\$42,000.00
SA-2015-00-00-00	2015-SC-0048-00	Williams County Sheriff's Office	\$25,000.00
SA-2015-00-00-00	2015-SC-0050-00	Pike County General Health Department	\$35,000.00
SA-2015-00-00-00	2015-SC-0069-00	Educational Service Center of Lake Erie West	\$85,000.00
SA-2015-00-00-00	2015-SC-0072-00	Lorain County General Health District	\$65,000.00
SA-2015-00-00-00	2015-SC-0073-00	Putnam County Educational Service Center	\$25,000.00
SA-2015-00-00-00	2015-SC-0074-00	Greene County Combined Health District	\$42,000.00
SA-2015-00-00-00	2015-SC-0075-00	Atrium Medical Center	\$50,000.00
SA-2015-00-00-00	2015-SC-0081-00	Safety Council of Southwestern Ohio	\$50,000.00
SA-2015-00-00-00	2015-SC-0085-00	New Middletown Police Department	\$65,000.00
SA-2015-00-00-00	2015-SC-0091-00	Knox County Health Department	\$25,000.00
SA-2015-00-00-00	2015-SC-0098-00	Zanesville-Muskingum Co. Health Dept.	\$42,000.00
SA-2015-00-00-00	2015-SC-0099-00	Family & Community Services, Inc.	\$42,000.00
SA-2015-00-00-00	2015-SC-0107-00	Lake County General Health	\$42,000.00
SA-2015-00-00-00	2015-SC-0123-00	Fowler Twp. Police Department	\$65,000.00
SA-2015-00-00-00	2015-SC-0129-00	Lime-Allen County Regional Planning Commission	\$35,000.00
SA-2015-00-00-00	2015-SC-0136-00	Bowling Green State University	\$50,000.00
SA-2015-00-00-00	2015-SC-0147-00	Bethesda North Hospital	\$125,000.00
SA-2015-00-00-00	2015-SC-0148-00	Madison County London City Health District	\$25,000.00
SA-2015-00-00-00	2015-SC-0150-00	Delaware General Health District	\$42,000.00
SA-2015-00-00-00	2015-SC-0156-00	Columbus Health Department	\$125,000.00
SA-2015-00-00-00	2015-SC-0160-00	Miami Valley Hospital-Injury Prevention Center	\$125,000.00
SA-2015-00-00-00	2015-SC-0164-00	UHHS Memorial Hospital of Geneva	\$50,000.00
SA-2015-00-00-00	2015-SC-0174-00	Anazao Community Partners	\$42,000.00
SA-2015-00-00-00	2015-SC-0175-00	Anazao Community Partners	\$25,000.00

Project Number	Proposal Number (Grant Number TBD)	Agency Name	Tentative Award Amount
SA-2015-00-00-00	2015-SC-0202-00	University Hospitals of Cleveland	\$125,000.00
SA-2015-00-00-00	2015-SC-0221-00	Erie County Health Department	\$35,000.00
SA-2015-00-00-00	2015-SC-0225-00	Perry County EMA	\$25,000.00
SA-2015-00-00-00	2015-SC-0236-00	Mental Health and Recovery Services Board of Seneca, Sandusky and Wyandot Counties	\$35,000.00
SA-2015-00-00-00	2015-SC-0240-00	Pickaway County Sheriff's Office	\$42,000.00
SA-2015-00-00-00	2015-SC-0244-00	Licking County Health Department	\$50,000.00
SA-2015-00-00-00	2015-SC-0245-00	Belmont County Health Department	\$42,000.00
SA-2015-00-00-00	2015-SC-0254-00	Sandusky County Health Department	\$35,000.00
SA-2015-00-00-00	2015-SC-0255-00	Union County Health District	\$25,000.00
		Mansfield/Ontario/Richland County Health	
SA-2015-00-00-00	2015-SC-0265-00	Department	\$42,000.00
SA-2015-00-00-00	2015-SC-0275-00	Fulton County Health Department	\$35,000.00
SA-2015-00-00-00	2015-SC-0279-00	Clark County Combined Health	\$42,000.00
SA-2015-00-00-00	2015-SC-0291-00	Summit County Division of Public Safety	\$85,000.00
SA-2015-00-00-00	2015-SC-0293-00	Cedar Ridge Behavioral Health Solutions	\$35,000.00
SA-2015-00-00-00	2015-SC-0297-00	Coshocton County Health Department	\$25,000.00
SA-2015-00-00-00	2015-SC-0304-00	Carroll County General Health District	\$25,000.00
SA-2015-00-00-00	2015-SC-0310-00	Adams County Economic Development Center	\$25,000.00
TSP-2015-00-00-00	2015-GG-0287-00	Impact Teen Drivers	\$150,000.00

Appendix C – Teen Traffic Safety Program Certifications and Assurances

APPENDIX C TO PART 1200 – ASSURANCES FOR TEEN TRAFFIC SAFETY PROGRAM

State: Ohio

Fiscal Year: 2015

The State has elected to implement a Teen Traffic Safety Program—a statewide program to improve traffic safety for teen drivers—in accordance with 23 U.S.C. 402(m).

In my capacity as the Governor's Representative for Highway Safety, I have verified that-

- The Teen Traffic Safety Program is a separately described Program Area in the Highway Safety Plan, including a specific description of the strategies and projects, and appears in HSP page number(s) <u>72.</u>
- as required under 23 U.S.C. 402(m), the statewide efforts described in the pages identified above include peer-to-peer education and prevention strategies the State will use in schools and communities that are designed to
 - o increase seat belt use;
 - o reduce speeding;
 - o reduce impaired and distracted driving;
 - o reduce underage drinking; and
 - o reduce other behaviors by teen drivers that lead to injuries and fatalities

6.30.14

Signature Governor's Representative for Highway Safety

John Born Printed name of Governor's Representative for Highway Safety

APPENDIX D TO PART 1200 – CERTIFICATIONS AND ASSURANCES FOR NATIONAL PRIORITY SAFETY PROGRAM GRANTS (23 U.S.C. 405)

State: Ohio

Fiscal Year: 2015

Each fiscal year the State must sign these Certifications and Assurances that it complies with all requirements, including applicable Federal statutes and regulations that are in effect during the grant period.

In my capacity as the Governor's Representative for Highway Safety, I:

- certify that, to the best of my personal knowledge, the information submitted to the National Highway Traffic Safety Administration in support of the State's application for Section 405 grants below is accurate and complete.
- understand that incorrect, incomplete, or untimely information submitted in support of the State's application may result in the denial of an award under Section 405.
- agree that, as condition of the grant, the State will use these grant funds in accordance with the specific requirements of Section 405(b), (c), (d), (e), (f) and (g), as applicable.
- agree that, as a condition of the grant, the State will comply with all applicable laws and regulations and financial and programmatic requirements for Federal grants.

6.30-14

Signature Governor's Representative for Highway Safety Date

<u>John Born</u> Printed name of Governor's Representative for Highway Safety

☑ Part 1: Occupant Protection (23 CFR 1200.21)

All States: [Fill in all blanks below.]

The State will maintain its aggregate expenditures from all State and local sources for occupant protection programs at or above the average level of such expenditures in fiscal years 2010 and 2011. (23 U.S.C. 405(a)(1)(H))

- The State will participate in the Click it or Ticket national mobilization in the fiscal year of the grant. The description of the State's planned participation is provided as HSP attachment or page # pages 55-58, 85-86.
- The State's occupant protection plan for the upcoming fiscal year is provided as HSP attachment or page # pages 55-61.
- Documentation of the State's active network of child restraint inspection stations is provided as HSP attachment or page # <u>Attachment A.</u>
- The State's plan for child passenger safety technicians is provided as HSP attachment or page # <u>Attachment B.</u>

Lower Seat belt Use States: [Check at least 3 boxes below and fill in all blanks under those checked boxes.]

The State's primary seat belt use law, requiring all occupants riding in a passenger motor vehicle to be restrained in a seat belt or a child restraint, was enacted on $_/_/_$ and last amended on $_/_/_$, is in effect, and will be enforced during the fiscal year of the grant.

Legal citation(s):

☐ The State's occupant protection law, requiring occupants to be secured in a seat belt or age-appropriate child restraint while in a passenger motor vehicle and a minimum fine of \$25, was enacted on __/_/__ and last amended on __/_/__, is in effect, and will be enforced during the fiscal year of the grant.

Legal citations:

•

- <u>_____</u> Requirement for all occupants to be secured in seat belt or age appropriate child restraint
- _____ Coverage of all passenger motor vehicles
- Minimum fine of at least \$25
- _____ Exemptions from restraint requirements

The State's seat belt enforcement plan is provided as HSP attachment or page # pages 57-58, 62-64.

The State's comprehensive occupant protection program is provided as HSP attachment # pages 57-59, 72.

[Check one box below and fill in any blanks under that checked box.]

The State's NHTSA-facilitated occupant protection program assessment was conducted on 08/19/2013;

OR

□ The State agrees to conduct a NHTSA-facilitated occupant protection program assessment by September 1 of the fiscal year of the grant. (This option is available only for fiscal year 2013 grants.)

Part 2: State Traffic Safety Information System Improvements (23 CFR 1200.22)

• The State will maintain its aggregate expenditures from all State and local sources for traffic safety information system programs at or above the average level of such expenditures in fiscal years 2010 and 2011.

[Fill in at least one blank for each bullet below.]

- A copy of [*check one box only*] the ⊠ TRCC charter or the □ statute legally mandating a State TRCC is provided as HSP attachment # ___ or submitted electronically through the TRIPRS database on <u>06/12/14</u>.
- A copy of meeting schedule and all reports and other documents promulgated by the TRCC during the 12 months preceding the application due date is provided as HSP attachment # ____ or submitted electronically through the TRIPRS database on <u>06/12/14</u>.
- A list of the TRCC membership and the organization and function they represent is provided as HSP attachment # ____ or submitted electronically through the TRIPRS database on <u>06/12/14</u>.
- The name and title of the State's Traffic Records Coordinator is: Captain Art Combest
- A copy of the State Strategic Plan, including any updates, is provided as HSP attachment # ___ or submitted electronically through the TRIPRS database on <u>06/16/14</u>.
- [Check one box below and fill in any blanks under that checked box.]

The following pages in the State's Strategic Plan provides a written description of the performance measures, and all supporting data, that the State is relying on to demonstrate achievement of the quantitative improvement in the preceding 12 months of the application due date in relation to one or more of the significant data program attributes: pages 78-80 (Crash Data Export).

OR

□ If not detailed in the State's Strategic Plan, the written description is provided as HSP attachment # ___.

• The State's most recent assessment or update of its highway safety data and traffic records system was completed on 12/06/2009.

☑ Part 3: Impaired Driving Countermeasures (23 CFR 1200.23)

All States:

- The State will maintain its aggregate expenditures from all State and local sources for impaired driving programs at or above the average level of such expenditures in fiscal years 2010 and 2011.
- The State will use the funds awarded under 23 U.S.C. 405(d) only for the implementation of programs as provided in 23 CFR 1200.23(i) in the fiscal year of the grant.

Mid-Range State:

• [Check one box below and fill in any blanks under that checked box.]

The statewide impaired driving plan approved by a statewide impaired driving task force was issued on $_/_/_$ and is provided as HSP attachment # $_$.

OR

For this first year of the grant as a mid-range State, the State agrees to convene a statewide impaired driving task force to develop a statewide impaired driving plan and submit a copy of the plan to NHTSA by September 1 of the fiscal year of the grant.

 A copy of information describing the statewide impaired driving task force is provided as HSP attachment # ___.

High-Range State:

[Check one box below and fill in any blanks under that checked box.]

 \Box A NHTSA-facilitated assessment of the State's impaired driving program was conducted on __/_/_;

OR

For the first year of the grant as a high-range State, the State agrees to conduct a NHTSA-facilitated assessment by September 1 of the fiscal year of the grant;

• [Check one box below and fill in any blanks under that checked box.]

For the first year of the grant as a high-range State, the State agrees to convene a statewide impaired driving task force to develop a statewide impaired driving plan addressing recommendations from the assessment and submit the plan to NHTSA for review and approval by September 1 of the fiscal year of the grant;

OR

 \Box For subsequent years of the grant as a high-range State, the statewide impaired driving plan developed or updated on __/__/_ is provided as HSP attachment # ___.

 A copy of the information describing the statewide impaired driving task force is provided as HSP attachment # ___.

Ignition Interlock Law: [Fill in all blanks below.]

The State's ignition interlock law was enacted on __/_/_ and last amended on __/_/_, is in effect, and will be enforced during the fiscal year of the grant.
 Legal citation(s):

□ Part 4: Distracted Driving (23 CFR 1200.24)

[*Fill in all blanks below.*] **Prohibition on Texting While Driving**

The State's texting ban statute, prohibiting texting while driving, a minimum fine of at least \$25, and increased fines for repeat offenses, was enacted on __/_/__ and last amended on __/_/__, is in effect, and will be enforced during the fiscal year of the grant.

Legal citations:

- _____ Prohibition on texting while driving
- Definition of covered wireless communication devices
- _____ Minimum fine of at least \$25 for first offense
- Increased fines for repeat offenses
- _____ Exemptions from texting ban

Prohibition on Youth Cell Phone Use While Driving

The State's youth cell phone use ban statute, prohibiting youth cell phone use while driving, driver license testing of distracted driving issues, a minimum fine of at least \$25, increased fines for repeat offenses, was enacted on $_/_/_$ and last amended on $_/_/_$, is in effect, and will be enforced during the fiscal year of the grant.

Legal citations:

- _____ Prohibition on youth cell phone use while driving
- Driver license testing of distracted driving issues
- _____ Minimum fine of at least \$25 for first offense
- _____ Increased fines for repeat offenses
- _____ Exemptions from youth cell phone use ban

Part 5: Motorcyclist Safety (23 CFR 1200.25)

[Check at least 2 boxes below and fill in any blanks under those checked boxes.]

- Motorcycle riding training course:
- Copy of official State document (e.g., law, regulation, binding policy directive, letter from the Governor) identifying the designated State authority over motorcyclist safety issues is provided as HSP attachment # <u>C</u>.
- Document(s) showing the designated State authority approving the training curriculum that includes instruction in crash avoidance and other safety-oriented operational skills for both in-class and on-the-motorcycle is provided as HSP attachment # <u>D</u>.
- Document(s) regarding locations of the motorcycle rider <u>E</u>.
- Document showing that certified motorcycle rider training instructors teach the motorcycle riding training course is provided as HSP attachment # <u>F</u>.
- Description of the quality control procedures to assess motorcycle rider training courses and instructor training courses and actions taken to improve courses is provided as HSP attachment #<u>G</u>.
- Motorcyclist awareness program:
- Copy of official State document (e.g., law, regulation, binding policy directive, letter from the Governor) identifying the designated State authority over motorcyclist safety issues is provided as HSP attachment # <u>C</u>.
- Letter from the Governor's Representative for Highway Safety regarding the development of the motorcyclist awareness program is provided as HSP attachment # <u>H</u>.
- Data used to identify and prioritize the State's motorcyclist safety program areas is provided as HSP attachment or page # <u>I</u>.
- Description of how the State achieved collaboration among agencies and organizations regarding motorcycle safety issues is provided as HSP attachment # or page # <u>J</u>.
- Copy of the State strategic communications plan is provided as HSP attachment # K.
- Reduction of fatalities and crashes involving motorcycles:
- Data showing the total number of motor vehicle crashes involving motorcycles is provided as HSP attachment or page #___.
- Description of the State's methods for collecting and analyzing data is provided as HSP attachment or page #___.

□ Impaired driving program:

- Data used to identify and prioritize the State's impaired driving and impaired motorcycle operation problem areas is provided as HSP attachment or page #___.
- Detailed description of the State's impaired driving program is provided as HSP attachment or page #___.
- The State law or regulation defines impairment. Legal citation(s):

Reduction of fatalities and accidents involving impaired motorcyclists:

- Data showing the total number of reported crashes involving alcohol-impaired and drugimpaired motorcycle operators is provided as HSP attachment or page #___.
- Description of the State's methods for collecting and analyzing data is provided as HSP attachment or page #___.
- The State law or regulation defines impairment. Legal citation(s):

Ohio

Use of fees collected from motorcyclists for motorcycle programs: [*Check one box below and fill in any blanks under the checked box.*]

- Applying as a Law State—
 - The State law or regulation requires all fees collected by the State from motorcyclists for the purpose of funding motorcycle training and safety programs are to be used for motorcycle training and safety programs. Legal citation(s):

AND

- The State's law appropriating funds for FY __ requires all fees collected by the State from motorcyclists for the purpose of funding motorcycle training and safety programs be spent on motorcycle training and safety programs. Legal citation(s):
- Applying as a Data State—
 - Data and/or documentation from official State records from the previous fiscal year showing that *all* fees collected by the State from motorcyclists for the purpose of funding motorcycle training and safety programs were used for motorcycle training and safety programs is provided as HSP attachment #__.

□ Part 6: State Graduated Driver Licensing Laws (23 CFR 1200.26)

[Fill in all applicable blanks below.]

The State's graduated driver licensing statute, requiring both a learner's permit stage and intermediate stage prior to receiving a full driver's license, was enacted on $_/_/_$ and last amended on $_/_/_$, is in effect, and will be enforced during the fiscal year of the grant.

Learner's Permit Stage—requires testing and education, driving restrictions, minimum duration, and applicability to novice drivers younger than 21 years of age.

Legal citations:

- _____ Testing and education requirements
- Driving restrictions
- _____ Minimum duration
- _____ Applicability to notice drivers younger than 21 years of age
- _____ Exemptions from graduated driver licensing law

Intermediate Stage—requires driving restrictions, minimum duration, and applicability to any driver who has completed the learner's permit stage and who is younger than 18 years of age.

Legal citations:

- _____ Driving restrictions
- _____ Minimum duration
- _____ Applicability to any driver who has completed the learner's permit stage and is younger than 18 years of age
- _____ Exemptions from graduated driver licensing law

Additional Requirements During Both Learner's Permit and Intermediate Stages

Prohibition enforced as a primary offense on use of a cellular telephone or any communications device by the driver while driving, except in case of emergency. Legal citation(s):

Requirement that the driver who possesses a learner's permit or intermediate license remain conviction-free for a period of not less than six consecutive months immediately prior to the expiration of that stage. Legal citation(s):

License Distinguishability (*Check one box below and fill in any blanks under that checked box.*)

Requirement that the State learner's permit, intermediate license, and full driver's license are visually distinguishable. Legal citation(s):

OR

□ Sample permits and licenses containing visual features that would enable a law enforcement officer to distinguish between the State learner's permit, intermediate license, and full driver's license, are provided as HSP attachment #____.

OR

Description of the State's system that enables law enforcement officers in the State during traffic stops to distinguish between the State learner's permit, intermediate license, and full driver's license, are provided as HSP attachment #____.

Attachment A

Ohio Inspection Stations

All agencies listed conduct fitting stations for Ohio residents. The Ohio Buckles Buckeyes (OBB) sites are the designated agency in each county to distribute child safety restraints to low income families. Certified CPS Technicians are available during posted hours.

Fitting Station Name	Technician Coordinator Name	County	Population	Coordinator Name/Region
Adams/Brown Co EHS - OBB	Ramona Applegate/ Judy Tackett	Adams/ Brown	72,369	Donna Laake, Region 3
Allen Co. Health Dept OBB	Gina Veres	Allen	105,298	Gina Veres, Region 1
Ashland Fire Dept.	Rob McCrea	Ashland	50,043	Patti Powers, Region 2
Ashland Co. Health DeptOBB	Shirley Bixby	Ashland		Patti Powers, Region 2
Northwest Ambulance District	Rob Bernardo	Ashtabula	99,811	Tom Vilt, Region 6
Ashtabula Co. Health Dept.	Katie McInyre	Ashtabula		Tom Vilt, Region 6
UHHS Geneva Hospital - OBB	Sandy Pulsifer	Ashtabula		Tom Vilt, Region 6
TriState CAO-OBB	Kathleen Banks	Athens	64,681	Priscilla Pennington, Region 4
St. Mary's Police Dept.	Patti Hamilton	Auglaize	45,920	Jessica Saunders, Region 2
Wapakoneta Fire Dept.	Eric Sammetinger	Auglaize		Jessica Saunders, Region 2
East Ohio Regional Hospital- OBB	Christine Jenewein	Belmont	69,571	Patty Maag, Region 7
East Ohio Regional Hospital- OBB	Christine Jenewein	Belmont		Patty Maag, Region 7
Butler Co ESC - OBB	Lindsay Henrriquez	Butler	371,272	Donna Laake, Region 3
Fairfield Twp Fire Dept	Melissa McKendry	Butler		Donna Laake, Region 3
City of Fairfield Fire Dept	Jennifer Roseberry	Butler		Donna Laake, Region 3
Liberty Twp Fire Dept.	Chris Sanders	Butler		Donna Laake, Region 3
West Chester Fire Dept	Dane Fienning	Butler		Donna Laake, Region 3
Carroll Co. Health Dept - OBB	Tomi Moore	Carroll	28,275	Patty Maag, Region 7
Carroll Co. Health Dept - OBB	Tomi Moore	Carroll		Patty Maag, Region 7
Urbana Fire Division	Jeff Asper	Champaign	39,455	Jessica Saunders, Region 2
Clark Co. Combined Health District - OBB	Michelle Rhoads	Clark	136,137	Jessica Saunders, Region 2
Central Joint Fire-EMS District	Greg Wehrum	Clermont	200,2018	Donna Laake, Region 3
Miami Twp Fire Dept	Jason Burbrink	Clermont		Donna Laake, Region 3
Monroe Twp Fire Dept	Denny Lee	Clermont		Donna Laake, Region 3
Pierce Twp Fire Dept	Donald Gates	Clermont		Donna Laake, Region 3
Clermont Co - OBB	Greg Wehrum	Clermont		Donna Laake, Region 3
Clinton Co HD - OBB	Melanie Nienaber	Clinton	41,945	Donna Laake, Region 3
Columbiana Co. Health Dept OBB	Chastidy Hall	Columbiana	105,893	Tom Vilt, Region 6
Southern Local School District	Jacki DaLonzo	Columbiana		Tom Vilt, Region 6
Red Cross of Ohio Hills - OBB	Patty Maag	Coshocton	36,760	Patty Maag, Region 7
Red Cross of Ohio Hills - OBB	Patty Maag	Coshocton		Patty Maag, Region 7
Galion Co. Health DeptOBB	Brittany Hobson	Crawford	42,808	Patti Powers, Region 2
Crawford Co. Health Dept.	Rae Johnson	Crawford		Patti Powers, Region 2
Rainbow Babies & Children's Hospital- OBB	Tom Vilt	Cuyahoga	1,263,154	Tom Vilt, Region 6
Rainbow Babies & Children's Hospital- OBB	Tom Vilt	Cuyahoga		Tom Vilt, Region 6
Ahuja Medical Ctr	Tom Vilt	Cuyahoga		Tom Vilt, Region 6
Fairview Hosp	Sandy Criswell	Cuyahoga		Tom Vilt, Region 6
St John Medical Ctr	Trudy Tift	Cuyahoga		Tom Vilt, Region 6
Independence FD	Steve Rega	Cuyahoga		Tom Vilt, Region 6
Seven Hills FD	Jeff Gaebelein	Cuyahoga		Tom Vilt, Region 6
S. Euclid FD	Joe Zucarro	Cuyahoga		Tom Vilt, Region 6

Fitting Station Name	Technician Coordinator Name	County	Population	Coordinator Name/Region
Greenville Township Rescue - OBB	Ken Livingston	Darke	52,376	Jessica Saunders, Region 2
Defiance Co. Health Dept - OBB	Jamie Gerken	Defiance	38,532	Gina Veres, Region 1
Delaware Health District OBB	Jennifer Way- Young	Delaware	184,979	Ann Roderer, Region 5
Easter Seals Northern Ohio, Erie Co OBB	Patti Powers	Erie	76,048	Patti Powers, Region 2
Family Adult and Children First OBB	Ann Probasco	Fairfield	148,867	Ann Roderer, Region 5
Fayette Co. Health DeptOBB	Melissa Smith	Fayette	28,800	Jessica Saunders, Region 2
Columbus Public Health OBB	Ann Roderer	Franklin	1,212,263	Ann Roderer, Region 5
Norwich Twp Fire	Ron Philips	Franklin		Ann Roderer, Region 5
Jackson Twp Fire	Jenny Thomas	Franklin		Ann Roderer, Region 5
Washington Fire	Brad Flora	Franklin		Ann Roderer, Region 5
Fulton Co. Health Center	Candise Ankney	Fulton	42,488	Gina Veres, Region 1
Fulton Co. Health Dept - OBB	Andrea Schwiebert/ Heather Johnson	Fulton		Gina Veres, Region 1
Help Me Grow-OBB	Vicki Mulholand	Gallia	30,621	Priscilla Pennington, Region 4
Geauga Health Dept-OBB	Mindy White	Geauga	93,972	Tom Vilt, Region 3
Beavercreek Township Fire	Steve DuBois	Greene	163,204	Jessica Saunders, Region 2
Bellbrook Fire Dept.	Kevin Glueckert	Greene	,	Jessica Saunders, Region 2
GMN Tri-Co. CAC Inc -OBB	Barb Parr	Guernsey	39,636	Patty Maag, Region 7
Guernsey Co Children's Services	Kim Feldner	Guernsey	,	Patty Maag, Region 7
GMN Tri-Co. CAC Inc -OBB	Barb Parr	Guernsey		Patty Maag, Region 7
Guernsey Co Children's Services	Kim Feldner	Guernsey		Patty Maag, Region 7
Hamilton Co Norwood - OBB	Chandra Corbin	Hamilton	804,520	Donna Laake, Region 3
Cincinnati Children's Hospital	Susan Laurence	Hamilton	001,020	Donna Laake, Region 3
Blue Ash Fire Dept	Greg Preece	Hamilton		Donna Laake, Region 3
Cheviot Fire Dept	David Derbyshire	Hamilton		Donna Laake, Region 3
Colerain Twp Dept of Fire/EMS		Hamilton		Donna Laake, Region 3
Delhi Twp Fire Dept	Jennifer Dransman Dan Albertz	Hamilton		Donna Laake, Region 3
Elmwood Place Fire Dept	Alex Schmid	Hamilton		Donna Laake, Region 3
Forest Park Fire Dept	Jermaine Hill	Hamilton		Donna Laake, Region 3
Green Twp Fire Dept	Allen Boyle	Hamilton		Donna Laake, Region 3
Harrison Fire Dept	Steven Placke	Hamilton		Donna Laake, Region 3
Little Miami Joint Fire & Rescue		Hamilton		Donna Laake, Region 3
Loveland Police	Stephan Marks Chad Caudill	Hamilton		Donna Laake, Region 3
Madeira/Indian Hill Joint Fire De	Mel Pomfrey	Hamilton		Donna Laake, Region 3
Mariemont Fire Dept	Tim Peaker	Hamilton		Donna Laake, Region 3
Montgomery Fire Dept	Ben Shapiro	Hamilton		Donna Laake, Region 3
Norwood Health Dept	Chandra Corbin	Hamilton		Donna Laake, Region 3
Sharonville Fire Dept	Jeff Vaughn	Hamilton		Donna Laake, Region 3
Springdale Fire Dept	Tom Lindsey	Hamilton		Donna Laake, Region 3
Sycamore Twp Fire Dept	· · ·	Hamilton		Donna Laake, Region 3
Union Twp Fire Dept	Chris Handley Lee Schrichten	Hamilton		Donna Laake, Region 3
Amberley Village Police & Fire	Chris Fritsch	Hamilton		Donna Laake, Region 3
Anderson Twp Fire & Rescue	Ben Meyer	Hamilton		Donna Laake, Region 3
Milford Fire Dept	Jeff Nagelhout	Hamilton/ Clermont		Donna Laake, Region 3
Findlay City Health Dept	Jennifer Rathburn	Hancock	75,773	Gina Veres, Region 1
Hancock Co. Health Dept - OBB	Frances Meeks	Hancock		Gina Veres, Region 1
Kenton-Hardin Co. Health Dept - OBB	Mindy Friemoth	Hardin	31,641	Gina Veres, Region 1
Help Me Grow - OBB	Courtney Yarish	Harrison	15,622	Patty Maag, Region 7
Help Me Grow - OBB	Courtney Yarish	Harrison	10,022	Patty Maag, Region 7
Henry Co. Health Dept - OBB	Jennifer Wagner	Henry	28,092	Gina Veres, Region 1

Fitting Station Name	Technician Coordinator Name	County	Population	Coordinator Name/Region
Highland Co CA - OBB	Ada Amburgey	Highland	43,299	Donna Laake, Region 3
Hocking co Health OBB	Emily Norris	Hocking	28,665	Ann Roderer, Region 5
Holmes Co Health Dept - OBB	Raquel Miller	Holmes	43,593	Patty Maag, Region 7
Holmes Co Health Dept - OBB	Raquel Miller	Holmes		Patty Maag, Region 7
Easter Seals Northern Ohio, Huron Co OBB	Patti Powers	Huron	58,889	Patti Powers, Region 2
Huron Co. Health Dept.	Chris Cherry	Huron		Patti Powers, Region 2
Jackson Co. SEOEMS	Debbie Willis	Jackson	32,783	Priscilla Pennington, Region 4
Jackson State Patrol Post	Thomas Helm	Jackson		Priscilla Pennington, Region 4
Jackson EMS	Robin Reynolds	Jackson		Priscilla Pennington, Region 4
Jefferson Co. Health Dept OBB	Annette Stewart	Jefferson	67,964	Tom Vilt, Region 6
OSHP - Jefferson Co.	Tim Zook	Jefferson		Tom Vilt, Region 6
Toronto TEMS	Jeremiah Lucas	Jefferson		Tom Vilt, Region 6
Knox Co. Health DeptOBB	Mike Whitaker	Knox	60,810	Patti Powers, Region 2
Mt. Vernon Fire Dept.	Mike Cronin	Knox		Patti Powers, Region 2
Lake Health Dept-OBB	Christine Margalis	Lake	229,857	Tom Vilt, Region 6
Mentor PD	Marilyn Satterfield	Lake	-,	Tom Vilt, Region 6
Lake Health Dept-OBB	Christine Margalis	Lake		Tom Vilt, Region 6
Lawrence Co. Health Dept OBB	Raylene Maloy	Lawrence	61,917	Priscilla Pennington, Region 4
Licking co Health OBB	Ashley See		168,375	Ann Roderer, Region 5
Logan Co. Safe Kids - OBB	Allison Louden	Licking Logan	45,481	Jessica Saunders, Region 6
Russell's Point Police Dept.	Joe Freyhof	Logan		Jessica Saunders, Region 6
Lorain Co. General Health District-OBB	Joyce Davis	Lorain	302,827	Patti Powers, Region 2
Mercy Regional Medical Center	Amy Berry	Lorain	002,021	Patti Powers, Region 2
Lorain Co. Metroparks	Joe Patalon	Lorain		Patti Powers, Region 2
Elyria Memorial Hospital	Sandy Singelton	Lorain		Patti Powers, Region 2
Oberlin Fire Dept.	Sue Hiesser	Lorain		Patti Powers, Region 2
Elyria Fire Dept.	Bob Reiser	Lorain		Patti Powers, Region 2
Wellington Fire Dept.	Derick Oswald	Lorain		Patti Powers, Region 2
Avon Fire Dept.	Eric Dudziak	Lorain		Patti Powers, Region 2
ProMedica Toledo Children's Hospital -	Gina Veres	Lucas	436,393	
OBB		Lucas	430,393	Gina Veres, Region 1
Maumee Police Dept	Jillian Urbanski/ Wendy Newsome	Lucas		Gina Veres, Region 1
Whitehouse Fire Dept	Kelly Norris	Lucas		Gina Veres, Region 1
Whitehouse Police Dept	Ron Shellhammer/ Brad Baker	Lucas		Gina Veres, Region 1
Oregon Police Dept	Sara Shaw	Lucas		Gina Veres, Region 1
Ottawa Hills Police Dept	Chris Sargent/ Kim Bunce	Lucas		
Sylvania Police Dept	Stacey Pack	Lucas	+	Gina Veres, Region 1
Madison Co./London City Health Dept OBB	Alexis Evans	Madison	43,277	Gina Veres, Region 1 Jessica Saunders, Region 2
Akron Childrens - Beeghly - OBB	Gia Ramsey	Mahoning	233,869	Tom Vilt, Region 6
Springfield Police Dept.	Aimee Schweers	Mahoning	200,009	Tom Vilt, Region 6
Austintown Police Dept.	Jeff Toth	Mahoning		Tom Vilt, Region 6
Marion Co. MR/DD - OBB	Stephanie Langley	Marion	65,905	Patti Powers, Region 2
Community Action-OBB	Beth Ewing	Medina	174,915	Tom Vilt, Region 6
Medina Health Dept	Amy Pierce	Medina	.,	Tom Vilt, Region 6
Meigs Co. Help Me Grow - OBB	Priscilla Pennington	Meigs	23,496	Priscilla Pennington, Region 4
Mercer Co. Health Dept OBB	Julie Shaffer	Mercer	40,784	Jessica Saunders, Region 2
Troy Fire Dept.	Aaron Simmons	Miami	103,439	Jessica Saunders, Region 2
Troy Police Dept.	Joel Misirian	Miami	100,400	Jessica Saunders, Region 2

Fitting Station Name	Technician Coordinator Name	County	Population	Coordinator Name/Region
Monroe Co Board of DD- OBB	Staci Isaly	Monroe	14,585	Patty Maag, Region 7
Monroe Co Board of DD- OBB	Staci Isaly	Monroe		Patty Maag, Region 7
AAA Miami Valley - OBB	Diane Smith	Montgomery	535,846	Jessica Saunders, Region 2
Centerville Police Dept.	Tony Beran	Montgomery		Jessica Saunders, Region 2
Kettering Fire Dept.	Tracy Leach/ Nick Hosford	Montgomery		Jessica Saunders, Region 2
Moraine Fire Dept.	David Cooper	Montgomery		Jessica Saunders, Region 2
The Children's Medical Center of Dayton	Kelli Sharp/ Jessica Saunders	Montgomery		Jessica Saunders, Region 2
Vandalia Fire Dept.	Kim Hannahan	Montgomery		Jessica Saunders, Region 2
Washington Township Fire Dept.	Scott Henry	Montgomery		Jessica Saunders, Region 2
Morgan co Health OBB	Lisa King	Morgan	14,904	Ann Roderer, Region 5
Morrow Co. Health Dept OBB	Kelly Worstell	Morrow	35,033	Patti Powers, Region 2
Zanesville Health OBB	Tabatha Gaus	Muskingum	85,231	Ann Roderer, Region 5
Noble Co Health Dept- OBB	Chris Wise	Noble	14,628	Patty Maag, Region 7
Noble Co Health Dept- OBB	Chris Wise	Noble	. 1,020	Patty Maag, Region 7
Easter Seals Northern Ohio-OBB	Patti Powers	Ottawa	41,153	Patti Powers, Region 2
Paulding Co. Health Dept - OBB	Jessica Kohart	Paulding	19,254	Gina Veres, Region 1
		Ŭ	35,997	Ann Roderer, Region 5
Perry co Health OBB	Karie Cook	Perry	56,304	Ann Roderer, Region 5
Early Head Start OBB	Lori Reid	Pickaway Pike	-	
Pike Co. Health Dept OBB	Donetta Jones	-	28,367	Priscilla Pennington, Region 4
Portage Co. Health Dept OBB	Becky Lehman	Portage	163,862	Tom Vilt, Region 6
Aurora Fire Dept.	Stefen Krieger	Portage		Tom Vilt, Region 6
Preble Co. Health District - OBB	Leah McGuire	Preble	41,732	Jessica Saunders, Region 2
Putnam Co. Health Dept - OBB	Dawn Schmenk	Putnam	34,088	Gina Veres, Region 1
Richland Co. Health DeptOBB	Dana Eichelberger	Richland	121,773	Patti Powers, Region 2
Ross Health OBB	Kelley Minney	Ross	77,910	Ann Roderer, Region 5
Easter Seals Northern Ohio, Sandusky CoOBB	Patti Powers	Sandusky	60,098	Patti Powers, Region 2
Portsmouth City Health DeptOBB	Raylene Maloy	Scioto	78,153	Priscilla Pennington, Region 4
Seneca Co. Gen. Health District-OBB	Patti Powers	Seneca	55,914	Patti Powers, Region 2
Sidney Shelby Health Dept OBB	Tia Toner	Shelby	49,192	Jessica Saunders, Region 2
Early Childhood Resource Center- OBB	David Kerber	Stark	375,432	Patty Maag, Region 7
Stark Co Health Dept	Amanda Kelly	Stark		Patty Maag, Region 7
David YMCA	Debbie Sharkey	Stark		Patty Maag, Region 7
Greentown Fire Dept	Lorin Geiser	Stark		Patty Maag, Region 7
Hartville Fire Dept	LeAnn Johnson	Stark		Patty Maag, Region 7
North Canton EMS	Allen DeGuzman	Stark		Patty Maag, Region 7
Plain Twp Fire & Rescue	Troy Slabaugh	Stark		Patty Maag, Region 7
Jackson Twp Fire & Police	Aaron Stoller	Stark		Patty Maag, Region 7
North Canton Fire Dept	Scott Kelly	Stark		Patty Maag, Region 7
Uniontown Fire Dept	Jason Hamblin	Stark		Patty Maag, Region 7
Early Childhood Resource Center- OBB	David Kerber	Stark		Patty Maag, Region 7
Stark Co Health Dept	Amanda Kelly	Stark		Patty Maag, Region 7
David YMCA	Debbie Sharkey	Stark	1	Patty Maag, Region 7
Greentown Fire Dept	Lorin Geiser	Stark	1	Patty Maag, Region 7
Hartville Fire Dept	LeAnn Johnson	Stark	1	Patty Maag, Region 7
North Canton EMS	Allen DeGuzman	Stark		Patty Maag, Region 7
	, alon Boouzinan		+	Patty Maag, Region 7
	Troy Slabaugh			
Plain Twp Fire & Rescue	Troy Slabaugh	Stark		
Plain Twp Fire & Rescue Jackson Twp Fire & Police North Canton Fire Dept	Troy Slabaugh Aaron Stoller Scott Kelly	Stark Stark Stark		Patty Maag, Region 7 Patty Maag, Region 7 Patty Maag, Region 7

Fitting Station Name	Technician Coordinator Name	County	Population	Coordinator Name/Region
Akron Children's Hosp-OBB	Lisa Pardi	Summit	541,824	Tom Vilt, Region 6
Trumbull Co. Health Dept OBB	Rita Spahlinger	Trumbull	206,442	Tom Vilt, Region 6
Howland Fire Dept.	Gloria Beck	Trumbull		Tom Vilt, Region 6
Tuscarawas Co. Health Dept- OBB	Patty Maag	Tuscarawas	92,672	Patty Maag, Region 7
Tuscarawas Co. Health Dept- OBB	Patty Maag	Tuscarawas		Patty Maag, Region 7
Union Co. Health Dept OBB	Shawna Sue Jordan	Union	53,306	Jessica Saunders, Region 2
Van Wert Co. Health Dept - OBB	Kim Haas	Van Wert	28,459	Gina Veres, Region 1
Vinton Co. Health Dept OBB	Allie Miller	Vinton	13,276	Priscilla Pennington, Region 4
Warren Co CHD - OBB	Maria Ernest	Warren	219,169	Donna Laake, Region 3
Deerfield Twp Fire Dept	Ken Lynch	Warren		Donna Laake, Region 3
Hamilton Twp Fire Dept	Brent Daniels	Warren		Donna Laake, Region 3
Marietta-OBB	Jonni Tucker	Washington	61,310	Priscilla Pennington, Region 4
Community Action Wayne/Medina	Tanya Banfield	Wayne	115,071	Patty Maag, Region 7
Aultman Orrville Hospital	Laurie Aulgar	Wayne		Patty Maag, Region 7
Community Action Wayne/Medina	Tanya Banfield	Wayne		Patty Maag, Region 7
Aultman Orrville Hospital	Laurie Aulgar	Wayne		Patty Maag, Region 7
Williams Co. Health Dept - OBB	Karen Hauck/ Candy Scribner	Williams	37,500	Gina Veres, Region 1
Wood Co. Hospital - OBB	Terry Gundy/ Dawn Miller	Wood	129,264	Gina Veres, Region 1
Wyandot Co. Health DeptOBB	Patti Powers	Wyandot	22,447	Patti Powers, Region 2
	Population served by Fitting Stations		11,570,808	
	Total State Population		11,570,808	
		Percent Served	100%	

Ohio CPS Instructor Listing

First Name	Last Name	Company Name	County	Cert Start Date	Cert End Date	Last Updated
Ron	Phillips	Car Seat Consultants	Clark	7/2/2013	7/1/2015	5/24/2013
Jacki	DaLonzo	Southern Local School District	Columbiana	8/28/2013	8/27/2015	8/13/2013
Chrystal	Gullett	Rainbow Babies & Children's Hospital	Cuyahoga	9/2/2013	9/1/2015	9/16/2013
Kenneth	Taylor	University Hospital	Cuyahoga	6/16/2012	6/15/2014	9/27/2012
Thomas	Vilt	Rainbow Babies and Children's Hospital	Cuyahoga	6/2/2013	6/1/2015	5/20/2013
Kathryn	Wesolowski	Rainbow Babies & Children's Hospital	Cuyahoga	5/16/2013	5/15/2015	3/1/2013
Christy	Bailey	Westerville Communications	Franklin	6/2/2014	6/1/2016	5/14/2014
Judy	Hirschfeld	Nationwide Children's Hospital	Franklin	6/23/2013	6/22/2015	11/4/2013
Kellie	O'Riordan	Nationwide Children's Hospital/ Easter Seals MV	Franklin	4/20/2014	4/19/2016	4/22/2014
Ann	Roderer	Columbus Public Health	Franklin	9/23/2013	9/22/2015	9/4/2013
Jenny	Thomas	Jackson Township Fire Department	Franklin	5/19/2014	5/18/2016	2/28/2014
Vicki	Conneighton	N/A	Hamilton	8/15/2013	8/14/2015	4/18/2014
Krista	Jones	TriHealth Think First Injury Prevention Programs	Hamilton	6/2/2013	6/1/2015	5/21/2013
Donna	Laake	Cincinnati Children's Hospital Medical Center	Hamilton	6/8/2013	6/7/2015	4/30/2014
Susan	Laurence	Cincinnati Children's Hospital Medical Center	Hamilton	4/2/2013	4/1/2015	12/20/2012
Emily	Lee	Cincinnati Children's Hospital Medical Center	Hamilton	4/19/2013	4/18/2015	4/30/2014
Benjamin	Shapiro	City of Montgomery Fire Dept.	Hamilton	8/15/2013	8/14/2015	7/15/2013
Linda	White	Child Passenger Safety Consultant	Hamilton	11/2/2013	11/1/2015	12/17/2013
Carol	Bates	Carol M Bates	Lucas	7/4/2013	7/3/2015	5/27/2013
Theresa	Kirkham	ProMedica Toledo Children's Hospital	Lucas	5/2/2013	5/1/2015	4/23/2013
Gina	Veres	Toledo Children's Hospital	Lucas	10/2/2013	10/1/2015	9/19/2013
Erin	Whitton	Capable Kids LLC	Lucas	6/29/2013	6/28/2015	4/24/2014
Faith	Yingling		Lucas	2/1/2014	1/31/2016	1/26/2014
Gia	Ramsey	Akron Children's Hospital Mahoning Valley	Mahoning	4/29/2013	4/28/2015	4/17/2014
Tracy	Styka	Tracy Styka	Mahoning	9/2/2013	9/1/2015	9/23/2013
Amy	Pierce	Medina County Health Department	Medina	10/12/2012	10/11/2014	8/23/2012
Angie	Ewing	Angie Ewing	Mercer	9/29/2013	9/28/2015	9/23/2013
Dave	Sander	Evenflo Co.	Montgomery	7/29/2013	7/28/2015	7/24/2013
Jessica	Saunders	The Children's Medical Center	Montgomery	7/11/2013	7/10/2015	6/14/2013
Priscilla	Pennington	Portsmouth city health department	Scioto	5/21/2014	5/20/2016	3/26/2014
Lisa	Roberts	Portsmouth City Health Department	Scioto	9/2/2013	9/1/2015	9/16/2013
Amanda	Eckelberry Kelly	Stark County Health Dept./Safe Kids	Stark	6/26/2013	6/25/2015	4/4/2013
Kristen	Hendricks	Kristen Hendricks	Stark	6/13/2013	6/12/2015	4/30/2014
Scott	Kelly	NA	Stark	9/23/2013	9/22/2015	6/15/2013
Mark	Harper	Home	Summit	6/7/2013	6/6/2015	6/6/2013
Patricia	Maag	Tuscarawas County Health Dept.	Tuscarawas	9/2/2013	9/1/2015	7/31/2013

Ohio CPS Tech Listing

CindyNetwordAAA Onio Auto Club, Club, MarineAlianJit2013Jit202015Jit202013Jit22013Jit22013Jit	First Name	Last Name	Company Name	County	Cert Start Date	Cert End Date	Last Updated	Status Updated
Paula Strickler Lina Polics Department Allen 1028/2013 1028/2013 1028/2013 1028/2013 1028/2013 1028/2013 1028/2013 1028/2012 6/14/2012 6/14/2012 6/14/2012 6/14/2012 6/14/2012 6/14/2012 6/14/2012 6/14/2012 6/14/2012 10/28/2013 9/18/2003 Anthony Coletta Ashland Fine Department Ashland 10/92/2012 10/92/2014 10/92/2014 10/92/2014 10/92/2014 10/92/2014 10/92/2014 10/92/2014 10/92/2014 10/92/2014 10/92/2014 10/92/2014 10/92/2014 10/92/2014 10/92/2014 10/92/2014 10/92/2014 10/92/2014 10/92/2014 10/92/2014 1	Cindy	Nelson	AAA Ohio Auto Club	Allen	3/22/2014	3/21/2016	4/9/2014	3/22/2014
Shriey Bioly Ashland Caurty-City Health Department Ashland 10/42012 6/14/2012 6/14/2012 10/42012 10/42012 10/42012 10/42012 10/42012 10/92012	Michael	Smith	Shawnee Twp Fire Dept	Allen	1/31/2013	1/30/2015	6/18/2013	10/23/2006
Matt Burd Ashland Fire Department Ashland 109/2012 109/2012 109/2012 109/2013 49/2013 49/2013 49/2013 49/2013 49/2013 49/2013 49/2013 49/2013 49/2013 49/2013 49/2013 49/2013 49/2013 49/2013 49/2013 49/2013 69/2012 109/20	Paula	Strickler	Lima Police Department	Allen	10/29/2013	10/28/2015	10/28/2013	10/29/2011
Anthony Coletta Ashland Fire Department Ashland 9/26/2013 9/18/2013 9/18/2013 Catifin Easter Seals Northern Disio Ashland 10/9/012	Shirley	Bixby	Ashland County-City Health Department	Ashland	6/14/2012	6/13/2014	6/14/2012	6/14/2012
Catilin Eishen Easter Seals Northern Ohio Ashland 10/9/2012 10/9/2012 10/9/2012 Jacob Gost Ashland C help Me GrowTri Co ESC Ashland 5/5/2014 5/2/2014	Matt	Burd	Ashland Fire Department	Ashland	10/9/2012	10/8/2014	10/10/2012	10/9/2012
Jacob Goist Ashland Fire Dept Ashland 55/2014	Anthony	Coletta	Ashland Fire Department	Ashland	9/26/2013	9/25/2015	9/19/2013	9/18/2007
Tarah Hall Ashland Co Help Mc GrowTri Co ESC Ashland 5/5/2014 5/5/2014 5/5/2014 5/5/2014 5/5/2014 5/5/2014 5/5/2014 5/5/2014 5/5/2014 5/5/2014 1/01/2012 1/01/2012 1/01/2012 1/01/2012 1/01/2012 1/01/2012 1/01/2012 1/01/2012 1/01/2012 1/01/2012 1/01/2014	Caitlin	Eishen	Easter Seals Northern Ohio	Ashland	10/9/2012	10/8/2014	10/9/2012	10/9/2012
Justin Hubler Ashland Fire Department Ashland 109/2012 10/8/2014 10/8/2012 10/8/2012 10/8/2012 10/8/2012 10/8/2013 10/2/2013 10/2/2013 10/2/2013 10/2/2013 10/2/2013 10/2/2013 10/2/2013 10/2/2013 10/2/2013 10/2/2013 2/2/2014 2/2/2013 6/2/2013 6/2/2013 6/2/2013 6/2/2013 6/2/2013 6/2/2013 6/2/2013 6/2/2013 6/2/2013 6/2/2/2013 6/2/2/2013 6/2/2/2013 6/2/2/2013 6/2/2/2013 6/2/2/2013 6/2/2/2013 6/2/2/2013 6/2/2/2/2/2 6/2/2/2013 6/2/2/2/2/2/2/2/2/2/2/2/2/2/2/2/2/2/2/2	Jacob	Goist	Ashland Fire Dept	Ashland	5/5/2014	5/4/2016	5/5/2014	5/5/2014
Adam Ison Ashland Fire Dept Ashland 10/29/2013 10/29/2015 10/2/2014 10/29/2014 Rob McCrea Ashland Fire Department Ashland 10/9/2014 2/24/2014 10/9/2012 Rob BERNARDO NORTHWEST AMBULANCE SERVICES Ashlabula 5/1/2015 2/26/2014 1/22/2006 Gary Weich Northwest Ambulance Ashlabula 5/2/2014 5/2/2016 5/2/2016 5/2/2016 5/2/2016 5/2/2016 5/2/2016 5/2/2016 5/2/2016 5/2/2016 5/2/2016 5/2/2016 5/2/2011 5/4/2010 Jeremy Young Conneaut Fire Department Ashlabula 5/2/2013 6/2/2013 6/2/2013 6/2/2013 6/2/2011 5/2/2011 <	Tarah	Hall	Ashland Co Help Me Grow/Tri Co ESC	Ashland	5/5/2014	5/4/2016	5/5/2014	5/5/2014
Rob McCrea Ashland Fire Department Ashland 10/9/2012 10/8/2014 2/2/2/014 10/9/2012 ROB BERNARDO NORTHWEST AMBULANCE SERVICES Ashlabula 4/1/2014 3/31/2016 3/28/2014 3/22/2016 3/21/2014 1/29/2016 3/21/2014 1/29/2016 3/21/2014 1/29/2016 3/21/2014 1/29/2016 3/21/2014 1/29/2016 5/27/2016 5/27/2016 5/27/2014 5/17/2010 5/27/2014 5/17/2010 5/27/2014 5/17/2010 5/27/2014 5/17/2010 5/27/2014 5/17/2010 5/27/2014 5/27/2014 5/27/2014 5/27/2014 5/27/2014 5/27/2014 5/27/2014 5/27/2014 5/27/2014 5/27/2014 5/27/2014 5/27/2014 5/29/2011 5/21/2014 5/29/2011 5/21/2014 5/29/2011 5/21/2014 5/29/2011 5/21/2014 5/22/2014 5/2/2013 6/22/2013 6/22/2013 6/22/2013 6/22/2013 6/22/2013 6/22/2013 6/22/2013 6/22/2013 6/22/2013 6/22/2013 6/22/2013 6/22/2013 6/22/2013 6/22/2013	Justin	Hubler	Ashland Fire Department	Ashland	10/9/2012	10/8/2014	10/10/2012	10/9/2012
ROB BERNARDO NORTHWEST AMBULANCE SERVICES Ashtabula 4/1/2014 3/31/2016 3/26/2014 3/24/2014 Joseph Carroll Ashtabula County Safe Communities Ashtabula 5/2/2016 5/2/2016 3/2/2/2014 5/2/2/2016 3/2/2/2014 5/2/2/2016 3/2/2/2014 5/2/2/2016 5/2/2/2016 5/2/2/2016 5/2/2/2016 5/2/2/2016 5/2/2/2016 5/2/2/2011 5/2/2/2011 5/2/2/2011 5/2/2/2/2011 5/2/2/2/2011 5/2/2/2/2/2/2/2/2/2/2/2/2/2/2/2/2/2/2/2	Adam	Ison	Ashland Fire Dept	Ashland	10/29/2013	10/28/2015	10/3/2013	10/29/2011
Joseph Carroll Ashtabula County Safe Communities Ashtabula 5/2/2013 5/1/2015 2/26/2014 SANDV PULSIFER UHHS Geneva Medical Center Ashtabula 3/23/2014 3/21/2016 3/21/2016 3/21/2016 3/21/2016 3/21/2016 5/21/2016 5/21/2016 5/21/2016 5/21/2016 5/21/2016 5/21/2016 5/21/2016 5/21/2016 5/21/2016 5/21/2016 5/21/2016 5/21/2016 5/21/2016 5/21/2016 5/21/2016 5/21/2016 5/21/2016 5/21/2016 5/21/2016 6/21/2016 6/21/2016 6/21/2016 6/21/2017 6/21	Rob	McCrea	Ashland Fire Department	Ashland	10/9/2012	10/8/2014	2/26/2014	10/9/2012
SANDY PULSIFER UHHS Geneva Medical Center Ashtabula 3/23/2014 3/22/2016 3/21/2014 1/29/2006 Gary Weich Northwest Ambulance Ashtabula 5/28/2014 5/27/2016 5/27/2016 5/27/2016 5/27/2014 5/4/2010 Jeremy Young Conneaut Fire Department Ashtabula 5/28/2013 6/28/2015 6/11/2013 6/28/2011 6/28/2015 6/11/2013 6/28/2011 Lucinda Carson Head Start Athens 6/29/2013 6/28/2015 6/11/2013 6/28/2015 6/11/2013 6/24/2014 6/12/2016 5/12/2016	ROB	BERNARDO	NORTHWEST AMBULANCE SERVICES	Ashtabula	4/1/2014	3/31/2016	3/26/2014	3/24/2014
Gary Weich Northwest Ambulance Ashtabula 5/28/2014 5/27/2016 5/27/2014 6/22/2013 6/22/2013 6/22/2013 6/22/2013 6/22/2013 6/22/2013 6/22/2013 6/22/2013 6/22/2013 6/22/2013 6/22/2013 6/22/2013 6/22/2013 5/2/2014 5/1/2014	Joseph	Carroll	Ashtabula County Safe Communities	Ashtabula	5/2/2013	5/1/2015	2/26/2014	
Jeremy Young Conneaut Fire Department Ashtabula 5/28/2014 5/27/2016 5/27/2014	SANDY	PULSIFER	UHHS Geneva Medical Center	Ashtabula	3/23/2014	3/22/2016	3/21/2014	1/29/2006
Kathleen Bankes Hocking Athens Perry Community Action Hocking Athens, Perry Community Action Head Start Athens 6/29/2013 6/28/2015 6/11/2013 6/29/2011 Jucinda Carson Head Start Athens 6/29/2013 6/28/2015 6/11/2013 6/29/2011 Judi Hart Agency Athens 6/29/2013 6/28/2015 6/21/2013 6/22/2014 5/22/2013 6/22/2013 6/22/2014 5/22/2013 5/22/2012 Lynette Debertrand East Ohio Regional Huest Huest F/29/2014 F/21/2012 10/17/2014 10/8/2012 10/8/2012 10/8/2012 10/8/2012	Gary	Welch	Northwest Ambulance	Ashtabula	5/28/2014	5/27/2016	5/27/2014	5/17/2010
Lucinda Hocking Athens, Perry Community Action Athens 6/28/2013 6/21/2013 6/21/2013 6/29/2011 Jodi Hart Agency Athens 6/28/2013 6/28/2015 6/11/2013 6/29/2014 5/2/2014 5/2/2014 5/2/2014 5/2/2012 1/2/2014 1/2/2012 1/2/2/2012 1/2/2/2012 1/2/2/2	Jeremy	Young	Conneaut Fire Department	Ashtabula	5/28/2014	5/27/2016	5/27/2014	5/4/2010
Lucinda Hocking Athens, Perry Community Action Athens 6/28/2013 6/21/2013 6/21/2013 6/29/2011 Jodi Hart Agency Athens 6/28/2013 6/28/2015 6/11/2013 6/29/2014 5/2/2014 5/2/2014 5/2/2014 5/2/2012 1/2/2014 1/2/2012 1/2/2/2012 1/2/2/2012 1/2/2/2	Kathleen	Bankes	Hocking Athens Perry Community Action	Athens	6/29/2013	6/28/2015	6/11/2013	6/29/2011
Jodi Hart Agency Athens 6/29/2013 6/28/2015 6/11/2013 6/22/2011 Ruby Kilkenny HAPCA Head Start Athens 6/24/2013 6/23/2015 6/24/2013 6/24/2013 Amanda Williams HAPCA Head Start Athens 6/24/2013 6/24/2013 6/24/2013 6/24/2013 6/24/2013 6/24/2013 6/24/2013 6/24/2013 6/24/2013 6/24/2013 6/24/2013 6/24/2013 6/24/2013 6/24/2013 6/24/2013 6/24/2014 5/10/2014 5/10/2014 5/10/2014 5/10/2014 5/10/2014 5/10/2014 5/10/2014 5/10/2014 5/10/2014 5/10/2014 10/8/2012 10/8/	Lucinda	Carson	Hocking.Athens.Perry Community Action Head Start	Athens	6/29/2013	6/28/2015	6/11/2013	6/29/2011
Amanda Williams HAPCA Head Start Athens 6/24/2013 6/24/2013 6/24/2013 6/24/2013 Eric Sammetinger Wapakoneta Fire Department Auglaize 5/10/2014 5/9/2016 5/2/2014 5/2/2014 5/2/2014 5/2/2012 Lynette Debertrand Hospital Belmont 10/8/2012 10/7/2014 10/8/2012 10/8/2012 Maxine Jurovcik East Ohio Regional Belmont 10/8/2012 10/7/2014 10/8/2012 10/8/2012 Frin Lude East Ohio Regional Hospital Belmont 12/17/2012 12/17/2012 12/17/2012 12/17/2012 12/17/2012 12/17/2012 Ramona Applegate Adams-Brown Eastly Head Start Brown 5/14/2014 5/13/2016 4/15/2014 4/15/2	Jodi	Hart		Athens	6/29/2013	6/28/2015	6/11/2013	6/29/2011
Eric Sammetinger Wapakoneta Fire Department Auglaize 5/10/2014 5/9/2016 5/2/2014 5/2/2014 Lynette Debertrand Hospital Belmont 10/8/2012 10/7/2014 10/8/2012 10/8/2012 Maxine Jurovcik Hospital Belmont 10/8/2012 10/7/2014 10/8/2012 10/8/2012 Erin Lude East Ohio Regional Hospital Belmont 12/17/2012 12/17/2012 12/17/2012 12/17/2012 Ramona Applegate Adams-Brown Head Start Brown 9/1/2014 5/13/2016 4/15/2014 4/17/2012 Angel Hoop Eart Mead Start Brown 5/14/2014 5/13/2016 4/15/2014 4/15/2014 Amber JIMISON Adams Brown Early Head Start Brown 5/14/2014 5/12/2016 4/15/2014 3/22/2008 Judy Tackett Adams Brown Early Head Start Brown 5/12/2014 5/12/2015 9/13/2013 9/13/2013 Judy Tackett Adams Brown Early Head Start Brown 12/	Ruby	Kilkenny	HAPCA Head Start	Athens	6/24/2013	6/23/2015	6/24/2013	6/24/2013
Lynette Debertrand Hospital Belmont 10/8/2012 10/7/2014 10/8/2012 10/8/2012 Maxine Jurovcik Hospital Belmont 10/8/2012 10/7/2014 10/8/2012 10/8/2012 Erin Lude East Ohio Regional Hospital Belmont 12/17/2012 12/17/2012 12/17/2012 12/17/2012 12/17/2012 12/17/2012 12/17/2012 12/17/2014 10/8/2012 10/8/2014 3/2/2010 Amanda Dillow Adams Brown Early Head Start Brown 5/1/2/2014 5/1/2/2014 4/1/5/2014 3/2/2/2/	Amanda	Williams	HAPCA Head Start	Athens	6/24/2013	6/23/2015	6/24/2013	6/24/2013
Lynette Debertrand Hospital Belmont 10/8/2012 10/7/2014 10/8/2012 10/8/2012 Maxine Jurovcik Hospital Belmont 10/8/2012 10/7/2014 10/8/2012 10/8/2012 Erin Lude East Ohio Regional Hospital Belmont 12/17/2012 12/16/2014 12/17/2012 12/17/2014 4/15/2014 4/12/2010 Amanda Dilow Adams Brown Early Head Start Brown 5/14/2014 5/13/2016 4/15/2014 4/15/2014 4/12/2010 Heather Roush Adams Brown Early Head Start Brown 12/9/2013 12/8/2013 12/12/2013 12/12/2013 12/12/2013 </td <td>Eric</td> <td>Sammetinger</td> <td></td> <td>Auglaize</td> <td>5/10/2014</td> <td>5/9/2016</td> <td>5/2/2014</td> <td>5/24/2012</td>	Eric	Sammetinger		Auglaize	5/10/2014	5/9/2016	5/2/2014	5/24/2012
Maxine Jurovcik Hospital Belmont 10/8/2012 10/7/2014 10/8/2012 10/8/2012 Erin Lude East Ohio Regional Hospital Belmont 12/17/2012 12/16/2014 12/17/2012 12/17/2012 Ramona Applegate Adams-Brown Head Start Brown 9/2/2013 9/1/2015 9/2/2003 9/2/2009 Amanda Dillow Adams Brown Early Head Start Brown 5/14/2014 5/3/3/2016 4/15/2014 3/28/2008 Judy Tackett Adams Brown Early Head Start Brown 5/1/2/013 12/8/2015 1/1/3/2013 6/2/2/2010 Charderson Butler County Educational Service Center Butler 6/18/2012 6/17/2014 </td <td>Lynette</td> <td>Debertrand</td> <td>Hospital</td> <td>Belmont</td> <td>10/8/2012</td> <td>10/7/2014</td> <td>10/8/2012</td> <td>10/8/2012</td>	Lynette	Debertrand	Hospital	Belmont	10/8/2012	10/7/2014	10/8/2012	10/8/2012
Ramona Applegate Adams-Brown Head Start Brown 9/2/2013 9/1/2015 9/25/2013 9/2/2009 Amanda Dillow Adams Brown Early Head Start Brown 5/14/2014 5/13/2016 4/15/2014 4/17/2010 Angel Hoop Early Head Start Brown 5/14/2014 5/13/2016 4/15/2014 2/23/2006 Amber JIMISON Adams Brown Early Head Start Brown 5/14/2014 5/13/2016 4/15/2014 4/15/2014 4/12/2010 Heather Roush Adams Brown Early Head Start Brown 5/2/2013 12/8/2015 8/12/2013 12/2/2011 Chawn Anderson Butler County Early Head Start Brown 12/9/2013 9/13/2013 10/14/20006 Kayla Cassi	Maxine	Jurovcik	•	Belmont	10/8/2012	10/7/2014	10/8/2012	10/8/2012
Amanda Dillow Adams Brown Early Head Start Brown 5/14/2014 5/13/2016 4/15/2014 4/15/2014 4/15/2014 Angel Hoop Early Head Start Brown 5/4/2014 5/3/2016 4/15/2014 2/23/2006 Amber JIMISON Adams Brown Early Head Start Brown 5/14/2014 5/13/2016 4/15/2014 4/15/2014 4/12/010 Heather Roush Adams Brown Early Head Start Brown 5/2/2014 5/1/2016 4/15/2014 3/28/2008 Judy Tackett Adams Brown Early Head Start Brown 12/9/2013 12/8/2015 8/12/2013 12/2/2011 Chawn Anderson Butler County Educational Service Center Butler 9/13/2013 9/13/2013 9/13/2013 9/13/2013 9/13/2013 10/13/2012 10/17/2014 4/14/2014 6/2/2010 Terry Bretz City of Springdale Fire Dept Butler 10/18/2012 10/17/2014 4/14/2012 6/2/2010 Dane Fienning West Chester Fire Department Butler 6/18/2012	Erin	Lude	East Ohio Regional Hospital	Belmont	12/17/2012	12/16/2014	12/17/2012	12/17/2012
Angel Hoop Early Head Start Brown 5/4/2014 5/3/2016 4/15/2014 2/23/2006 Amber JIMISON Adams Brown Early Head Start Brown 5/14/2014 5/13/2016 4/15/2014 4/15/2014 4/15/2014 4/15/2014 4/12/2010 Heather Roush Adams Brown Early Head Start Brown 5/2/2014 5/1/2016 4/15/2014 3/28/2008 Judy Tackett Adams Brown Early Head Start Brown 12/9/2013 12/8/2015 8/12/2013 12/2/2011 Chawn Anderson Butler County Early Head Start Butler 6/24/2013 6/23/2015 11/13/2013 6/24/2013 Julia Beiser Liberty Township Fire Depattment Butler 6/18/2012 6/17/2014 4/14/2014 6/2/2010 Terry Bretz City of Springdale Fire Dept. Butler 10/18/2012 10/17/2014 10/10/2012 10/4/2006 Kayla Cassidy Butler County Educational Service Center Butler 6/18/2012 6/17/2014 5/9/2012 5/2/2010	Ramona	Applegate	Adams-Brown Head Start	Brown	9/2/2013	9/1/2015	9/25/2013	9/2/2009
Amber JIMSON Adams Brown Early Head Start Brown 5/14/2014 5/13/2016 4/15/2014 4/12/010 Heather Roush Adams Brown Early Head Start Brown 5/2/2014 5/1/2016 4/15/2014 3/28/2008 Judy Tackett Adams Brown Early Head Start Brown 12/9/2013 12/8/2015 8/12/2013 12/2/2011 Chawn Anderson Butler County Early Head Start Butler 6/24/2013 6/23/2015 11/13/2013 6/24/2013 Mandy Anderson Butler County Educational Service Center Butler 6/18/2012 6/17/2014 4/14/2014 6/2/2010 Terry Bretz City of Springdale Fire Dept. Butler 10/18/2012 10/17/2014 10/10/2012 10/4/2006 Kayla Cassidy Butler County Educational Service Center Butler 6/18/2012 6/17/2014 5/9/2012 5/2/2010 Dane Fienning West Chester Fire Department Butler 6/18/2012 6/17/2014 6/14/2012 6/2/2010 Nika Gilbert <	Amanda	Dillow	Adams Brown Early Head Start	Brown	5/14/2014	5/13/2016	4/15/2014	4/1/2010
HeatherRoushAdams Brown Early Head StartBrown5/2/20145/1/20164/15/20143/28/2008JudyTackettAdams Brown Early Head StartBrown12/9/201312/8/20158/12/201312/2/2011ChawnAndersonButler County Early Head StartButler6/24/20136/23/201511/13/20136/24/2013MandyAndersonButler County Educational Service CenterButler9/13/20139/12/20159/13/20139/13/2013JuliaBeiserLiberty Township Fire DepartmentButler6/18/20126/17/20144/14/20146/2/2010TerryBretzCity of Springdale Fire Dept.Butler10/18/201210/17/201410/10/201210/4/2006KaylaCassidyButler County Educational Service CenterButler9/13/20139/13/20139/13/20139/13/2013IanCoxLiberty Township Fire DepartmentButler6/18/20126/17/20145/9/20125/21/2010DaneFienningWest Chester Fire DepartmentButler6/18/20134/14/20153/29/20134/15/2013NikaGilbertBCESCButlerButler1/11/9/20121/11/8/20148/14/201210/6/2006AaronHarrisBESI IncButlerButler1/11/9/20131/21/5/20155/15/20135/15/2013DavidHayesMonroe Fire DepartmentButlerButler5/15/20135/14/20153/28/20134/15/2013LindsayHenriquezButler County E	Angel	Ноор	Early Head Start	Brown	5/4/2014	5/3/2016	4/15/2014	2/23/2006
HeatherRoushAdams Brown Early Head StartBrown5/2/20145/1/20164/15/20143/28/2008JudyTackettAdams Brown Early Head StartBrown12/9/201312/8/20158/12/201312/2/2011ChawnAndersonButler County Early Head StartButler6/24/20136/23/201511/13/20136/24/2013MandyAndersonButler County Educational Service CenterButler9/13/20139/12/20159/13/20139/13/2013JuliaBeiserLiberty Township Fire DepartmentButler6/18/20126/17/20144/14/20146/2/2010TerryBretzCity of Springdale Fire Dept.Butler10/18/201210/17/201410/10/201210/4/2006KaylaCassidyButler County Educational Service CenterButler9/13/20139/12/20159/30/20139/13/2013IanCoxLiberty Township Fire DepartmentButler6/18/20126/17/20145/12/1016/2/2010DaneFienningWest Chester Fire DepartmentButler6/18/20131/11/8/20148/14/20126/2/2010NikaGilbertBCESCButlerButler1/11/9/201211/18/20148/14/20131/16/2014AaronHarrisBESI IncButlerButler1/11/9/20131/11/8/20148/14/20131/16/2014DavidHayesMonroe Fire DepartmentButlerButler5/15/20135/15/20135/15/20135/15/20135/15/2013LindsayHenriquez <t< td=""><td>Amber</td><td>JIMISON</td><td>Adams Brown Early Head Start</td><td>Brown</td><td>5/14/2014</td><td>5/13/2016</td><td>4/15/2014</td><td>4/1/2010</td></t<>	Amber	JIMISON	Adams Brown Early Head Start	Brown	5/14/2014	5/13/2016	4/15/2014	4/1/2010
Chawn Anderson Butler County Early Head Start Butler 6/24/2013 6/23/2015 11/13/2013 6/24/2011 Mandy Anderson Butler County Educational Service Center Butler 9/13/2013 9/12/2015 9/13/2013 9/13/2013 9/13/2013 9/13/2013 9/13/2013 9/13/2013 9/13/2013 9/13/2013 9/13/2013 9/13/2013 9/13/2013 9/13/2013 9/13/2013 9/13/2013 9/13/2013 9/13/2013 9/13/2013 9/13/2013 10/17/2014 4/14/2014 6/2/2010 Terry Bretz City of Springdale Fire Dept. Butler 10/18/2012 10/17/2014 10/10/2012 10/4/2006 Kayla Cassidy Butler County Educational Service Center Butler 9/13/2013 9/13/2013 9/13/2013 9/13/2013 9/13/2013 10/4/2006 Kayla Cassidy Butler County Educational Service Center Butler 6/18/2012 6/17/2014 5/9/2012 5/21/2010 Dane Fienning West Chester Fire Department Butler 6/18/2012 6/17/2014 6/14/2012	Heather	Roush	Adams Brown Early Head Start	Brown		5/1/2016	4/15/2014	3/28/2008
Mandy Anderson Butter County Educational Service Center Butler 9/13/2013 9/13/2013 9/13/2013 9/13/2013 9/13/2013 9/13/2013 9/13/2013 9/13/2013 9/13/2013 9/13/2013 9/13/2013 9/13/2013 9/13/2013 9/13/2013 9/13/2013 9/13/2014 4/14/2014 6/2/2010 Terry Bretz City of Springdale Fire Dept. Butler 10/18/2012 10/17/2014 10/10/2012 10/4/2006 Kayla Cassidy Butler County Educational Service Center Butler 9/13/2013 9/13/2013 9/13/2013 9/13/2013 9/13/2013 10/4/2006 Kayla Cassidy Butler County Educational Service Center Butler 9/13/2013 9/13/2014 6/17/2014 5/9/2012 5/21/2010 Dane Fienning West Chester Fire Department Butler 6/18/2012 6/17/2014 6/14/2012 6/2/2010 Nika Gilbert BCESC Butler 11/19/2013 4/14/2015 3/29/2013 4/15/2011 Scott Goller City of Fairfield Fire Dept.	Judy	Tackett	Adams Brown Early Head Start	Brown	12/9/2013	12/8/2015	8/12/2013	12/2/2011
JuliaBeiserLiberty Township Fire DepartmentButler6/18/20126/17/20144/14/20146/2/2010TerryBretzCity of Springdale Fire Dept.Butler10/18/201210/17/201410/10/201210/4/2006KaylaCassidyButler County Educational Service CenterButler9/13/20139/12/20159/30/20139/13/2013IanCoxLiberty Township Fire DepartmentButler6/18/20126/17/20145/9/20125/21/2010DaneFienningWest Chester Fire DepartmentButler6/18/20126/17/20146/14/20126/2/2010NikaGilbertBCESCButler4/15/20134/14/20153/29/20134/15/2011ScottGollerCity of Fairfield Fire Dept.Butler11/19/201211/18/20148/14/201210/6/2006AaronHarrisBESI IncButler12/16/201312/15/201512/16/201312/16/201312/16/2013DavidHayesMonroe Fire DepartmentButler5/15/20135/14/20153/28/20134/15/2011LindsayHenrriquezButler County Educational Service CenterButler4/15/20134/14/20153/28/20134/15/2011ChrisHoopsLiberty Township Fire DepartmentButler9/28/20129/27/20149/28/20129/28/20129/28/2012ChrisHoopsLiberty Township Fire DepartmentButler5/16/20145/15/20165/16/20145/16/2014ChrisHoopsLiberty Township Fire De	Chawn	Anderson	Butler County Early Head Start	Butler	6/24/2013	6/23/2015	11/13/2013	6/24/2011
JuliaBeiserLiberty Township Fire DepartmentButler6/18/20126/17/20144/14/20146/2/2010TerryBretzCity of Springdale Fire Dept.Butler10/18/201210/17/201410/10/201210/4/2006KaylaCassidyButler County Educational Service CenterButler9/13/20139/12/20159/30/20139/13/2013IanCoxLiberty Township Fire DepartmentButler6/18/20126/17/20145/9/20125/21/2010DaneFienningWest Chester Fire DepartmentButler6/18/20126/17/20146/14/20126/2/2010NikaGilbertBCESCButler4/15/20134/14/20153/29/20134/15/2011ScottGollerCity of Fairfield Fire Dept.Butler11/19/201211/18/20148/14/201210/6/2006AaronHarrisBESI IncButler12/16/201312/15/201512/16/201312/16/201312/16/2013DavidHayesMonroe Fire DepartmentButler5/15/20135/14/20153/28/20134/15/2011LindsayHenrriquezButler County Educational Service CenterButler4/15/20134/14/20153/28/20134/15/2011ChrisHoopsLiberty Township Fire DepartmentButler9/28/20129/27/20149/28/20129/28/20129/28/2012ChrisHoopsLiberty Township Fire DepartmentButler5/16/20145/15/20165/16/20145/16/2014ChrisHoopsLiberty Township Fire De	Mandy	Anderson	Butler County Educational Service Center	Butler	9/13/2013	9/12/2015	9/13/2013	9/13/2013
TerryBretzCity of Springdale Fire Dept.Butler10/18/201210/17/201410/10/201210/4/2006KaylaCassidyButler County Educational Service CenterButler9/13/20139/12/20159/30/20139/13/2013IanCoxLiberty Township Fire DepartmentButler6/18/20126/17/20145/9/20125/21/2010DaneFienningWest Chester Fire DepartmentButler6/18/20126/17/20146/14/20126/2/2010NikaGilbertBCESCButler4/15/20134/14/20153/29/20134/15/2011ScottGollerCity of Fairfield Fire Dept.Butler11/19/201211/18/20148/14/201210/6/2006AaronHarrisBESI IncButler12/16/201312/15/201512/16/201312/16/201312/16/2013DavidHayesMonroe Fire DepartmentButler5/15/20135/14/20155/15/20135/15/20135/15/2013LindsayHenrriquezButler County Educational Service CenterButler9/28/20129/27/20149/28/20129/28/2012ChrisHoopsLiberty Township Fire DepartmentButler9/28/20129/27/20149/28/20129/28/20129/28/2012CharlieHowardAssociationButlerButler5/16/20145/16/20145/16/20145/16/20145/16/2014	Julia	Beiser	Liberty Township Fire Department	Butler	6/18/2012		4/14/2014	
IanCoxLiberty Township Fire DepartmentButler6/18/20126/17/20145/9/20125/21/2010DaneFienningWest Chester Fire DepartmentButler6/18/20126/17/20146/14/20126/2/2010NikaGilbertBCESCButler4/15/20134/14/20153/29/20134/15/2011ScottGollerCity of Fairfield Fire Dept.Butler11/19/201211/18/20148/14/201210/6/2006AaronHarrisBESI IncButler12/16/201312/15/201512/16/201312/16/2013DavidHayesMonroe Fire DepartmentButler5/15/20135/14/20155/15/20135/15/2013LindsayHenrriquezButler County Educational Service CenterButler4/15/20134/14/20153/28/20134/15/2011ChrisHoopsLiberty Township Fire DepartmentButler9/28/20129/27/20149/28/20129/28/2012CharlieHowardAssociationButler5/16/20145/15/20165/16/20145/16/2014	Terry	Bretz	City of Springdale Fire Dept.	Butler	10/18/2012		10/10/2012	10/4/2006
IanCoxLiberty Township Fire DepartmentButler6/18/20126/17/20145/9/20125/21/2010DaneFienningWest Chester Fire DepartmentButler6/18/20126/17/20146/14/20126/2/2010NikaGilbertBCESCButler4/15/20134/14/20153/29/20134/15/2011ScottGollerCity of Fairfield Fire Dept.Butler11/19/201211/18/20148/14/201210/6/2006AaronHarrisBESI IncButler12/16/201312/15/201512/16/201312/16/2013DavidHayesMonroe Fire DepartmentButler5/15/20135/14/20155/15/20135/15/2013LindsayHenrriquezButler County Educational Service CenterButler4/15/20134/14/20153/28/20134/15/2011ChrisHoopsLiberty Township Fire DepartmentButler9/28/20129/27/20149/28/20129/28/2012CharlieHowardAssociationButler5/16/20145/15/20165/16/20145/16/2014		Cassidy	Butler County Educational Service Center					
DaneFienningWest Chester Fire DepartmentButler6/18/20126/17/20146/14/20126/2/2010NikaGilbertBCESCButler4/15/20134/14/20153/29/20134/15/2011ScottGollerCity of Fairfield Fire Dept.Butler11/19/201211/18/20148/14/201210/6/2006AaronHarrisBESI IncButler12/16/201312/15/201512/16/201312/16/2013DavidHayesMonroe Fire DepartmentButler5/15/20135/14/20155/15/20135/15/2013LindsayHenrriquezButler County Educational Service CenterButler4/15/20134/14/20153/28/20134/15/2011ChrisHoopsLiberty Township Fire DepartmentButler9/28/20129/27/20149/28/20129/28/2012CharlieHowardAssociationButler5/16/20145/15/20165/16/20145/16/2014		1						
Nika Gilbert BCESC Butler 4/15/2013 4/14/2015 3/29/2013 4/15/2011 Scott Goller City of Fairfield Fire Dept. Butler 11/19/2012 11/18/2014 8/14/2012 10/6/2006 Aaron Harris BESI Inc Butler 12/16/2013 12/15/2015 12/16/2013 12/16/2013 David Hayes Monroe Fire Department Butler 5/15/2013 5/14/2015 5/15/2013 5/15/2013 Lindsay Henrriquez Butler County Educational Service Center Butler 4/15/2013 4/14/2015 3/28/2013 4/15/2011 Chris Hoops Liberty Township Fire Department Butler 9/28/2012 9/27/2014 9/28/2012 9/28/2012 Charlie Howard Association Butler 5/16/2014 5/15/2016 5/16/2014 5/16/2014 5/16/2014		Fienning						
Scott Goller City of Fairfield Fire Dept. Butler 11/19/2012 11/18/2014 8/14/2012 10/6/2006 Aaron Harris BESI Inc Butler 12/16/2013 12/15/2015 12/16/2013 12/16/2013 David Hayes Monroe Fire Department Butler 5/15/2013 5/14/2015 5/15/2013 5/15/2013 Lindsay Henrriquez Butler County Educational Service Center Butler 4/15/2013 4/14/2015 3/28/2013 4/15/2011 Chris Hoops Liberty Township Fire Department Butler 9/28/2012 9/27/2014 9/28/2012 9/28/2012 9/28/2012 Charlie Howard Association Butler 5/16/2014 5/15/2016 5/16/2014 5/16/2014	Nika		BCESC	Butler				
AaronHarrisBESI IncButler12/16/201312/15/201512/16/201312/16/2013DavidHayesMonroe Fire DepartmentButler5/15/20135/14/20155/15/20135/15/2013LindsayHenrriquezButler County Educational Service CenterButler4/15/20134/14/20153/28/20134/15/2011ChrisHoopsLiberty Township Fire DepartmentButler9/28/20129/27/20149/28/20129/28/2012CharlieHowardAssociationButler5/16/20145/15/20165/16/20145/16/2014								
DavidHayesMonroe Fire DepartmentButler5/15/20135/14/20155/15/20135/15/2013LindsayHenrriquezButler County Educational Service CenterButler4/15/20134/14/20153/28/20134/15/2011ChrisHoopsLiberty Township Fire DepartmentButler9/28/20129/27/20149/28/20129/28/2012CharlieHowardAssociationButler5/16/20145/15/20165/16/20145/16/2014								
LindsayHenrriquezButler County Educational Service CenterButler4/15/20134/14/20153/28/20134/15/2011ChrisHoopsLiberty Township Fire DepartmentButler9/28/20129/27/20149/28/20129/28/2012CharlieHowardGreater Cincinnati Automobile Dealers AssociationButler5/16/20145/15/20165/16/20145/16/2014		Hayes	Monroe Fire Department	Butler				
Chris Hoops Liberty Township Fire Department Butler 9/28/2012 9/27/2014 9/28/2012 9/28/2012 Charlie Howard Association Butler 5/16/2014 5/15/2016 5/16/2014 5/16/2014								
Charlie Howard Greater Cincinnati Automobile Dealers Association Butler 5/16/2014 5/15/2016 5/16/2014								
Ravinder Jagpal Butler County Educational Service Center Butler 9/13/2013 9/12/2015 9/30/2013 9/13/2013	Charlie			Butler	5/16/2014	5/15/2016	5/16/2014	5/16/2014
Ohio FFY2015 Highway Safety Plan 145					9/13/2013	9/12/2015	9/30/2013	9/13/2013

First Name	Last Name	Company Name	County	Cert Start Date	Cert End Date	Last Updated	Status Updated
Julia	Jerez	Butler County Educational Service Center	Butler	9/13/2013	9/12/2015	9/30/2013	9/13/2013
DANIEL	KORTE	City of Fairfield Fire Department	Butler	6/24/2013	6/23/2015	6/18/2013	6/24/2011
Ronald	Krass	Green Township Department of Fire & EMS	Butler	5/2/2014	5/1/2016	4/15/2014	3/10/2008
Jon	Krueckeberg	City of Fairfield Fire Department	Butler	11/7/2012	11/6/2014	8/27/2012	9/11/2008
Justin	McPhillips	Liberty Township Fire Department	Butler	6/18/2012	6/17/2014	5/25/2012	5/4/2010
Stefanie	Miller	Mercy Fairfield Hospital	Butler	4/27/2013	4/26/2015	5/1/2013	5/1/2013
Sandy	Moeller	Greater Cincinnati Automobile Dealers Association	Butler	5/16/2014	5/15/2016	5/16/2014	5/16/2014
Susan	Moorman	AAA Ohio Auto Club	Butler	3/22/2014	3/21/2016	4/2/2014	3/22/2014
Christine	Obregon- Anderson	Butler County Developmental Disabilities	Butler	7/10/2013	7/9/2015	7/18/2013	7/18/2013
Kaely	Phillips	Butler County Educational Service Center	Butler	9/13/2013	9/12/2015	9/30/2013	9/13/2013
Neal	Ressler	City of Fairfield Fire Dept.	Butler	11/19/2012	11/18/2014	11/1/2012	10/6/2006
Elizabeth	Rivera	Butler County Educational Service Center	Butler	9/13/2013	9/12/2015	9/30/2013	9/13/2013
Andy	Robben	Liberty Township Fire Department	Butler	6/18/2012	6/17/2014	4/18/2012	4/26/2010
Jennifer	Roseberry	City of Fairfield Fire Dept.	Butler	11/19/2012	11/18/2014	11/8/2012	10/6/2006
Robin	Sander	NA	Butler	7/29/2013	7/28/2015	7/27/2013	7/29/2011
Chris	Sanders	Liberty Township Fire Department	Butler	11/7/2012	11/6/2014	9/17/2012	11/4/2008
Kyle	Schauer	Liberty Township Fire Department	Butler	9/13/2013	9/12/2015	9/13/2013	9/13/2013
Matthew	Sempier	Liberty Township Fire Department	Butler	5/15/2013	5/14/2015	5/15/2013	5/15/2013
Dana	Smiley	Butler County Educational Service Center	Butler	9/13/2013	9/12/2015	9/30/2013	9/13/2013
Diana	Spencer	AAA Ohio Auto Club	Butler	3/22/2014	3/21/2016	3/22/2014	3/22/2014
Jason	Taulbee	Fairfield Fire Department	Butler	11/19/2012	11/18/2014	11/8/2012	10/6/2006
Kyle	Temple	City of Fairfield Fire Department	Butler	5/16/2014	5/15/2016	5/16/2014	5/16/2014
Erica	Thomas	Butler County Educational Service Center	Butler	9/28/2012	9/27/2014	10/22/2012	9/28/2012
Christina	Voris	Focus on Youth, Inc.	Butler	9/28/2012	9/27/2014	9/28/2012	9/28/2012
Krista	Weston	McCullough-Hyde Memorial Hospital	Butler	5/15/2013	5/14/2015	8/16/2013	5/15/2013
Amy	Campbell	Carroll County Health Department	Carroll	7/21/2013	7/20/2015	6/7/2013	7/21/2011
Chrystal	Day	Carroll County Board of DD	Carroll	6/13/2013	6/12/2015	4/14/2014	6/13/2013
Kristen	Green	Kirsten green	Carroll	6/14/2012	6/13/2014	4/24/2014	6/14/2012
Tonya	Hawk	Carroll Hills School	Carroll	12/2/2013	12/1/2015	9/11/2013	11/4/2005
Roy	Ludy	Carroll County Sheriff's Office	Carroll	6/13/2013	6/12/2015	6/13/2013	6/13/2013
Thomasine	Moore	Carroll County General Health District	Carroll	12/2/2013	12/1/2015	4/14/2014	11/4/2005
Charles	Moyer	Carroll County Sheriff's Office	Carroll	6/13/2013	6/12/2015	6/13/2013	6/13/2013
Jeffrey	Asper	Urbana Fire Division	Champaign	5/19/2014	5/18/2016	5/15/2014	5/19/2012
Christopher	Logan	City of Urbana Fire Div.	Champaign	5/19/2014	5/18/2016	5/15/2014	5/19/2012
Anita	Biles	Clark County Health Dept.	Clark	2/6/2013	2/5/2015	1/28/2013	5/18/2011
Christi	Owens	Home	Clark	6/29/2012	6/28/2014	6/29/2012	6/29/2012
Michelle	Rhoads	Clark County Combined Health District	Clark	4/5/2014	4/4/2016	3/24/2014	2/8/2010
Cyndi	Rose	AAA Miami Valley	Clark	5/9/2013	5/8/2015	5/1/2013	3/11/2009
Janet	Betts		Clermont	11/7/2012	11/6/2014	9/22/2012	10/8/2008
Jason	Burbrink	Miami Township Fire & EMS	Clermont	5/5/2014	5/4/2016	5/2/2014	5/2/2012
Jeffrey	Fehring	Central Joint Fire/Ems	Clermont	8/21/2013	8/20/2015	8/16/2013	
John	Hopper	Central Joint Fire/EMS	Clermont	5/23/2013	5/22/2015	2/6/2013	3/23/2007
Stephanie	Horton	None	Clermont	7/24/2013	7/23/2015	7/24/2013	7/24/2013
Dennis	Jowers	Monroe Township Fire Dept	Clermont	11/2/2013	11/1/2015	9/3/2013	8/31/2005
Tom	Marck	Monroe Township Fire Dept	Clermont	11/2/2013	11/1/2015	9/12/2013	8/31/2005
Michael	Mehring		Clermont	5/9/2013	5/8/2015	4/2/2013	7/9/2007
Miles	Miller	Milford Community Fire Department	Clermont	5/16/2014	5/15/2016	5/16/2014	5/16/2014
Jeffrey	Nagelhout	Milford Community Fire Dept.	Clermont	9/22/2013	9/21/2015	9/16/2013	
Lee	Schrichten	Union Township Fire Department	Clermont	7/2/2013	7/1/2015	9/16/2013	
Karl	Smith	Central Joint Fire EMS	Clermont	5/23/2013	5/22/2015	11/13/2013	3/23/2007

First Name	Last Name	Company Name	County	Cert Start Date	Cert End Date	Last Updated	Status Updated
Gregg	Wehrum	Central Joint Fire & EMS	Clermont	11/9/2012	11/8/2014	10/26/2012	11/3/2006
Tansy	Bernard	Clinton County Health Department	Clinton	3/30/2014	3/29/2016	3/26/2014	3/30/2012
Katie	Burwinkel	Clinton County Health Department	Clinton	3/30/2014	3/29/2016	3/5/2014	3/30/2012
Melanie	Nienaber	Clinton County Health Department	Clinton	3/30/2014	3/29/2016	3/5/2014	3/30/2012
Chastidy	Hall	Columbiana County Health Department	Columbiana	5/28/2014	5/27/2016	5/23/2014	5/3/2010
Penny	Мау	Gina McQuillan State Farm	Columbiana	10/7/2013	10/6/2015	10/7/2013	10/7/2013
Brittany	Hobson	Galion City Health Department	Crawford	10/9/2012	10/8/2014	10/9/2012	10/9/2012
Rae	Johnson	Crawford County Health Dept	Crawford	5/2/2013	5/1/2015	4/17/2013	5/6/2011
Amy	Ramirez	Crawford County Health Department	Crawford	5/2/2013	5/1/2015	5/20/2013	5/6/2011
Theresa	Swinehart	Galion City Health Department	Crawford	11/20/2013	11/19/2015	11/6/2013	11/2/2007
Rebecca	Wellner	OSHP	Crawford	10/23/2012	10/22/2014	10/8/2012	9/18/2006
Brett	Anderson	The City Of Beachwood Fire Department	Cuyahoga	9/27/2012	9/26/2014	2/20/2013	9/27/2012
Derek	Аро	Strongsville Police Department	Cuyahoga	5/7/2014	5/6/2016	3/27/2014	5/7/2012
Troy	Benjamin	University Hospitals Injury Prevention Center	Cuyahoga	6/3/2013	6/2/2015	6/13/2013	6/3/2013
Scott	Bennett	Moreland Hills Police Dept.	Cuyahoga	5/11/2013	5/10/2015	5/3/2013	5/6/2011
Patresa	Biggs	Cleveland Metroparks Ranger Department	Cuyahoga	5/7/2014	5/6/2016	4/30/2014	5/7/2012
Matthew	Bobinski	Mayfield Heights Fire Department	Cuyahoga	6/3/2013	6/2/2015	6/3/2013	6/3/2013
Sue	Boucher	Fairview Hospital	Cuyahoga	5/9/2013	5/8/2015	5/7/2013	5/9/2011
Michael	Campbell	Strongsville Police dept	Cuyahoga	7/16/2013	7/15/2015	7/11/2013	7/2/2009
Anthony	Caruso	Independence Fire Dept	Cuyahoga	9/27/2012	9/26/2014	9/27/2012	9/27/2012
Daniel	Celis	Twinsburg Police Department	Cuyahoga	4/15/2014	4/14/2016	4/15/2014	4/15/2014
James	Colbert	Pepper Pike PD	Cuyahoga	4/2/2013	4/1/2015	3/26/2013	5/1/2007
Lori	Cook	AAA East Central	Cuyahoga	9/27/2012	9/26/2014	9/27/2012	9/27/2012
Patricia	Cotter		Cuyahoga	8/2/2013	8/1/2015	7/25/2013	
Mark	Coyner	City of Independence Fire Department	Cuyahoga	10/12/2013	10/11/2015	9/5/2013	9/5/2007
Sandra	Criswell	Fairview Hospital	Cuyahoga	6/2/2013	6/1/2015	5/14/2013	
Ryan	Damore	Strongsville P.D.	Cuyahoga	11/29/2013	11/28/2015	2/19/2014	1/15/2014
Michael	Debeljak	Orange Police Dept.	Cuyahoga	10/2/2013	10/1/2015	8/13/2013	8/31/2005
Raffaele	Di Pio	Shaker Hts. Fire Dept.	Cuyahoga	12/2/2013	12/1/2015	1/3/2014	11/15/2005
Heidi	Dolan	Rainbow Babies & Children's Hospital	Cuyahoga	5/3/2014	5/2/2016	4/10/2014	4/6/2010
George	Durichko	Mayfield Hts. Fire Department	Cuyahoga	6/3/2013	6/2/2015	6/3/2013	6/3/2013
Katharine	Eureka	Fairview Hospital	Cuyahoga	9/27/2012	9/26/2014	9/27/2012	9/27/2012
Brian	Flanagan	Parma Fire Departmentt	Cuyahoga	8/29/2012	8/28/2014	8/24/2012	7/10/2008
Cheryl	Garinger	Mayfield Village Fire Department	Cuyahoga	6/3/2013	6/2/2015	6/3/2013	6/3/2013
David	Gessner	Parma Fire Department	Cuyahoga	8/29/2012	8/28/2014	8/31/2012	8/31/2012
Shawna	Gorchek		Cuyahoga	10/2/2013	10/1/2015	8/29/2013	8/8/2005
David	Haas	The City of Beachwood Fire Department	Cuyahoga	9/27/2012	9/26/2014	9/27/2012	9/27/2012
Edmund	Hirsch	Solon Fire Dept	Cuyahoga	4/2/2013	4/1/2015	3/18/2013	
Brandon	Hope	University Heights	Cuyahoga	7/21/2012	7/20/2014	7/23/2012	7/23/2012
John	Kandzer	Seven Hills Fire Department	Cuyahoga	10/12/2012	10/11/2014	10/3/2012	8/8/2006
Keith	Kanner	University Heights	Cuyahoga	12/9/2012	12/8/2014	11/8/2012	9/8/2010
Deborah	Kosakowski	Fairview Hospital-Pediatrics	Cuyahoga	6/2/2013	6/1/2015	5/28/2013	
RICHARD	KRAMER	SOUTH RUSSELL POLICE DEPARTMENT	Cuyahoga	5/3/2014	5/2/2016	3/11/2014	2/6/2008
David	Kren	Independence Fire Dept.	Cuyahoga	9/27/2012	9/26/2014	9/27/2012	9/27/2012
Larry	Lampa	Parma Fire Department	Cuyahoga	8/29/2012	8/28/2014	8/21/2012	7/10/2008
Joseph	Lecznar	Independence Fire Department	Cuyahoga	9/27/2012	9/26/2014	2/10/2013	9/27/2012
James	Leffler	Beachwood Dept. of Fire-Rescue	Cuyahoga	10/12/2012	10/11/2014	3/15/2013	3/15/2013
John	Lisy	Mayfield Village Fire Department	Cuyahoga	6/3/2013	6/2/2015	6/3/2013	6/3/2013
Rickiesha	March	Rainbow Babies & Children's Hospital	Cuyahoga	5/9/2013	5/8/2015	5/8/2013	5/9/2011
Chris	Martinitis	Mayfield Hts. Fire Dept.	Cuyahoga	12/2/2013	12/1/2015	11/8/2013	11/17/2005
Onno							

First Name	Last Name	Company Name	County	Cert Start Date	Cert End Date	Last Updated	Status Updated
Nicholas	МсСоу	Middleburg Heights Police Department	Cuyahoga	5/7/2014	5/6/2016	5/1/2014	5/7/2012
Corrie	Menary	КСР	Cuyahoga	5/9/2013	5/8/2015	4/26/2013	5/9/2011
Jeff	Mitchell	Shaker Hts Fire Dept.	Cuyahoga	12/2/2013	12/1/2015	1/5/2014	12/19/2005
James	Monter	Parma Fire Departmnet	Cuyahoga	8/29/2012	8/28/2014	8/22/2012	7/10/2008
John	Panzero	Mayfield Village Fire Department	Cuyahoga	6/3/2013	6/2/2015	6/3/2013	6/3/2013
Rob	Рарр	Brooklyn Heights Police Department	Cuyahoga	5/31/2012	5/30/2014	5/29/2012	5/31/2010
Jeremy	Parkhurst	City of Brecksville Fire Department	Cuyahoga	5/5/2014	5/4/2016	5/1/2014	3/8/2006
David	Peterson	Beachwood Department of Fire-Rescue	Cuyahoga	5/4/2013	5/3/2015	5/2/2013	2/24/2009
Damon	Picone	University Heights Fire Department	Cuyahoga	7/21/2012	7/20/2014	3/17/2014	7/1/2008
Larry	Pitschmann	Strongsville Police Department	Cuyahoga	9/3/2013	9/2/2015	7/11/2013	4/24/2009
Anthony	Puklavec	Olmsted Township Fire Department	Cuyahoga	7/9/2013	7/8/2015	1/14/2014	7/2/2009
Matthew	Radke	North Olmsted Fire Department	Cuyahoga	4/2/2013	4/1/2015	2/12/2013	4/13/2011
Steven	Rega	Independence Fire Dept.	Cuyahoga	4/2/2013	4/1/2015	3/27/2013	
Brandon	Reichard	Cleveland Heights Police Department	Cuyahoga	6/3/2013	6/2/2015	6/3/2013	6/3/2013
Don	Reis	Independence Fire Department	Cuyahoga	5/20/2014	5/19/2016	5/16/2014	5/8/2014
Nicholas	Ricco	The City of Beachwood Fire Department	Cuyahoga	9/27/2012	9/26/2014	9/27/2012	9/27/2012
Larry	Rieck	Cleveland Heights Police Department	Cuyahoga	6/3/2013	6/2/2015	6/3/2013	6/3/2013
Michael	Roberts	Orange P.D.	Cuyahoga	12/2/2013	12/1/2015	10/17/2013	11/4/2005
Seth	Robinson	The Cit of Beachwood Fire Department	Cuyahoga	9/27/2012	9/26/2014	9/27/2012	9/27/2012
Michael	Sager	Solon Fire Dept	Cuyahoga	10/12/2013	10/11/2015	8/5/2013	9/13/2007
Thomas	Sargent	North Royalton Fire Department	Cuyahoga	4/2/2013	4/1/2015	1/18/2013	6,10,2001
Joseph	Schuerger	Brooklyn Fire Department	Cuyahoga	9/27/2012	9/26/2014	9/27/2012	9/27/2012
Robert	Searles	Beachwood Fire Department	Cuyahoga	9/27/2012	9/26/2014	9/27/2012	9/27/2012
Scott	Sebastian	South Euclid Fire Department	Cuyahoga	5/4/2013	5/3/2015	4/25/2013	5/5/2012
Joseph	Simerale	Seven Hills Fire Department	Cuyahoga	9/27/2012	9/26/2014	4/21/2013	9/27/2012
Sandra	Singleton	EMH RHS	Cuyahoga	4/2/2013	4/1/2015	3/25/2013	5/21/2012
Paul	Soltis	Solon Fire Department	Cuyahoga	4/2/2013	4/1/2015	3/20/2013	
Edward	Svoboda	South russell police department	Cuyahoga	5/3/2014	5/2/2016	3/11/2014	2/6/2008
Mandy	Thomas	Rainbow Babies & Children's Hospital	Cuyahoga	5/3/2014	5/2/2016	4/10/2014	4/5/2010
Laura	Thompson	Bain ridge twp. Fire company	Cuyahoga	5/7/2014	5/6/2016	4/10/2014	5/7/2012
Rachel	Thurman	Cleveland Clinic Solon	Cuyahoga	9/27/2012	9/26/2014	4/28/2014	9/27/2012
	Tift		Cuyahoga	5/3/2012		4/20/2014	
Trudy		St. John West Shore Hospital			5/2/2016		2/14/2008
Jessica Alison	Timms Tomazic	Neighborhood Family Practice	Cuyahoga	7/16/2013	7/15/2015	7/10/2013	4/26/2007
			Cuyahoga	10/12/2012 5/7/2014	10/11/2014	9/20/2012	10/12/2010
Alicia	Valle Vilt	UH Rainbow Injury Prevention Center	Cuyahoga	7/16/2013	5/6/2016	5/1/2014 5/30/2013	5/7/2012
Samantha		Rainbow Babies & Children's Hospital	Cuyahoga		7/15/2015		7/13/2011
Jennifer	Walker	Rainbow Babies & Children's Hospital	Cuyahoga	5/3/2014	5/2/2016	3/5/2014	4/5/2010
Heather	Wendzicki	StrollerMama	Cuyahoga	6/3/2013	6/2/2015	6/12/2013	6/3/2013
Christie	Wiedt	St John Medical Center	Cuyahoga	5/14/2014	5/13/2016	4/18/2014	5/5/2008
Jason	Winebrenner	Pepper Pike Police Department	Cuyahoga	5/20/2014	5/19/2016	4/11/2014	5/31/2008
Rachel	Zronek	Akron Children's Hospital	Cuyahoga	7/2/2013	7/1/2015	6/18/2013	7/2/2011
Joe	Zuccaro	South Euclid Fire Department	Cuyahoga	7/2/2013	7/1/2015	4/25/2013	
Mark	Dotson	Greenville Township Rescue	Darke	9/13/2013	9/12/2015	9/13/2013	9/13/2013
Nate	Frazee	Greenville Township Rescue	Darke	9/13/2013	9/12/2015	9/13/2013	9/13/2013
Shannon	Fritz	Greenville Fire Department	Darke	4/5/2014	4/4/2016	4/1/2014	2/5/2010
Kenneth	Livingston	Ken Livingston	Darke	10/2/2013	10/1/2015	9/28/2013	9/12/2005
Brian	Phillips	Greenville Twp. Rescue	Darke	9/13/2013	9/12/2015	9/13/2013	9/13/2013
Cindi	Stevens	AAA Allied Group	Darke	7/11/2013	7/10/2015	7/9/2013	7/11/2011
Robin	Cutright	Defiance Regional Medical Center	Defiance	9/26/2012	9/25/2014	4/16/2014	3/15/2006
Jamie	Gerken	Defiance Co. General Health District	Defiance	8/22/2013	8/21/2015	7/10/2013	8/22/2011
Stacy	Lucas	Defiance County General Health District	Defiance	5/23/2014	5/22/2016	3/17/2014	5/23/2012

Jessical Campbell Nationvide Children's Hospital Delaware 68/32013 69/32015 69/32015 69/32015 69/32015 69/32015 69/32015 39/32014 69/32014 69/32015 39/32014 69/32014 69/32015 39/32014 69/32015 39/32014 69/32015 39/32014 69/32015 39/32014 69/32015 39/32014 69/32015 39/32014 69/32015 39/32014 69/32015 39/32014 69/32015 69/32015 69/32015 69/32015 69/32015 69/32015 69/32014 69/32015 69/32014 69/32014 69/32014 69/32014 69/32014 69/32015 69/32014 69/32015 69/32014 69/32015 69/32014 69/32015 69/32014 69/32015 69/32014 69/32015 69/32014 69/32014 59/32014 59/32014 59/32014 59/32014 59/32014 59/32014 59/32014 59/32014 59/32014 59/32014 59/32014 59/32014 59/32014 59/32014 59/32014 59/32014 59/32014 59/32014 59/32014 <th< th=""><th>First Name</th><th>Last Name</th><th>Company Name</th><th>County</th><th>Cert Start Date</th><th>Cert End Date</th><th>Last Updated</th><th>Status Updated</th></th<>	First Name	Last Name	Company Name	County	Cert Start Date	Cert End Date	Last Updated	Status Updated
Nucla Carroll Perform 64/2015 64/2015 24/2013 24/20213 24/20213 24/20213 24/20213 24/20213 24/20213 24/20213 24/20213 24/20213 24/20213 24/20213 24/20213 24/20213 24/20213 24/20213 44/202114 42/20213 14/20211 14/20211 10/27/2013 10/27/2013 10/27/2013 10/27/2013 10/27/2013 10/27/2013 10/27/2013 10/27/2013 10/27/2013 10/27/2013 10/27/2013 10/27/2014 10/27/2014 10/27/2014 10/27/2014 10/27/2014 10/27/2014 10/27/2014 10/27/2014 10/27/2014 10/27/2014 10/27/2014 20/27/2014 27/27/20	Jacqueline	Bain	Delaware General Health District	Delaware	6/2/2014	6/1/2016	5/19/2014	5/3/2010
Jestan Evans Carmel e Delaware 8/202013 8/292015 3/292014 8/202013 Michele Frasier M. Carmel St. Anna Hogptal Delaware 10/22012 10/272013 10/272014 2/1/2201	Jessica	Campbell	Nationwide Children's Hospital	Delaware	8/13/2013	8/12/2015	7/31/2013	6/26/2009
Michele Finale M. Carmel St. Annel Hospital Delawatre 10/27/2013 10/27/2014 51/17/2014 <	Nicole	Carroll		Delaware	6/2/2013	6/1/2015	4/24/2013	
Julia Frasiar M. Carmel S: Anna Hospital Delaware 10/27/2013 10/27/2014 10/27/2015 10/27/2015 10/27/2015 10/27/2015 10/27/2015 8/8/2016 8/8/22016 8/8/22016 8/8/22016	Jessica	Evans		Delaware	8/30/2013	8/29/2015	3/29/2014	8/30/2013
Enc Greer Liberty Township Fire Department Delaware 10/12/2012 10/12/2014 10/12/2014 10/12/2014 10/12/2014 10/12/2014 10/12/2014 10/12/2014 10/12/2014 10/12/2014 10/12/2014 5/10/2014 5/	Michele	Evans	Mt. Carmel e	Delaware	9/29/2013	9/28/2015	4/11/2014	9/29/2011
Jack Guyton Concord fire Dept Delaware 8/13/2013 8/12/2015 8/8/2013 6/16/200 Stephani Herrington Delaware County Sherff's Office Delaware 5/10/2014	Julia	Frasier	Mt Carmel St Anns Hospital	Delaware	10/27/2013	10/26/2015	10/27/2013	10/27/2013
Bitsphanie Herrington Delaware County Shell's Office Delaware 6/10/2014 2/11/2004 Cristen Hunt Washington Township Fire Dept Delaware 10/12/2012 10/11/2014 8/16/2012 9/12/2004 Tom Saunders Liberry Township Fire Dept Delaware 11/12/2013 11/12/2014 9/12/2001 10/22/2012 8/22/2012 8/22/2012 8/22/2014	Eric	Greer	Liberty Township Fire Department	Delaware	10/12/2012	10/11/2014	10/9/2012	8/16/2006
Carol Hirkbar Westerville Citzen Police Academy Alumni Delaware 6/23/2013 6/22/2015 11/8/2015 Kristen Hunt Washington Township Fire Department Delaware 3/3/2014 3/3/2016 3	Jack	Guyton	Concord fire Dept	Delaware	8/13/2013	8/12/2015	8/8/2013	6/16/2009
Carol Hribar Associat Delaware 6/23/2013 6/22/2015 11/8/2013 Kristen Hunt Washington Toxinship Fire Department Delaware 3/3/2014 3/3/201	Stephanie	Herrington		Delaware	5/10/2014	5/9/2016	5/10/2014	5/10/2014
Rebecce Patton Nationwide Children's Hospital Westerville Delaware 6/2/2012 5/30/2014 5/28/2014 3/31/2011 Tom Saunders Liberty Township Fire Dept Delaware 10/12/2012 10/12/2012 10/12/2012 10/12/2012 10/12/2012 10/12/2012 10/12/2012 10/12/2012 10/12/2012 10/12/2012 10/12/2012 10/12/2012 10/22/2013 10/22/2013 10/22/2013 10/22/2013 10/22/2014 8/22/2014 3/22/201	Carol	Hribar	-	Delaware	6/23/2013	6/22/2015	11/8/2013	
Rebecca Patton Urgent Delaware 66/22012 57/30/2014 55/28/2014 3/3/1201 Nikki Snead Ohio State Highway Patol Delaware 10/1/22012 10/1/22014 8/12/2012 8/21/2014 8/12/2012 8/21/2014 8/22/2012 8/22/2014 8/22/2013 8/2/2013 8/12/201	Kristen	Hunt	Washington Township Fire Department	Delaware	3/3/2014	3/2/2016	2/2/2014	2/11/2008
Tom Saunders Liberty Township Fire Dept Delaware 10/12/2012 10/11/2014 8/16/2012 9/12/2003 Nikki Snead Ohio State Highway Patrol Delaware 11/2/2013 10/02/2013 10/02/2013 10/02/2013 10/02/2014 8/22/2012 8/21/2016 8/22/2012 8/21/2016 3/22/2014 8/22/2012 8/21/2016 3/22/2014 3/22/2012 1/2/2013 5/11/2015 5/11/2015 3/11/2015 3/11/2015 3/11/2015 3/11/2015 3/11/2015 3/11/2014 3/11/2015 3/11/2015 3/11/2015 3/11/2015 3/11/2015 3/11/2015 3/11/2015 3/11/2015 3/11/2015 3/11/2015 <td>D 1</td> <td>5</td> <td>Nationwide Children's Hospital Westerville</td> <td></td> <td>0/0/0010</td> <td>5/00/0044</td> <td>E/00/0044</td> <td>0/04/0040</td>	D 1	5	Nationwide Children's Hospital Westerville		0/0/0010	5/00/0044	E /00/0044	0/04/0040
Nikki Snead Ohio State Highway Patrol Delaware 11/2/2013 11/1/2015 10/2/2013 10/5/2003 WILLIAM SORRELL OEK Global Solutions Delaware 8/2/2016 3/2/2014 3/2/2014 3/2/2014 3/2/2014 3/2/2014 3/2/2014 3/2/2014 3/2/2014 3/2/2014 3/2/2014 3/2/2014 3/2/2014 3/2/2012 3/2/2014 3/2/2012 3/2/2012 3/2/2012 3/2/2014 3/2/2012 3/2/2012 3/2/2012 3/2/2012 3/2/2012 3/2/2012 3/2/2012 3/2/2014 3/2/2012 3/2/2012 3/2/2014 3/2/2012 3/2/2014 3/2/2012 3/2/2012 3/2/2012 3/2								
Will LIAM SORRELL QEK Global Solutions Delaware 8/22/2012 8/22/2012 8/22/2012 8/22/2012 8/22/2012 8/22/2012 8/22/2012 8/22/2014 3/12/2010 5/18/2013 5/18/2013 5/18/2013 5/18/2013 3/18/2013 3/18/2013 3/18/2015 3/18/2015 3/18/2015 3/18/2015 3/18/2015 3/18/2015 3/18/2015 3/18/2015 3/18/2013 3/18/2013 3/18/2013 3/18/2013 3/18/2013 3/18/2013 3/18/2013								
Tucker- bilchelle AAA Ohio Auto Club Delaware 3/22/2014			Č ,					
Junie Way-Young Delaware General Health District Delaware 4/22013 4/1/2015 4/9/2014 Julie Anthony Fairfield Co., Job & Family Services Fairfield 7/28/2013 5/17/2015 6/18/2013 7/10/200 Jaason Beleau Violet Township Fire Depattment Fairfield 5/18/2013 5/17/2015 5/18/2013 5/17/2015 5/18/2013 5/17/2015 5/18/2013 5/18/2013 5/18/2013 5/18/2013 5/18/2013 5/18/2013 5/18/2013 1/12/2016 1/12/2016 1/12/2016 1/12/2016 1/12/2015 5/18/2013 1/12/2013	WILLIAM		QEK Global Solutions	Delaware	8/22/2012	8/21/2014	8/22/2012	8/22/2012
Julie Anthony Fairfield Co. Job & Family Services Fairfield 7/28/2013 7/27/2015 6/18/2013 7/10/200 Jasson Belleau Violet Township Fire Department Fairfield 5/18/2013 5/17/2015 5/18/2013 5/17/2015 5/18/2013 5/18/2013 12/22/2014 12/22/2014 12/22/2014 12/21/2015 12/21/2015 12/21/2015 12/21/2015 5/14/2013 10/2012 12/22/2014 12/21/2015 5/14/2013 10/201201 12/22/2014 12/22/2014 12/22/2014 12/22/2014 12/22/2014 12/22/2014 12/22/2014 12/22/2015 5/14/2013 10/27/2013 10/27/2013 10/27/2013 10/27/2013 10/27/2013 10/27/2013 10/27/2013 11/22/2014 11/22/2014 11/22/2014 11/22/2014 11/22/2013 11/22/2013 11/22/2013 11/22/2013 11/22/2013 11/22/2013 11/22/2013 11/22/2013 11/22/2013 11/22/2013 11/22/2013 11/22/2013 11/22/2013 11/22/2014 12/22/2014 12/22/2014 12/22/2014 12/22/2014 12/22/2014 12/22/2014 12/22	Michelle		AAA Ohio Auto Club	Delaware	3/22/2014	3/21/2016	3/22/2014	3/22/2014
Jason Belleau Violet Township Fire Department Fairfield 5/18/2013 5/17/2015 5/18/2013 5/17/2015 5/18/2013 5/17/2012 12/21/2013 11/21/2015 11/16/2013 11/21/2015 11/12/2013 11/21/2015 11/12/2013 11/22/2013 1	Jenifer	Way-Young	Delaware General Health District	Delaware	4/2/2013	4/1/2015	4/9/2014	
James Birdwell Violet Twp Fire Dept Fairfield 12/23/2012 12/21/2012 12/21/2012 Brett Bowen Violet twomship fire department Fairfield 1/11/2013 1/10/2015 12/22/2014 12/21/2012 9/18/200 Jennifer Brinkman Nationwide Childrens Hospital Fairfield 1/11/2013 1/12/2015 5/11/2013 4/11/2015 1/12/2013 <td< td=""><td>Julie</td><td>Anthony</td><td>Fairfield Co. Job & Family Services</td><td>Fairfield</td><td>7/28/2013</td><td>7/27/2015</td><td>6/18/2013</td><td>7/10/2007</td></td<>	Julie	Anthony	Fairfield Co. Job & Family Services	Fairfield	7/28/2013	7/27/2015	6/18/2013	7/10/2007
Bowen Violet township fire department Fairfield 1/11/2013 1/10/2015 1/26/2012 9/18/200 Jennifer Brinkman Nationwide Childrens Hospital Fairfield 5/1/2013 5/1/2013 5/1/2013 5/1/2013 1/0/26/2015 1/0/21/2013 1/0/27/2013 1/0/26/2015 1/0/21/2013 1/0/27/2013 1/0/27/2013 1/0/27/2013 1/0/27/2013 1/0/27/2013 1/0/27/2013 1/0/27/2013 1/0/27/2013 1/0/27/2013 1/0/27/2013 1/0/27/2013 1/0/27/2013 1/0/27/2013 1/1/22/201 1/1/22/201 1/1/22/201 1/1/22/201 1/1/22/201 1/1/22/201 1/1/22/201 1/1/22/201 1/1/22/201 1/1/22/201 1/1/22/201 1/1/22/201 9/20/2015 9/29/2015 9/2/2013 9/30/201 9/30/2013 9/29/2015 9/2/2013 9/30/201 9/30/201 1/2/2012 1/2/2013 9/30/201 9/2/2015 9/1/2/2013 9/30/201 1/2/2/2013 9/30/201 9/2/2/2013 9/30/201 9/30/2013 9/2/2/2013 9/18/200 1/2/2/201 1/2/2/2013 9/18/200 1/2/2/2013 1/19/2013	Jason	Belleau	Violet Township Fire Department	Fairfield	5/18/2013	5/17/2015	5/18/2013	5/18/2013
Jennifer Brinkman Nationwide Childrens Hospital Fairfield 5/15/2013 5/14/2015 5/1/2013 4/11/2001 Cydnee Cooper Mount Carmel East Hospital Fairfield 10/27/2013 10/26/2015 10/31/2013 10/27/2013 John Davis Violet Township FID Fairfield 11/12/2013 11/12/2015 11/12/2013 9/30/201 9/30/201 9/30/201 9/30/201 1/26/2015 9/14/2013 9/30/201 9/30/201 1/23/2012 1/22/2014 1/22/2013 9/30/201 1/23/2012 9/30/201 1/23/2012 9/30/201 1/23/2012 9/30/201 1/23/2012 9/30/201 1/23/2012 9/12/2013 9/12/2013 9/12/2013	James	Birdwell	Violet Twp Fire Dept	Fairfield	12/23/2012	12/22/2014	12/21/2012	12/21/2012
Cydnee Cooper Mount Carmel East Hospital Fairfield 10/27/2013 10/26/2015 10/31/2013 10/27/2013 John Cordle Violet Township Fire Department Fairfield 1/15/2013 1/14/2015 1/12/2013 1/12/2014 1/22/2014 2/2013 9/30/201 John Lambrecht Violet Twp Fire Dept Fairfield 1/2/2013 1/12/2013 1/12/2013 1/12/2013 1/12/2013 1/11/2013 1/11/2013 1/11/2013 1/11/2013 1/11/2013 1/11/2013 </td <td>Brett</td> <td>Bowen</td> <td>Violet township fire department</td> <td>Fairfield</td> <td>1/11/2013</td> <td>1/10/2015</td> <td>12/6/2012</td> <td>9/18/2006</td>	Brett	Bowen	Violet township fire department	Fairfield	1/11/2013	1/10/2015	12/6/2012	9/18/2006
John Cordle Violet Township Fire Department Fairfield 1/15/2013 1/12/2015 1/12/2013 1/12/2013 John Davis Violet Township FD Fairfield 11/22/2013 11/21/2015 11/16/2013 11/22/2013 Linda Howell Linda Howell Fairfield 4/25/2013 4/24/2015 5/18/2013 9/20105 9/2/2013 9/30/201 Payne Joshua Violet Twp Fire Fairfield 9/30/2013 9/29/2015 9/14/2013 9/30/201 John Lambrecht Violet Twp Fire Dept Fairfield 1/23/012 12/29/2014 11/23/2012 9/14/2013 9/30/201 Julia Mattis MOUNT CARMEL HOSPITAL Fairfield 10/27/2013	Jennifer	Brinkman	Nationwide Childrens Hospital	Fairfield	5/15/2013	5/14/2015	5/1/2013	4/11/2009
John Davis Violet Township FD Fairfield 11/22/2013 11/21/2015 11/16/2013 11/22/2015 Linda Howell Linda Howell Fairfield 4/25/2013 4/24/2015 5/18/2013 4/25/2013 Payne Joshua Violet Twp Fire Fairfield 9/30/2013 9/29/2015 9/21/2013 9/30/2013 John Lambrecht Violet Twp Fire Dept Fairfield 12/20/2012 12/29/2014 11/22/2013 9/18/2001 John Lambrecht Violet Twp Fire Dept Fairfield 71/2013 71/2015 7/25/2013 7/19/2001 Julia Mattis MOUNT CARMEL HOSPITAL Fairfield 10/27/2013 10/27/2014 10/27/2014 <	Cydnee	Cooper	Mount Carmel East Hospital	Fairfield	10/27/2013	10/26/2015	10/31/2013	10/27/2013
Linda Howell Linda Howell Fairfield 4/25/2013 4/24/2015 5/18/2013 4/25/2013 Payne Joshua Violet Twp Fire Fairfield 9/30/2013 9/29/2015 9/2/2013 9/30/2013 Taylor Kenn Violet Twp Fire Fairfield 9/30/2013 9/29/2015 9/14/2013 9/30/2011 John Lambrecht Violet Twp Fire Dept Fairfield 12/30/2012 12/29/2014 11/23/2012 9/18/2001 Michelle Lutz Fairfield County Fairfield 10/27/2013	John	Cordle	Violet Township Fire Department	Fairfield	1/15/2013	1/14/2015	1/12/2013	1/12/2011
Payne Joshua Violet Twp Fire Fairfield 9/30/2013 9/29/2015 9/2/2013 9/30/201 Taylor Kenn Violet Twp Fire Fairfield 9/30/2013 9/29/2015 9/14/2013 9/30/201 John Lambrecht Violet Twp Fire Dept Fairfield 12/30/2012 12/29/2014 11/23/2012 9/14/2013 9/30/201 John Lambrecht Violet Twp Fire Dept Fairfield 12/30/2012 12/29/2014 11/23/2012 9/14/2013 1/1/23/2012 9/14/2013 1/1/23/2012 12/29/2014 10/27/2013 <td< td=""><td>John</td><td>Davis</td><td>Violet Township FD</td><td>Fairfield</td><td>11/22/2013</td><td>11/21/2015</td><td>11/16/2013</td><td>11/22/2011</td></td<>	John	Davis	Violet Township FD	Fairfield	11/22/2013	11/21/2015	11/16/2013	11/22/2011
Taylor Kenn Violet Twp Fire Fairfield 9/30/2013 9/29/2015 9/14/2013 9/30/201 John Lambrecht Violet Twp Fire Dept Fairfield 12/30/2012 12/29/2014 11/23/2012 9/14/2013 9/30/201 Michelle Lutz Fairfield County Fairfield 7/2/2013 7/1/2015 7/2/2013 10/2/2/2013	Linda	Howell		Fairfield	4/25/2013	4/24/2015	5/18/2013	4/25/2013
John Lambrecht Violet Twp Fire Dept Fairfield 12/30/2012 12/29/2014 11/23/2012 9/18/2001 Michelle Lutz Fairfield County Fairfield 7/1/2015 7/1/2015 7/1/2013 7/1/2015 7/1/2013 10/27/2013 10/6/2013 10/6/2013 10/6/2013 10/6/2013 10/6/2013 10/6/2013 5/18/2013 5/18/2013 5/18/2013 5/18/2013	Payne	Joshua	Violet Twp Fire	Fairfield	9/30/2013	9/29/2015	9/2/2013	9/30/2011
Michelle Lutz Fairfield County Fairfield 7/2/2013 7/1/2015 7/25/2013 7/19/200 Julia Mattis MOUNT CARMEL HOSPITAL Fairfield 10/27/2013 10/6/2012 10/6/2012 10/6/2013 5/18/2013 5/18/2013 5/18/2013 5/18/2013 5/18/2013 5/18/2013 5/18/2013 5/18/2013 5/18/2013 5/18/2013 5/18/2013 5/18/2013 5/18/2013 5/18/2013 5/18/2013 5/18/2014 5/10/2014 5/10/2014	Taylor	Kenn	Violet Twp Fire	Fairfield	9/30/2013	9/29/2015		9/30/2011
Julia Mattis MOUNT CARMEL HOSPITAL Fairfield 10/27/2013 11/19/2013 11/18/2015 9/4/2013 11/19/2013 11/19/2014 8/6/2013 10/6/2012 10/6/2012 10/6/2014 8/6/2013 10/6/2013 5/17/2015 5/18/2013 5/18/2014 5/10/2014 5/10/2014 5/10/2014 5/10/2014 5/10/2014	John	Lambrecht	Violet Twp Fire Dept	Fairfield	12/30/2012		11/23/2012	9/18/2006
Elizabeth Pfeifer Violet Twp Fire Dept Fairfield 11/19/2013 11/18/2015 9/4/2013 11/19/2013 Ann Probasco Fairfield Co. Family, Adult and Children First Fairfield 10/6/2012 10/5/2014 8/6/2013 10/6/2012 John Putnam Violet T.W.P Fire Dept Fairfield 12/30/2012 12/29/2014 2/3/2013 9/18/2003 Patrick Redd Violet Township Fire Department Fairfield 5/18/2013 5/17/2015 5/18/2013 5/18/2013 5/18/2013 Timothy Smith Violet Township Fire Department Fairfield 5/18/2013 5/17/2015 5/18/2013 5/18/2013 5/18/2013 5/18/2013 5/18/2013 5/18/2013 5/18/2013 5/18/2013 5/18/2013 5/18/2013 5/18/2013 5/18/2013 5/18/2013 5/18/2013 5/18/2013 5/18/2013 5/18/2013 5/10/2014 5/10/2014 5/10/2014 5/10/2014 5/10/2014 5/10/2014 5/10/2014 5/10/2014 5/10/2014 5/11/2013 5/11/2013 5/11/2013 5/11/2013 5/11/20	Michelle	Lutz	Fairfield County		7/2/2013	7/1/2015	7/25/2013	7/19/2007
Ann Probasco Fairfield Co. Family, Adult and Children First Fairfield 10/6/2012 10/5/2014 8/6/2013 10/6/2012 John Putnam Violet T.W.P Fire Dept Fairfield 12/30/2012 12/29/2014 2/3/2013 9/18/2001 Patrick Redd Violet Township Fire Department Fairfield 5/18/2013 5/17/2015 5/18/2013 5/18/2014	Julia	Mattis	MOUNT CARMEL HOSPITAL		10/27/2013	10/26/2015	10/27/2013	10/27/2013
JohnPutnamViolet T.W.P. Fire DeptFairfield12/30/201212/29/20142/3/20139/18/2003PatrickReddViolelt Township Fire DepartmentFairfield5/18/20135/17/20155/18/20135/18/2013TimothySmithViolet Township Fire DepartmentFairfield5/18/20135/17/20155/18/20135/18/2013HeatherStoneburnerFairfield County Child Protective ServicesFairfield10/6/201210/5/201410/6/201210/6/2012CharlesTolleyCPSFairfield County Job and Family Services- CPSFairfield5/18/20135/17/20165/10/20145/10/2014NicolasYutzyViolet Township Fire DepartmentFairfield5/18/20135/17/201512/31/20135/18/2013JeannieBihlFayette County Health DepartmentFayette5/17/20145/16/20165/14/20145/17/2014ElizabethListonFayette County Help Me GrowFayette7/11/20137/10/20156/14/20137/11/2013JessicaMerrittCommissionFayetteFayette5/16/20145/15/20165/16/20145/16/2014ShawnaMillerFayette County Learning CenterFayette6/29/20126/28/20146/29/20126/29/2012MekiaRhoadesCountyFayette Conty Early Learning CenterFayette6/29/20126/28/20146/29/20126/29/2012MekiaRhoadesCountyFayette Conty Early Learning CenterFayette6/17/20145/16	Elizabeth	Pfeifer	Violet Twp Fire Dept	Fairfield	11/19/2013	11/18/2015	9/4/2013	11/19/2011
PatrickReddViolelt Township Fire DepartmentFairfield5/18/20135/17/20155/18/20135/18/2013TimothySmithViolet Township Fire DepartmentFairfield5/18/20135/17/20155/18/20135/18/2013HeatherStoneburnerFairfield County Child Protective ServicesFairfield10/6/201210/6/201410/6/201210/6/2012CharlesTolleyFairfield County Job and Family Services- CPSFairfield5/10/20145/10/20145/10/20145/10/2014NicolasYutzyViolet Township Fire DepartmentFairfield5/17/20135/17/201512/31/20135/18/2013JeannieBihlFayette County Health DepartmentFayette5/17/20145/16/20165/14/20145/17/2012ElizabethListonFayette County Help Me GrowFayette7/11/20137/10/20156/14/20137/11/2013JessicaMerrittCommissionFayetteFayette5/16/20145/16/20145/16/20145/16/2014StacyPenningtonFayette County Early Learning CenterFayette6/29/20126/28/20146/29/20126/29/2012MekiaRhoadesCountyCounty Action Commision of FayetteFayette6/29/20126/28/20146/29/20126/29/2012MekiaStreitenbergFayette Conty Early Learning CenterFayette6/29/20126/28/20146/29/20126/29/2012MekiaStreitenbergFayette Conty Early Learning CenterFayette6/29/20126/	Ann		Fairfield Co. Family, Adult and Children First	Fairfield	10/6/2012	10/5/2014	8/6/2013	10/6/2012
TimothySmithViolet Township Fire DepartmentFairfield5/18/20135/17/20155/18/20135/18/2013HeatherStoneburnerFairfield County Child Protective ServicesFairfield10/6/201210/5/201410/6/201210/6/2012CharlesTolleyCPSFairfield County Job and Family Services- CPSFairfield5/10/20145/9/20165/10/20145/10/2014NicolasYutzyViolet Township Fire DepartmentFairfield5/18/20135/17/201512/31/20135/18/2013JeannieBihlFayette County Health DepartmentFayette5/17/20145/16/20165/14/20145/17/2014ListonFayette County Help Me GrowFayette7/11/20137/10/20156/14/20137/11/2013ShawnaMillerFayette County ControlFayette5/16/20145/16/20145/16/2014StacyPenningtonFayette County Early Learning CenterFayette6/29/20126/28/20146/29/20126/29/2012MekiaRhoadesCountyCommunity Action Commision of FayetteFayette6/29/20126/28/20146/29/20126/29/2012MekiaRhoadesCountyFary Learning CenterFayette6/29/20126/28/20146/29/20126/29/2012MekiaRhoadesCountyFayetteFayette6/29/20126/28/20146/29/20126/29/2012MekiaRhoadesCountyFayetteFayette5/17/20145/16/20165/14/20145/17/2014M	John							9/18/2006
HeatherStoneburnerFairfield County Child Protective ServicesFairfield10/6/201210/5/201410/6/201210/6/2012CharlesTolleyFairfield County Job and Family Services- CPSFairfield5/10/20145/9/20165/10/20145/10/2014NicolasYutzyViolet Township Fire DepartmentFairfield5/18/20135/17/201512/31/20135/18/2013JeannieBihlFayette County Health DepartmentFayette5/17/20145/16/20165/14/20145/17/2015ElizabethListonFayette County Help Me GrowFayette7/11/20137/10/20156/14/20137/11/2015ShawnaMillerFayette County community Action CommissionFayette7/11/20137/10/20157/9/20137/11/2015StacyPenningtonFayette County Early Learning CenterFayette6/29/20126/28/20146/29/20126/29/2012MekiaRhoadesCommunity Action Commision of Fayette CountyFayette6/29/20126/28/20146/29/20126/29/2012MekiaRhoadesCountyFayette County Early Learning CenterFayette6/29/20126/28/20146/29/20126/29/2012MekiaRhoadesCountyFayette County Early Learning CenterFayette6/29/20126/28/20146/29/20126/29/2012MekiaRhoadesCountyFayette County Early Learning CenterFayette6/29/20126/28/20146/29/20126/29/2012MekiaSmithHelp Me GrowFaye	Patrick	Redd	Violelt Township Fire Department		5/18/2013	5/17/2015	5/18/2013	5/18/2013
CharlesTolleyFairfield County Job and Family Services- CPSFairfield5/10/20145/9/20165/10/20145/10/2014NicolasYutzyViolet Township Fire DepartmentFairfield5/18/20135/17/201512/31/20135/18/2013JeannieBihlFayette County Health DepartmentFayette5/17/20145/16/20165/14/20145/17/2015ElizabethListonFayette County Help Me GrowFayette7/11/20137/10/20156/14/20137/11/2013JessicaMerrittCommissionFayette County community Action CommissionFayette5/16/20145/16/20145/16/20145/16/2014ShawnaMillerFayette Early Learning CenterFayette7/11/20137/10/20157/9/20137/11/2013StacyPenningtonFayette County Early Learning CenterFayette6/29/20126/28/20146/29/20126/29/2012MekiaRhoadesCountyFayetteFayette6/29/20126/28/20146/29/20126/29/2012MeghanRyanFayette Conty Early Learning CenterFayette4/19/20134/19/20134/19/20134/19/2013MelissaSmithHelp Me GrowFayetteFayette5/17/20145/16/20165/14/20145/17/2014	Timothy	Smith						5/18/2013
CharlesTolleyCPSFairfield5/10/20145/9/20165/10/20145/10/2014NicolasYutzyViolet Township Fire DepartmentFairfield5/18/20135/17/201512/31/20135/18/2013JeannieBihlFayette County Health DepartmentFayette5/17/20145/16/20165/14/20145/17/2013ElizabethListonFayette County Help Me GrowFayette7/11/20137/10/20156/14/20137/11/2013JessicaMerrittCommissionFayette County Community Action CommissionFayette5/16/20145/15/20165/16/20145/16/2014ShawnaMillerFayette Caunty Early Learning CenterFayette7/11/20137/10/20157/9/20137/11/2013StacyPenningtonFayette County Early Learning CenterFayette6/29/20126/28/20146/29/20126/29/2012MekiaRhoadesCountyFayetteFayette6/29/20126/28/20146/29/20126/29/2012MeghanRyanFayette Conty Early Learning CenterFayette4/19/20134/18/20154/19/20134/19/2013MelissaSmithHelp Me GrowFayetteFayette5/17/20145/16/20165/14/20145/17/2013	Heather	Stoneburner		Fairfield	10/6/2012	10/5/2014	10/6/2012	10/6/2012
JeannieBihlFayette County Health DepartmentFayette5/17/20145/16/20165/14/20145/17/2012ElizabethListonFayette County Help Me GrowFayette7/11/20137/10/20156/14/20137/11/2013JessicaMerrittFayette Countycommunity Action CommissionFayette5/16/20145/15/20165/16/20145/16/2014ShawnaMillerFayette Early Learning CenterFayette7/11/20137/10/20157/9/20137/11/2013StacyPenningtonFayette County Early Learning CenterFayette6/29/20126/28/20146/29/20126/29/2012MekiaRhoadesCountyCommunity Action Commision of FayetteFayette6/29/20126/28/20146/29/20126/29/2012MeghanRyanFayette Conty Early Learning CenterFayette4/19/20134/18/20154/19/20134/19/2013MelissaSmithHelp Me GrowFayetteFayette5/17/20145/16/20165/14/20145/17/2014	Charles	Tolley		Fairfield	5/10/2014	5/9/2016	5/10/2014	5/10/2014
JeannieBihlFayette County Health DepartmentFayette5/17/20145/16/20165/14/20145/17/2012ElizabethListonFayette County Help Me GrowFayette7/11/20137/10/20156/14/20137/11/2013JessicaMerrittFayette Countycommunity Action CommissionFayette5/16/20145/15/20165/16/20145/16/2014ShawnaMillerFayette Early Learning CenterFayette7/11/20137/10/20157/9/20137/11/2013StacyPenningtonFayette County Early Learning CenterFayette6/29/20126/28/20146/29/20126/29/2012MekiaRhoadesCountyCommunity Action Commision of FayetteFayette6/29/20126/28/20146/29/20126/29/2012MeghanRyanFayette Conty Early Learning CenterFayette4/19/20134/18/20154/19/20134/19/2013MelissaSmithHelp Me GrowFayetteFayette5/17/20145/16/20165/14/20145/17/2014	Nicolas	Yutzy	Violet Township Fire Department	Fairfield	5/18/2013		12/31/2013	5/18/2013
ElizabethListonFayette County Help Me GrowFayette7/11/20137/10/20156/14/20137/11/2013JessicaMerrittFayette Countycommunity Action CommissionFayette5/16/20145/15/20165/16/20145/16/2014ShawnaMillerFayette Early Learning CenterFayette7/11/20137/10/20157/9/20137/11/2013StacyPenningtonFayette County Early Learning CenterFayette6/29/20126/28/20146/29/20126/29/2012MekiaRhoadesCommunity Action Commision of Fayette CountyFayetteFayette6/29/20126/28/20146/29/20126/29/2012MeghanRyanFayette Conty Early Learning CenterFayette4/19/20134/18/20154/19/20134/19/2013MelissaSmithHelp Me GrowFayetteFayette5/17/20145/16/20165/14/20145/17/2014	Jeannie	Bihl		Fayette				5/17/2012
JessicaMerrittCommissionFayette5/16/20145/15/20165/16/20145/16/2014ShawnaMillerFayette Early Learning CenterFayette7/11/20137/10/20157/9/20137/11/2013StacyPenningtonFayette County Early Learning CenterFayette6/29/20126/28/20146/29/20126/29/2012MekiaRhoadesCommunity Action Commision of Fayette CountyFayetteFayette6/29/20126/28/20146/29/20126/29/2012MeghanRyanFayette Conty Early Learning CenterFayette4/19/20134/18/20154/19/20134/19/2013MelissaSmithHelp Me GrowFayetteFayette5/17/20145/16/20165/14/20145/17/2014	Elizabeth	Liston					6/14/2013	7/11/2011
ShawnaMillerFayette Early Learning CenterFayette7/11/20137/10/20157/9/20137/11/2013StacyPenningtonFayette County Early Learning CenterFayette6/29/20126/28/20146/29/20126/29/2012MekiaRhoadesCommunity Action Commision of Fayette CountyFayetteFayette6/29/20126/28/20146/29/20126/29/2012MeghanRyanFayette Conty Early Learning CenterFayette4/19/20134/18/20154/19/20134/19/2013MelissaSmithHelp Me GrowFayette5/17/20145/16/20165/14/20145/17/2013	lessica	Merritt		Favette	5/16/2014	5/15/2016	5/16/2014	5/16/2014
StacyPenningtonFayette County Early Learning CenterFayette6/29/20126/28/20146/29/20126/29/2012MekiaRhoadesCommunity Action Commision of Fayette CountyFayette6/29/20126/28/20146/29/20126/29/2012MeghanRyanFayette Conty Early Learning CenterFayette4/19/20134/18/20154/19/20134/19/2013MelissaSmithHelp Me GrowFayette5/17/20145/16/20165/14/20145/17/2013								
MekiaRhoadesCommunity Action Commision of Fayette CountyFayette6/29/20126/28/20146/29/20126/29/2012MeghanRyanFayette Conty Early Learning CenterFayette4/19/20134/18/20154/19/20134/19/2013MelissaSmithHelp Me GrowFayette5/17/20145/16/20165/14/20145/17/2014			, , , ,					
Meghan Ryan Fayette Conty Early Learning Center Fayette 4/19/2013 4/18/2015 4/19/2013 4/19/2013 Melissa Smith Help Me Grow Fayette 5/17/2014 5/16/2016 5/14/2014 5/17/2014 Streitenberg Kernel Streitenberg			Community Action Commision of Fayette					
Melissa Smith Help Me Grow Fayette 5/17/2014 5/16/2016 5/14/2014 5/17/2013 Streitenberg	Mekia							6/29/2012
Streitenberg	Meghan							4/19/2013
	Melissa		Help Me Grow	Fayette	5/17/2014	5/16/2016	5/14/2014	5/17/2012
	Amy	0	Fayette County Help Me Grow	Fayette	7/11/2013	7/10/2015	7/15/2013	7/15/2013

First Name	Last Name	Company Name	County	Cert Start Date	Cert End Date	Last Updated	Status Updated
Briton	Sword	Fayette Conty Early Learning Center	Fayette	4/19/2013	4/18/2015	4/19/2013	4/19/2013
Marilyn	Weidman	Fayette County Board of DD	Fayette	6/29/2012	6/28/2014	4/23/2014	6/29/2012
Tara	Amenson	SEA Limited	Franklin	7/5/2013	7/4/2015	4/7/2014	6/24/2007
Nick	Amicucci	Jackson Township Fire Department	Franklin	10/6/2012	10/5/2014	10/6/2012	10/6/2012
Jon	Anderson	Jackson Township Fire Department	Franklin	3/10/2014	3/9/2016	3/6/2014	3/10/2012
Joe	Armintrout	Truro Township Fire Department	Franklin	5/18/2013	5/17/2015	5/18/2013	5/18/2013
Steve	Arnold	Washington Township Fire Department	Franklin	10/12/2012	10/11/2014	9/4/2012	9/6/2006
Rachel	Barnett	Mt Carmel St Anns	Franklin	10/27/2013	10/26/2015	10/27/2013	10/27/2013
Kathryn	Beck	Columbus Safe Seats	Franklin	6/29/2013	6/28/2015	1/23/2014	6/29/2011
Debbie	Bessler	Plain Township Fire Department	Franklin	6/23/2013	6/22/2015	1/7/2014	
Julie	Bing	The Ohio State University	Franklin	4/15/2014	4/14/2016	4/15/2014	4/15/2014
Scott	Bowyer	Jackson Township Fire Department	Franklin	9/15/2012	9/14/2014	9/15/2012	9/15/2012
Dustin	Bradbury	Jackson Township Fire Department	Franklin	9/15/2012	9/14/2014	9/15/2012	9/15/2012
David	Brizius	Creative Safety Solutions	Franklin	1/12/2014	1/11/2016	1/10/2014	11/9/2005
Thomas	Brown	Whitehall Police Department	Franklin	2/1/2013	1/31/2015	2/5/2013	2/1/2013
Amy	Budin	Amy Budin	Franklin	9/15/2012	9/14/2014	9/15/2012	9/15/2012
Russell	Burbage	TS Tech Americas	Franklin	5/18/2013	5/17/2015	5/20/2013	5/18/2013
Natalie	Campbell	Riverside Methodist Hospital NICU	Franklin	5/10/2014	5/9/2016	5/10/2014	5/10/2014
Kevin	Childs	Truro Township Fire Department	Franklin	5/18/2013	5/17/2015	5/18/2013	5/18/2013
Samuel	Clark	5575 West Broad Street	Franklin	9/15/2012	9/14/2014	9/15/2012	9/15/2012
Kathy	Cloud	AAA Ohio Auto Club	Franklin	3/22/2014	3/21/2016	3/22/2014	3/22/2014
Steve	Cossin	Truro Township Fire Department	Franklin	5/18/2013	5/17/2015	5/18/2013	5/18/2013
Jeremiah	Creighton	Jackson Township Fire Department	Franklin	2/1/2013	1/31/2015	2/1/2013	2/1/2013
Amy	Daugherty	Mt.Carmel Outreach	Franklin	2/28/2013	2/27/2015	2/10/2014	2/28/2013
Clarissa	Dawson	Mount Carmel East	Franklin	10/27/2013	10/26/2015	10/27/2013	10/27/2013
CHERYL	DENMAN	WESTERVILLE DIVISION OF FIRE	Franklin	6/2/2012	6/1/2014	4/6/2012	5/4/2010
Molly	Ditello	Molly Ditello	Franklin	2/28/2013	2/27/2015	5/20/2013	2/28/2013
Sarah	Eason	Mount Carmel West	Franklin	2/28/2013	2/27/2015	5/20/2013	2/28/2013
Chalyn	Eiland	Riverside Methodist Hospital	Franklin	5/10/2014	5/9/2016	5/10/2014	5/10/2014
Dawn	Elliott	Mt Carmel CSC Outreach	Franklin	2/28/2013	2/27/2015	9/4/2013	2/28/2013
James	Evans	AAA Ohio Auto Club	Franklin	3/22/2013	3/21/2015	3/22/2013	3/22/2013
Ryan	Feyh	Jackson Township Fire Department	Franklin	8/30/2013	8/29/2015	8/30/2013	8/30/2013
		Washington Township	Franklin				
William	Flora	City of Worthington Division of Police	Franklin	8/10/2013 2/1/2013	8/9/2015	7/12/2013 2/1/2013	6/5/2007
Tammy Patrick	Floyd Foley		Franklin	3/10/2014	1/31/2015 3/9/2016	3/6/2014	2/1/2013
Diane	Fosselman	Jackson Township Fire Department City of Westerville	Franklin	7/26/2013		4/11/2013	3/10/2012
					7/25/2015		E/10/2014
Chris	Fraley	Jackson Township Fire Dept.	Franklin	5/10/2014	5/9/2016	5/10/2014	5/10/2014
Sally	Friedrich	N/a	Franklin	4/5/2014	4/4/2016	4/3/2014	2/19/2010
Heather	Galli	Upper Arlington Police	Franklin	3/10/2014	3/9/2016	3/7/2014	3/10/2012
Christina	Galvan	Ohio Hispanic Coalition	Franklin	8/30/2013	8/29/2015	8/30/2013	8/30/2013
Jimmy	Galvan	Ohio Hispanic Coalition Nationwide Childrens Hospital NICU @ St	Franklin	8/30/2013	8/29/2015	8/30/2013	8/30/2013
Sara	George	Ann's	Franklin	2/1/2013	1/31/2015	2/1/2013	2/1/2013
Brittany	Gnizak	Washington Twp Fire Department	Franklin	5/19/2014	5/18/2016	4/18/2014	5/19/2012
Marisa	Gonzales	Ohio Hispanic Coalition	Franklin	8/30/2013	8/29/2015	8/30/2013	8/30/2013
Jasmine	Green	Nationwide Children's Hospital	Franklin	6/6/2013	6/5/2015	5/31/2013	5/29/2013
Kearstin	Hamad	Mount Carmel East Hospital-NICU	Franklin	2/28/2013	2/27/2015	5/20/2013	2/28/2013
Pyowook	Han	Asian American Community Services	Franklin	9/15/2012	9/14/2014	9/15/2012	9/15/2012
Maria	Hardimon	BCD Travel	Franklin	5/18/2013	5/17/2015	5/18/2013	5/18/2013
Karisa	Harvey	Columbus Public Health	Franklin	5/19/2014	5/18/2016	5/13/2014	5/19/2012
Daniel	Hayes	Jackson Township Fire Department	Franklin	8/30/2013	8/29/2015	8/30/2013	8/30/2013
	Headlee	Jackson Township Fire Department	Franklin	9/30/2013	9/29/2015	9/27/2013	9/30/2011

First Name	Last Name	Company Name	County	Cert Start Date	Cert End Date	Last Updated	Status Updated
Christine	Herber	Mount Carmel Health	Franklin	2/28/2013	2/27/2015	5/5/2013	2/28/2013
Jessica	Hines	Ohio Hispanic Coalition	Franklin	8/30/2013	8/29/2015	8/30/2013	8/30/2013
Nichole	Hodges	Nationwide Children's Hospital	Franklin	7/26/2013	7/25/2015	7/23/2013	7/24/2013
Sophia	Hollomond	Nationwide Children's NICU @ Mt. Carmel St. Ann's	Franklin	2/1/2013	1/31/2015	5/20/2013	2/1/2013
Marjorie	Horjus	Mt. Carmel St. Ann's	Franklin	6/17/2012	6/16/2014	6/1/2012	2/6/2006
James	Irwin	Jackson Township Fire Dept.	Franklin	5/19/2014	5/18/2016	5/15/2014	5/19/2012
Steve	Johnson	TS Tech Americas	Franklin	5/18/2013	5/17/2015	5/18/2013	5/18/2013
Nicole	Keene	Mount Carmel St. Ann's	Franklin	2/28/2013	2/27/2015	5/20/2013	2/28/2013
Kaitlyn	Kendall- Sperry	Ohio Hispanic Coalition	Franklin	8/30/2013	8/29/2015	8/30/2013	8/30/2013
Jennifer	Kennedy	Westerville Division of Police	Franklin	10/12/2012	10/11/2014	9/6/2012	8/8/2006
James	Kitsmiller	Plain Township Fire Department	Franklin	11/22/2013	11/21/2015	11/22/2013	11/22/2013
Sandy	Kitzmiller	Westerville Division of Fire	Franklin	6/30/2013	6/29/2015	4/10/2013	
DAN	КОСН	WESTERVILLE ELECTRIC DIVISION	Franklin	6/2/2012	6/1/2014	5/21/2012	5/4/2010
Sarah	Krygowski	OSU	Franklin	6/2/2012	6/1/2014	11/13/2012	4/6/2010
Pierre	La Rose	Westerville Division of Police	Franklin	3/23/2013	3/22/2015	3/23/2013	3/23/2013
Ryan	Lahna	TSTECH AMERICAS	Franklin	5/18/2013	5/17/2015	5/18/2013	5/18/2013
Amy	Lawson		Franklin	5/31/2013	5/30/2015	5/6/2013	5/3/2009
Zach	Leckrone	Truro Township Fire Department	Franklin	5/18/2013	5/17/2015	5/18/2013	5/18/2013
Jaclyn	Lininger	St. Anns Hospital, Mount Carmel Health System	Franklin	2/28/2013	2/27/2015	5/15/2014	2/28/2013
Erika	Malis	Central Ohio Poison Center at Nationwide Childrens	Franklin	9/15/2012	9/14/2014	9/15/2012	9/15/2012
Angela	Manning	N/A	Franklin	9/14/2012	9/13/2014	10/25/2012	9/14/2012
Whitney	Mason	AAA Ohio Auto Club	Franklin	3/22/2014	3/21/2016	3/22/2014	3/22/2014
Brad	Mathias	Jackson Township Fire Department	Franklin	3/10/2014	3/9/2016	3/6/2014	3/10/2012
Alison	Mausser	AAA Ohio Auto Club	Franklin	3/22/2014	3/21/2016	3/22/2014	3/22/2014
Paul	McClaskey	Washington Township Fire Department	Franklin	9/15/2012	9/14/2014	9/15/2012	9/15/2012
Dustin	McCoy	Jackson Township Fire Department	Franklin	3/10/2014	3/9/2016	2/28/2014	3/10/2012
Kristina	McCoy	Mount Carmel	Franklin	4/25/2013	4/24/2015	4/25/2013	4/25/2013
Dan	Miller	Jackson Township Fire Department	Franklin	8/13/2013	8/12/2015	8/7/2013	6/18/2009
Shawn	Miller	Truro Township Fire Department	Franklin	5/18/2013	5/17/2015	5/18/2013	5/18/2013
Tiffany	Mindigo	Mount Carmel West Hospital	Franklin	2/28/2013	2/27/2015	5/20/2013	2/28/2013
Indol	Moore	Jackson Township Fire Department	Franklin	8/13/2013	8/12/2015	8/7/2013	6/18/2009
Sara	Morman	Ohio Department of Health	Franklin	9/30/2012	9/29/2014	9/25/2012	9/30/2010
Courtney	Neil-Green	Jackson Township Fire Department	Franklin	2/1/2013	1/31/2015	2/1/2013	2/1/2013
Sandra	Nichols	St. Ann's	Franklin	10/27/2013	10/26/2015	1/14/2014	10/27/2013
Jesus	Ovalle	Columbus Public Health	Franklin	3/19/2013	3/18/2015	3/19/2013	3/19/2013
Brenda	Perry	Mount Carmel St. Ann's	Franklin	10/27/2013	10/26/2015	10/27/2013	10/27/2013
Michael	Pfaff	Truro Township Fire Department	Franklin	5/18/2013	5/17/2015	5/18/2013	5/18/2013
Carolyn	Preston	Westerville Communications	Franklin	9/15/2012	9/14/2014	9/15/2012	9/15/2012
Brian	Rex	AAA Ohio Auto Club	Franklin	3/22/2014	3/21/2016	3/22/2014	3/22/2014
Carrie	Rhodes	Self	Franklin	5/14/2014	5/13/2016	5/9/2014	3/14/2010
Nealon	Richards	TS Tech Americas, INC.	Franklin	5/18/2013	5/17/2015	5/18/2013	5/18/2013
Kristin	Roberts	Nationwide Children's Hospital, CIRP	Franklin	6/2/2014	6/1/2016	2/25/2014	4/6/2010
Nichole	Rode	Mt Carmel St Ann's Hospital	Franklin	10/27/2013	10/26/2015	10/27/2013	10/27/2013
Jacob	Rowe	Jackson Township Fire Dept.	Franklin	5/10/2014	5/9/2016	5/10/2014	5/10/2014
Greg	Rudduck	Jackson Township Fire Department	Franklin	8/13/2013	8/12/2015	8/8/2013	6/18/2009
Mike	Rush	City of Westerville	Franklin	9/15/2012	9/14/2014	9/15/2012	9/15/2012
Chin-Yin	Shih	Asian American Community Services	Franklin	10/6/2012	10/5/2014	10/6/2012	10/6/2012
Michael	Shimko	Grandview Heights Division of Fire	Franklin	6/2/2014	6/1/2016	5/20/2014	4/16/2010
Kyle	Shipley	Truro Township Fire Department	Franklin	5/18/2013	5/17/2015	5/18/2013	5/18/2013

First Name	Last Name	Company Name	County	Cert Start Date	Cert End Date	Last Updated	Status Updated
Christina	Sidebottom	None	Franklin	9/15/2012	9/14/2014	9/15/2012	9/15/2012
Stephanie	Simpkins	Mount Carmel East Hospital	Franklin	4/25/2013	4/24/2015	5/20/2013	4/25/2013
Sharon	Smith	Washington Township Fire Department	Franklin	8/13/2013	8/12/2015	6/20/2013	6/30/2009
Charles	Stenger	Jefferson Township Fire Department	Franklin	5/10/2014	5/9/2016	5/10/2014	5/10/2014
Holly	Strain	Ohio Hispanic Coalition	Franklin	8/30/2013	8/29/2015	8/30/2013	8/30/2013
Preston	Tartt	Westerville Division of Police	Franklin	3/23/2013	3/22/2015	3/23/2013	3/23/2013
Janet	Taylor	Columbus public health	Franklin	10/6/2012	10/5/2014	10/6/2012	10/6/2012
Katy	Thomas	Katy Thomas	Franklin	5/10/2014	5/9/2016	5/10/2014	5/10/2014
Cindi	Toll	AAA Ohio Auto Club	Franklin	3/22/2014	3/21/2016	3/22/2014	3/22/2014
Gregory	Tussing	Jackson Township Fire Department	Franklin	6/2/2012	6/1/2014	5/23/2012	5/12/2010
Michael	Ullom	Westerville Division of Fire	Franklin	11/22/2013	11/21/2015	11/22/2013	11/22/2013
Glenda	Underdown	Glenda Underdown Entreprises	Franklin	9/15/2012	9/14/2014	9/15/2012	9/15/2012
Kaleigh	Waits	Mount Carmel West Hospital	Franklin	10/27/2013	10/26/2015	10/27/2013	10/27/2013
Christine	Warner	Columbus City Schools	Franklin	10/2/2013	10/1/2015	9/2/2013	
Linda	Weir	Westerville Division of Fire	Franklin	7/26/2013	7/25/2015	4/5/2013	
Brian	Wess	Jackson Township Fire Department	Franklin	8/13/2013	8/12/2015	7/31/2013	6/18/2009
Brian	Williams	Truro Township Fire Department	Franklin	8/30/2013	8/29/2015	8/30/2013	8/30/2013
Cynthia	Wilson	StAnns Hospital	Franklin	2/1/2013	1/31/2015	4/7/2013	2/1/2013
Anna	Worman	Washington Township Fire Dept	Franklin	9/26/2013	9/25/2015	6/20/2013	9/6/2007
Cathleen	Young	Mount carmel east hospital	Franklin	2/28/2013	2/27/2015	5/20/2013	2/28/2013
Trisha	Young	Riverside Methodist Hospital	Franklin	5/10/2014	5/9/2016	5/10/2014	5/10/2014
Denese	Zarich	Mount Carmel Health System	Franklin	4/25/2013	4/24/2015	4/25/2013	4/25/2013
Joseph	Carter	180th Fighter Wing, Ohio Air National Guard	Fulton	8/22/2012	8/21/2014	8/22/2012	8/22/2012
Heather	Johnson	Fulton County Health Dept	Fulton	6/23/2013	6/22/2015	4/22/2014	5/18/2009
Leisa	Onweller	Fulton County Health Center	Fulton	7/16/2012	7/15/2014	7/6/2012	6/5/2006
Tammy	Riegsecker	Fulton County Health Center	Fulton	2/4/2013	2/3/2015	2/4/2013	2/4/2013
Andrea	Schwiebert	Fulton County Health Dept	Fulton	6/23/2013	6/22/2015	4/26/2013	5/18/2009
Melinda	Miller	Guiding Hand School	Gallia	10/27/2012	10/26/2014	10/19/2012	9/29/2008
Vicki	Mulholand	Gallia County Help Me Grow	Gallia	4/2/2013	4/1/2015	2/27/2013	4/14/2011
Julie	Aveni	Middlefield Police Department	Geauga	5/4/2013	5/3/2015	5/2/2013	3/31/2009
Mindy	White		Geauga	10/12/2012	10/11/2014	10/10/2012	8/29/2006
John	Berger	Greene County Children Services Board	Greene	9/28/2012	9/27/2014	9/28/2012	9/28/2012
Michelle	Davis	Greene County Children Services Board	Greene	9/28/2012	9/27/2014	9/28/2012	9/28/2012
Kevin	Glueckert	Bellbrook Fire Department	Greene	6/27/2014	6/26/2014	4/25/2012	5/20/2008
Stephanie	Goff	Logan County Safe Kids	Greene	10/2/2013	10/1/2015	9/22/2013	5/20/2000
Tracy	Leach	Kettering Fire Department	Greene	12/2/2013	12/1/2015	10/25/2013	10/7/2005
Rob	Morris	Rob Morris	Greene	9/13/2013	9/12/2015	1/16/2014	9/13/2013
Claudia	Stiglich	Children's Medical Center, Dayton, OH	Greene	5/9/2013	5/8/2015	5/5/2013	3/23/2009
Teresa	Wilson	CMC	Greene	4/2/2013	4/1/2015	3/20/2013	12/20/2006
Terri	WOODS	Mt.Carmel East	Greene	2/28/2013	2/27/2015	5/20/2013	2/28/2013
Kimberly	Feldner	Guernsey County Children Services	Guernsey	7/21/2013	7/20/2015	7/8/2013	7/21/2011
Carol	Huhn	SEORMC	Guernsey	6/6/2013	6/5/2015	3/6/2013	6/2/2009
Valerie	Perkins	Ohio State Highway Patrol	Guernsey	7/21/2013	7/20/2015	7/12/2013	7/21/2011
Dan	Albertz	Delhi Township Fire Department	Hamilton	4/15/2013	4/14/2015	4/9/2013	4/15/2011
Don	Angst	Colerain Township Fire Department	Hamilton	6/18/2014	6/17/2016	5/23/2013	5/26/2010
Susan	Arnold	Shriners Hospital for Children - Cincinnati	Hamilton	11/19/2013	11/18/2015	3/10/2014	9/13/2005
Jeff	Ashpaw	Pierce Township Fire Department	Hamilton	9/28/2012	9/27/2014	9/28/2012	9/13/2005
Brad	Baker	Anderson Township Fire/Rescue Department	Hamilton			4/4/2012	
William		Union Township Fire Department	Hamilton	6/17/2012	6/16/2014		3/9/2006 11/30/2011
	Barnes	Blue Ash Police Department	Hamilton	11/30/2013	11/29/2015	11/20/2013	
Dane	Baumgartner			4/19/2013	4/18/2015	4/19/2013	4/19/2013
Jeffrey	Bayer	Green Township Fire and EMS	Hamilton	5/18/2014	5/17/2016	2/24/2014	3/10/2008

First Name	Last Name	Company Name	County	Cert Start Date	Cert End Date	Last Updated	Status Updated
Scott	Becker	Colerain Township Fire Department	Hamilton	6/18/2012	6/17/2014	6/12/2012	5/26/2010
Richard	Bell	Green Township Fire Department	Hamilton	6/8/2013	6/7/2015	6/7/2013	6/6/2011
Mary	Bengel	Cincinnati Children's Hospital Medical Center	Hamilton	10/25/2012	10/24/2014	10/9/2012	10/25/2010
MARY GENE	BENGEL	GOOD SAMARITAN HOSPITAL	Hamilton	6/2/2013	6/1/2015	5/28/2013	5/26/2011
James	Bigler	Springdale Fire Department	Hamilton	7/14/2014	7/13/2016	3/27/2014	2/1/2010
Amy	Blyth	Cincinnati Children's Hopspital Medical Center	Hamilton	11/19/2012	11/18/2014	11/8/2012	10/19/2006
Allen	Boyle	Green Township Fire Department	Hamilton	6/2/2013	6/1/2015	5/1/2013	
Michael	Branigan	Green twp fire/ems	Hamilton	5/18/2014	5/17/2016	5/2/2014	3/16/2008
Jacob	Bryant	Union Township Fire Department	Hamilton	11/30/2013	11/29/2015	11/20/2013	11/30/2011
Benjamin	Buczak	Union Township Fire Department	Hamilton	11/30/2013	11/29/2015	11/19/2013	11/30/2011
Michael	Burden	Deerfield Township Fire Rescue	Hamilton	4/19/2013	4/18/2015	4/19/2013	4/19/2013
John	Buttrick	Sharonville Fire Department	Hamilton	9/13/2013	9/12/2015	9/13/2013	9/13/2013
Brandon	Cable	Colerain Fire & Ems	Hamilton	9/28/2012	9/27/2014	9/28/2012	9/28/2012
Suzanne	Casteel	Sharonville Fire Dept.	Hamilton	4/24/2013	4/23/2015	4/9/2013	4/27/2011
Chad	Caudell	Loveland Police Department	Hamilton	11/2/2013	11/1/2015	10/29/2013	9/6/2005
Chandra	Corbin CRAMERDI	Norwood Health Dept.	Hamilton	11/2/2013	11/1/2015	10/8/2013	11/22/2005
MIKE	NG		Hamilton	5/10/2014	5/9/2016	5/1/2014	5/10/2012
Kyle	Crofford	Firefighter	Hamilton	4/15/2013	4/14/2015	3/19/2013	4/15/2011
Eric	Dauer	Colerain Township Fire and EMS	Hamilton	6/24/2013	6/23/2015	6/20/2013	6/24/2011
Benjamin	Degenhardt	Blue Ash Fire Department	Hamilton	5/5/2014	5/4/2016	3/26/2014	3/27/2006
David	Derbyshire	Colerain Township Dept. of Fire & EMS	Hamilton	6/2/2013	6/1/2015	4/1/2013	9/5/2012
William	Devore	Liberty Township Fire and Rescue Department	Hamilton	5/15/2013	5/14/2015	5/15/2013	5/15/2013
Josh	Dickhaus	Deerfield Township Fire Department	Hamilton	5/15/2013	5/14/2015	5/2/2013	4/13/2009
Jerry	Dimuzio	Colerain Township Fire Department	Hamilton	9/28/2012	9/27/2014	9/28/2012	9/28/2012
Jennifer	Dransman	Colerain Township Fire Dept.	Hamilton	9/22/2013	9/21/2015	9/30/2013	0/20/2012
John	Eichelbacher	Sharonville Fire Dept.	Hamilton	5/9/2013	5/8/2015	4/2/2013	7/9/2007
Elizabeth	Erbeck	Norwood Health Department	Hamilton	5/2/2014	5/1/2016	3/24/2014	3/31/2008
Louis	Ernstes	City of Blue Ash Fire	Hamilton	9/2/2013	9/1/2015	8/5/2013	8/21/2005
Frank	Fazzio	Madeira/Indian Hill J.F.D.	Hamilton	9/23/2013	9/22/2015	9/20/2013	7/20/2009
Andrew	Ferguson	TriHealth Bethesda Butler County Emergency	Hamilton	4/19/2013	4/18/2015	4/19/2013	4/19/2013
Levi	Florence	Springdale Fire Dept.	Hamilton	6/27/2012	6/26/2014	6/21/2012	5/20/2008
Barb	Flynn	Talbert House	Hamilton	11/2/2012	11/1/2014	1/10/2013	9/19/2008
Bob	Frank	Springdale Fire Dept	Hamilton	4/2/2013	4/1/2015	3/20/2013	
Lenny	French	Springdale Fire	Hamilton	4/2/2013	4/1/2015	3/19/2013	
Mary	Friend	Cincinnati Children's Hospital Medical Center	Hamilton	4/19/2013	4/18/2015	4/19/2013	4/19/2013
Christopher	Fritsch	Amberley Village Fire Dept.	Hamilton	5/23/2013	5/22/2015	4/8/2013	5/9/2007
Courtenay	Gamber	Blue Ash Fire Dept	Hamilton	10/2/2013	10/1/2015	8/15/2013	8/26/2005
Sharon	Garry	TriHealth	Hamilton	9/28/2012	9/27/2014	9/28/2012	9/28/2012
Donald	Gates	Pierce Twp. Fire Department Colerain Township Department of Fire &	Hamilton	11/19/2012	11/18/2014	10/31/2012	10/12/2006
Mark	Gaynor	EMS	Hamilton	4/20/2014	4/19/2016	4/15/2014	2/28/2006
Genia	Goodin	Cincinnati Children's Hospital	Hamilton	11/2/2013	11/1/2015	9/17/2013	8/23/2005
Marty	Gruenwald	Anderson Township Fire/Rescue Dept.	Hamilton	4/24/2013	4/23/2015	2/12/2013	3/27/2009
Steve	Hamon	Harrison Fire Department	Hamilton	5/26/2013	5/25/2015	5/10/2013	5/26/2011
Robert	Hathorn	Anderson Township Fire/Rescue Department	Hamilton	9/1/2012	8/31/2014	6/26/2012	3/9/2006
Jermaine	Hill	Forest Park Fire Department	Hamilton	5/19/2014	5/18/2016	5/9/2014	7/9/2012
Greg	Hoepf	AAA-Allied Group	Hamilton	6/29/2012	6/28/2014	6/29/2012	6/29/2012
Robert	Hoover	Blue Ash Fire Department	Hamilton	7/1/2013	6/30/2015	6/18/2013	
Aaron	Hopkins	Harrison Fire Department	Hamilton	5/30/2013	5/29/2015	5/29/2013	5/24/2013
Tim	Hudson Dhio	Springdale Fire Dept.	Hamilton way Safety Plan	6/27/2014	6/26/2016	3/26/2014 15	5/20/2008

First Name	Last Name	Company Name	County	Cert Start Date	Cert End Date	Last Updated	Status Updated
Robbie	Hursong	HarrisonFire Department	Hamilton	5/15/2013	5/14/2015	6/12/2013	6/12/2013
Mark	Johnston	Madeira & Indian Hill Joint Fire District	Hamilton	6/2/2013	6/1/2015	5/28/2013	
W.	Kercheval	City of Springdale Fire Dept.	Hamilton	10/18/2012	10/17/2014	8/6/2012	7/24/2006
Joseph	Klamo	Union Twp Fire Dept	Hamilton	11/30/2013	11/29/2015	11/5/2013	11/30/2011
Phillip	Klug	Colerain Twp. Fire Department	Hamilton	7/2/2013	7/1/2015	3/22/2013	5/27/2009
Kevin	Kraemer	N/A	Hamilton	5/14/2014	5/13/2016	5/5/2014	4/20/2010
Craig	Kuhlmann	Springdale Fire Dept	Hamilton	5/16/2014	5/15/2016	5/16/2014	5/16/2014
Heather	Kuhn	AAA Allied Group	Hamilton	6/29/2012	6/28/2014	6/29/2012	6/29/2012
Ronald	Lang	Springdale Fire Dept.	Hamilton	4/24/2013	4/23/2015	3/20/2013	3/25/2009
Joe	Leever	Anderson Township Fire/Rescue Department	Hamilton	11/20/2013	11/19/2015	9/1/2013	10/5/2009
Joe	Lehn	Springdale Fire Dept.	Hamilton	6/27/2014	6/26/2016	5/15/2014	5/20/2008
Thomas	Lindsey	Springdale Fire Dept.	Hamilton	12/15/2013	12/14/2015	10/16/2013	12/2/2007
Brian	Losekamp	Springdale Fire Dept	Hamilton	5/16/2014	5/15/2016	5/16/2014	5/16/2014
Amanda	Luciano	ССНМС	Hamilton	6/2/2013	6/1/2015	5/29/2013	
Kathryn	Luckett	Aaa allied group	Hamilton	5/16/2014	5/15/2016	5/16/2014	5/16/2014
Nick	Luehrman	Union Township Fire Department	Hamilton	11/30/2013	11/29/2015	11/21/2013	11/30/2011
Ken	Lynch	Deerfield Township Fire Department	Hamilton	5/15/2013	5/14/2015	5/15/2013	5/15/2013
A	Mallani	Cincinnati Children's Hospital Medical	Llowitter	40/05/0040	40/04/0044	40/47/0040	40/05/0040
Amy	Mallery	Center	Hamilton	10/25/2012	10/24/2014	10/17/2012	10/25/2010
Matthew	Mc Hale	Union Township Fire Department	Hamilton	12/4/2013	12/3/2015	11/19/2013	11/30/2009
Patrick	McCall	Madeira & Indian Hill Joint Fire District	Hamilton	3/30/2014	3/29/2016	3/28/2014	3/30/2012
Darryl	Meadows	Cincinnati Fire Department	Hamilton	11/10/2012	11/9/2014	11/8/2012	11/2/2010
Joseph	Meister	Greenhills Fire Department	Hamilton	9/13/2013	9/12/2015	3/26/2014	9/13/2013
Ben	Meyer	Anderson Township Fire and Rescue Dept	Hamilton	5/9/2013	5/8/2015	2/12/2013	44/0/0000
David	Miller	Cheviot Fire Dept.	Hamilton	12/27/2012	12/26/2014	10/6/2012	11/6/2006
Mark	Monahan	Amberley Village Police-Fire Department	Hamilton	6/17/2013	6/16/2015	5/10/2013	5/22/2007
Becky	Montenegro	Cincinnati Children's Hospital Medical Center	Hamilton	9/28/2012	9/27/2014	9/28/2012	9/28/2012
Mike	Morrison	Sharonville Fire	Hamilton	4/24/2013	4/23/2015	4/8/2013	4/27/2011
Matt	Nichols	HarrisonFire Department	Hamilton	5/15/2013	5/14/2015	6/11/2013	6/11/2013
Bradley	Niehaus	Deerfield Township Fire Rescue	Hamilton	4/19/2013	4/18/2015	4/19/2013	4/19/2013
Steven	Nuckols	Blue Ash Fire Department	Hamilton	11/2/2013	11/1/2015	4/17/2014	8/31/2005
Joseph	Nusbaum	Deerfield twp fire rescue	Hamilton	4/19/2013	4/18/2015	4/19/2013	4/19/2013
Howard	Nuss	Cincinnati Fire Department	Hamilton	11/10/2012	11/9/2014	10/10/2012	11/2/2010
Amy	Nutley	Sharonville Fire Dept	Hamilton	12/2/2013	12/1/2015	10/8/2013	12/5/2011
Christina	Otten	Christina Otten	Hamilton	6/6/2013	6/5/2015	5/31/2013	5/29/2013
Shane	Packer	Colerain Township Fire Department	Hamilton	11/30/2013	11/29/2015	11/4/2013	11/20/2007
Joe	Parks	Springdale Department	Hamilton	7/14/2014	7/13/2016	3/27/2014	2/1/2010
Chris	Pennington	Anderson Township Fire/Rescue Department	Hamilton	6/17/2012	6/16/2014	4/4/2012	3/9/2006
Jason	Phillips	Amberley Village Police-Fire	Hamilton	6/17/2013	6/16/2015	6/11/2013	5/22/2007
Steve	Placke	Harrison Fire Department	Hamilton	11/7/2012	11/6/2014	3/21/2013	8/8/2008
Roger	Pohlman	Blue Ash PD	Hamilton	3/30/2014	3/29/2016	2/7/2014	3/30/2012
Mel	Pomfrey		Hamilton	4/2/2013	4/1/2015	3/21/2013	
Bradley	Powers	Sharonville Fire Department	Hamilton	9/28/2012	9/27/2014	9/28/2012	9/28/2012
Shawn	Powers	Amberley Village Police-Fire Department	Hamilton	5/21/2013	5/20/2015	5/22/2013	5/22/2013
Greg	Preece	City of Blue Ash Fire Department	Hamilton	6/2/2013	6/1/2015	4/2/2013	
Kimberly	Price	Cincinnati Children's Hospital Medical Center	Hamilton	3/30/2014	3/29/2016	3/30/2014	3/30/2012
Amanda	Reardon	HarrisonFire Department	Hamilton	5/15/2013	5/14/2015	5/10/2013	5/5/2009
Kenneth	Reardon	Union Township Fire Department	Hamilton	11/30/2013	11/29/2015	11/13/2013	11/30/2011
Ralph	Richey	Springdale Fire Dept.	Hamilton	4/2/2013	4/1/2015	3/19/2013	
Fernando	Rico-Alarcon	Cincinnati Children's Hospital	Hamilton	6/24/2013	6/23/2015	4/30/2014	6/24/2011
Mike	Rimroth	Harrison Fire Department	Hamilton	6/12/2013	6/11/2015	6/10/2013	6/4/2013

First Name	Last Name	Company Name	County	Cert Start Date	Cert End Date	Last Updated	Status Updated
MARK	ROESELER	AMBERLEY VILLAGE POLICE AND FIRE DEPARTMENT	Hamilton	4/40/2012	4/18/2015	4/19/2013	4/10/2012
Steven	Sarver	Springdale Fire Dept.	Hamilton	4/19/2013 6/27/2014	6/26/2016	3/27/2014	4/19/2013 5/20/2008
Sleven	Schmidtgoes		Паппіюп	0/21/2014	0/20/2010	3/21/2014	5/20/2006
Tim	sling	Amberley Village Police-Fire Department	Hamilton	5/21/2013	5/20/2015	4/8/2013	5/22/2007
Dave	Schneberger	Colerain Township Fire Dept.	Hamilton	9/22/2013	9/21/2015	9/20/2013	9/22/2007
Bryon	Semm	Delhi Fire Department	Hamilton	9/28/2013	9/27/2015	6/6/2013	9/14/2007
Laurence	Seymour	Green Township Fire and E.M.S.	Hamilton	11/2/2013	11/1/2015	11/8/2013	11/8/2013
Adam	Shappelle	Delhi Township Fire Department	Hamilton	11/26/2013	11/25/2015	10/9/2013	11/22/2011
Heather	Sheehan	Cincinnati Childrens Hospital Medical Center	Hamilton	4/19/2013	4/18/2015	4/19/2013	4/19/2013
Julie	Sheets	Greenhills Volunteer Fire Department	Hamilton	9/13/2013	9/12/2015	9/13/2013	9/13/2013
Jill	Silvers	Lighthouse Youth Services	Hamilton	4/15/2013	4/14/2015	4/2/2013	4/15/2011
James	Skirvin	Springdale Fire Department	Hamilton	5/2/2014	5/1/2016	4/4/2014	4/19/2006
Nick	South	Union Township Fire Department	Hamilton	11/30/2013	11/29/2015	11/12/2013	11/30/2011
Gary	Taylor	Springdale FD	Hamilton	5/26/2013	5/25/2015	4/3/2013	5/26/2011
Christopher	Theders	City of Blue Ash Fire Department	Hamilton	9/23/2013	9/22/2015	6/17/2013	7/13/2009
Todd	Travis	Anderson Township Fire/Rescue Department	Hamilton	4/24/2013	4/23/2015	2/12/2013	3/18/2009
Jeff	Vaughn	Sharonville Fire Dept.	Hamilton	7/18/2013	7/17/2015	4/9/2013	6/8/2007
Jeffrey	Walters	Union Township Fire Department	Hamilton	11/30/2013	11/29/2015	11/19/2013	11/30/2011
Heath	Waxman	Springdale Fire Dept.	Hamilton	4/2/2013	4/1/2015	3/25/2013	
Cle	Weitzel	Cle Weitzel	Hamilton	3/30/2014	3/29/2016	2/12/2014	3/30/2012
Anthony	Whitman	Sharonville Fire Dept.	Hamilton	5/9/2013	5/8/2015	4/2/2013	7/9/2007
Scott	Williams	Springdale Fire Dept.	Hamilton	4/2/2013	4/1/2015	3/21/2013	
Matt	Young	Deerfield Township Fire Rescue	Hamilton	5/15/2013	5/14/2015	5/11/2013	4/13/2009
Curtis	Yuskewich	Anderson Township FIre/Rescue Department	Hamilton	11/20/2013	11/19/2015	9/1/2013	10/5/2009
Becky	Bern	Findlay City Health Department	Hancock	6/29/2013	6/28/2015	5/23/2013	6/29/2011
Brian	Dill	City of Findlay Police Department	Hancock	8/8/2013	8/7/2015	8/8/2013	8/8/2013
Тауа	Hyde	Findlay City Health Department	Hancock	10/23/2012	10/22/2014	10/2/2012	10/15/2008
Melissa	Jack	Findlay City Health Department	Hancock	8/8/2013	8/7/2015	8/8/2013	8/8/2013
Jason	Jerisha	Thinking only Hoalth Dopartmont	Hancock	12/6/2013	12/5/2015	11/13/2013	12/2/2009
Dawn	Laberdee	Findlay City Health Department	Hancock	6/29/2013	6/28/2015	11/3/2013	6/29/2011
Frances	Meeks	Hancock County Health Department	Hancock	5/2/2013	5/1/2015	3/22/2013	0/20/2011
Emily	Messmer	Hancock County Family First Council/Help Me Grow	Hancock	8/8/2013	8/7/2015	8/8/2013	8/8/2013
Jennifer	Rathburn	Findlay City Health Department	Hancock	7/1/2013	6/30/2015	7/22/2013	6/17/2009
Cassandra	Van Horn	Findlay City Health Department	Hancock	10/9/2012	10/8/2014	10/10/2012	10/9/2012
Mindy	Friemoth	Kenton-Hardin Health Department	Hardin	4/5/2014	4/4/2016	3/31/2014	3/17/2010
Michael	McKee	Hardin County Sheriff's Office	Hardin	4/5/2014	4/4/2016	4/3/2014	3/2/2010
Annamae	Conter	East ohio regional hospital	Harrison	12/17/2012	12/16/2014	1/30/2013	12/17/2012
Courtney	Erdos	Help Me Grow	Harrison	6/13/2013	6/12/2015	6/13/2013	6/13/2013
Candise	Ankney	Fulton County Health Center	Henry	9/3/2014	9/2/2016	5/20/2014	8/17/2008
Christine	Davidson	Henry County Health Department	Henry	8/22/2012	8/21/2014	8/22/2012	8/22/2012
Jennifer	Wagner	Henry County Health Department	Henry	10/25/2013	10/24/2015	9/10/2013	10/25/2011
Ada	Amburgey	Highland County Community Action Org. Inc	Highland	12/4/2013	12/3/2015	11/13/2013	12/2/2009
Tammy	Thoroman	Highland County Community Action Org., Inc.	Highland	11/7/2012	11/6/2014	10/3/2012	8/11/2008
Nancy	Holbrook	Nancy Holbrook	Hocking	9/27/2013	9/26/2015	10/9/2013	9/27/2013
Kathleen	Hutchison	Mount Carmel	Hocking	2/28/2013	2/27/2015	5/20/2013	2/28/2013
Emily	Norris	Hocking County Health Department	Hocking	7/28/2013	7/27/2015	4/19/2013	5/31/2007
Kathryn	Williard	Self	Holmes	9/14/2012	9/13/2014	8/22/2013	8/7/2006
Amy	Berry	Community Health Partners	Huron	10/22/2013	10/21/2015	10/2/2013	8/30/2005
Christina	Cherry	Huron County General Health District	Huron	5/19/2014	5/18/2016	5/13/2014	4/25/2008
Katherine	Gerhardinger	Huron County Public Health	Huron	5/5/2014	5/4/2016	5/5/2014	5/5/2014

First Name	Last Name	Company Name	County	Cert Start Date	Cert End Date	Last Updated	Status Updated
Carrie	Himmelman	Huron County General Health District	Huron	10/9/2012	10/8/2014	10/10/2012	10/9/2012
Timothy	Jackson	Tim Jackson	Jackson	6/24/2013	6/23/2015	6/24/2013	6/24/2013
Gwen	Mercer	Jackson County EMS	Jackson	4/2/2013	4/1/2015	3/25/2013	
Toni	Wells	Hometown Pediatric Care	Jackson	11/19/2013	11/18/2015	10/25/2013	11/19/2011
Debbie	Willis		Jackson	4/2/2013	4/1/2015	3/25/2013	
Deborah	Chambers	Deborah Chambers	Jefferson	9/24/2012	9/23/2014	3/13/2014	9/24/2012
Jane Anne	Horton	East Ohio Regional Hospital	Jefferson	12/17/2012	12/16/2014	12/17/2012	12/17/2012
Jeremiah	Lucas	TEMS-JAD	Jefferson	9/10/2013	9/9/2015	8/28/2013	8/21/2009
Beth	Manuel	500 Market St. Room 704, Steubenville, Ohio 43952	Jefferson	5/31/2013	5/30/2015	5/29/2013	5/29/2013
Annette	Stewart	Jefferson County Health Dept.	Jefferson	10/2/2013	10/1/2015	7/25/2013	9/16/2005
Tara	Tiger	East Ohio Regional Hospital	Jefferson	12/17/2012	12/16/2014	12/20/2012	12/17/2012
Timothy	Zook	Ohio State Patrol	Jefferson	8/24/2012	8/23/2014	8/23/2012	8/24/2010
JoAnn	Kerr	Knox County Health Department	Knox	5/2/2012	5/1/2015	5/2/2012	5/2/2013
Jared	McCann	Mount Vernon Fire Department	Knox	4/23/2013	4/22/2015	4/23/2013	4/23/2013
David	Miller	Mount Vernon fire Department	Knox	4/23/2013	4/22/2015	4/23/2013	4/23/2013
JIM	MOREY	MOUNT VERNON FIRE DEPT	Knox	5/2/2013	5/1/2015	5/2/2013	5/2/2013
Eric	Rutter	Mount Vernon Fire Department	Knox	5/2/2013		5/2/2013	5/2/2013
					5/1/2015		
Leo	Swank	Mount Vernon Fire Department	Knox	5/2/2013	5/1/2015	5/3/2013	5/2/2013
Jason	Whisner	Mount Vernon Fire Department	Knox	5/2/2013	5/1/2015	5/2/2013	5/2/2013
Mike	Whitaker	Knox County Health Department	Knox	9/27/2013	9/26/2015	10/10/2013	9/27/2013
Michael	Biddell	Concord Township Fire Dept	Lake	3/21/2013	3/20/2015	3/21/2013	3/21/2013
Brandy	Hanusosky	Lake Metroparks Ranger Department	Lake	11/19/2013	11/18/2015	10/10/2013	9/28/2005
Michael	lacobucci	Beachwood Fire Department	Lake	11/2/2013	11/1/2015	9/8/2013	10/7/2005
Lisa	Izzo	Fairview hospital	Lake	6/3/2013	6/2/2015	6/3/2013	6/3/2013
Kristijan	Korun	Eastlake Police Department	Lake	9/27/2012	9/26/2014	9/27/2012	9/27/2012
STACY	LYLES	Late Occurrence Occurrent the althe District	Lake	11/5/2012	11/4/2014	10/26/2012	10/11/2006
Christine	Margalis	Lake County General Health District	Lake	10/12/2012	10/11/2014	10/21/2013	10/12/2010
Kathy	Milo	Lake County Health District	Lake	12/2/2013	12/1/2015	10/2/2013	11/7/2005
Dawn	Nickerson	Lake County General Health District	Lake	10/12/2012	10/11/2014	8/22/2012	10/12/2010
Mike	Primiano	Mayfield Hts. Fire Dept.	Lake	5/3/2014	5/2/2016	4/29/2014	4/15/2010
Marilyn	Satterfield	Mentor Police Dept.	Lake	4/2/2013	4/1/2015	2/13/2013	12/14/2006
GENA	BAYLES	LICKING MEMORIAL HEALTH SYSTEMS	Licking	10/6/2012	10/5/2014	10/6/2012	10/6/2012
Chad	Chenault		Licking	4/23/2013	4/22/2015	4/23/2013	4/23/2013
Alex	Crabbin	Mount carmel st anns	Licking	10/27/2013	10/26/2015	10/27/2013	10/27/2013
TABETHA	CRAMER	Licking Memorial Hospital	Licking	6/14/2012	6/13/2014	3/24/2014	6/14/2012
Katrin	Earley	West Licking Joint Fire District	Licking	10/11/2013	10/10/2015	10/7/2013	10/7/2011
Bridgette	Jackson	Licking County Health Department	Licking	12/31/2012	12/30/2014	4/8/2014	1/7/2009
Amanda	Long	Mt Carmel Health	Licking	10/27/2013	10/26/2015	10/27/2013	10/27/2013
Lynn	Messenger	Mt. Carmel East Hospital	Licking	2/28/2013	2/27/2015	7/9/2013	2/28/2013
NICOLE	MILLER	LICKING MEMORIAL HOSPITAL	Licking	4/16/2014	4/15/2016	4/5/2014	2/21/2008
Robert	Moore		Licking	4/23/2013	4/22/2015	4/22/2013	4/8/2009
Todd	Moore	Plain Township Fire Department -	Licking	5/2/2013	5/1/2015	4/29/2013	40/07/22/2
HEATHER	NETHERS		Licking	10/27/2013	10/26/2015	10/27/2013	10/27/2013
Nancy	OBrien	MT carmel Health	Licking	10/27/2013	10/26/2015	10/27/2013	10/27/2013
CAMI	PACKHAM		Licking	4/27/2014	4/26/2016	4/24/2014	4/19/2012
Darci	Parsons	Utica EMS	Licking	4/23/2013	4/22/2015	4/22/2013	4/8/2009
Michael	Rector	Michael Rector	Licking	9/15/2012	9/14/2014	4/11/2014	9/15/2012
Ashley	See	Licking County Health Department	Licking	7/2/2013	7/1/2015	7/31/2013	5/8/2007
Erica	Swanger	Licking County Health Department	Licking	2/1/2013	1/31/2015	2/1/2013	2/1/2013
Kate	White	Home	Licking	5/6/2014	5/5/2016	4/25/2014	3/11/2008
Lauren	Williamson		Licking	4/23/2013	4/22/2015	4/22/2013 15	4/8/2009

First Name	Last Name	Company Name	County	Cert Start Date	Cert End Date	Last Updated	Status Updated
ANDREA	YOUNG	LICKING MEMORIAL HOSPITAL	Licking	5/19/2014	5/18/2016	5/17/2014	5/19/2012
Christina	Bramlage	Logan County WIC Office	Logan	11/6/2013	11/5/2015	4/16/2014	10/9/2007
Joe	Freyhof	Russells Point Police Department	Logan	4/20/2014	4/19/2016	4/18/2014	3/16/2010
Joel	Kranenburg	Russells Point Police Department	Logan	4/20/2014	4/19/2016	4/18/2014	3/16/2010
Allison	Louden	NHTSA/VRTC	Logan	6/2/2013	6/1/2015	4/18/2014	
Lisa	Sullivan	Retired	Logan	6/2/2013	6/1/2015	4/18/2014	
Julie	Wilcox	N/a	Logan	5/2/2013	5/1/2015	4/23/2013	
Anna	Akers	EMH Healthcare	Lorain	8/8/2013	8/7/2015	8/8/2013	8/8/2013
Nicole	Beal	Elyria Memorial Hospital	Lorain	5/19/2014	5/18/2016	3/14/2014	4/28/2008
Katie	Bevan	Lorain County General Health District	Lorain	5/16/2014	5/15/2016	4/30/2014	4/16/2010
Angie	Collier	Lorain County General Health District	Lorain	5/5/2014	5/4/2016	5/5/2014	5/5/2014
David	Conlon	Avon Fire Department	Lorain	11/1/2012	10/31/2014	11/8/2012	11/8/2012
Eric	Dudziak	Avon Fire Dept.	Lorain	10/2/2013	10/1/2015	4/16/2014	8/26/2005
Pamela	Henry	EMH Healthcare	Lorain	8/8/2013	8/7/2015	8/8/2013	8/8/2013
Sue	Hiesser	Oberlin Fire Department	Lorain	5/2/2013	5/1/2015	3/26/2013	
Marilyn	Hill	Lorain County General Health District	Lorain	4/2/2013	4/1/2015	7/1/2013	
Allison	Holewa	Cleveland Clinic	Lorain	5/14/2013	5/13/2015	9/18/2013	3/18/2009
Zuleidy	Lopez	Mercy Regional Medical Center	Lorain	5/7/2014	5/6/2016	4/17/2014	5/7/2012
Diana	Mobley	Lorain County General Health Dept	Lorain	4/2/2013	4/1/2015	3/27/2013	12/26/2006
Derick	Oswald	Wellington Fire District	Lorain	5/19/2014	5/18/2016	5/14/2014	4/25/2008
Leticia	Palos	Lorain County Children Services	Lorain	9/27/2012	9/26/2014	9/27/2012	9/27/2012
Joseph	Patalon	Lorain County Metro Park	Lorain	12/30/2012	12/29/2014	12/18/2012	10/2/2006
Cristina	Ramirez	Mercy	Lorain	6/3/2012	6/2/2014	6/3/2012	6/3/2013
	Resar			10/23/2012	10/22/2013	10/19/2012	9/15/2006
Robert		Elyria Fire Department	Lorain				
Jahaira	Russell	Lorain County Children Services	Lorain	9/27/2012	9/26/2014	9/27/2012	9/27/2012
Jill	Sands	Mercy Regional Medical Center	Lorain	6/3/2013	6/2/2015	6/3/2013	6/3/2013
Jenna	Saylor	Jenna Saylor	Lorain	5/5/2014	5/4/2016	5/16/2014	5/5/2014
Brad	Baker	Whitehouse Police Department	Lucas	8/22/2012	8/21/2014	8/22/2012	8/22/2012
Amanda	Brodbeck	Toledo Children's Hospital	Lucas	2/4/2013	2/3/2015	2/4/2013	2/4/2013
Kimberly	Bunce	Village of Ottawa Hills	Lucas	6/29/2013	6/28/2015	5/14/2013	6/29/2011
Shelly	Condon	The Toledo Safe Kids Coalition	Lucas	5/2/2013	5/1/2015	4/23/2013	5/2/2011
James	Ferguson	Toledo Fire & Rescue	Lucas	4/5/2014	4/4/2016	4/4/2014	3/18/2010
Angie	Gioiella		Lucas	5/27/2014	5/26/2016	5/27/2014	5/27/2014
Melissa	Hallenbeck Haynes-	Toledo Children's Hospital	Lucas	8/22/2012	8/21/2014	2/4/2014	8/22/2012
Gwen	Burel	Toledo Fire & Rescue Department	Lucas	8/22/2012	8/21/2014	8/22/2012	8/22/2012
Danielle	Hayward	Sylvania Police	Lucas	5/27/2014	5/26/2016	5/27/2014	5/27/2014
Brandi	Kayne	Toledo Children's Hospital	Lucas	8/22/2012	8/21/2014	8/22/2012	8/22/2012
Dennis	Kookoothe	Toledo Children's Hospital	Lucas	6/29/2013	6/28/2015	6/24/2013	6/29/2011
Danilynn	Miller	City of Sylvania Police Dept.	Lucas	6/2/2013	6/1/2015	5/15/2013	
Wendy	Newsome	Maumee Police Division	Lucas	5/17/2014	5/16/2016	4/25/2014	3/30/2006
IZ - II	Nerria	Whitehouse Fire Department / ProMedica	1	40/40/0040	40/40/0044	0/04/0044	40/40/0040
Kelly	Norris	Health Sys	Lucas	10/13/2012	10/12/2014	3/31/2014	10/13/2010
Stacey	Pack	Sylvania Police Division	Lucas	7/16/2012	7/15/2014	3/7/2014	4/10/2006
Jena	Rambo	Mercy St. Vincent Medical Center	Lucas	5/2/2013	5/1/2015	4/23/2013	
Manda	Rice		Lucas	5/2/2013	5/1/2015	4/22/2013	4/22/2013
C.A.	Sargent	Village of Ottawa Hills	Lucas	6/29/2013	6/28/2015	5/14/2013	6/29/2011
Sara	Shaw	Oregon Police Division	Lucas	7/1/2012	6/30/2014	6/20/2012	6/18/2010
Ron	Shellhammer	Whitehouse Police Department	Lucas	8/22/2012	8/21/2014	8/22/2012	8/22/2012
Mark	Smith	Lullaby Lane	Lucas	5/27/2014	5/26/2016	5/27/2014	5/27/2014
Ryan	Spangler	Oregon Police Division	Lucas	7/5/2013	7/4/2015	5/15/2013	6/24/2007
Julie	Steedman	Promedica Health System	Lucas	8/25/2012	8/24/2014	8/23/2012	7/14/2006

First Name	Last Name	Company Name	County	Cert Start Date	Cert End Date	Last Updated	Status Updated
Brooke	Tibbits	Lullaby Lane	Lucas	5/27/2014	5/26/2016	5/27/2014	5/27/2014
Jillian	Urbanski	Maumee Police Division	Lucas	5/20/2014	5/19/2016	4/30/2014	5/7/2008
Lindsay	Wiemken	Toledo Children's Hospital	Lucas	6/4/2012	6/3/2014	4/26/2012	5/5/2010
Leslie	Wood	Toledo Children's Hospital	Lucas	6/29/2013	6/28/2015	6/14/2013	6/29/2011
Michael	Worden	Oregon Police Division	Lucas	5/27/2014	5/26/2016	5/27/2014	5/27/2014
Rita	Yunker	Whitehouse Fire Department	Lucas	10/13/2012	10/12/2014	9/24/2012	10/13/2010
Zachary	Antle	Madison County EMD	Madison	5/10/2014	5/9/2016	5/10/2014	5/10/2014
Alexis	Evans	Madison County Health Department	Madison	10/5/2012	10/4/2014	9/19/2012	8/7/2006
Andrew	Jones	Jerome Township Fire/EMS	Madison	9/15/2012	9/14/2014	9/15/2012	9/15/2012
James	Penix	London Fire Department	Madison	4/18/2013	4/17/2015	4/18/2013	4/18/2013
Tiffany	Roberts	London Fire Department	Madison	4/18/2013	4/17/2015	4/22/2013	4/18/2013
Brian	Booksing	Youngstown Police Department	Mahoning	12/19/2013	12/18/2015	12/19/2013	12/19/2013
Doretha	Green	Doretha Green	Mahoning	4/29/2013	4/28/2015	4/29/2013	4/29/2013
Andrew	Hollis	Cardinal Joint Fire District	Mahoning	4/29/2013	4/28/2015	4/29/2013	4/29/2013
Danielle	Johns	Akron Children's Hospital	Mahoning	12/19/2013	12/18/2015	12/19/2013	12/19/2013
Stacy	Karis	Lowellville Police Department	Mahoning	4/29/2013	4/28/2015	4/29/2013	4/29/2013
Stacey	Merlo	Akron Children's Hospital	Mahoning	12/19/2013	12/18/2015	12/19/2013	12/19/2013
Matthew	Rarick	Cardinal Joint Fire District	Mahoning	4/29/2013	4/28/2015	4/29/2013	4/29/2013
Sara	Rolland	Western Reserve Joint Fire District	Mahoning	4/29/2013	4/28/2015	4/29/2013	4/29/2013
Helen	Spencer	Akron Children's Community Outreach, Education and	Mahoning	7/2/2013	7/1/2015	5/31/2013	7/2/2011
Jeffrey	Toth	Austintown Township Police District	Mahoning	10/2/2013	10/1/2015	1/8/2014	9/12/2005
James	Yocum	Boardman Fire dept	Mahoning	4/29/2013	4/28/2015	4/29/2013	4/29/2013
Kristin	Yocum	Beaver Township Fire Department	Mahoning	4/29/2013	4/28/2015	4/29/2013	4/29/2013
Angie	Johnson	Marion County Children Services	Marion	3/23/2013	3/22/2015	3/23/2013	3/23/2013
Stephanie	Langley		Marion	4/2/2013	4/1/2015	4/3/2013	4/3/2014
Marci	Muciek	Marion County Board of Developmental Disabilities	Marion	6/13/2013	6/12/2015	6/13/2013	6/13/2013
Terrie	Robinson	Marion County Children Services	Marion	3/23/2013	3/22/2015	3/23/2013	3/23/2013
Alicia	Turner	AAA Ohio Auto Club	Marion	3/22/2014	3/21/2016	5/23/2014	3/22/2014
Stephanie	Wheeler	Marion County Board of DD	Marion	8/30/2013	8/29/2015	9/9/2013	8/30/2013
Angie	Farmer	Mercury Distributing	Medina	6/13/2013	6/12/2015	6/13/2013	6/13/2013
Amy	Funfgeld	Medina County Health Department	Medina	5/9/2013	5/8/2015	4/11/2013	5/9/2011
Regina	Kantorik	Wadsworth Fire/EMS Department	Medina	5/9/2013	5/8/2015	3/11/2014	5/9/2011
George	Keleman	City of Brunswick	Medina	10/15/2013	10/14/2015	8/1/2013	8/16/2007
Timothy	McCurry	Wadsworth Fire Dept.	Medina	7/2/2013	7/1/2015	6/10/2013	7/19/2011
Jamie	McNeeley	Medina County Health Department	Medina	8/29/2012	8/28/2014	10/30/2012	6/27/2008
Jessica	Miles	Medina County Health Department	Medina	8/29/2012	8/28/2014	4/22/2014	6/27/2008
Brian	Mummert	Brunswick Division of Police	Medina	11/29/2012	11/28/2014	12/6/2012	12/6/2012
Pamela	Paalman	Lyndhurst Fire Dept	Medina	11/9/2012	11/8/2014	7/28/2012	9/11/2006
_		Medina County Health Department (Peggy					
Peggy	Pavlak	Pavlak)	Medina	9/3/2013	9/2/2015	8/19/2013	8/7/2009
Lynda	Reeves	Brunswick Division of Police	Medina	8/29/2012	8/28/2014	4/14/2014	8/13/2008
Kevin	Scullin	City of Brunswick	Medina	10/12/2013	10/11/2015	8/1/2013	8/16/2007
Pam	Shank	Medina County Health Department	Medina	7/16/2012	7/15/2014	5/4/2012	4/25/2006
Patrick	Shank	Volunteer	Medina	9/3/2013	9/2/2015	8/16/2013	7/23/2009
Kim	Summers	Medina County Health Department	Medina	8/29/2012	8/28/2014	7/5/2012	6/27/2008
Scott	Vallant	Wadsworth Fire/EMS Department	Medina	5/9/2013	5/8/2015	4/24/2013	5/9/2011
Ken	Valvoda	North Royalton Fire Department	Medina	6/2/2013	6/1/2015	3/20/2013	
Nadine	Vancamp	Child Source	Medina	5/27/2013	5/26/2015	4/8/2013	5/27/2011
Dolores	Votruba	Mercury Distributing	Medina	5/27/2013	5/26/2015	4/1/2013	5/27/2011
Connie	Clark		Mercer	9/17/2013	9/16/2015	6/11/2013	9/15/2009
Sandy	Dorsten	Help Me Grow/Mercer County	Mercer	6/2/2013	6/1/2015	4/16/2014	

First Name	Last Name	Company Name	County	Cert Start Date	Cert End Date	Last Updated	Status Updated
Cindy	James	Mercer County Community Hospital	Mercer	6/13/2013	6/12/2015	6/11/2013	6/11/2013
Gail	Jutte	Mercer county Community Hospital	Mercer	6/13/2013	6/12/2015	6/11/2013	6/11/2013
Doris	Muhlenkamp	Mercer County Community Hospital	Mercer	6/13/2013	6/12/2015	6/11/2013	6/11/2013
Julia	Shaffer	Mercer County Health Department	Mercer	5/16/2013	5/15/2015	5/3/2013	4/30/2009
Kristina	Timmerman	Mercer Co-Celina City Health Department	Mercer	5/10/2014	5/9/2016	3/20/2014	4/21/2010
Bruce	Clingan	Troy Police Department Auxillary	Miami	4/5/2014	4/4/2016	3/25/2014	2/13/2010
Shawn	McMaken		Miami	7/2/2013	7/1/2015	7/31/2013	3/1/2007
Joel	Misirian	Troy Police Department	Miami	5/2/2014	5/1/2016	3/31/2014	4/1/2006
Aaron	Simmons		Miami	7/2/2013	7/1/2015	6/18/2013	2/28/2007
Tricia	Studebaker	AAA	Miami	4/18/2013	4/17/2015	4/18/2013	4/18/2013
Staci	Isaly	Monroe County Board of Developmental Disabilities	Monroe	9/27/2013	9/26/2015	9/27/2013	9/27/2013
Barbara	Parr	G.M.N. Head Start	Monroe	4/26/2014	4/25/2016	4/23/2014	4/26/2012
Tom	Andolina	Evenflo Company Inc	Montgomery	7/29/2013	7/28/2015	6/27/2013	7/29/2011
David	Arway	Evenflo Company, Inc.	Montgomery	5/16/2014	5/15/2016	5/16/2014	5/16/2014
John	Bacon	Evenflo Company	Montgomery	9/13/2013	9/12/2015	4/24/2014	9/13/2013
Tammy	Baker	AAA Miami Valley	Montgomery	4/2/2013	4/1/2015	1/24/2013	
Alan	Ball	Evenflo	Montgomery	5/16/2014	5/15/2016	5/16/2014	5/16/2014
Heather	Bates	AAA Travel	Montgomery	4/18/2013	4/17/2015	5/16/2014	4/18/2013
Anthony	Beran	Centerville Police Department	Montgomery	4/2/2013	4/1/2015	3/12/2013	
Brian	Blinn	Englewood Fire Department	Montgomery	5/16/2014	5/15/2016	5/16/2014	5/16/2014
Kyle	Bohinc	Evenflo Company Inc	Montgomery	9/13/2013	9/12/2015	9/13/2013	9/13/2013
Rosalyn	Bower	Dayton Children's Medical Center	Montgomery	4/18/2013	4/17/2015	4/18/2013	4/18/2013
Keith	Buck	Evenflo	Montgomery	9/28/2012	9/27/2014	8/16/2012	8/11/2006
Peter	Burcham	Kettering Fire Department	Montgomery	4/24/2013	4/23/2015	4/9/2013	3/27/2009
Brian	Burke	Montgomery County Sheriff's Office	Montgomery	4/19/2013	4/18/2015	4/19/2013	4/19/2013
Cynthia	Burke	Dayton childrens hospital	Montgomery	10/3/2012	10/2/2014	5/27/2014	9/4/2008
Dana	Clark	Evenflo Comapny Inc	Montgomery	9/14/2012	9/13/2014	9/14/2012	9/14/2012
Josie	Colwell	AAA Miami Valley	Montgomery	4/5/2014	4/4/2016	4/4/2014	2/11/2010
Eric	Cook	City of Englewood	Montgomery	7/11/2013	7/10/2015	10/19/2013	7/11/2011
David	Cooper	Moraine Fire Dept	Montgomery	1/2/2014	1/1/2016	11/4/2013	12/15/2005
Eric	Dahle	Evenflo	Montgomery	9/28/2012	9/27/2014	9/17/2012	8/11/2006
Michael	Danber	Moraine Fire Department	Montgomery	1/2/2014	1/1/2016	12/4/2013	11/15/2005
Andrew	Davis	Evenflo	Montgomery	5/23/2013	5/22/2015	5/23/2013	5/23/2013
TABITHA	DELLINGER	AAA ALLIED GROUP NORTH DAYTON	Montgomery	6/29/2012	6/28/2014	6/29/2012	6/29/2012
Steve	Dubois	Beavercreek Twp. Fire Dept.	Montgomery	4/20/2014	4/19/2016	4/17/2014	4/9/2010
Charles	Gambill	Moraine Fire Dept.	Montgomery	12/5/2013	12/4/2015	12/30/2013	12/9/2013
Kristy	Gantt	Evenflo Company Inc	Montgomery	9/14/2012	9/13/2014	9/14/2012	9/14/2012
Teresa	Giehl	Children's Medical Center	Montgomery	10/22/2013	10/21/2015	10/17/2013	10/25/2011
Kimberly	Hannahan	City of Vandalia Division of Fire	Montgomery	4/5/2014	4/4/2016	3/31/2014	8/11/2009
Dustin	Harrison	Beavercreek Twp. Fire Dept.	Montgomery	4/20/2014	4/19/2016	4/15/2014	4/9/2010
Megan	Henry	Englewood Fire Department	Montgomery	5/16/2014	5/15/2016	5/16/2014	5/16/2014
Scott	Henry	Home	Montgomery	5/9/2013	5/8/2015	5/7/2013	3/17/2009
Alyssa	Hogue	Evenflo	Montgomery	5/16/2014	5/15/2016	5/16/2014	5/16/2014
Kris	Holbrook	Kettering fire dept	Montgomery	12/2/2013	12/1/2015	12/28/2013	11/7/2005
Nicholas	Hosford	Kettering Fire Dept.	Montgomery	12/2/2013	12/1/2015	11/15/2013	11/8/2005
Runella	Huffman	The Children's Medical Center	Montgomery	5/18/2013	5/17/2015	5/1/2013	
Carolyn	lozzi	Retired	Montgomery	4/2/2013	4/1/2015	3/22/2013	
Lyle	James	Evenflo Comapny Inc.	Montgomery	8/6/2012	8/5/2014	4/26/2012	8/6/2010
Dulce	Johannes	Evenilo Company Inc.	Montgomery	8/6/2012	8/5/2014	8/4/2012	8/6/2010
Bonny	Johnson		Montgomery	5/2/2012	5/1/2015	1/8/2012	5, 5, 2010
	20		managemeny	3, 2, 2010	3, 1, 2010	., 5, 2010	

First Name	Last Name	Company Name	County	Cert Start Date	Cert End Date	Last Updated	Status Updated
Renee	King	Evenflo Company Inc.	Montgomery	9/14/2012	9/13/2014	9/14/2012	9/14/2012
Ethan	Klussman	Kettering Fire Dept	Montgomery	2/6/2013	2/5/2015	2/1/2013	11/8/2006
William	Korb	Kettering Fire	Montgomery	10/19/2012	10/18/2014	10/11/2012	10/9/2012
Timothy	Lammert	Beavercreek Police Department	Montgomery	5/9/2013	5/8/2015	5/7/2013	4/17/2009
Fai	Leung	Evenflo Company, Inc.	Montgomery	4/18/2013	4/17/2015	4/18/2013	4/18/2013
Amanda	McKenzie	Evenflo Company Inc.	Montgomery	8/6/2012	8/5/2014	7/18/2012	8/6/2010
Jason	McRoberts	Evenflo Company	Montgomery	9/13/2013	9/12/2015	9/13/2013	9/13/2013
Kent	Newbright	Evenflo	Montgomery	11/8/2012	11/7/2014	10/24/2012	9/6/2006
Christian	Parra	Evenflo Company Inc	Montgomery	9/14/2012	9/13/2014	9/14/2012	9/14/2012
Brian	Pleiman	Evenflo Company Inc	Montgomery	6/9/2013	6/8/2015	6/27/2013	6/27/2013
Terry	Prass	Butler Twp. Fire Dept.	Montgomery	4/5/2014	4/4/2016	4/4/2014	3/25/2010
Jennifer	Rhinehart	Evenflo Company Inc.	Montgomery	9/14/2012	9/13/2014	9/14/2012	9/14/2012
Katie	Richardson	Evenflo Company Inc.	Montgomery	9/14/2012	9/13/2014	9/14/2012	9/14/2012
Chris	Ross	Evenflo Company Inc.	Montgomery	9/14/2012	9/13/2014	9/14/2012	9/14/2012
Lisa	Schwing	The Children's Medical Center	Montgomery	10/22/2013	10/21/2015	7/1/2013	9/16/2005
Kelli	Sharp	The Children's Medical Center of Dayton	Montgomery	4/5/2014	4/4/2016	4/14/2014	2/4/2010
John	Slaven	Washington Township Fire	Montgomery	4/18/2013	4/17/2015	4/18/2013	4/18/2013
Cortnee	Smith	Evenflo Company, Inc	Montgomery	9/14/2012	9/13/2014	9/14/2012	9/14/2012
Diane	Smith	AAA Miami Valley	Montgomery	4/2/2013	4/1/2015	1/24/2013	
Jeffrey	Smith	City of Union Police Department	Montgomery	4/19/2013	4/18/2015	4/19/2013	4/19/2013
Adam	Sollenberger	Englewood Fire Department	Montgomery	5/16/2014	5/15/2016	5/16/2014	5/16/2014
Bryan	Sowers	Englewood Fire Department	Montgomery	5/16/2014	5/15/2016	5/16/2014	5/16/2014
Greg	Stubleski	CITY OF VANDALIA DIVISION OF FIRE	Montgomery	4/18/2013	4/17/2015	4/19/2013	4/18/2013
Cory	Stump	AAA Allied Group	Montgomery	6/29/2012	6/28/2014	5/19/2014	6/29/2012
Brandon	Sucher	Huber Heights Police Division	Montgomery	4/18/2013	4/17/2015	4/18/2013	4/18/2013
Brenda	Talbott	Kettering Medical Center	Montgomery	7/2/2013	7/1/2015	5/8/2013	2/27/2007
Philip	Thornton	Evenflo Company Inc.	Montgomery	8/6/2012	8/5/2014	8/2/2012	8/6/2010
Anthony	Trimble	Evenilo Company Inc.	Montgomery	9/14/2012	9/13/2014	9/14/2012	9/14/2012
Brian	Whitt	Evenilo Company Inc	Montgomery	7/29/2013	7/28/2015	5/21/2012	7/29/2011
	Williamson			4/2/2013	4/1/2015	3/21/2013	12/11/2006
Dianna	Woellert	Fuentle Compony	Montgomery				
		Evenflo Company MORGAN CO.BOARD OF DD	Montgomery	9/2/2012	9/1/2014	9/5/2012	9/5/2012
ANGIE	KEFFER		Morgan	3/22/2014	3/21/2016	3/22/2014	3/22/2014
Kelly	Worstell	Morrow Co. Health Dept	Morrow	5/17/2014	5/16/2016	5/6/2014	3/3/2006
Rhoda	Collins		Muskingum	3/22/2014	3/21/2016	3/31/2014	3/22/2014
Laurie	Coplin	ZMCHD-Muskingum County WIC	Muskingum	3/10/2014	3/9/2016	1/8/2014	3/10/2012
Ginger	Miller	West Licking Joint Fire District	Muskingum	11/22/2013	11/21/2015	11/22/2013	11/22/2013
Lisa	Wayt	Muskingum County Children Services	Muskingum	7/21/2013	7/20/2015	6/6/2013	7/21/2011
Tabatha	Willett	ZMCHD Annex	Muskingum	3/10/2014	3/9/2016	1/10/2014	3/10/2012
David	Woodward	Violet Twp Fire Dept.	Muskingum	11/10/2013	11/9/2015	8/8/2013	11/3/2007
Christina	Wise	Noble County Health Dept.	Noble	5/2/2013	5/1/2015	3/8/2013	
Jessica	Kohart	Paulding Co Health Department	Paulding	4/18/2013	4/17/2015	5/2/2013	4/18/2013
Karie	Cook	Perry County Health Department	Perry	10/27/2012	10/26/2014	9/27/2012	10/27/2010
Sherry	Sims	Perry Co. Help Me Grow	Perry	10/27/2012	10/26/2014	2/11/2014	10/20/2008
Daniel	Cain	City of Circleville Fire Department	Pickaway	2/1/2013	1/31/2015	3/8/2013	2/1/2013
Daniel	Puckett	Circleville Fire Department	Pickaway	2/1/2013	1/31/2015	2/1/2013	2/1/2013
Lori	Reid	Pickaway County Early Head Start	Pickaway	11/19/2013	11/18/2015	10/14/2013	11/19/2011
David	Robertson	Circleville Fire Department	Pickaway	5/15/2013	5/14/2015	5/22/2013	5/15/2013
Laura	Schaeper	Mount Carmel, Diley Ridge Medical Center	Pickaway	5/10/2014	5/9/2016	5/10/2014	5/10/2014
Melissa	Woodgeard	Pickaway County Early Head Start	Pickaway	11/19/2013	11/18/2015	10/14/2013	11/19/2011
Russell	Diehl	Brimfield Police Department	Portage	8/29/2012	8/28/2014	8/21/2012	5/31/2008
Angie	Earle	Portage County Health Department	Portage	7/2/2013	7/1/2015	6/20/2013	7/2/2011

First Name	Last Name	Company Name	County	Cert Start Date	Cert End Date	Last Updated	Status Updated
Michael	Gillett	Little Tikes	Portage	3/21/2013	3/20/2015	3/21/2013	3/21/2013
Patricia	Harjung	Brimfield Police Department	Portage	8/29/2012	8/28/2014	8/20/2012	5/31/2008
Danielle	Koch	Koch	Portage	5/7/2014	5/6/2016	5/5/2014	5/7/2012
Stefen	Krieger	Aurora Fire Dept.	Portage	12/2/2013	12/1/2015	10/17/2013	9/28/2005
Becky	Lehman	Portage County Health Department	Portage	7/2/2013	7/1/2015	6/20/2013	7/2/2011
Daniel	Rafferty	Brimfield Police Department	Portage	8/29/2012	8/28/2014	8/20/2012	5/31/2008
John	Schmader	Aurora Fire Department	Portage	5/3/2014	5/2/2016	3/6/2014	1/29/2008
Leah	Barlage- McGuire	Preble County General Health District/HMG	Preble	7/22/2013	7/21/2015	9/25/2013	
Scott	Wilford	Preble County General Health District	Preble	5/2/2014	5/1/2016	4/2/2014	4/2/2008
Mary	Duling	Putnam Co. Health Dept.	Putnam	12/2/2013	12/1/2015	11/8/2013	8/16/2005
Kathy	Kaufman	Putnam County Health Department	Putnam	7/16/2012	7/15/2014	4/7/2014	6/7/2006
Joan	Kline	Putnam County Health Dept	Putnam	5/2/2013	5/1/2015	4/30/2013	
Dawn	Schmenk	Putnam County Health Department	Putnam	5/2/2013	5/1/2015	3/6/2013	
Justin	Brant	Madison Twp. Fire Department	Richland	5/2/2013	5/1/2015	5/2/2013	5/2/2013
Edeisha	Brooks	Mansfield ontario richland county health dept Mansfield-Ontario-Richland County Health	Richland	5/5/2014	5/4/2016	5/5/2014	5/5/2014
Selby	Dorgan	Dept.	Richland	6/24/2012	6/23/2014	6/13/2012	6/7/2006
Dana	Eichelberger	Mansfield-Ontario-Richland County Health Departmen	Richland	6/23/2013	6/22/2015	6/10/2013	
JOAN	EWING	N/A	Richland	5/5/2014	5/4/2016	5/5/2014	5/5/2014
Clara	Freer	Mansfield/Ontario Richland County Health Dept	Richland	9/26/2013	9/25/2015	9/12/2013	9/19/2007
Stacey	Nolen	Mansfield Ontario Richland County Health Dept	Richland	5/5/2014	5/4/2016	5/5/2014	5/5/2014
Reed	Richmond	Mansfield/Ontario/Richland County Health Dept.	Richland	6/24/2014	6/23/2016	4/15/2014	6/7/2006
Kasey	Frey	Ross County Health District	Ross	5/18/2013	5/17/2015	5/2/2013	
Kelley	Minney	Ross County Health District	Ross	5/18/2013	5/17/2015	5/9/2013	
Amie	Unger	Ross County Health District	Ross	10/22/2013	10/21/2015	10/7/2013	8/18/2005
Patricia	Lee	Easter Seals	Sandusky	10/22/2013	10/21/2015	10/18/2013	8/30/2005
Jennifer	Siler	AAA Ohio Auto Club	Sandusky	3/22/2014	3/21/2016	3/22/2014	3/22/2014
Michael	Harkless	Jackson county ems	Scioto	6/24/2013	6/23/2015	6/24/2013	6/24/2013
Ashley	Harmon	CAO Scioto County EHS	Scioto	5/14/2014	5/13/2016	5/7/2014	5/14/2012
Justin	Kiser	Fostoria Police Department	Seneca	10/9/2012	10/8/2014	6/14/2013	10/9/2012
Krista	Bertke	Krista Bertke	Shelby	4/18/2013	4/17/2015	5/5/2014	4/18/2013
Laura	Booth	Sidney-Shelby County Health Department	Shelby	5/5/2014	5/4/2016	3/4/2014	5/10/2012
Amber	Couchot	Sidney-Shelby County Health Department	Shelby	6/29/2012	6/28/2014	4/25/2013	6/29/2012
Michele	Detrick	Sidney Shelby County Health Department	Shelby	6/29/2012	6/28/2014	4/25/2013	6/29/2012
Julianne	Geise	Sidney shelby county health dept	Shelby	6/29/2012	6/28/2014	4/25/2013	6/29/2012
Amber	Jutte	Wilson Memorial Hospital	Shelby	4/18/2013	4/17/2015	4/18/2013	4/18/2013
Robin	Mentges	Sidney-Shelby County Health Department	Shelby	6/29/2012	6/28/2014	6/29/2012	6/29/2012
Sharon	Abahazi	Mrs. S. Abahazi	Stark	4/22/2013	4/21/2015	4/22/2013	4/22/2013
John	Angelo	Jackson TWP Police	Stark	11/2/2013	11/1/2015	9/3/2013	10/4/2005
Steve	Ash	Plain Township Fire & Rescue	Stark	9/23/2013	9/22/2015	9/13/2013	9/23/2011
Sharon	Cartwright	Stark County Health Department	Stark	6/27/2012	6/26/2014	6/14/2012	5/13/2008
Gary	Coen	North Canton Fire Dept.	Stark	3/1/2014	2/28/2016	1/23/2014	1/12/2010
Kevin	Cooper	North Canton Fire Dept	Stark	8/24/2012	8/23/2014	8/19/2012	8/10/2006
Janet	Copeland	Canton City Health Department	Stark	3/13/2014	3/12/2016	3/11/2014	3/3/2010
Andrew	Cramer	North Canton Fire & EMS	Stark	9/23/2013	9/22/2015	8/26/2013	9/23/2011
Allen	DeGuzman	North Canton Fire Department	Stark	5/5/2014	5/4/2016	3/25/2014	1/19/2006
Paola	Dorto	AAA Ohio Auto Club	Stark	3/22/2014	3/21/2016	3/22/2014	3/22/2014
Karen	Elliott	Uniontown Fire Dept	Stark	9/23/2013	9/22/2015	9/19/2013	9/23/2011
Lorin	Geiser	Lorin Geiser	Stark	12/8/2012	12/7/2014	3/2/2014	12/8/2010
Jason	Hamblin	Uniontown Fire Department	Stark	6/27/2014	6/26/2016	3/18/2014	5/29/2008

First Name	Last Name	Company Name	County	Cert Start Date	Cert End Date	Last Updated	Status Updated
Caroline	Janssen	Home	Stark	4/22/2013	4/21/2015	9/30/2013	4/22/2013
Leanne	Johnson		Stark	7/2/2013	7/1/2015	3/9/2013	5/31/2007
David	Kerber	Early Childhood Resource Center	Stark	9/23/2013	9/22/2015	8/27/2013	9/23/2011
Kevin	Lanzer	Safe Kids of Stark County	Stark	5/5/2014	5/4/2016	4/21/2014	5/7/2012
Tammy	Lepley	Marlboro Police Dept	Stark	4/22/2013	4/21/2015	4/22/2013	4/22/2013
Brandon	Mackall	Plain Township Fire & Rescue	Stark	9/23/2013	9/22/2015	9/19/2013	9/23/2011
Chris	Massouh	North Canton Fire/EMS	Stark	9/23/2013	9/22/2015	9/20/2013	9/23/2011
Thomas	McCallin	Retired	Stark	9/2/2013	9/1/2015	6/17/2013	
Sheree	Nuske	Aultman Hospital	Stark	10/27/2013	10/26/2015	8/30/2013	3/22/2007
Rob	Ramey	Plain Township Fire & Rescue	Stark	9/23/2013	9/22/2015	8/8/2013	9/23/2011
Kenny	Ray	Uniontown Fire	Stark	4/20/2014	4/19/2016	4/14/2014	3/27/2010
Debbie	Sharkey	YMCA of Central Stark County	Stark	5/2/2013	5/1/2015	4/24/2013	
Rick	Shearer	Osnaburg Fire	Stark	4/22/2013	4/21/2015	4/22/2013	4/22/2013
Jonathan	Smith	Hartville Fire Dept	Stark	4/15/2014	4/14/2016	4/15/2014	4/15/2014
Aaron	Stoller	Jackson Township Fire Department	Stark	5/5/2014	5/4/2016	5/2/2014	1/24/2006
Denny	Tan	Greentown Fire Department	Stark	4/22/2013	4/21/2015	4/22/2013	4/22/2013
Jason	Walker	Uniontown Fire Dept	Stark	6/27/2012	6/26/2014	4/16/2014	6/4/2008
Tara	Walther	None	Stark	8/24/2012	8/23/2014	8/20/2012	7/21/2006
Dane	Whitsett	Osnaburg Township	Stark	4/22/2013	4/21/2015	4/22/2013	4/22/2013
Rebecca	Baker	Pregnancy Care of Summit County	Summit	6/14/2012	6/13/2014	6/14/2012	6/14/2012
Annie	Bauman	AAA Akron Auto Club	Summit	5/31/2013	5/30/2015	5/24/2013	
Karen	Cole	Community Health Center	Summit	12/19/2013	12/18/2015	12/19/2013	12/19/2013
Brian	Douds	Hudson Emergency Medical Service	Summit	12/19/2013	12/18/2015	12/19/2013	12/19/2013
Tim	Ellis	Sagamore Hills Police Department	Summit	5/9/2013	5/8/2015	5/8/2013	5/9/2011
Barbara	Gruber	Akron Automobile Club	Summit	4/22/2013	4/21/2015	4/22/2013	4/22/2013
Eric	Hendershott	Twinsburg Police Dept	Summit	5/7/2014	5/6/2016	3/27/2014	5/7/2012
Michael	Hitchings	New Franklin Police Dept	Summit	9/22/2013	9/21/2015	7/31/2013	0/1/2012
Billie	Laurenti	Springfield Township Police Department	Summit	4/22/2013	4/21/2015	4/22/2013	4/22/2013
Jennifer	Marks	Akron Children's Hospital	Summit	4/16/2014	4/15/2016	4/16/2014	4/16/2014
Mike	Merritt	Hudson Fire Department	Summit	12/19/2013	12/18/2015	12/19/2013	12/19/2013
Andrew	Miller	Northfield Center Fire Department	Summit	5/28/2014	5/27/2016	5/21/2014	5/3/2010
Kevin	Nelson	Hudson Fire Department	Summit	12/19/2013	12/18/2015	12/19/2013	12/19/2013
Glenn	Nicholl	Macedonia Police Dept.	Summit	5/1/2013	4/30/2015	4/13/2013	3/30/2009
	Pardi	Akron Childrens Hospital	Summit				7/2/2009
Lisa	Saviciunas	Hudson Emergency Medical Service	Summit	7/2/2013	7/1/2015	7/26/2013	12/19/2013
Ray	Schkurko	165 center road bedford,ohio 44146	Summit				4/24/2007
Nick		,		7/2/2013	7/1/2015	3/6/2014	
Alan	Ternosky	Twinsburg Police Department	Summit	7/10/2013	7/9/2015	7/10/2013	7/10/2013
Kevin	Thomas	AAA Akron Auto Club	Summit	3/21/2013	3/20/2015	3/21/2013	3/21/2013
Heather	Trnka	Akron Children's Hospital	Summit	4/15/2014	4/14/2016	4/15/2014	4/15/2014
Debbie	Walsh	Howland Fire Department	Summit	6/7/2012	6/6/2014	6/5/2012	5/29/2006
Gloria	Beck	Howland Fire Department	Trumbull	9/29/2012	9/28/2014	9/12/2012	9/23/2008
Jackie	Cowles	Akron Childrens Hospital	Trumbull	12/19/2013	12/18/2015	12/19/2013	12/19/2013
Jennifer Cetherine	Francis	Trumbull County Health Department	Trumbull	4/6/2013	4/5/2015	3/27/2013	4/6/2011
Catherine	Lavernuick	Trumbull County Health Department	Trumbull	4/9/2013	4/8/2015	5/11/2013	4/6/2011
		Michelle Lazor Drake WEATHERSFIELD TOWNSHIP POLICE	Trumbull	5/28/2014	5/27/2016	5/27/2014	6/1/2012
DANIEL	LOWERY	DEPARTMENT	Trumbull	4/29/2013	4/28/2015	4/29/2013	4/29/2013
Susan	Shutrump	Trumbull County Educational Service Center		12/2/2013	12/1/2015	11/18/2013	10/23/2005
Rita	Spahlinger	Trumbull County Health Department	Trumbull	7/2/2013	7/1/2015	6/3/2013	
Andrea	Taddei	Trumbull County Health Department	Trumbull	12/19/2013	12/18/2015	12/19/2013	12/19/2013
Carrie	Kennedy	HARCATUS Head Start	Tuscarawas	6/14/2012	6/13/2014	6/14/2012	6/14/2012
Valerie	Wallace	Tuscarawas County Health Department	Tuscarawas	7/2/2013	7/1/2015	6/18/2013	

First Name	Last Name	Company Name	County	Cert Start Date	Cert End Date	Last Updated	Status Updated
Dorothy	Yoder	Tuscarawas County Health Department	Tuscarawas	6/13/2013	6/12/2015	9/30/2013	6/13/2013
Elizabeth	Fries	Union County Health Department	Union	6/14/2013	6/13/2015	5/22/2013	6/1/2009
Shawnna	Jordan	Union County Health Dept	Union	6/2/2014	6/1/2016	5/23/2014	4/8/2010
Shawn	Sech	Union County Health Department	Union	8/13/2013	8/12/2015	5/24/2013	6/12/2009
Jennifer	Thrush	Union County Health Dept	Union	11/5/2012	11/4/2014	4/23/2013	10/18/2006
AIMEE	VERNON	QEK GLOBAL SOLUTIONS	Union	8/22/2012	8/21/2014	8/22/2012	8/22/2012
Kim	Zacharias	Union County Sheriff's Office	Union	7/23/2012	7/22/2014	5/15/2014	7/28/2006
Leslie	Bailey	Van Wert County Health Department	Van Wert	5/10/2014	5/9/2016	3/19/2014	4/20/2010
TONYA	BOWERSOC K	VAN WERT COUNTY HOSPITAL	Van Wert	6/24/2012	6/23/2014	6/19/2012	5/15/2006
Sherry	Miller	Scott EMS / Paulding County Health Dept./ WIC	Van Wert	4/18/2013	4/17/2015	4/18/2013	4/18/2013
Colleen	Wiley	Van Wert Co. Sheriff's Office	Van Wert	8/23/2012	8/22/2014	8/17/2012	7/25/2006
Nancy	Coppock	City of Franklin Division of Fire	Warren	12/2/2013	12/1/2015	8/27/2013	10/4/2005
Brent	Daniels	Hamilton Township Fire Dept.	Warren	9/28/2012	9/27/2014	9/28/2012	9/28/2012
Dennis	Dick	Union Twp Fire Department	Warren	11/5/2012	11/4/2014	11/1/2012	11/9/2010
Maria	Ernest	Warren County Combined Health District	Warren	5/2/2014	5/1/2016	4/14/2014	4/28/2008
William	Harrison	Salem / Morrow Fire Department	Warren	4/15/2013	4/14/2015	5/5/2014	4/15/2011
Aaron	Lewis	Sheffield Village Fire Department	Warren	10/27/2013	10/26/2015	10/27/2013	10/27/2013
Jon	Oehler	Lebanon Police Department	Warren	6/23/2014	6/22/2016	4/16/2014	6/21/2012
Rose	Stephens	AAA Allied Group	Warren	4/19/2013	4/18/2015	4/19/2013	4/19/2013
Jonathan	Zwerling	Salem Morrow Fire Department	Warren	4/19/2013	4/18/2015	4/20/2013	4/19/2013
Heather	Hess	Washington County Board of Developmental Disabilit	Washington	6/13/2013	6/12/2015	6/13/2013	6/13/2013
Andrea	Nichols	Help Me Grow	Washington	7/1/2013	6/30/2015	5/22/2013	5/9/2007
Jonquil	Tucker	Marietta City Health Dept.	Washington	6/2/2013	6/1/2015	5/28/2013	6/2/2011
Laurie	Aulger	Aultman-Orrville Hospital	Wayne	9/14/2012	9/13/2014	7/12/2012	7/20/2006
Tanya	Banfield	Community Action Wayne/Medina	Wayne	6/29/2012	6/28/2014	10/3/2012	6/29/2012
Vanessa	Cassidy	AAA Ohio Auto Club	Wayne	3/22/2014	3/21/2016	3/31/2014	3/22/2014
Beth	Ewing	Community Action Wayne/Medina	Wayne	6/29/2012	6/28/2014	6/29/2012	6/29/2012
Curtiss	Gillespie	Doylestown Police Dept.	Wayne	6/13/2013	6/12/2015	6/13/2013	6/13/2013
Jan	Higgins	Jan Higgins Help Me Grow	Wayne	10/22/2013	10/21/2015	10/1/2013	8/25/2005
Karen	Hauck	Williams County Health Dept.	Williams	12/2/2013	12/1/2015	8/2/2013	9/26/2005
Sue	McLain	Sue McLain	Williams	10/22/2013	10/21/2015	1/20/2014	10/26/2011
Candy	Scribner	Williams County Health Department	Williams	3/10/2014	3/9/2016	1/10/2014	3/10/2012
Terry	Gundy		Wood	5/2/2013	5/1/2015	4/24/2013	
Jill	Heine	Home	Wood	10/12/2012	10/11/2014	9/12/2013	7/20/2006
Dawn	Miller	Wood County Hospital	Wood	7/1/2012	6/30/2014	7/13/2012	7/13/2012
Pete	Scarborough	Perrysburg Fire Division	Wood	5/27/2014	5/26/2016	5/27/2014	5/27/2014
Jeff	Stefanelli	Perrysburg Fire Division	Wood	5/27/2014	5/26/2016	5/27/2014	5/27/2014

Attachment B

Ohio's Occupant Protection Program

Recruitment, Training and Retention of CPS Technicians in Ohio

With funding from the Ohio Traffic Safety Office at the Ohio Department of Public Safety who receives funding from the National Highway Traffic Safety Administration, the Ohio Department of Health (ODH) maintains a state coordinator and a statewide network of Occupant Protection Regional Coordinators (OPRCs). Ohio's network is comprised of seven regions. See map on page 166.

The statewide coordinator, housed at ODH, serves as a resource and provides technical support and assistance to Ohio's regional coordinators, the OPRCs. ODH collects child restraint fines deposited into the Child Highway Safety Fund and utilizes those funds to purchase child safety restraints for low income families. The goal of the Ohio Buckles Buckeyes (OBB) program is to increase the availability of child safety seats for families who could not otherwise afford them and to increase correct installation and proper use of child safety seats for all Ohio families.

The availability of child safety seats through the OBB program also adds to the positive recruitment and retention of child passenger safety (CPS) technicians in Ohio. Providing a steady stream of new seats to the community provides CPS technicians with opportunities to practice their installation and educational skills.

OPRCs are a crucial part of Ohio's regional network. Each of the OPRCs is required to be a CPS instructor or senior checker with access to a CPS instructor within their parent organization. The OPRCs have developed relationships on the local level to serve as a resource for their communities and ensure compliance with current national occupant protection standards.

The OPRCs work closely with an OBB site in every Ohio county to provide technical assistance, training and educational resources. They also assist the OBB sites in the implementation, coordination and evaluation of their distribution programs.

The OPRCs also coordinate CPS check-up events and establish fitting station sites at the local level. Car seat checks and fitting stations are specific locations sponsored by community organizations where parents and other caregivers can receive education and training from a certified CPS technician in how to properly install and use their child safety seat.

With technical support and assistance from the ODH coordinator, the OPRCs are responsible for maintaining and increasing the number of technicians in their region, thereby maintaining Ohio's pool of technicians. ODH conducts monthly calls with the OPRCs to coordinate the

activities of the OPRCs across the state. Throughout the year, the ODH coordinator and OPRCs identify potential gaps in Ohio's CPS network and recruit new technicians and partners as needed to ensure Ohio's network continues to run smoothly.

Summary of Trainings

The OPRCs offer multiple training opportunities to increase and maintain the pool of CPS technicians throughout Ohio. These trainings are important to ensure there are trained technicians in all communities to staff the check-up events, fitting stations and OBB sites. Ohio follows the national child passenger safety certification training program with the certifying body – Safe Kids Worldwide and curriculum provided by the National Highway Traffic Safety Administration. Multiple training opportunities are offered throughout the year. The ODH coordinator tracks trainings across regions to ensure adequate variation in opportunities and availability of instructors to complete trainings.

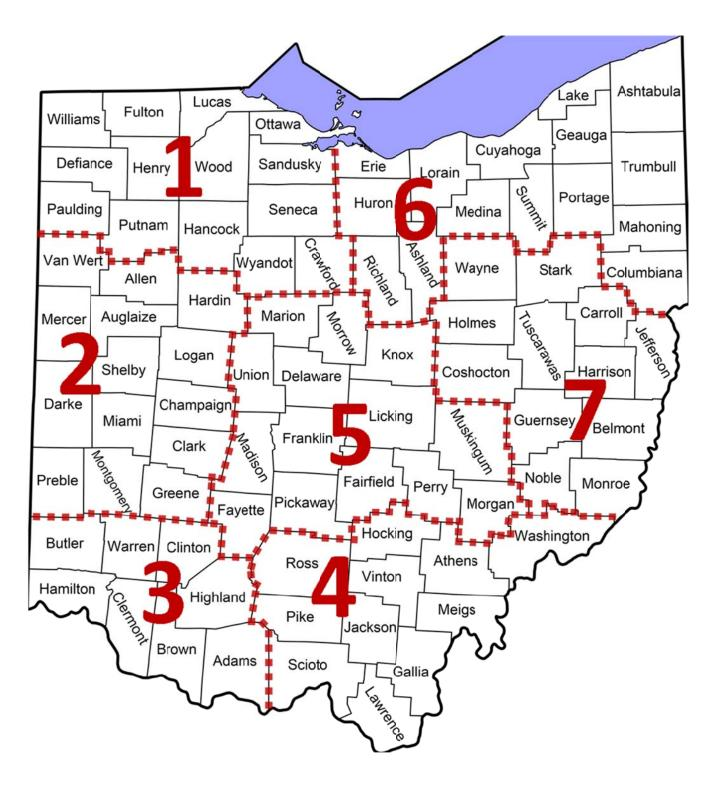
32 *Hour Certification Courses* – At least one 32-hour technician certification course is offered in each region each federal fiscal year. The 32 hour certification course is required for those interested in becoming child passenger safety technicians. In federal fiscal year 2013, 17 courses were offered through the OPRC Program.

Renewal/Refresher Courses – OPRCs offer training opportunities to retain technicians in their regions. Refresher and renewal courses are offered for technicians to obtain required CEUs, community education hours, and seat installation check offs to recertify their technician status. In federal fiscal year 2012, 63 courses were offered through the OPRC Program.

Statewide/Regional Conference – The OPRCs have partnered with Safe Kids Ohio to offer a statewide occupant protection conference for the past six years. The statewide conference provides both CPS technicians and advocates the opportunity to come together to improve youth occupant protection in Ohio. In an additional effort to retain CPS technicians in Ohio, a small stipend is offered for OBB coordinators to travel to the statewide conference where they can receive their CEUs to retain their certification.

Car Seat Checks

The OPRCs conduct a minimum of three community-based car seat check events each year within their regions. A minimum of 27 car seat checkup events are offered throughout Ohio each year to give existing technicians an opportunity to get their seats checked off and maintain their CPS certification status. Offering multiple car seat check events has the added benefit of educating Ohio's families on how to properly install their child safety seat.



Region 1 Gina Veres ProMedica Toledo Children's Hospital 2142 N. Cove Blvd., HMT 940 Toledo, Ohio 43606 Phone: 419-291-5412 gina.veres@ProMedica.org

Region 3 Donna Laake Cincinnati Children's Hospital Trauma Services 3333 Burnet Ave., ML 3013 Phone: 513-636-7129 Phone: 513-636-3827 Donna.Laake@cchmc.org

Region 5 Ann Roderer Columbus Health Department 240 Parsons Ave. Columbus, Ohio 43215 Phone: 614-645-6138 Fax: 614-645-6745

AMRoderer@columbus.gov

Region 7

Patty Maag Tuscarawas County Health Dept. 897 E. Iron Ave. Dover, Ohio 44622 Phone: 330-343-5555 ext. 137 patty.maag@odh.ohio.gov

Region 2

Jessica Saunders Children's Medical Center of Dayton One Children's Plaza Dayton, Ohio 45404 Phone: 937-641-3385 Phone: 937-641-3454 <u>saundersj@childrensdayton.org</u>

Region 4

Priscilla Pennington Portsmouth Health Department 605 Washington Street Portsmouth, Ohio 45662 Phone: 740-353-8863 ext. 251 Fax: 740-351-0694 priscilla.pennington@odh.ohio.gov

Region 6

Tom Vilt Rainbow Injury Prevention Center 10524 Euclid Ave. WLK 3024 Cleveland, Ohio 44106-6039 Phone: 216-983-11115 <u>Thomas.Vilt@UHhospitals.org</u>

Attachment C

Ohio Revised Code - 4508.08 Motorcycle safety and education program.

There is hereby created in the department of public safety the motorcycle safety and education program. The director of public safety shall administer the program in accordance with the following guidelines:

(A) The program shall include courses of instruction conducted at vocational schools, community colleges, or other suitable locations, by instructors who have obtained certification in the manner and form prescribed by the director. The courses shall meet standards established in rules adopted by the department in accordance with Chapter 119. of the Revised Code. The courses may include instruction for novice motorcycle operators, instruction in motorist awareness and alcohol and drug awareness, and any other kind of instruction the director considers appropriate. A reasonable tuition fee, as determined by the director, may be charged. The director may authorize private organizations or corporations to offer courses without tuition fee restrictions, but such entities are not eligible for reimbursement of expenses or subsidies from the motorcycle safety and education fund created in section <u>4501.13</u> of the Revised Code.

(B) In addition to courses of instruction, the program may include provisions for equipment purchases, marketing and promotion, improving motorcycle license testing procedures, and any other provisions the director considers appropriate.

(C) The director shall evaluate the program every two years and shall periodically inspect the facilities, equipment, and procedures used in the courses of instruction.

(D) The director shall appoint at least one training specialist who shall oversee the operation of the program, establish courses of instruction, and supervise instructors. The training specialist shall be a licensed motorcycle operator and shall obtain certification in the manner and form prescribed by the director.

(E) The director may contract with other public agencies or with private organizations or corporations to assist in administering the program.

(F) Notwithstanding any provision of Chapter 102. of the Revised Code, the director, in order to administer the program, may participate in a motorcycle manufacturer's motorcycle loan program.

(G) The director shall contract with an insurance company or companies authorized to do business in this state to purchase a policy or policies of insurance with respect to the establishment or administration, or any other aspect of the operation of the program.

Effective Date: 09-26-2003

Attachment D

Training Curriculum

National Standards: Ohio has adopted the National Highway Traffic Safety Administration's (NHTSA) Model National Standards for Entry-Level Rider Training curriculum (August 2011). These educational standards establish baseline content that all entry-level riders must be taught in motorcycle rider training classes held in Ohio. The model standards are grouped into the following six sections: Motorcycle Pre-Ride Tasks, Vehicle Control Skills, Street Strategies, Roadway Management Skills, Tasks Related to Carrying Passengers, Cargo, Group Riding, and Touring, and Factors Adversely Affecting Rider Performance.

Ohio Administrative Code - 4501-53-02 Basic rider course.

(A) The basic rider course (BRC) curriculum shall be approved by the director and shall include, at a minimum, the following topics:

(1) A classroom portion that covers the following:

- (a) Course introduction;
- (b) Introduction to motorcycling;
- (c) Preparing to ride;
- (d) Street strategies;
- (e) Knowledge test;
- (f) Wrap-up.

(2) A range portion that covers the following:

- (a) Motorcycle familiarization;
- (b) Using the friction zone;
- (c) Starting and stopping drill;
- (d) Shifting and stopping;
- (e) Adjusting speed and turning;
- (f) Control-skills practice;
- (g) Cornering;
- (h) Matching gears to speed;
- (i) Stopping quickly;
- (j) Limited-space maneuvers;
- (k) Pressing to initiate lean;
- (I) Cornering judgment;
- (m) Negotiating curves;
- (n) Stopping quickly in a curve;
- (o) Obstacles and lane changes;
- (p) Avoiding hazards;
- (q) Skills practice;
- (r) Skill test.

(3) Such material shall not be taught out of sequence or modified by instructors, unless authorized by the motorcycle Ohio coordinator.

(B) The BRC shall have the following instructor to student ratio:

(1) Classroom – one instructor may teach a maximum of twenty-four registered students;

(2) Range – one instructor may instruct no fewer than two students nor more than six students on motorcycles. Two instructors shall instruct no more than twelve students on motorcycles;

(3) The maximum capacity for on-cycle instruction is twelve students.

(C) Students shall have a valid temporary instruction motorcycle identification card (TIPIC), a motorcycle endorsement, or a motorcycle-only license prior to participating in range instruction.

(D) Unless otherwise approved by the department, the BRC shall use training motorcycles provided by the provider with one hundredcc to five hundredcc engine displacement.

(E) Every student participating in the BRC range instruction must wear proper riding gear, which includes helmet and eye protection that is in compliance with Chapter 4501-17 of the Administrative Code, sturdy over-the-ankle footwear, long-sleeved shirt or jacket, sturdy full-length pants without holes or tears, and full-fingered gloves.

(F) Students successfully completing the BRC shall be issued a completion card for the purpose of course verification.

(G) Upon completion of the BRC, the provider shall submit, electronically, to the department, a student report form, in a format prescribed by the director.

Replaces: 4501-53-02 Effective: 04/21/2011 R.C. <u>119.032</u> review dates: 02/02/2016 Promulgated Under: <u>119.03</u> Statutory Authority: R.C. <u>4508.08</u> Rule Amplifies: R.C. <u>4508.08</u> Prior Effective Dates: 9/26/03 (Emer.), 12/26/03, 2/2/06

Ohio Administrative Code - 4501-53-12 Basic rider course two.

(A) The basic rider course two (BRC-2) curriculum shall be approved by the director and shall include, at a minimum, five hours of range work in the following topics:

- (1) Control at low speed;
- (2) Stopping quickly;
- (3) Limited-space maneuvers;
- (4) Cornering judgment;
- (5) Cornering finesse;
- (6) Stopping quickly in a curve;
- (7) Hazard avoidance: swerving and stopping quickly;
- (8) Multiple curves;
- (9) Alcohol/drug effects.

(B) Such material shall not be taught out of sequence or modified by instructors unless authorized by the motorcycle Ohio coordinator or there are serious weather conditions.

(C) The BRC-2 shall have the following instructor to student ratio:

(1) One instructor may instruct no fewer than two students and no more than six students and six passengers. Two instructors shall instruct no more than twelve students and twelve passengers;

(2) The maximum capacity for on-cycle instruction is twelve students and twelve passengers.

(D) Students shall have a motorcycle endorsement or a motorcycle-only license prior to participating in range instruction.

(E) Instructors and students shall use their own motorcycles during the course. Private providers may allow use of private provider motorcycles.

(F) Every student participating in the BRC-2 range instruction must wear proper riding gear, which includes helmet and eye protection that is in compliance with Chapter 4501-17 of the Administrative Code, sturdy over-the-ankle footwear, long-sleeved shirt or jacket, sturdy full-length pants without holes or tears, and full-fingered gloves.

(G) Students successfully completing the BRC-2 shall be issued a completion card.

(H) Upon completion of the BRC-2, the provider shall submit, electronically, to the department, a student report form, in a format prescribed by the director.

Replaces: 4501-53-12 Effective: 04/21/2011 R.C. <u>119.032</u> review dates: 02/02/2016 Promulgated Under: <u>119.03</u> Statutory Authority: R.C. <u>4508.08</u> Rule Amplifies: R.C. <u>4508.08</u> Prior Effective Dates: 2/2/06

Ohio Administrative Code - 4501-53-14 Basic rider course for returning rider.

(A) The basic rider course for returning rider (BRC-RR) curriculum shall be approved by the director and shall include, at a minimum, the following topics:

(1) A classroom portion that covers the following:

- (a) Street strategies;
- (b) Knowledge test;
- (c) Wrap-up.

(2) A range portion that covers the following:

- (a) Matching gears to speed;
- (b) Stopping quickly;
- (c) Limited-space maneuvers;
- (d) Pressing to initiate lean;
- (e) Cornering judgment;
- (f) Negotiating curves;
- (g) Stopping quickly in a curve;
- (h) Obstacles and lane changes;
- (i) Avoiding hazards;
- (j) Skills practice;
- (k) Skill test.

(3) Such material shall not be taught out of sequence or modified by instructors, unless authorized by the motorcycle Ohio coordinator.

(B) The BRC-RR shall have the following instructor to student ratio:

(1) Classroom – one instructor may teach a maximum of twenty-four registered students;

(2) Range – one instructor may instruct no fewer than two students nor more than six students on motorcycles. Two instructors shall instruct no more than twelve students on motorcycles;

(3) The maximum capacity for on-cycle instruction is twelve students.

(C) Students shall have a valid temporary instruction motorcycle identification card (TIPIC), a motorcycle endorsement, or a motorcycle-only license prior to participating in range instruction.

(D) Unless otherwise approved by the department, the BRC-RR shall use training motorcycles provided by the provider with 100cc to 500cc engine displacement.

(E) Every student participating in the BRC-RR range instruction must wear proper riding gear, which includes helmet and eye protection that is in compliance with Chapter 4501-17 of the Administrative Code, sturdy over-the-ankle footwear, long-sleeved shirt or jacket, sturdy full-length pants without holes or tears, and full-fingered gloves.

(F) Students successfully completing the BRC-RR shall be issued a completion card for the purpose of course verification.

(G) Upon completion of the BRC-RR, the provider shall submit, electronically, to the department, a student report form, in a format prescribed by the director.

Effective: 04/21/2011 R.C. <u>119.032</u> review dates: 02/02/2016 Promulgated Under: <u>119.03</u> Statutory Authority: R.C. <u>4508.08</u> Rule Amplifies: R.C. <u>4508.08</u>

Ohio Administrative Code - 4501-53-15 Advanced rider course.

(A) The advanced rider course (ARC) curriculum shall be approved by the director and shall include, at a minimum, five hours of range work in the following topics:

- (1) Basic control;
- (2) Quick stops;
- (3) Stopping demonstration;
- (4) Curve adjustments;
- (5) Cornering and swerving;
- (6) Multiple curves;
- (7) Decreasing radius curves;
- (8) Gap analysis and safety margins.

(B) Such material shall not be taught out of sequence or modified by instructors, unless authorized by the motorcycle Ohio coordinator.

(C) The ARC course shall consist of four hours of classroom activities. Classroom activities use small group discussions and interactive activities to address personal risk management strategies; options for cornering, braking, and swerving; and strategies to improve visual perception to identify collision traps.

(D) The ARC shall have the following instructor to student ratio:

(1) Classroom activities – one instructor may teach a maximum of twenty-four registered students;

(2) Range – one instructor may instruct no fewer than two students nor more than six students on motorcycles. Two instructors shall instruct no more than twelve students on motorcycles.

(3) The maximum capacity for on-cycle instruction is twelve students.

(E) Students shall have a valid motorcycle endorsement or a motorcycle-only license prior to participating in range instruction.

(F) Instructors and students shall use their own motorcycles during the course. Private providers may allow use of private provider motorcycles. Passengers are not permitted in the advanced rider course.

(G) Every student participating in the ARC range instruction must wear proper riding gear, which includes helmet and eye protection that is in compliance with Chapter 4501-17 of the Administrative Code, sturdy over-the-ankle footwear, long-sleeved shirt or jacket, sturdy full-length pants without holes or tears, and full-fingered gloves.

(H) Students successfully completing the ARC shall be issued a completion card for the purpose of course verification.

(I) Upon completion of the ARC, the provider shall submit, electronically, to the department, a student report form, in a format prescribed by the director.

Effective: 04/21/2011 R.C. <u>119.032</u> review dates: 02/02/2016 Promulgated Under: <u>119.03</u> Statutory Authority: R.C. <u>4508.08</u>Rule Amplifies: R.C. <u>4508.08</u>

Attachment E

	Registra	rcycle ations by unty	of Public	d Number c Training by County	of Privat	d Number e Training by County		Trainir	ng was	offere	ed in th	ne cou	ınty dı	uring t	he mo	onth sel	ected:	
Complete	Yes,	No,	Yes,	No,	Yes,	No,		A	S	0	Z	D	لي ا	Ē	M	₽	Z	لے
List of Counties in	there is a	there is not a	there is a	there is not a	there is a	there is not a	Jul-13	Aug-13	Sept-13	Oct-13	Nov-13	Dec-13	Jan-14	Feb-14	Mar-14	Apr-14	May-14	June-14
the State	Training	Training	Training	Training	Training	Training	ω	13	13	ω	13	13	4	4	4	4	14	-' 4
	Site in	Site in	Site in	Site in	Site in	Site in												
	the	the	the	the	the	the												
	County	County	County	County	County	County										'		
Adams		950		1		1												
Allen	4,086		1				7	8	4	0	0	0	0	0	0	3	3	6
Ashland		2,834		1		1										L'		
Ashtabula	4,749		1			1	2	1	1	0	0	0	0	0	0	2	4	3
Athens	1,719		1		1		1	0	0	0	0	0	0	0	0	0	3	2
Auglaize		2,433		1		1												
Belmont		2,910		1		1												
Brown		1,942		1		1												
Butler	11,694		2		2		8	10	11	1	0	0	0	0	1	8	8	12
Carroll		1,551		1		1												
Champaign		1,794		1		1												
Clark	5,048		2		2		8	5	8	5	0	0	0	0	1	7	6	7
Clermont	7,854		1			1	6	6	3	5	0	0	0	0	4	8	8	2
Clinton		1,664		1		1												
Columbiana	5,240		1			1	0	5	4	1	0	0	0	0	0	4	4	5
Coshocton		1,504		1		1												
Crawford		2,249		1		1												
Cuyahoga	27,899	_,	5		1		29	22	23	18	0	0	0	0	6	21	19	32
Darke	21,000	2,968		1		1												
Defiance		1,708		1		1												
Delaware	6,070	1,700	2		2		9	12	5	1	0	0	0	0	2	17	16	16
Erie	0,010	3,738		1	_	1			Ŭ	•	Ŭ	Ŭ	Ŭ	Ŭ	-	<u> </u>	10	
Fairfield		6,126		1		1												
Fayette		1,133		1		1												
Franklin	26,330	1,155	3	1	2	I	10	13	11	11	0	0	0	0	9	20	22	22
Fulton	20,330	2,356	5	1	2	1	10	13	11		0	0	0	0	9	20	22	
Gallia	1,182	2,300	1	1		1	0	0	3	0	0	0	0	0	3	2	1	2
	1,102	4,508	- 1	1		1	0	0	3	0	0	0	0	0	3	2		2
Geauga Greene	5,806	4,306	1	- 1	1	-	10	9	3	4	0	0	0	0	6	9	9	7
	5,000	1.625	1	1	1	1	10	9	3	4	0	0	0	0	0	9	9	<u> </u>
Guernsey	17,382	1,635	2	- 1	1	-	10	10	4.4	10	0	0	0	0	10	1.1	16	6
Hamilton	17,382	0.404	3		1		10	12	11	10	0	0	0	0	12	14	16	6
Hancock		3,121		1		1												
Hardin		1,253		1		1												
Harrison		674		1		1												
Henry		1,286		1		1												
Highland		1,572		1		1												
Hocking		1,402		1		1												
Holmes		1,142		1		1												
Huron		2,890		1		1												
Jackson		1,230		1		1												
Jefferson		2,482		1		1												
Knox	2,683		1			1	0	0	0	0	0	0	0	0	0	3	1	0
Lake	9,133		3		1		7	9	7	1	0	0	0	0	0	9	13	10
Lawrence		2,499		1		1												
Licking	7,154		2		1		3	3	0	0	0	0	0	0	0	2	5	5
Logan		2,429		1		1												
Lorain	11,424			1	1		2	3	3	0	0	0	0	0	0	2	4	1
Lucas	11,514		1		1		10	8	7	7	0	0	0	0	1	10	9	4
Madison		1,758		1		1												

	Registra	rcycle ations by	of Public	d Number Training	of Privat	d Number e Training		Traini	ng was	offere	ed in th	ne cou	ınty dı	uring t	he mo	onth sel	ected:	
Occurring		unty		by County		by County		1	1	1	1				1			
Complete List of	Yes, there is	No , there is	Yes, there is	No, there is	Yes, there is	No, there is		Aug-13	လွ	0	Z	D	لع	Ч	Z	₽	May-14	ل u
Counties in	a	not a	a	not a	a	not a	Jul-13	-Dr	Sept-13	Oct-13	Nov-13	Dec-13	Jan-14	Feb-14	Mar-14	Apr-14	ay-	June-14
the State	Training	Training	Training	Training	Training	Training	ω	13	13	ω	lω	13	4	4	4	4	14	-14
	Site in	Site in	Site in	Site in	Site in	Site in												
	the	the	the	the	the	the												
	County	County	County	County	County	County												
Marion		2,820		1		1												
Medina		8,123		1		1												
Meigs		1,154		1		1												
Mercer		2,020		1		1												
Miami	4,951		2			1	14	14	9	4	0	0	0	0	7	18	19	16
Monroe		693		1		1												
Montgomery	15,744			1	1		2	1	1	0	0	0	0	0	1	1	2	2
Morgan		657		1		1												
Morrow		1,767		1		1												
Muskingum	3,652		1			1	0	0	0	0	0	0	0	0	0	0	0	4
Noble		488		1		1												
Ottawa		2,321		1		1												
Paulding		900		1		1												
Perry		1,490		1		1												
Pickaway		2,452		1		1												
Pike		911		1		1												
Portage	7,112		1			1	8	4	5	0	0	0	0	0	0	5	2	8
Preble		2,306		1		1												
Putnam		1,408		1		1												
Richland	5,578		1			1	2	5	5	2	0	0	0	0	0	1	6	5
Ross	2,779		1			1	5	5	3	1	0	0	0	0	0	4	4	7
Sandusky	3,368		1			1	5	6	6	2	0	0	0	0	0	4	8	8
Scioto		2,657		1		1												
Seneca		2,575		1		1												
Shelby		2,220		1		1												
Stark	14,534		1			1	4	5	4	0	0	0	0	0	1	5	5	6
Summit	17,719		1		1		8	10	8	1	1	0	0	0	1	8	15	7
Trumbull	9,367		1			1	1	5	3	1	0	0	0	0	0	4	4	5
Tuscarawas	4,634		1		1		6	2	1	0	0	0	0	0	3	9	10	8
Union	2,803			1	1		3	1	3	0	0	0	0	0	0	2	4	1
Van Wert		1,392		1		1												
Vinton		512		1		1												
Warren		7,363		1		1												
Washington	2,542		1			1	3	4	3	4	0	0	0	0	0	7	3	2
Wayne		4,875		1		1												
Williams		1,808		1		1												
Wood	4,772		1			1	6	6	5	1	0	0	0	0	1	6	6	8
Wyandot	1,229			1	1		1	3	1	2	0	0	0	0	0	0	0	0
Totals	275,969 (With)	120,653 (Without)	44 (With)	58 (Without)	22 (With)	68 (Without)	193	199	163	83	1	0	0	0	59	218	242	230

29 Counties have 44 public training sites. 18 Counties have 22 private training sites. Total of 34 out of 88 Counties have either a public or a private training site.

275,969 out of 396,622 (69.6%) of registered motorcycles are in counties with public and/or private training locations.

Attachment F

Certified Motorcycle Ohio Instructors

Bill AbbottDeb CanterPaul GainsMaria AbbottRobert CharlandCharles GeggieTim AbbottMichael CipoDavid GeorgeSteve AdamsDakota ClarkJames GibsonPatty AmrheinChris CoffmonJim GierlachDon AndreanoRick Cole, Jr.Kay GilletlySteven AndreanoJoe ColemanRandy GilletlyDaryl AppleJanet ColucciLaura GitermanDavid ArthurMichael CostelloLarry GnepperCourtney BarefootFrank CovucciMike GrahamMichael BarefootAl CowieErnie Gresh	
Maria AbbottRobert CharlandCharles GeggieTim AbbottMichael CipoDavid GeorgeSteve AdamsDakota ClarkJames GibsonPatty AmrheinChris CoffmonJim GierlachDon AndreanoRick Cole, Jr.Kay GilletlySteven AndreanoJoe ColemanRandy GilletlyDaryl AppleJanet ColucciLaura GitermanDavid ArthurMichael CostelloLarry GnepperCourtney BarefootFrank CovucciMike GrahamMichael BarefootAl CowieErnie Gresh	
Tim AbbottMichael CipoDavid GeorgeSteve AdamsDakota ClarkJames GibsonPatty AmrheinChris CoffmonJim GierlachDon AndreanoRick Cole, Jr.Kay GilletlySteven AndreanoJoe ColemanRandy GilletlyDaryl AppleJanet ColucciLaura GitermanDavid ArthurMichael CostelloLarry GnepperCourtney BarefootFrank CovucciMike GrahamMichael BarefootAl CowieErnie Gresh	
Steve AdamsDakota ClarkJames GibsonPatty AmrheinChris CoffmonJim GierlachDon AndreanoRick Cole, Jr.Kay GilletlySteven AndreanoJoe ColemanRandy GilletlyDaryl AppleJanet ColucciLaura GitermanDavid ArthurMichael CostelloLarry GnepperCourtney BarefootFrank CovucciMike GrahamMichael BarefootAl CowieErnie Gresh	
Patty AmrheinChris CoffmonJim GierlachDon AndreanoRick Cole, Jr.Kay GilletlySteven AndreanoJoe ColemanRandy GilletlyDaryl AppleJanet ColucciLaura GitermanDavid ArthurMichael CostelloLarry GnepperCourtney BarefootFrank CovucciMike GrahamMichael BarefootAl CowieErnie Gresh	
Don AndreanoRick Cole, Jr.Kay GilletlySteven AndreanoJoe ColemanRandy GilletlyDaryl AppleJanet ColucciLaura GitermanDavid ArthurMichael CostelloLarry GnepperCourtney BarefootFrank CovucciMike GrahamMichael BarefootAl CowieErnie Gresh	
Steven AndreanoJoe ColemanRandy GilletlyDaryl AppleJanet ColucciLaura GitermanDavid ArthurMichael CostelloLarry GnepperCourtney BarefootFrank CovucciMike GrahamMichael BarefootAl CowieErnie Gresh	
Daryl AppleJanet ColucciLaura GitermanDavid ArthurMichael CostelloLarry GnepperCourtney BarefootFrank CovucciMike GrahamMichael BarefootAl CowieErnie Gresh	
David ArthurMichael CostelloLarry GnepperCourtney BarefootFrank CovucciMike GrahamMichael BarefootAl CowieErnie Gresh	
Courtney BarefootFrank CovucciMike GrahamMichael BarefootAl CowieErnie Gresh	
Michael Barefoot Al Cowie Ernie Gresh	
Chris Barnett Randall Craig Ralph Griesinger	
Vincent Bartlomain Kyle Crippen Cathy Gustafson	
Robert Baughman Walter Crosby Darlene Haas	
Chester Baxter Martez Cuff Brad Habbe	
Dennis Beam Jerry Cummins Harry Hakenson	
James Beard Lynn Cummins Kevin Haldeman	
Donnie Becker Rik Davis Harold Hamilton	
Brian Bender James Dawson Steve Hammer	
Michele Benedict Kenneth DeJesus Marty Hammonds	
Tim Berridge Lewis Derr John Hasenauer	
Alisa Betz Dominic DeSantis Kit Hedges	
Craig Betz Michael Desch George Hellinger	
Rick Beverley Shawn Dockery James Hellrigel	
Keith Blain Ed Dodaro Anthony Henderson	
Charles Blair Patrick Donahue Brian Henderson	
Michael Blankenship Carl Dorsey Chris Henegar	
Josee Boal Brent Dunlap Fermin Heras	
Patricia Blaskovic Bryan Dunlap Charles Hewitt	
Cecile Bodish Ray Duval Art Hill	
Mark Bookbinder Vern Ebert Mitch Hinkle	
Tim Brandt Darrin Ebright Dan Hobson	
Janine Brandt-Lehoty Todd Edwards Greg Hohloch	
Robert Brookman Charlene Ehlke Russ Holly	
Ken Brown Kari Engen Jesse Hopkins	
David Brown Bill English Edwin Horne	
Michael Brown Linda English Ken Howell	
Jerry Bruce Steve Fickenworth Charles Hoying	
Scott Burr Gary Fisher Ken Hudnall	
Greg Burton Deb Fishley Johnny Iacovacci	
Jeffrey Caldwell Dennis Foxvog Paul Jacques	
Don Calvert Michael Frohnapfel Raymond Jasko	
Rick Candelaria Mark Gainer Vickey Johnson	

Name	Name	Name
Greg Jones	Matthew Noll	Brad Smith
William Jones	Elaine Nutt	Hugh Smith
Wyn Jones	Nicole O'Quinn	Lesly Smith
James Judge	Brenda Oppel	Richard Smith
Timothy Karhan	Charles Osmond	Todd E. Smith
Jim Kestel	Andres Paredes	Gary Staats
Adam Kidder	Randal Parmenter	Tim Stahlberg
Mike Klem	Sherry Patton	L.G. Staker
Margaret Kline	Terry Peirano	Roger Steinbrunner
Jesse Koehler	Joe Petrek	William Steinke
Frank Koran	Larry Pitschmann	Scott Stenglein
John Kormanik	Cory Polta	Russell Stine
Edith Kratz	· · ·	Chuck Stiteler
	Jeff Popa	
Charles Kunkel	Patrick Popovich	Richard Swartz
Ron Kuszmaul	Christopher Powell	Bill Swartz
Matt Kyle	Doug Powell	Mark Szymanski
Robert LaCrosse	Edwin Pryer	Steve Tabler
John LaRiccia	Michael Reeder	James Taylor
Theresa Leighliter	Tom Reid	Marianne Taylor
John Lord	Gerald Retkofsky	Fay Taylor
Greg Lowry	Elaine Rhoads	Fred Thomas
Alayne Lucas	Jerry Richards	Darrel Uppole
Brian Malavich	Sheri Richards	Anna Valadez
Michael Maleckar	Brian Rinehart	Jay Viskoil
Dick Manoukian	Annette Roahrig	Thomas VonAhlefeld
Robert Maple	Candyce Roos	Richard Wakefield
Jose Martinez	Jeffry Roos	Sheri Walsh
Michelle Matheron	Jim Rose	Robert Wark
Arnie McBride	Lori Rosenberger	Cecil Warriner
Mike McCue	John Russell	Steve Wasem
Eugene McCullough	Jeff Russo	Robert Weiskittel
Juline McDaniel	Tony Rybka	Christopher Wesolowski
Kevin McDaniel	Susan Rzepka	James Wibin
Jeff McNett	Mike Salminen	Clem Willis
Bill Meister	Douglas Sams	Bernard Willis
Michael Mekinda	Dale Santangelo	Dan Woerner
Terry Mitchell	Tom Schuette	Gary Wolf
Gilbert Moore	Kenneth Schulz	Gary Wollet
Joe Moore	Teresa Schulz	Dawn Wooley
Scott Mootz	Deborah Schultz	Margaret Wraight
Dwight Morton	Stephen Severance	Jeff Wyss
Bill Murar	Valerie Sharritts	Robert Zaugg
Bill Murar, Jr.	Jane Shaw	
Charles Murray	Wendal Shaw	
Linda Nijakowski	Donald Shields	

Ohio Administrative Code - 4501-53-03 Instructor qualifications for certification to teach.

(A) The department shall certify an individual to teach the BRC if the individual meets the following conditions:

(1) Submits to the department a completed application on a form approved by the director.

No applicant shall submit an application that contains false or misleading information;

(2) Possesses a high school diploma or GED;

(3) Possesses a current first aid card and a current CPR card or equivalent;

(4) Is currently an experienced motorcycle operator, licensed for at least three years preceding the date of the application with a valid motorcycle endorsement, and currently rides a motorcycle on a regular basis;

(5) Has a driving record free of any of the following:

(a) Three or more chargeable crashes within the three years preceding the date of application;

(b) Three or more moving violation convictions under Chapter 4511. of the Revised Code, or equivalent convictions from another jurisdiction, within the three years preceding the date of application;

(c) An accumulation of more than five points under Chapter 4510. of the Revised Code, or equivalent action from another jurisdiction, within the three years preceding the date of application;

(d) A twelve-point administrative action under section <u>4510.037</u> of the Revised Code, or equivalent action from another jurisdiction, within the ten years preceding the date of application;

(e) A suspension under section <u>4511.19</u> of the Revised Code, or equivalent conviction from another jurisdiction, within ten years preceding the date of application.

(6) Successfully completes an instructor preparation course approved by the director;

(7) Successfully completes the BRC within the two calendar years preceding the date the instructor preparation course is being offered;

(8) Upon request, submits a criminal abstract provided and dated by the bureau of criminal identification and investigation within forty-five days of such request;

(9) Has not been convicted of, pled guilty to, had a judicial finding of guilt for, or had a judicial finding of eligibility for treatment in lieu of conviction for, any of the following:

(a) Any felony;

(b) A misdemeanor involving moral turpitude;

(c) A misdemeanor of the first or second degree which is reasonably related to a person's ability to serve safely and honestly in connection with a motorcycle training course;

(d) A violation of any federal, state, county, or municipal narcotics law;

(e) Any act committed in another state or jurisdiction that, if committed in Ohio, would constitute a violation set forth in this paragraph.

(10) Has not been adjudicated mentally incompetent by a court of law;

(11) Does not engage in the illegal use of controlled substances, alcohol, or other habit-forming drugs or chemical substances while performing the duties of a motorcycle instructor;

(12) Has not committed fraud or material deception in applying for, or obtaining, certification to teach under this chapter;

(13) Upon request, provides an original signed statement from the applicant's physician, on the physician's letterhead, certifying that the applicant is mentally and physically capable of providing motorcycle safety instruction;

(B) In addition to meeting the requirements in paragraphs (A)(1) to (A)(5) and (A)(8) to (A)(13) of this rule, motorcycle instructors certified by another state or military motorcycle safety program, who have successfully completed an instructor preparation course and the BRC, shall successfully complete a special MO training session conducted by an MO chief instructor.

(C) The department may access an applicant's driving record to verify that the applicant meets the requirements of this rule.

(D) The department may observe and evaluate all aspects of the conduct of any course.

(E) An individual's certification to teach shall expire on December thirty-first of the year of certification, and may be renewed annually upon application to the department pursuant to rule <u>4501-53-05</u> of the Administrative Code.

(F) The department shall certify an individual to teach the BRC-2, BRC-RR, and/or ARC if the individual meets the conditions of paragraphs (A)(1) to (A)(6) and (A)(8) to (A)(13) of this rule and the individual attends a course specific workshop or training course provided by the department.

Effective: 04/21/2011 R.C. <u>119.032</u> review dates: 02/02/2011 and 02/02/2016 Promulgated Under: <u>119.03</u> Statutory Authority: R.C. <u>4508.08</u> Rule Amplifies: R.C. <u>4508.08</u> Prior Effective Dates: 9/26/03 (Emer.), 12/26/03, 2/2/06

Ohio Administrative Code - 4501-53-04 Instructor professional standards.

Each instructor certified to teach pursuant to this chapter shall maintain and convey the following professional standards:

(A) Provide training that conforms to standards of other persons certified to teach under similar circumstances;

(B) Wear proper riding gear while traveling to, from, and during teaching MO courses, attending MO functions, or whenever any MO logo clothing is worn. Proper riding gear includes helmet and eye protection that is in compliance with Chapter 4501-17 of the Administrative Code, sturdy over-the-ankle footwear, long-sleeved shirt or jacket, sturdy full-length pants without holes or tears, and full-fingered gloves;

(C) Maintain an alcohol-free and drug-free course environment;

(D) Conduct themselves in a professional manner, including appearance and behavior, and not discriminate in the provision of motorcycle training on the basis of race, color, religion, sex, or national origin;

(E) Provide instruction within the scope of the instructor's certification to teach in accordance with this chapter;

(F) Consistently demonstrate a standard of knowledge and competency that at least meets the minimal level required under the instructor's certification to teach;

(G) Report to the department any suspicion or knowledge of a violation of this chapter or the failure of any motorcycle training provider to conform to the rules of this chapter;

(H) Report to the department in writing within ten days of the occurrence of any of the following events;

(1) The instructor receives a moving traffic violation;

(2) The instructor is involved in a chargeable crash;

(3) The instructor is convicted of an offense that assesses points against the instructor's driver's license;

(4) The instructor receives any license suspension, cancellation, or revocation;

(5) The instructor is convicted of any criminal offense listed in this chapter.

(I) Refrain from misrepresenting the instructor's professional qualifications or credentials or committing fraud in conducting a motorcycle training course or in obtaining certification to teach;

(J) Refrain from conducting for compensation private training regarding motorcycle use on public streets and highways;

(K) Complete additional BRC, BRC-RR, BRC-2, or ARC instructor training as requested by the department, including the annual instructor workshop;

(L) Maintain a current first aid card and a current adult CPR card . Present valid, dated cards upon request and/or sign the annual application for verification of cards.

Effective: 04/21/2011

R.C. <u>119.032</u> review dates: 02/02/2011 and 02/02/2016 Promulgated Under: <u>119.03</u> Statutory Authority: R.C. <u>4508.08</u> Rule Amplifies: R.C. <u>4508.08</u> Prior Effective Dates: 9/26/03 (Emer.), 12/26/03, 2/2/06

Ohio Administrative Code - 4501-53-05 Renewal of certification to teach.

(A) Each instructor seeking renewal of the instructor's certification to teach shall, within thirty days of the expiration date of the current certification period, submit a renewal application to the department on a form prescribed by the director.

(B) Renewal applications received more than thirty days after the expiration date of the last certification period shall not be considered valid, and the applicant shall complete a new application in accordance with rule <u>4501-53-03</u> of the Administrative Code.

(C) The application for renewal shall be signed, dated, and shall contain a statement affirming that the applicant meets the requirements for certification to teach set forth in this chapter.

(D) The department shall renew certification to teach issued under this chapter for any instructor who meets the following:

(1) Satisfies the requirements for certification to teach as set forth in rules 4501-53-03 and 4501-53-04 of the Administrative Code;

(2) Has taught in Ohio, per the "Motorcycle Ohio Policy and Procedure Manual" (2011), the minimum number of basic rider courses for MO during the most recent certification period. This requirement may be waived for good cause upon approval of the department. The "Motorcycle Ohio Policy and Procedure Manual" (2011) may be electronically accessed at http://www.motorcycle.ohio.gov/index.stm.

(3) Upon request, submits a criminal abstract provided and dated by the bureau of criminal identification and investigation within forty-five days of such request.

(E) In addition to the requirements listed in paragraph (D) of this rule, a BRC-2 instructor shall also, within the past three years, have taught at least one BRC-2 or attended a BRC-2 update provided by the department.

Effective: 04/21/2011 R.C. <u>119.032</u> review dates: 02/02/2011 and 02/02/2016 Promulgated Under: <u>119.03</u> Statutory Authority: R.C. <u>4508.08</u> Rule Amplifies: R.C. <u>4508.08</u> Prior Effective Dates: 9/26/03 (Emer.), 12/26/03, 3/24/06 Ohio FFY2015 Highway Safety Plan

Ohio Administrative Code - 4501-53-06 Private provider qualifications for certification of approval.

(A) All motorcycle training courses taught pursuant to section $\frac{4508.08}{2000}$ of the Revised Code shall be taught through an approved provider by an instructor certified to teach under this chapter.

(B) A private agency, corporation, or organization seeking to become an approved private provider shall submit a completed application to the department, on a form approved by the director, which demonstrates compliance with this rule.

(1) No authorized official shall submit an application that contains false or misleading information;

(2) The site coordinator shall submit with the application a criminal abstract provided and dated by the bureau of criminal identification and investigation not more than sixty days prior to the date the director receives the application. If there is no designated site coordinator, the authorized official must submit such criminal abstract.

(C) The department shall issue a private provider certification of approval to any applicant who demonstrates that the motorcycle training course for which it seeks approval meets the following requirements:

(1) The established place of business is owned, leased, or rented by the private provider;

(2) A private provider maintains at least one fixed geographic location in which a training site is operated and where training is conducted, at least one office in a fixed geographic location where records are maintained, and at least one classroom where students are instructed:

(a) The use of a mobile or modular structure as a training facility is prohibited unless the structure is installed on a permanent foundation;

(b) Neither a private provider nor its office shall consist of a house trailer, tent, temporary stand, post office box, rooming house, or apartment;

(c) Neither a private provider nor its office shall be located within a residence or a room in a hotel or motel;

(d) No private provider may share any office or classroom with any other provider unless the same person owns both.

(3) The private provider's office meets the following standards:

(a) Has adequate space to maintain the required records;

(b) Has a permanent wall of sufficient construction to prevent distractions and noise in the classroom. If no permanent wall exists, the office shall remain closed for business during classroom instruction;

(c) Is located in the same county as, or in a county adjacent to, the provider for which student records are being stored.

(4) The private provider's classroom meets the following standards:

(a) Comfortably accommodates at least twelve students and two instructors, and has sufficient space to contain tables and chairs or desks for all students;

(b) Is equipped with a variety of audio and visual training aids that support the course curriculum;

(c) Is reasonably free of visible and audible distractions and presents an atmosphere adequate for learning;

(d) Has a clean and functional restroom that is available for student use within its facility;

(e) Conforms to all federal, state, and local fire, building, and safety regulations.

(5) Range instruction occurs on a suitable riding range, owned or leased by the provider, which shall consist of the following:

(a) A surface of asphalt or concrete approximately two hundred feet by three hundred feet in size, which is free from obstructions, loose gravel and debris, is capable of being blocked off from all vehicular and pedestrian traffic, and is marked to provide a clear path of travel for the students and visible cone positions for the instructor.

(6) The private provider assumes responsibility, or designates such responsibility to a site coordinator, for the following:

(a) Administration and operation of the motorcycle training course;

(b) Ongoing review and evaluation of the course content, instructors, and student performance;

(c) Assignment of instructors and scheduling of program courses;

(d) Preparation or approval of all documents required to be submitted to the department;

(e) Assuring the adequacy of all course training materials.

(f) Assuring the safe operating condition of all motorcycles used by students in the BRC or BRC-RR.

(7) The course meets the curriculum requirements as set forth in this chapter;

(8) The private provider has a sufficient number of certified BRC/ BRC-2instructors to ensure that student:teacher ratios for all courses, taught at their facility, comply with this chapter;

(9) The private provider submits written course policies and procedures for the director's approval, including all of the following:

(a) Curriculum listed by topics;

(b) Instructor requirements;

(c) Student/teacher ratio;

(d) Insurance provider and limits in compliance with rule $\frac{4501-53-13}{4501-53-13}$ of the Administrative Code.

(e) Attendance requirements;

- (i) Tardiness;
- (ii) Course completion;
- (iii) Make-up.
- (f) ADA policy administration;
- (g) Registration;
 - (i) Refund;
 - (ii) Walk-in.

(h) Use of student-owned motorcycles in the BRC and BRC-RR;

(i) Record keeping;

(j) Course evaluation;

- (k) Student eligibility requirements;
- (I) Harassment and discrimination policies;
- (m) Complaint procedures.

(D) A certificate of approval issued under this rule shall expire on December thirty-first of the year the certificate is issued and may be renewed annually upon application to the department pursuant to rule <u>4501-53-09</u> of the Administrative Code.

Effective: 04/21/2011 R.C. <u>119.032</u> review dates: 02/02/2011 and 02/02/2016 Promulgated Under: <u>119.03</u> Statutory Authority: R.C. <u>4508.08</u> Rule Amplifies: R.C. <u>4508.08</u> Prior Effective Dates: 9/26/03 (Emer.), 12/26/03, 2/2/06

Ohio Administrative Code - 4501-53-07 Public provider qualifications for certification of approval.

(A) All motorcycle training courses taught pursuant to section <u>4508.08</u> of the Revised Code must be taught through an approved provider by an instructor certified to teach under this chapter of the Administrative Code.

(B) To become an eligible public provider, a public agency or recognized training facility must follow state procurement procedures, including grant application procedures, as administered by the department.

(1) No authorized official shall submit a grant application that contains false or misleading information;

(2) The authorized official shall submit with the grant application a criminal abstract provided and dated by the bureau of criminal identification and investigation not more than sixty days prior to the date the director receives the grant application.

(C) A certification of approval issued under this rule shall expire on December thirty-first of the calendar year in which the grant was approved.

Effective: 04/21/2011 R.C. <u>119.032</u> review dates: 02/02/2011 and 02/02/2016 Promulgated Under: <u>119.03</u> Statutory Authority: R.C. <u>4508.08</u> Rule Amplifies: R.C. <u>4508.08</u> Prior Effective Dates: 2/2/06

Ohio Administrative Code - 4501-53-09 Renewal of private provider certification of approval.

(A) Each private provider seeking renewal of certification of approval shall have its authorized official submit a renewal application to the department on a form prescribed by the director.
(B) If a renewal application is not postmarked or received by the department at least thirty days prior to the expiration of the current approval period, the authorized official must submit an original application in accordance with rule <u>4501-53-06</u> of the Administrative Code.

(C) The renewal application shall be signed, dated, and shall contain a statement affirming that the private provider meets the requirements for a certification of approval.

(D) The department shall renew a certification of approval if all of the following apply:

(1) The application for renewal is completed and submitted to the department no later than the thirtieth day prior to expiration of the current approval period;

(2) The course remains in compliance with the requirements for approval as set forth in this chapter, and with the private provider's written policies and procedures as approved by the director.

(3) Upon request, the site coordinator submits a criminal abstract provided and dated by the bureau of criminal identification and investigation within forty-five days of such request. If there is no designated site coordinator, the authorized official shall submit such criminal abstract.

(E) In considering an application for renewal of certification of approval, the department may consider any information relevant to the requirements for approval as set forth in this chapter and Chapter 4508. of the Revised Code.

Effective: 04/21/2011 R.C. <u>119.032</u> review dates: 02/02/2011 and 02/02/2016 Promulgated Under: <u>119.03</u> Statutory Authority: R.C. <u>4508.08</u> Rule Amplifies: R.C. <u>4508.08</u> Prior Effective Dates: <u>9/26/03</u> (Emer.), <u>12/26/03</u>, <u>2/2/06</u>

Ohio Administrative Code - 4501-53-11 Provider professional standards.

(A) A provider's authorized official and site coordinator, if applicable, shall report to the department any suspicion or knowledge of a violation of this chapter or failure of any instructor to conform to the rules in this chapter or Chapter 4508. of the Revised Code.

(B) The conviction of an authorized official or site coordinator of a felony, or an equivalent conviction from another jurisdiction, or any misdemeanor of the first or second degree which is reasonably related to a person's ability to serve safely and honestly in connection with a motorcycle training program, or an equivalent conviction from another jurisdiction, shall be grounds to deny issuing or renewing a certificate or grounds for suspending or revoking a previously issued certificate.

R.C. <u>119.032</u> review dates: 02/02/2011 and 02/02/2016 Promulgated Under: <u>119.03</u> Statutory Authority: R.C. <u>4508.08</u> Rule Amplifies: R.C. <u>4508.08</u> Prior Effective Dates: 9/26/03 (Emer.), 12/26/03, 2/2/06

Attachment G

Motorcycle Ohio Quality Control

<u>Peer Observer -</u> The Peer Observer Program is a resource provided to motorcycle safety Instructors. It provides a link in creating and maintaining a quality rider education program by assisting each individual Instructor in developing exceptional teaching capabilities. The purpose of the program is to: A) identify the Instructor's teaching strengths and encourage their continued use to benefit the students; B) identify areas needing improvement to enhance the Instructor's capabilities; C) provide the observer, as well as the Instructor, with opportunities for professional growth; and D) improve the Instructors and the program through shared experiences and constructive feedback.

Peer Observers are active Motorcycle Ohio Instructors who are trained in peer observer techniques and guidelines. Peer Observers must be on the certified list of Motorcycle Ohio Instructors.

<u>Assisting with an IPC -</u> Motorcycle Ohio certified Instructors, who volunteer, are selected by MO to assist the Chief Instructors with Instructor prep courses, as needed. This experience helps to strengthen the Instructors' knowledge and teaching skills by performing demonstrations, model teaching to the Instructor candidates and may teach the basic course during the student teaching weekend.

<u>Chief Instructor Evaluation -</u> Chief Instructors are available to assist MO in performing evaluations with Instructors who are experiencing difficulty in teaching either the classroom or range. The goal of the Chief Instructor, on any visit to a course, is to help MO Instructors correct problem areas and enhance the Instructor's capabilities.

<u>Specialized Workshops -</u> Upon occasion, Motorcycle Ohio may make workshops available to address topics of interest or areas of concern for Instructors. These workshops may be regional or statewide in scope. The purpose of the workshops is to provide a better understanding of program services and course instruction.

Motorcycle Ohio holds a mandatory Instructor Refresher Workshop every year. Each instructor has to attend in order to keep their certification to teach in Ohio.

Program Evaluation

The ODPS, at its discretion, may initiate inquiries of students, former students or employees in any course in order to evaluate the effectiveness of the course or investigate information concerning problems or complaints. Additionally, MO may conduct training facility and Instructor evaluations. Evaluation visits may be announced or unannounced.

Ohio Administrative Code - 4501-53-08 Provider inspections.

(A) All provider facilities may be inspected at any time by the department for compliance with the rules set forth in this chapter. The provider's authorized official or site coordinator shall make any records accessible to the department for copying.

(B) Providers found to be in non-compliance with any rule of this chapter shall be notified by the department and directed to come into compliance by the next motorcycle training session.(C) Providers found to be in non-compliance on subsequent inspections for the same

infraction may have disciplinary action taken against the provider's certification pursuant to an adjudicatory hearing under Chapter 119. of the Revised Code;

(D) The director may observe and evaluate courses of instruction at any time to ensure compliance with the rules set forth in this chapter.

Replaces: former 4501-53-07 R.C. <u>119.032</u> review dates: 02/02/2011 and 02/02/2016 Promulgated Under: <u>119.03</u> Statutory Authority: R.C. <u>4508.08</u> Rule Amplifies: R.C. <u>4508.08</u> Prior Effective Dates: 9/26/03 (Emer.), 12/26/03, 02/02/06

Ohio Administrative Code - 4501-53-10 Administrative actions.

(A) The director, pursuant to an adjudicatory hearing under Chapter 119. of the Revised Code, may deny any application for certification when the director determines an applicant, instructor, or provider may have violated any of the provisions of this chapter or Chapter 4508. of the Revised Code.

(B) The director, pursuant to an adjudicatory hearing under Chapter 119. of the Revised Code, may issue a written reprimand, or suspend, revoke, or place on probationary status certification issued by the department under this chapter if the director discovers an applicant, instructor, or provider has violated any provision of this chapter or Chapter 4508. of the Revised Code.

Replaces: former rule <u>4501-53-09</u> R.C. <u>119.032</u> review dates: 02/02/2011 and 02/02/2016 Promulgated Under: <u>119.03</u> Statutory Authority: R.C. <u>4508.08</u> Rule Amplifies: R.C. <u>4508.08</u> Prior Effective Dates: 9/26/03 (Emer.), 12/26/03, 2/2/06



OHIO DEPARTMENT OF PUBLIC SAFETY • А

____ . ___ . ___ Acom situation

- Etrest-of Mole, Vehices Emogency Management Agency Emogency Medical Services
- Offica of O Immail Justice Sorvices Official constant Geousity .
- ٠ Ghio Investigative Unit Officiaria Highway Patrol

John R. Kasich, Governor Thomas P. Charles, Director

19:0 West Broad Street P.C. Pos *62751 Columbus, Chin 49218-2081 (614) 438-3380 www.publicsaroly.obio.gov

To Whom It May Concern:

The Ohio Traffic Safety Office worked with Motorcycle Ohio to develop the "Look Out for Motorcycle" campaign. Both sections within the Ohio Department of Public Safety continue to work together to inclement this project. This letter is to satisfy the requirement for coordination on development of the motoroyclist awareness program for 23 CFR 1200.25.

Sincerely,

Definence P \ominus_{93} Thomas P. Charles, Director

Ohio Department of Public Safety

Mission Statement To seve lives, renk valightees and economic loss, is definition of the motor vehicle meal and to preserve the weight and well being of all obvious with the cost card effective and centric-weighted and build weighte " Air Bouel Opportunity Ecologyer

Attachment I

2012 Motorcycle Crashes Ranked by County

Rank	County	Population	Fatal Crashes	Injury Crashes	PDO Crashes	Total Crashes
1	Franklin	1,212,263	12	291	87	390
2	Cuyahoga	1,263,154	4	272	85	361
3	Hamilton	804,520	12	189	81	282
4	Lucas	436,393	4	196	62	262
5	Summit	541,824	7	147	42	196
6	Montgomery	535,846	5	109	32	146
7	Stark	375,432	6	114	26	146
8	Lorain	302,827	7	81	17	105
9	Trumbull	206,442	6	74	23	103
10	Lake	229,857	3	85	13	101
11	Butler	371,272	3	71	26	100
12	Mahoning	233,869	5	72	13	90
13	Licking	168,375	1	67	16	84
14	Clermont	200,218	2	66	8	76
15	Richland	121,773	2	52	17	71
16	Greene	163,204	1	51	16	68
17	Ashtabula	99,811	4	48	15	67
18	Muskingum	85,231	3	51	13	67
19	Warren	219,169	2	48	17	67
20	Clark	136,167	6	47	9	62
21	Erie	76,048	3	49	8	60
22	Portage	163,862	3	46	11	60
23	Columbiana	105,893	0	54	5	59
24	Allen	105,298	1	43	14	58
25	Delaware	184,979	3	42	12	57
26	Medina	174,915	1	42	13	56
27	Wood	129,264	1	44	10	55
28	Tuscarawas	92,672	3	40	9	52
29	Miami	103,439	2	34	12	48
30	Fairfield	148,867	1	35	11	47
31	Belmont	69,571	1	35	8	44
32	Ashland	53,043	3	33	2	38
33	Wayne	115,071	2	31	5	38
34	Sandusky	60,098	1	25	8	34
35	Scioto	78,153	1	27	6	34
36	Ross	77,910	0	25	8	33
37	Washington	61,310	0	29	4	33
38	Knox	60,810	0	23	9	32
39	Lawrence	61,917	1	26	5	32
40	Geauga	93,972	0	22	9	31

Rank	County	Population	Fatal Crashes	Injury Crashes	PDO Crashes	Total Crashes
41	Marion	65,905	1	23	7	31
42	Pickaway	56,304	1	24	6	31
43	Athens	64,681	1	24	5	30
44	Seneca	55,914	1	19	9	29
45	Hocking	28,665	0	26	2	28
46	Logan	45,481	1	20	6	27
47	Huron	58,889	1	18	5	24
48	Holmes	43,593	1	18	4	23
49	Jefferson	67,964	0	15	8	23
50	Union	53,306	0	17	6	23
51	Brown	44,264	0	21	1	22
52	Hancock	75,773	1	16	4	21
53	Preble	41,732	1	14	5	20
54	Darke	52,376	2	12	5	19
55	Shelby	49,192	1	15	3	19
56	Champaign	39,455	1	12	5	18
57	Coshocton	36,760	2	14	2	18
58	Fulton	42,488	2	15	1	18
59	Auglaize	45,920	1	13	3	17
60	Jackson	32,783	1	14	2	17
61	Carroll	28,275	0	12	4	16
62	Crawford	42,808	0	13	3	16
63	Perry	35,997	0	13	3	16
64	Gallia	30,621	0	11	4	15
65	Guernsey	39,636	0	9	6	15
66	Henry	28,092	0	14	1	15
67	Morrow	35,033	1	9	5	15
68	Williams	37,500	0	13	2	15
69	Clinton	41,945	1	12	1	14
70	Mercer	40,784	1	9	4	14
71	Madison	43,277	1	11	1	13
72	Monroe	14,585	1	10	2	13
73	Morgan	14,904	0	10	3	13
74	Defiance	38,532	0	9	3	12
75	Highland	43,299	1	10	1	12
76	Adams	28,105	2	8	1	11
77	Harrison	15,622	2	7	1	10
78	Ottawa	41,153	0	7	3	10
79	Pike	28,367	2	8	0	10
80	Meigs	23,496	1	6	1	8
81	Paulding	19,254	0	7	1	8
82	Putnam	34,088	0	7	1	8
83	Van Wert	28,459	0	5	2	7

Rank	County	Population	Fatal Crashes	Injury Crashes	PDO Crashes	Total Crashes
84	Hardin	31,641	0	5	1	6
85	Wyandot	22,447	0	6	0	6
86	Vinton	13,276	1	4	0	5
87	Fayette	28,800	1	3	0	4
88	Noble	14,628	0	1	0	1
	OHIO	11,570,808	156	3,425	930	4,511

Attachment J

Motorcycle Safety Strategic Planning Work Group

This work group was established in 2005 to provide input on development of the motorcycle safety strategic plan. The Ohio Department of Transportation (ODOT), the Ohio State Highway Patrol (OSHP), Miami University, motorcycle dealers, the American Motorcyclist Association (AMA), motorcyclist organizations, and motorcycle-related businesses will continue to participate in the meetings and assist with implementation of the strategic plan in FFY 2014. The group continues to meet twice a year; once prior to the riding season and again in the middle of the season. Topics discussed include: engineering issues, enforcement issues, current legislation, awareness and crash trends.

Below is the 2014 Media Plan. FFY 2015's media plan will be similar. Once the final comprehensive paid media plan is developed, it will be submitted to NHTSA for review and approval prior to implementation. The plan will be adjusted based upon feedback from NHTSA's media buyer, Ohio's current crash data and information received from the 2014 telephone survey analysis. The locations have been highlighted (beginning on page 205) to show the plan is designed to educate motorists in those jurisdictions where the incidence on motorcycle crashes is highest. The plan refers to cities; see the chart below for the county to compare with attachment I.

City	County
Cleveland	Cuyahoga
Columbus	Franklin
Cincinnati	Hamilton
Toledo	Lucas

Major metropolitan media markets cover the top 13 counties in attachment I.



Ohio Department of Public Safety January 2014-March 2015 Media Plans

Campaign	Flight	Media Budget
St. Patrick's Day	March 8-17, 2014	\$75,000
Click it or Ticket	May 12-26, 2014	\$500,000
Motorcycle		
Spring	April 14-May 11, 2014	\$250,000
Fall	August – October 2014	<u>\$80,000</u>
	-	\$330,000
1 st Half 2014		
Summer Impaired	June 23 – July 6, 2014	\$100,000
Seat Belt	March – June 2014	\$125,000
Alcohol	March – June 2014	<u>\$100,000</u>
		\$325,000
Fall Impaired	August 13-Sept 1, 2014	\$300,000
Holiday Impaired	December 10–31, 2014	\$100,000
2 nd Half 2014		
Seat Belt	July-December 2014	\$35,000
Alcohol	July-December 2014	<u>\$130,000</u>
		\$165,000
1 st Quarter 2015		
Super Bowl	January 1-SuperBowl 2015	\$130,000
-	Mid-Feb – March 17, 2015	
St. Patrick's Day		\$75,000
		\$205,000
GRAND TOTAL	January 2014-March 2015	\$2,000,000



Ohio Department of Public Safety

Media Recommendation "St. Patrick's Day" Drive Sober Campaign March 8 – 17, 2014

January 27, 2014

The following recommends a media investment strategy to support an advertising program on behalf of the Ohio Public Safety's "Saint Patrick's Day" campaign.

The general objective of the advertising program is create awareness of enforcement efforts to reduce impaired driving statewide leading up to and including the March 17th St. Patrick's Day celebrations.

<u>Givens</u>

The following parameters have been agreed to:

- The total budget will not exceed \$75,000
- The advertising should provide coverage throughout the state of Ohio
- Flight dates are Saturday, March 8 through Monday, March 17, 2014
- Creative units available include a: 30 television spot,:30 radio spot and 728x90 animated banners.
- PSA units (unpaid media) will be negotiated to at least match the paid schedule
- Media will complement the national NHTSA media buy once made available as best as possible.

Target Audience

The target audience has been identified as Men 18-34 years of age throughout the state of Ohio. Qualitative research information has generally identified the **younger men** (**16-24 years**) within this **demographic as the most "at risk" drivers and passengers.**

<u>Markets</u>

There are 9 television markets (Nielsen DMAs) that cover every county in Ohio.

The major markets of Cleveland (32%), Columbus (20%) and Cincinnati (20%) comprise <u>73%</u> of the television homes in Ohio. The smaller markets will only be included as budget permits since the national media plan provides umbrella throughout Ohio,

Media Strategy/Tactics

To extend the reach of the national media campaign, the majority of the budget will be focused on a media mix of television, radio and online/mobile advertising.

- <u>Television</u> is emotionally stimulating. It allows for the high degree of creativity; sight, sound and action necessary for influencing or shaping viewpoints and attitudes toward impaired driving. A statewide cable buy is recommended.
 - This medium will provide a good opportunity to extend the reach of this campaign in Ohio, both geographically and demographically.
 - <u>Cable Television</u> provides the best opportunity to deliver frequency of exposure to our target statewide in <u>local sports</u> programming on FOXSPORTSOHIO. Historically this regional sports network over delivers bonus airings and is not including in any national media plans. FSO has also been a good partner with the state in producing PSA's with their talent and the Reds. In 2013, they produced a CIOT PSA with Reds talent and a PSA for a free seat belt wrap giveaway at three Reds games. The wrap included the logo of all three entities. With a similar annual investment in 2014 we would anticipate a comparable promotion.
 - FOXSPORTSOHIO reaches 3.7 million homes in Ohio (with some additional coverage in northern Kentucky and South Indiana). This cable network broadcasts the Cleveland Cavaliers (NBA), Columbus Blue Jackets (NHL) and Cincinnati Reds (MLB) spring training games and associated programming. Additionally, statewide, it carries other

well-known pertinent programming for this target, such as coach's shows, automotive and other major local, regional and national sports events. 40 GRPS equates to approx. 42 pre/in/post games and 42 Bonus: 30's...

Television	Budget Recommended
FOXSPORTSOHIO	\$15,000

- <u>Radio</u> is an excellent support or reminder medium (since there can be no visual treatment). Radio is also a very effective means to reach a <u>"mobile"</u> audience – offering the potential to immediately impact or affect impaired driving behavior. It is efficiently priced to help build frequency in a selected "lifestyle" programming format in a market and provides an opportunity to participate in local promotions or advertise on regionally owned stations that may not be part of a national radio network. We recommend a combination of local spot market radio and ONN Network radio.
 - Radio spot buys (:30) are planned in the 3 major metro markets in Ohio. A 100 Total Paid GRP goal is recommended per market. The daypart mix planned is 25% Morning Drive; 25% Midday; 25% Afternoon Drive; 10% in Evenings and 15% on Weekends. Primary formats planned are Active Rock, Classic Rock and Sports.
 - ONN is a statewide news, weather and sports network with one or two affiliate (AM and/or FM) stations in small rural, medium and major markets in Ohio. ONN currently has 75+ radio station affiliates reaching over 1.1 million adults in all 88 counties in Ohio. Station formats cannot be cherry picked within the ONN Network. It is purchased as a whole and will provide broad coverage throughout the state. A majority of their affiliates are in small towns where their network station is the major, if not only, source of information for that community. Historically, this has been an efficient radio buy for Ohio Public Safety messages. A schedule of 15 spots over the flight week (M-Sa 6a-7p) and matching PSA schedule is recommended. Budget \$5,500.

Radio Market	Budget Recommended
Cincinnati	\$4,500
Cleveland	\$7,000
Columbus	\$6,500
ONN Network	\$5,500
Radio Total	\$23.500

- Digital advertising is recommended this year to support the national effort targeting the highest at risk segment of young men 18-34 with an emphasis on 16-24 throughout Ohio. As consumer acceptance of mobile ads continue to increase, a mixture of targeted display awareness banners (35-40%) and mobile (60-65%) are recommended. Tracking reports will be available to monitor and adjust this campaign. The plan (minimum 3.2 million impressions/\$35,000 budget) includes EA.com, ESPN.com and MobileFuse.com and Yahoo Mobile.
 - EA.com is #1 in mobile gaming. Mobile and Tablet banners and interstitials will run on Mobile, Tablet and DIGA (Digital In-Game ads) in contextually relevant games in Ohio.
 - ESPN.com is an American Sports portal covering the NFL, NBA, MLB, MLS and more. Desktop and Mobile ads will rotate run of network statewide.
 - MobileFuse.com is a premium Smartphone network that offers brand safe content as well as aggressive optimizations with sufficient inventory to run interstitial ads efficiently and as value added statewide.

- Yahoo Mobile available through Dispatch Digital provides the opportunity to reach users of Yahoo web pages on mobile devices. The agency recommends focusing on the major DMA markets of Cleveland, Columbus and Cincinnati.
- Creative recommended include a mixture of 300x50; 216x36; 168x28; 120x20; 728x90; 320x50; 924x50; 512x128; 512x512 as available by the state.

Media Budget: \$75,000

Following is a budget summary for the paid media schedule recommended for this campaign. It also includes a small contingency allowance for any production, traffic or other media requirements to meet our goals.

Media	Total Investment (\$)*
Television Regional Sports Cable	\$15,000
Radio Spot Radio Regional Network Radio	\$18,000 \$ 5,500
Digital	\$35,000
Contingency	\$ 1,500
GRAND TOTAL	\$75,000

*Includes Agency Fee

Client Approval: _____ Date: _____



Ohio Department of Public Safety

Media Recommendation "Click It or Ticket" (CIOT) Seat Belt Mobilization Campaign May 12-26, 2014

January 27, 2014

The following recommends a media investment strategy to support an advertising program on behalf of the Ohio Public Safety's seat belt campaign, *Click It or Ticket*.

The general objective of the advertising program is create awareness of the benefits of seat belt usage statewide at a sufficient level that will not only save lives and support enforcement efforts during a crackdown period in May, but will also provide measurable results of increased seat belt usage.

Givens

The following parameters have been agreed to:

- The total budget will not exceed \$500,000
- The advertising should provide coverage throughout the state of Ohio
- National mobilization flight weeks are May 12-26, 2014
- Creative units available include a: 30 television spot; :30 radio spot and :30 Hispanic versions of each
- PSA units (unpaid media) will be negotiated to at least match the paid schedule
- Media will compliment the national NHTSA media buy as best as possible
 - Historically, the NHTSA plan consists of Network Cable Television (60%), Network Radio (13%) and Digital (17%) media (online, videogames, etc.)
 - The agency assumes that a similar strategy will be executed in 2014
 - In previous years, NHTSA recommended no more than 200 GRPS per week in television and 150 GRPS per week in radio to support the national media weights.

Target Audience

The target audience has been identified as Men 18-34 years of age throughout the state of Ohio. Qualitative research information has generally identified the **younger men** (**16-24 years**) **within this demographic as the most "high risk" drivers and passengers.** These men are also less likely to use safety belts if they travel in pick-up trucks, consume alcohol, or ride at night time and/or are African American and Latino males.

Markets

There are 9 television markets (Nielsen DMAs) that cover every county in Ohio. The major markets of Cleveland (32%), Columbus (20%) and Cincinnati (20%) comprise <u>73%</u> of the television homes in Ohio. The smaller markets will only be included as budget permits since generally the national media plan will provide some exposure throughout Ohio.

Market	2014 TV Homes	% Ohio
Cincinnati	908,440	20%
Cleveland-Akron-Canton	1,484,530	32%
Columbus	928,530	20%
Major Markets	3,342,940	73%
Dayton	480,430	10%
Toledo	415,000	9%
Youngstown	261,300	6%
Lima	69,170	2%
Also covered by Dayton & Columbus		
Zanesville	33,150	1%
Also covered by Columbus		
Ohio Total	4,599,160	100%
Wheeling/Steubenville	135,430	
Est. 50% in Ohio Counties		

Media Strategy/Tactics

To extend the reach of the national media campaign, the media investment will include a broad media mix of:

- <u>Television</u> is emotionally stimulating. It allows for the high degree of creativity; sight, sound and action necessary for influencing or shaping viewpoints and attitudes toward seat belt safety. A combination of spot television and statewide cable is recommended.
 - This medium will provide a good opportunity to extend the reach of this campaign in Ohio, both geographically and demographically.
 - Dayparts and programming selected are those effective against our target, but generally not included in the national plan -Early Fringe (15%), Prime Access (15%), Prime Time (50%) and local Sports (20%). Generally the programming on the Independent stations will receive the heaviest emphasis for this young demo.

TV Market	Budget Recommended
Cincinnati	\$25,000
Cleveland	\$50,000
Columbus	\$25,000
Spot TV Total	\$100,000

• <u>Spot TV</u> is recommended at a paid level of 200 GRPS for the last 2 weeks of the mobilization period.

- <u>Cable Television</u> provides the best opportunity to deliver frequency of exposure to our target in <u>local sports</u> programming. Otherwise, the national buy usually provides strong coverage of all the networks appropriate for our target. (ESPN, FX, Comedy, etc.) Therefore, to extend the reach statewide and include the more rural areas that may not be reached through spot television, schedules on STO (Sportstime Ohio) and FOXSPORTSOHIO are recommended. These are regional sports networks not usually included in the NHTSA plan, but they are the primary carriers of the 2 major MLB teams in Ohio. Historically both sport networks <u>over</u> deliver bonus airings.
 - FOXSPORTSOHIO reaches 3.7 million homes in Ohio (with some additional coverage in northern Kentucky and South Indiana). This Fox cable network broadcasts the Cleveland Cavaliers and Cincinnati Reds (southern Ohio) games and associated programming. Additionally, statewide, it carries other well-known pertinent programming for this target, such as coach's shows, "The Final Score" and other major local, regional and national sports events. 70 GRPS are recommended. FSO has also been a good partner with the state in producing PSA's with their talent and the Reds. In 2013, they produced a CIOT PSA with Reds talent and a PSA for a free seat belt wrap giveaway at three Reds games. The wrap included the logo of all three entities. With a similar annual investment in 2014 we would anticipate a comparable promotion.
 - STO reaches 2.9 million homes in primarily Northern Ohio The network, owned & operated by the Cleveland Indians, includes not only Cleveland/Akron/Canton, but also homes in Toledo, Lima, Columbus, Zanesville, and Youngstown. Programming consists of pre/ingame/post Indians coverage as well as other local sports events or sports syndicated programs. There is also a partnership with local broadcast television partners (i.e. WKYC/NBC in Cleveland, WWHO Columbus,

WLIO Lima and WYFX Youngstown) for Indians game broadcasts. 50 GRPS are recommended.

• <u>Local Hispanic television</u> buys in Cleveland and Columbus will support the national network television overlay. These are the only markets with all Hispanic programming at this time to extend the reach to portion of the Latino population in Ohio.

Television	Budget Recommended
FOXSPORTSOHIO	\$25,500
STO	\$18,000
WQHS – Cleveland Hispanic	\$4,000
WCPX – Columbus Hispanic	\$2,500
Misc. TV Total	\$50,000

- <u>Radio</u> is an excellent support or reminder medium (since there can be no visual treatment). Radio is also a very effective means to reach a <u>"mobile"</u> audience – offering the potential to immediately impact or affect seat belt behavior. It is efficiently priced to help build frequency in a selected "lifestyle" programming format in a market and provides an opportunity to participate in local promotions or advertise on regionally owned stations that may not be part of a national radio network. We recommend a combination of local spot market radio, ONN Network radio, Hispanic radio to maximize reach and frequency.
 - Radio spot buys (:30) are planned in the major metro markets in Ohio. A 200 Total Paid GRP goal is recommended .The daypart mix planned is 25% Morning Drive; 40% Afternoon Drive; 20% in Evenings and 15% on Weekends. Primary formats planned are Rock, Alternative, Urban, and Country, as appropriate for each market.
 - ONN is a statewide news, weather and sports network with one or two affiliate (AM and/or FM) stations in small rural, medium and major markets in Ohio. ONN currently has 75+ radio station affiliates reaching over 1.1 million adults in all 88 counties in Ohio. Station formats cannot be cherry picked within the ONN Network. It is purchased as a whole and will provide umbrella coverage throughout the state. A majority of their affiliates are in small towns where their network station is the major, if not only, source of information for that community. Historically, this has been an efficient radio buy for Ohio Public Safety messages. A schedule of 25 spots (M-Sa 6a-7p) and matching PSA schedule is recommended.
 - Hispanic radio buys are recommended in the Cincinnati, Columbus and Cleveland markets. Since some of these stations only air Hispanic programming on the weekends, an investment of \$3,000 will be sufficient for this campaign period.

Radio Market	Budget Recommended
Cincinnati	\$9,000
Cleveland	\$15,000
Columbus	\$13,000
ONN Network	\$10,000
Hispanic	\$3,000
Radio Total	\$50,000

• Sports marketing partnerships with the Cincinnati Reds, Cleveland Indians, Columbus Clippers, Toledo Mudhens and Columbus Crew are also recommended to support the CIOT campaign. The agency will endeavor to renew each of these at no rate increase over previous

0

years. They generally include a strong radio component, as well as, interior and exterior signage. The geographic coverage for the teams includes a network of stations in the region that extend beyond just the metro market that the team primarily serves.

- The Cincinnati Reds (MLB) buy includes: 30 spots, live drop-in billboards in WLW locally and their radio network in pre, in-game, and post game broadcasts. Also included are home plate signs (with television broadcast visibility) and other signage throughout the park. A separate agreement with WLW includes a 3x/week morning drive sponsorship with the voices of the Reds "Tom and Marty Brennaman Report".
 - \$60,500 Cincinnati Reds
 - \$17,500 WLW
- The Cleveland Indians (MLB) buy includes a :30 spot and open/close billboards in pre/in/post game coverage on WTAM radio and its regional Northeast Ohio radio network. Additional exposure includes 2 spots per week in the local Tribe Talk radio program and Stadium Scoreboard feature and PA messaging and Home Plate signage for 2 selected games in May.
 - \$31,000 Cleveland Indians
- The Columbus Clippers include a :30 radio spot in/post games on WMNI. This minor league team also includes concourse signs, program ad, and video board signage at the stadium. A television spot is also aired on the closed circuit televisions for home games.
 - \$12,850 Columbus Clippers
- The Columbus Crew (MLS) includes four :30 (or two :60) spots in each of their Spanish radio soccer game broadcasts, as well as signage at the stadium gates and traffic exits.
 - \$7,750 Columbus Crew
- The Toledo Mudhens minor league baseball team has created four ballpark exit gate signs and includes seat belt safety public service announcements, LED ribbon and video boards within their stadium during home games.
 - \$4,200 Toledo Mudhens

	Budget Recommended
Reds & WLW	\$78,000.00
Indians	\$ 3,000.00
Mudhens	\$ 4,200.00
Clippers	\$12,850.00
Crew	\$ 7,750.00
Sports Marketing Total	\$133,800.00

0

- Digital advertising is recommended this year to support the national effort targeting the highest at risk segment of young men 18-34 with an emphasis on 16-24 throughout Ohio. As consumer acceptance of mobile ads continue to increase, a mixture of targeted display awareness banners (35-40%) and mobile (60-65%) are recommended. Tracking reports will be available to monitor and adjust this campaign. The plan (minimum 8 million impressions/\$85,000 budget) includes EA.com, ESPN.com and MobileFuse.com and Yahoo Mobile.
 - EA.com is #1 in mobile gaming. Mobile and Tablet banners and interstitials will run on Mobile, Tablet and DIGA (Digital In-Game ads) in contextually relevant games in Ohio.

- ESPN.com is an American Sports portal covering the NFL, NBA, MLB, MLS and more. Desktop and Mobile ads will rotate run of network statewide.
- MobileFuse.com is a premium Smartphone network that offers brand safe content as well as aggressive optimizations with sufficient inventory to run interstitial ads efficiently and as value added statewide.
- Yahoo Mobile available through Dispatch Digital provides the opportunity to reach users of Yahoo web pages on mobile devices. The agency recommends focusing on the major DMA markets of Cleveland, Columbus and Cincinnati.
- Creative recommended include a mixture of 300x50; 216x36; 168x28; 120x20; 728x90; 320x50; 924x50; 512x128; 512x512 as available by the state.
- <u>Non-traditional</u> advertising is also recommended as part of this campaign.
 - A combination of rural movie theatre ads, inserts in monthly paychecks stubs and GSTV gas station TV ads have been positively received in the past and is recommended to continue in 2014. We expect to hold the same rates as the past several years.
 - A media buy in <u>movie theaters</u> in key rural counties statewide will also help to extend this message to this young male target. As executed the last couple years, this "rural" movie theater campaign will include a :30 spot before every film in theaters. The target counties include Athens, Belmont, Erie, Knox, Pickaway, Preble, Richland, Ross, Sandusky, Seneca, Shelby, Trumbull, Tuscarawas, Washington, Wayne and Wood. May is also has high potential for new action based movies introduced for the summer.
 - We also recommend advertising on 299,000 payroll paychecks in Ohio that are distributed to hourly employers of Kroger and temporary staffing companies (i.e. Tempay, Inc., Payroll Solutions, Reserve Staff, CBS Staffing, I Force, Staffmark).. The employee demographics for these hourly employees are overwhelmingly young workers on a weekly pay cycle. (19% are ages 16-20, 44% are 21-30, 21% 31-40, 9% 41-55, and 7% 55+). Through the same firm, we have the opportunity to advertise on 76,000 inserts in the monthly billing to Ohio Safe Auto Car Insurance. Since these consumers are usually "minimal" car insurance customers it also appears to be well targeted opportunity. As added value, Ohio Public Safety will receive a no charge quarter page ads in June.
 - GSTV broadcasts television news programming on the pumps at select gas stations throughout the state of Ohio. This form of advertising is very pertinent as drivers are at the pump when viewing this safety message. An adjacency to sports (ESPN) programming will help to target more male than female drivers. As station agreements have changed from 2013, a proposal will be developed for review and client approval at a \$10,000 budget level. In 2013 television advertising was available in Speedway stations in Cleveland, Cincinnati and Dayton. A \$10,000 is expected to deliver at least 2 gas stations per market or 59 screens.

Media Budget: \$500,000

Following is a budget summary for the paid media schedule recommended for this major campaign. A contingency budget is included to accommodate any production, traffic or other media opportunities/ goal requirements.

Media	Total Investment (\$)*
Television	
Spot TV	\$100,000.00
Regional Sports Cable	\$43,500.00
Hispanic TV	\$6,500.00
Radio	
Spot Radio	\$50,000.00
Network, Hispanic	\$13,000.00
Sports Marketing	\$133,800.00
Digital	\$85,000.00
Non-Traditional	
Movies	\$44,000.00
Payday Perx	\$20,900.00
GSTV	\$10,000.00
Contingency	\$ 6,300.00
GRAND TOTAL	\$500,000.00

*Includes Agency Fee

Client Approval: _____ Date: _____



Ohio Department of Public Safety

Media Recommendation Spring & Fall Motorcycle Safety Campaigns *April - October 2014*

January 27, 2014

The following recommends a media investment strategy to support an advertising program on behalf of the Ohio Public Safety's motorcycle campaign.

The general objective of the advertising program is to remind motorcyclists to ride the road safely throughout the motorcycle riding season in Ohio.

Givens

The following parameters have been agreed to:

- To avoid overlap of important national safety initiatives, the CIOT seat belt safety weeks at the end of May will be excluded for any broadcast plans, as well as, the impaired driving campaign weeks before the July 4th and Labor Day holidays.
 - The total budget will not exceed \$250,000 to "introduce" the campaign in the spring/early summer.
 - An additional "sustaining" budget of \$80,000 will be allocated by Ohio Public Safety to support this campaign in the fall.
- As research is available, statewide coverage is optimal with a focus on "hot spots" throughout the state where the incidences of motorcycle crash and fatality accidents are highest.
- Creative units available include a : 30 television spots, :30 radio spots: outdoor billboards and Full Page/4 Color magazine ads.
- The target audience is Men 18-54 years old who ride motorcycles
- PSA units (unpaid media) will be negotiated to match (1:1 or better) the paid schedules

Media Strategy/Tactics

The agency recommends a media mix of statewide cable/radio networks; spot radio; Ohio motorcycle magazine ads, billboards and truck ads in key high fatality regions or counties. This strategy is consistent with recent years.

<u>Television</u> is emotionally stimulating. It allows for the high degree of creativity; sight, sound and action necessary for influencing or shaping viewpoints and attitudes toward motorcycle safety.

- A combination of the two statewide sports cable television <u>networks</u> are recommended to provide the demographic and geographic coverage to metro and rural areas throughout Ohio.
 - FOXSPORTSOHIO reaches 3.7 million homes in Ohio (with some additional coverage in northern Kentucky and South Indiana). This cable network broadcasts Cincinnati Reds (southern/central Ohio) programming as well as other well-known pertinent programming for this target. FSO has also been a good partner with the state in producing PSA's with their talent and the Reds. In 2013, they produced a CIOT PSA with Reds talent and a PSA for a free seat belt wrap giveaway at three Reds games. The wrap included the logo of all three entities. With a similar annual investment in 2014 we would anticipate a comparable promotion.
 - For the April to mid-May Spring period, we expect to duplicate the successful plans executed the last few years on FOXSPORTSOHIO which included:
 - 125 GRPS delivered 40 in game :30 Reds spots and 40 post game spots in the games; a "matching" bank of 80 :30 spots; 25 Reds in-game billboards and a pre-produced interview with Reds host and an Ohio spokesperson.
 - For the Fall period beginning in August, FOXSPORTSOHIO included
 - 30 in game :30 Reds spots and 30 post game spots; a "matching" bank of 60 :30 spots (80 GRPS) FFY2015 Highway Safety Plan
 205

- STO reaches 2.7 million homes in primarily Northern Ohio. The network's coverage includes not only Cleveland, but also homes in Toledo, Lima, Columbus, Zanesville, and Youngstown. Programming consists of pre and post Indians game broadcasts as well as other local sports events or sports syndicated programs.
 - Similar to the last couple years, the April-mid-May Spring campaign on STO will include:
 - 17 Indians in-game :30 spots (approx. 1x per each game broadcast during that period) and 22 Bruce Drennan "All Bets are Off" <u>live</u> reads (which are usually stretched out to provide more value than a :30 spot). This program is daily from 4pm-6pm. The host announcer is a motorcycle enthusiast and supporter of motorcycle safety, reflected in his live reads. A "matching" bank of :30 spots will run ROS throughout other STO evening programming. Est. 70 GRPS

0			
Cable Television	Spring 2014	Fall 2014	Total
FOXSPORTSOHIO	\$50,000	\$33,000	\$88,000
STO	\$25,000		\$25,000
Total	\$75,000	\$33,000	\$113,000

• <u>Radio</u> is an excellent support or reminder medium (since there can be no visual treatment). It is efficiently priced to help build frequency in a selected "lifestyle" programming format in a market. We recommend a combination of ONN Network radio for statewide rural reach and local spot market radio.

 \cap

- ONN is a statewide news, weather and sports network with one or two affiliate (AM and/or FM) stations in small rural, medium and major markets in Ohio. ONN currently has 75+ radio station affiliates reaching over 1.1 million adults in all 88 counties in Ohio. A majority of their affiliates are in small towns where their network station is the major, if not only, source of information for that community. It is assumed also that there are many potential motorcyclists that reside in the city, but are weekend warriors who ride away from the city at any opportunity. Historically, this has been an efficient radio buy for Ohio Public Safety messages. For the Spring period, we recommend a schedule of 30 :30 spots (\$15,000) and a sustaining schedule of 25 :30 paid spots in the Fall (\$10,000). Schedules will be matched at least 1:1 and value added online extension may be considered.
- Radio spot buys (:30) are planned in the 3 major metro markets. In 2011, the major metros of Cleveland/Akron, Columbus and Cincinnati each had a significant number of "hot spots" identified within their coverage area. Pending 2014 research on the target counties, the markets and budgets recommended in the spot radio buy may be re-visited. Spot radio will be implemented during the spring introductory period only (April). Primary formats considered are Classic Rock, Sports and Country, as appropriate for each market. Promotions and/or online extensions (i.e. the "Hog Report" on the Akron country station) will be explored in 2014 also. 150 total GRPS per market are recommended in April.

Radio	Spring 2014	Fall 2014	Total
ONN Network	\$15,000.00	\$10,000.00	\$25,000.00
Cincinnati	\$ 7,000.00	0	\$7,000.00
Cleveland/Akron	\$13,000.00	0	\$13,000.00
Columbus	\$10,000.00	0	\$10,000.00
Total	\$45,000.00	\$10,000	\$55,000.00

- Through it's larger than life graphic opportunities, <u>out of home</u> advertising provides the opportunity to remind or impact motorcyclists' driving behavior as they are on the road throughout the motorcycle season.
 - We recommend a 3 month campaign (begins mid-April) of 30 sheet posters for the introductory phase of this plan.
 - For the "sustaining" campaign, we recommend that the billboards in each county be reduced at least 50% from the introductory period and continued from August through October (3 months).
 - The outdoor campaign will provide ongoing awareness from April to September in key locations. Actual poster street locations or maps will be provided for the client's approval near the posting date each month. The paid locations will be matched with as many billboards as possible depending upon availability and the amount of additional posters that the state is willing to print and ship. The estimates will include producing posters for a sufficient matching campaign. Once the key geographies are identified for this campaign, the outdoor billboards will be an effective media for pinpointing messages as best as possible to locations as near as possible to troublesome crash sites. Based on expenditures last year, the agency has allocated a budget of <u>\$56,500</u> for spring and <u>\$34,500</u> for the fall sustaining period.
 - Truck Tail backs is recommended on trucks travelling targeted and major interstates in Ohio. The maximum investment recommended is \$21,000. Within this budget, we expect at least 15 trucks for 2 months paid (April/May) and matching no charge 2 months (June/July).
- <u>Digital</u> advertising is recommended this year to support the national effort targeting the highest at risk segment of young men 18-34 with an emphasis on 16-24 throughout Ohio. As consumer acceptance of mobile ads continue to increase, a mixture of targeted display awareness banners (35-40%) and mobile (60-65%) are recommended. Tracking reports will be available to monitor and adjust this campaign. The plan (minimum 4.5 million impressions/\$50,000 budget) includes EA.com, ESPN.com and MobileFuse.com and Yahoo Mobile.
 - EA.com is #1 in mobile gaming. Mobile and Tablet banners and interstitials will run on Mobile, Tablet and DIGA (Digital In-Game ads) in contextually relevant games in Ohio.
 - ESPN.com is an American Sports portal covering the NFL, NBA, MLB, MLS and more. Desktop and Mobile ads will rotate run of network statewide.
 - MobileFuse.com is a premium Smartphone network that offers brand safe content as well as aggressive optimizations with sufficient inventory to run interstitial ads efficiently and as value added statewide.
 - Yahoo Mobile available through Dispatch Digital provides the opportunity to reach users of Yahoo web pages on mobile devices. The agency recommends focusing on the major DMA markets of Cleveland, Columbus and Cincinnati.
 - Creative recommended include a mixture of 300x50; 216x36; 168x28; 120x20; 728x90; 320x50; 924x50; 512x128; 512x512 as available by the state.
- <u>Magazine</u> advertising in the statewide publication, *Ridin'On*, is recommended. Field research indicates that magazines are well read by motorcycle enthusiasts in Ohio. Bonus editorial, club coverage and or other marketing opportunities will be explored. A magazine also offers a long shelf life and potential for high pass along readership.
 - *Ridin' On* is a free monthly magazine that focuses on all aspects of the motorcycle riding community, covering local stories and related events throughout the region (Ohio, Kentucky, E. Indiana, W. Pennsylvania and N. W. Virginia). Nearly 20,000 copies are distributed through a network of 850 locations includes motorcycle dealers, FFY2015 Highway Safety Plan 207

cycle shops and motorcycle businesses. This is a nice quality magazine published on color glossy paper stock, 8.25" x 10.75" format. Space and material deadlines are one month prior to the issue date. The April issue deadline is March 10th. The agency intends to secure the same rate as heavily discounted since 2011 for 3 ads in the Spring (April, May, June)_and 3 more ads in the sustaining period (July, August, Sept.)

Summary

Following is a budget summary for the paid media schedule recommended for the spring and Fall Motorcycle campaigns

Budget: \$330,000

Media	Spring 2014	Fall 2014	TOTAL
			Motorcycle
			2014
Cable Television	\$75,000	\$33,000	\$113,000
Radio	\$45,000	\$10,000	\$55,000
Digital	\$50,000	0	\$50,000
Out of Home	\$77,500	\$34,500	\$112,000
Magazine	\$2,500	\$2,500	\$ 5,000
GRAND TOTAL	\$250,00.00	\$80,000.00	\$330,000.00

*Includes Agency Fee

Client Approval: _____ Date: _____



Ohio Department of Public Safety

Media Recommendation 1st Half 2014 "Sustained" Media January – June 2014

Includes Summer Impaired Driving Campaign June 23-July 6, 2014

> Submitted: January 27, 2014

A budget for "sustaining" media in the 1st half 2014 will include the Summer Impaired Driving Campaign, <u>as well as</u>, other seat belt and alcohol impaired driving opportunities that will extend awareness beyond the major NHTSA campaigns windows.

SUMMER IMPAIRED DRIVING CAMPAIGN

The following recommends a media investment strategy to support an advertising program on behalf of the Ohio Public Safety's alcohol safety campaign through the July 4th holiday.

Givens

The following parameters have been agreed to:

- The budget goal is no more than \$100,000.
- The advertising should provide coverage statewide as affordable
- NHTSA Flight weeks are Monday, June 23– July 6, 2014
 - Paid advertising through June 30^{th} end of client fiscal year.
 - No charge PSAs to carry campaign through July 6^{th} end date.
- Creative units available are :30 English and :30 Hispanic radio spots.
- The target audience is Men 21-34 years
- PSA units (unpaid media) should match on 1:1 basis (or better).

Media Tactics

- <u>Radio</u> is an excellent frequency or reminder medium in the summer. Radio is also a very effective means to <u>reach a "mobile"</u> audience offering the potential to immediately impact behavior in regards to drinking and driving.
 - Radio buys (:30) will be planned with a daypart mix of 30% Morning Drive; 10% Midday; 40% Afternoon Drive; 10% in Evenings and 10% on Weekends. Primary formats planned are Rock, Alternative, Rhythmic & Contemporary Hits, Sports and Country, as appropriate for each market. The markets are the top 3 populated metro markets in Ohio: Cincinnati, Cleveland, and Columbus. 175 paid GRPS are recommended. Additionally, stations with Latino programming will be included within the spot radio budget.
 - ONN is a statewide news, weather and sports network with one or two affiliate (AM and/or FM) stations in small rural, medium and major markets in Ohio. ONN currently has 75+ radio station affiliates reaching over 1.1 million adults in all 88 counties in Ohio. A majority of their affiliates are in small towns where their network station is the major, if not only, source of information for that community. Historically, this has been an efficient radio buy for Ohio Public Safety messages. A one week schedule (12 paid spots) will be matched at least 1:1.

Radio	Budget Recommended
Cincinnati	\$8,000
Cleveland	\$13,500
Columbus	\$12,000
ONN Network	\$4,500
Hispanic	\$2,000
TOTAL	\$40,000

• There are two statewide television sports networks that broadcast MLB games. The agency recommends an investment in both FOXSPORTSOHIO and STO. FSO has been a good partner with the state in producing promotions and PSA's with their on-air talent and the Reds. In 2013, they produced a CIOT PSA with Reds talent and a PSA for a free seat belt wrap

giveaway at three Reds games. The wrap included the logo of all three entities. With a similar annual investment in 2014 we would anticipate a comparable promotion and perhaps include a promotion and PSA this year focused on impaired driving. FSO purchased STO last year, but at this time the sales departments are still separate. We anticipate that they will merge by mid-year and we can extend a value added promotion to northern Ohio through STO.

- .A budget of \$20,000 between the two (\$10,500 FOXSPORTSOHIO/\$9,500 STO) will be sufficient for this short time period at the end of June.
- In Cleveland, there are 165 free-standing and backlit kiosks available. This opportunity is not available in other Ohio markets. The agency recommends targeting sports arena and bar/nightlife districts, which includes 7 locations in the "warehouse" district, 2 locations in the "tower city" district and 11 locations in the "Gateway" district (Progressive Field & Q Arena). The kiosks are 3 sided with an informational city map on one face and advertising posters on the other 2 faces. The average daily circulation is estimated to be 25,000 per face. The agency intends to negotiate the same rate as allocated since 2010, which included a 20% discount to book 3 periods in advance. The 3 periods recommended line up with national "impaired driving" periods June 7-July 5 (bonus July 5-August 8); August 9-September 5 (bonus September 6-October 3); and December 6 January 12 (bonus November 8-December 5). The annual cost of 20 locations is \$16,800 and will be equally divided between the Summer, Fall and Holiday Impaired campaigns.
- Digital advertising is recommended this year to support the national effort targeting the highest at risk segment of young men 18-34 with an emphasis on 16-24 throughout Ohio. As consumer acceptance of mobile ads continue to increase, a mixture of targeted display awareness banners (35-40%) and mobile (60-65%) are recommended. Tracking reports will be available to monitor and adjust this campaign. The plan (minimum 2.5 million impressions/\$30,000 budget) includes EA.com, ESPN.com and MobileFuse.com and Yahoo Mobile.
 - EA.com is #1 in mobile gaming. Mobile and Tablet banners and interstitials will run on Mobile, Tablet and DIGA (Digital In-Game ads) in contextually relevant games in Ohio.
 - ESPN.com is an American Sports portal covering the NFL, NBA, MLB, MLS and more. Desktop and Mobile ads will rotate run of network statewide.
 - MobileFuse.com is a premium Smartphone network that offers brand safe content as well as aggressive optimizations with sufficient inventory to run interstitial ads efficiently and as value added statewide.
 - Yahoo Mobile available through Dispatch Digital provides the opportunity to reach users of Yahoo web pages on mobile devices. The agency recommends focusing on the major DMA markets of Cleveland, Columbus and Cincinnati.
 - Creative recommended include a mixture of 300x50; 216x36; 168x28; 120x20; 728x90; 320x50; 924x50; 512x128; 512x512 as available by the state.
- Digital advertising is recommended this year to support the national effort targeting the highest at risk segment of young men 18-34 with an emphasis on 16-24 throughout Ohio. As consumer acceptance of mobile ads continue to increase, a mixture of targeted display awareness banners (35-40%) and mobile (60-65%) are recommended. Tracking reports will be available to monitor and adjust this campaign. The plan (minimum 2.7 million impressions/\$3,000 budget) includes EA.com, ESPN.com and MobileFuse.com and Yahoo Mobile.
 - EA.com is #1 in mobile gaming. Mobile and Tablet banners and interstitials will run on Mobile, Tablet and DIGA (Digital In-Game ads) in contextually relevant games in Ohio.
 - ESPN.com is an American Sports portal covering the NFL, NBA, MLB, MLS and more. Desktop and Mobile ads will rotate run of network statewide.

- MobileFuse.com is a premium Smartphone network that offers brand safe content as well as aggressive optimizations with sufficient inventory to run interstitial ads efficiently and as value added statewide.
- Yahoo Mobile available through Dispatch Digital provides the opportunity to reach users of Yahoo web pages on mobile devices. The agency recommends focusing on the major DMA markets of Cleveland, Columbus and Cincinnati.
- Creative recommended include a mixture of 300x50; 216x36; 168x28; 120x20; 728x90; 320x50; 924x50; 512x128; 512x512 as available by the state.

Summer Impaired Driving Media Budget

MEDIA	BUDGET*
RADIO (:30)	\$40,000.00
FOXSPORTSOHIO & STO Network Cable TV	\$20,000.00
Cleveland Downtown Kiosks	\$5,600.00
Digital	\$30,000.00
GRAND TOTAL	\$100,000.00

*Budget investment includes agency fee.

NON TRADITIONAL

The agency also recommends several "NON TRADITIONAL" local advertising opportunities for Ohio Public Safety for the remainder of this budget to supplement the national advertising campaigns. The media recommended has been proven in the past and rates are expected to remain consistent with 2013.

SEAT BELT MESSAGING

• HUDDLE TICKETS \$67,000

 Huddle High Schools, Inc. distributes high school tickets for regular season events (sports, plays, etc.) for high schools throughout Ohio. Last year Ohio Public Safety cosponsored 137 high schools (2 million ticket backs) in southeast Ohio, Columbus and Cleveland markets with a <u>seat belt safety</u> message during the school year. We would expect to execute the same program in 2014 at no increase in the rate.

• MOORE BUS SHELTERS - \$35,000

• The agency recommends continuation of the 50 rural bus shelter locations statewide. The current creative is "<u>Buckle up</u> in your truck". 25 of the signs were "refreshed" last year. This budget includes an opportunity to refresh or change the message on the remaining 25 shelters.

• GSTV - \$12,000.00

 Gas Station Television Advertising is available in Speedway stations in Cleveland, Cincinnati and Dayton. A :30 <u>seat belt</u> television commercial airs at the pump as the broadcast delivers news programming. A \$12,000 will yield approximately 8 gas stations, 62 screens and an adjacency to ESPN sports programming. These funds would extend the reach of the CIOT campaign with GSTV.

• CINCINNATI REDS \$11,000

• The sports marketing partnership negotiated for the CIOT campaign includes the opportunity to use their broadcast talent for PSA messaging and a car seat promotion for a "talent" and promotion fee of \$11,000.

IMPAIRED DRIVING MESSAGES (ALCOHOL)

• ICE BOX WRAPS \$31,000

• AllOver Media provides an opportunity for an alcohol message on "frozen" billboards in targeted gas station locations in Ohio. Ice Box wraps are roughly 8'x4'x4" and

present a dramatic message regarding alcohol safety while driving to consumers as they are in their car or truck. Their research indicates that consumers spend 3-5 minutes at the gas pump per visit and 67.3% visit their local station 4x per month. The negotiated proposal last year for \$31,000 in 2013 included 15 ice boxes in high traffic locations and an additional 10 ice boxes at selected marinas. A 3month paid commitment also included bonus door clings (6"x6") at each of the stations selected and a bonus 4th month. Many of the ice boxes remain wrapped longer than 4 months, but that cannot be guaranteed.

• BUS/TRANSIT ADVERTISING \$33,000

The agency recommends Bus Transit advertising in Cleveland in 2014. (Neither Cincinnati or Columbus will accept state advertising). Bus tail signs (back of busses) are impactful in reaching drivers in traffic and on highways in Cleveland. RTA advertising may help to increase exposure in lower income areas and major sports and casino complexes in and surrounding the major metros. The movement, size and color are difficult to ignore and it has the potential to touch many people in different places at different times. We estimate 40 Busses over two months with an impaired driving message. Similar to last year, it is expected that they will match this paid buy with backlit dioramas in the Tower City, Quicken Loans Arena and Jacobs Field.

• TRUCK ADVERTISING \$15,000

• Truck Tail backs is recommended on trucks travelling targeted and major interstates in Ohio. The agency suggests extending the Motorcycle message initiated in the Spring Motorcycle safety campaign or a Drive Sober message. The maximum investment recommended is \$15,000. Within this budget, we expect at least 10 more trucks.

• CINCINNATI REDS \$21,000

• An opportunity to partner with Kroger is currently in development. The agency recommends reserving these funds to encourage further discussion in the upcoming months. Once details are refined, a proposal will be submitted to the client for final review and approval.

1 ST HALF SUSTAINED MEDIA		BUDGET*
Summer Impaired Driving Campaign	Alcohol	\$100,000.00
Huddle Tickets	Seat Belt	\$67,000.00
Moore Bus Shelters	Seat Belt	\$35,000.00
Gas Station Advertising	Seat Belt	\$12,000.00
Cincinnati Reds PSA	Seat Belt	\$11,000.00
Ice Box Wraps	Alcohol	\$31,000.00
Trucks	Alcohol	\$15,000.00
Transit Advertising	Alcohol	\$33,000.00
Cincinnati Reds	Alcohol	\$21,000.00
GRAND TOTAL		\$325,000.00

*Budget investment includes agency fee



Ohio Public Safety

Media Recommendation Fall Impaired Driving Campaign August 13 – September 1, 2014

> Submitted: January 27, 2014

The following recommends a media investment strategy to support an advertising program on behalf of the Ohio Public Safety's Impaired Driving campaign during the August – September 2014 national mobilization period.

Givens

The following parameters have been agreed to:

- The total budget will not exceed \$300,000
- The advertising should provide broadcast coverage statewide
- Flight weeks are August 13 through September 1, 2014
- Creative units available include a: 30 television spot, : 30 English radio spots and :30 Hispanic radio spot
- The target audience is Men 18-34 years
- PSA units (unpaid media) should match on a 1:1 basis (or better) and will be scheduled within the flight as much as possible
- Media will compliment NHTSA media efforts

Media Tactics

- <u>Radio</u> is an excellent frequency or reminder medium (since there can be no visual treatment) to the television efforts executed by NHTSA. Radio is also a very effective means to <u>reach a "mobile"</u> audience offering the potential to immediately impact behavior in regards to drinking and driving.
 - Radio buys (:30) will be planned with a daypart mix of 30% Morning Drive; 10% Midday; 40% Afternoon Drive; 10% in Evenings and 10% on Weekends. Primary formats planned are Rock, Alternative, Rhythmic & Contemporary Hits, Sports and Country, as appropriate for each of the Ohio markets. A paid GRP level of 100 GRPS is recommended for Cleveland, Cincinnati, and Columbus.
 - ONN is a statewide news, weather and sports network with one or two affiliate (AM and/or FM) stations in small rural, medium and major markets in Ohio. ONN currently has 75+ radio station affiliates reaching over 1.1 million adults in all 88 counties in Ohio. Station formats cannot be cherry picked within the ONN Network. It is purchased as a whole and will provide umbrella coverage throughout the state. A majority of their affiliates are in small towns where their network station is the major, if not only, source of information for that community. Historically, this has been an efficient radio buy for Ohio Public Safety messages. A minimum schedule of 12 spots per week (Mon-Sat) for 2 weeks and matching PSA schedule for \$8,500 is recommended.
 - A Hispanic radio buy (:30) is recommended on stations that include Latino programming either 24/7 or on weekends. A maximum of \$3,000 would be required for this effort in Cleveland, Columbus, and Cincinnati.

C	٦	

Radio Markets	Budget Recommendation
Cincinnati	\$4,500.00
Cleveland	\$7,500.00
Columbus	\$6,500.00
ONN Network	\$8,500.00
Hispanic	\$3,000.00
TOTAL	\$30,000.00

- It is understood that <u>television</u> plays a major role in the NHTSA campaign during this period. Therefore, we do not recommend a spot television buy. However, we do recommend statewide <u>sports</u> cable buys and sports marketing sponsorships that include Ohio NFL team televised preseason games as follows:
 - There are two statewide TV sports networks that will broadcast the MLB. We recommend an investment of <u>\$15,000</u> on FOXSPORTSOHIO (home of the Reds); and <u>\$10,000</u> on STO (home of the Indians). Buys will not be isolated to the MLB baseball games, but will also include other programming throughout the weeks of the flight, such as NASCAR races, coach's shows and other sports entertainment programs. FSO has been a good partner with the state in producing promotions and PSA's with their on-air talent and the Reds. In 2013, they produced a CIOT PSA with Reds talent and a PSA for a free seat belt wrap giveaway at three Reds games. The wrap included the logo of all three entities. With a similar annual investment in 2014 we would anticipate a comparable promotion and perhaps include a promotion and PSA this year focused on impaired driving. FSO purchased STO last year, but at this time the sales departments are still separate. We anticipate that they will merge by mid-year and we can extend a value added promotion to northern Ohio through STO.
- o Sports Marketing partnerships

Pre-season Football is underway during this time frame. Therefore, media and in stadium involvement is very appropriate for a responsible alcohol campaign with the Cleveland Browns, Cincinnati Bengals and Ohio State University. The combination of all 3 teams will reach fans throughout Ohio via their flagship stations, network affiliates and stadium home game attendance. The recommended investment will be no more than investments in past years and all teams have incorporated matching value added elements in their packages which are generally extensions beyond pre-season.

- A Bengals buy includes television, print and stadium signage. They also have the ability in 2014 to incorporate radio, so the current buy may be tweaked moving forward.
 - Full page ad in the program
 - One :30 TV spots and 1 drop-in in each preseason telecast and one :30 in each of 6 "Bengals Weekly" weekend programs.
 - Two :30's on internal television monitors during all games; Two minutes of LED sideline 4th quarter signage for all games; Concession stand message for one game, exterior stadium signage and an effort to air additional PSA announcements as available.
 - The Bengals have also partnered with the state in the past with providing spokespersons for PSAs.
- The Browns buy includes television, radio, stadium signage and digital.
 - 2:30's in each of 3 televised pre-season, pre-game shows and an on field graphic in-game for each of 3 preseason games. (Equated to 37 seconds of TV exposure per game last year)
 - Ten :30 <u>network</u> radio spots in the pre-game radio programming. And a radio PSA recorded by Browns player, Cameron Jordan.
 - 200,000 impressions on their website
 - Exterior stadium signage.
- The Ohio State University Football buy includes statewide network radio, and scoreboard messages.
 - One :30 pre-game and one :30 post game radio spot in the IMG radio network for all regular games. (Bowl games are not included.) In game live reads in the first half and fourth quarter of each game.

• \Post-game scoreboard message at each home game.

0		
	FOXSPORTSOHIO	\$15,000
	STO	\$10,000
	Cleveland Browns	\$62,000
	Cincinnati Bengals	\$61,000
	OSU Football	\$58,000
	TOTAL	\$206,000.00

- Digital advertising is recommended this year to support the national effort targeting the highest at risk segment of young men 18-34 with an emphasis on 16-24 throughout Ohio. As consumer acceptance of mobile ads continue to increase, a mixture of targeted display awareness banners (35-40%) and mobile (60-65%) are recommended. Tracking reports will be available to monitor and adjust this campaign. The plan (minimum 3.2 million impressions/\$35,000 budget) includes EA.com, ESPN.com and MobileFuse.com and Yahoo Mobile.
 - EA.com is #1 in mobile gaming. Mobile and Tablet banners and interstitials will run on Mobile, Tablet and DIGA (Digital In-Game ads) in contextually relevant games in Ohio.
 - ESPN.com is an American Sports portal covering the NFL, NBA, MLB, MLS and more. Desktop and Mobile ads will rotate run of network statewide.
 - MobileFuse.com is a premium Smartphone network that offers brand safe content as well as aggressive optimizations with sufficient inventory to run interstitial ads efficiently and as value added statewide.
 - Yahoo Mobile available through Dispatch Digital provides the opportunity to reach users of Yahoo web pages on mobile devices. The agency recommends focusing on the major DMA markets of Cleveland, Columbus and Cincinnati.
 - Creative recommended include a mixture of 300x50; 216x36; 168x28; 120x20; 728x90; 320x50; 924x50; 512x128; 512x512 as available by the state..
- <u>Non-traditional</u> advertising recommendations include the statement stuffers as executed in the past and Kiosk advertising in high traffic downtown Cleveland sports and bar areas.
 - Continue advertising on 299,000 payroll paychecks in Ohio that are distributed to hourly employers of Kroger and temporary staffing companies (i.e. Tempay, Inc., , Payroll Solutions, Reserve Staff, CBS Staffing, I Force, Staffmark).. The employee demographics for these hourly employees are overwhelmingly young workers on a weekly pay cycle. (19% are ages 16-20, 44% are 21-30, 21% 31-40, 9% 41-55, and 7% 55+). Through the same firm, we have the opportunity to advertise on 76,000 inserts in the monthly billing to Ohio Safe Auto Car Insurance. Since these consumers are usually "minimal" car insurance customers it also appears to be well targeted opportunity. As added value, Ohio Public Safety will receive a no charge quarter page ad re-run on the paychecks in September. Recommended budget is \$20,850.00.
 - In Cleveland, there are 165 free-standing and backlit kiosks available. This opportunity is not available in other Ohio markets. The agency recommends targeting sports arena and bar/nightlife districts, which includes 7 locations in the "warehouse" district, 2 locations in the "tower city" district and 11 locations in the "Gateway" district (Progressive Field & Q Arena). The kiosks are 3 sided with an informational city map on one face and advertising posters on the other 2 faces. The average daily circulation is estimated to be 25,000 per face. The agency intends to negotiate the same rate as allocated since 2010, which

included a 20% discount to book 3 periods in advance. The 3 periods recommended line up with national "impaired driving" periods - June 7-July 5 (bonus July 5-August 8); August 9-September 5 (bonus September 6-October 3); and December 6 – January 12 (bonus November 8-December 5). The annual cost of 20 locations is \$16,800 and will be equally divided between the Summer, Fall and Holiday Impaired campaigns.

• Media Budget

MEDIA	BUDGET*
RADIO (:30)	\$30,000.00
CABLE TV	\$25,000.00
SPORTS MARKETING	\$181,000.00
DIGITAL	\$35,000.00
NON-TRADITIONAL	\$26,450.00
CONTINGENCY (Production/Traffic)	\$ 2,550.00
GRAND TOTAL	\$300,000.00

*All costs include agency fee.

Client Approved: _____

Date: _____



Ohio Department of Public Safety

Media Recommendation 2nd Half 2014 "Sustained" Media July - December 2014

> Submitted January 27, 2014

A budget of \$165,000 for "sustaining" media in the 2nd half 2014 will allow for ongoing awareness of seat belt and impaired driving initiatives.

The following non-traditional media recommendations include continuation of the baseball and soccer sports marketing partnerships into the 2^{nd} half of the year; and the extension of transit and truck ads in the Fall.

SPORTS MARKETING PARTNERSHIPS - \$129,300

- Sports marketing partnerships with the Cincinnati Reds, Cleveland Indians, Columbus Clippers and Columbus Crew are recommended to maintain awareness through the 2014 season for each. Most buys include radio and television spots, as well as, interior and exterior signage and all include a matching public service commitment. The combination of the teams' coverage also generally includes a broad fan base and radio network in the region beyond just the metro market that it primarily serves. The messages can be changed to focus on alcohol during the Fall Impaired campaign prior to Labor Day. Distracted driving or seat belt messages could also be integrated into the schedules as desired. The agency does not expect these annual sponsorship costs to increase from previous investment levels.
 - The Cincinnati Reds (MLB) buy is primarily radio and includes :30 spots, live drop-in billboards on their radio network in pre, in-game, and post game broadcasts. Also included are rotational signs (with television broadcast visibility) and other signage throughout the park from July through the end of the season. Additionally, an agreement with WLW also includes a 3x/week morning drive sponsorship with the voices of the Reds "Tom and Marty Brennaman". The Reds have established a very positive relationship with the state through various public service opportunities with the team.
 - \$60,500.00 Reds
 - \$17,100 WLW-AM
 - The Cleveland Indians (MLB) buy is also primarily radio. It includes a :30 spot and open/close billboards in pre/in/post game coverage on WTAM and its associated radio network. Additional exposure includes 2 spots per week in the local Tribe Talk radio program and Stadium Scoreboard and PA messaging. Total \$31,000 for July through the end of the season.
 - The Columbus Clippers Minor League team includes a :30 radio spots in/post game on WMNI. They also include concourse signs, program ad, and video board signage at the stadium. A television spot is also aired on the closed circuit televisions for home games. Total \$13,000 for July through end of the season.
 - The Columbus Crew (MLS) includes four :30 (or two :60) spots in each of their <u>Spanish</u> radio game broadcasts, as well as signage at the stadium gates and traffic exits. Total \$7,700.

• BUS/TRANSIT ADVERTISING \$15,000

• The agency recommends Bus Transit advertising in Cleveland in 2014. (Neither Cincinnati or Columbus will accept our advertising). Bus tail signs (back of busses) are impactful in reaching drivers in traffic and on highways in Cleveland. RTA advertising may help to increase exposure in lower income areas and major sports and casino complexes in and surrounding the major metros. The movement, size and color are difficult to ignore and it has the potential to touch many people in different places at different times. We estimate 20 Busses over two months. Similar to last year, it is expected that they will match this paid buy with backlit dioramas in the Tower City, Quicken Loans Arena and Jacobs Field.

• TRUCK ADVERTISING \$15,000

 Truck Tail backs is recommended on trucks travelling targeted and major interstates in Ohio. The agency suggests a Motorcycle message. However, it is also very appropriate as a Drive Sober campaign extension into the Fall. The maximum investment recommended is \$15,000. Within this budget, we expect at least 10 trucks for 2 months paid (August/September) and matching no charge 2 months (October/November).

Following is a budget summary for sustaining media coverage in the 2^{nd} half of 2014. Included is a small "contingency" fund for not only production or traffic costs, but also costs that may need to be addressed for teams that may advance to playoffs.

2 ND HALF SUSTAINED MEDIA		BUDGET*
Sports Marketing Partnerships	Seat Belt/Alcohol	\$129,300.00
Transit/Truck	Alcohol	\$30,000.00
Contingency (Production/Playoffs/Traffic)		\$5,700.00
TOTAL		\$165,000.00

*Budget investment includes agency fee

Client Approved: _____

Date: _____



Ohio Department of Public Safety

Holiday Impaired Driving Plan

December 10, 2014 – December 31, 2014

Submitted: January 27, 2014 The following recommends a media investment strategy to support an advertising program on behalf of the Ohio Public Safety's alcohol safety campaign prior to and throughout the 2014 winter holidays.

Givens

The following parameters have been agreed to:

- The total budget will not exceed \$100,000
- The advertising should provide coverage statewide as affordable
- Flight weeks are December 10-31, 2014
- Creative units available are :30 English and :30 Hispanic radio spots.
- The target audience is Men 21-34 years
- PSA units (unpaid media) should match on 1:1 basis (or better) and will be scheduled within the flight as much as possible

Media Tactics

- Radio will be the primary media negotiated for this campaign. It is an excellent frequency or reminder medium (since there can be no visual treatment) and will support the strong television campaign to be executed nationally. Radio is also a very effective means to reach a "mobile" audience offering the potential to immediately impact behavior in regards to drinking and driving.
 - The ONN statewide radio network will provide coverage to more rural areas throughout the state. ONN currently has 75+ radio station affiliates reaching over 1.1 million adults in all 88 counties in Ohio. At least 2 paid spots per day from 6am-7pm and matching bonus spots will be executed over 16 days leading up to January 1.
 - ONN Network \$11,200
 - Hispanic radio schedules will be included to impact the Hispanic populations in Cleveland, Columbus, and Cincinnati as executed for campaigns previously in the year.
 - Hispanic Radio \$3,400
- Regional sports and Hispanic television stations will provide support to the national television buys. The agency recommends continuation of the successful relationship with the statewide cable network, FOXSPORTSOHIO. The Cleveland Cavaliers programming will be the primary focus at this time of year, supported by other sports programming (i.e. college football, basketball, Blue Jackets) that FOXSPORTSOHIO carries from Mid-December through January 1. Hispanic :30 radio and television buys are also recommended to support the national
 - effort directed to this market.
 - o FOXSPORTSOHIO \$17,000
 - o Hispanic TV \$3,000 (Cleveland/Columbus)
- Online advertising is recommended this year to support the national effort targeting the highest at risk segment of young men 18-34 with an emphasis on 16-24 throughout Ohio. As consumer acceptance of mobile ads continue to increase, a mixture of targeted display awareness banners (35-40%) and mobile (60-65%) are recommended. Tracking reports will be available to monitor and adjust this campaign. The plan (minimum 4.5 million impressions/\$50,000 budget) includes EA.com, ESPN.com and MobileFuse.com and Yahoo Mobile.
 - EA.com is #1 in mobile gaming. Mobile and Tablet banners and interstitials will run on Mobile, Tablet and DIGA (Digital In-Game ads) in contextually relevant games in Ohio.
 - ESPN.com is an American Sports portal covering the NFL, NBA, MLB, MLS and more. Desktop and Mobile ads will rotate run of network statewide.

- MobileFuse.com is a premium Smartphone network that offers brand safe content as well as aggressive optimizations with sufficient inventory to run interstitial ads efficiently and as value added statewide.
- Yahoo Mobile available through Dispatch Digital provides the opportunity to reach users of Yahoo web pages on mobile devices. The agency recommends focusing on the major DMA markets of Cleveland, Columbus and Cincinnati.
- Creative recommended include a mixture of 300x50; 216x36; 168x28; 120x20; 728x90; 320x50; 924x50; 512x128; 512x512 as available by the state.
- In Cleveland, there are 165 free-standing and backlit kiosks available. This opportunity is not available in other Ohio markets. The agency recommends targeting sports arena and bar/nightlife districts, which includes 7 locations in the "warehouse" district, 2 locations in the "tower city" district and 11 locations in the "Gateway" district (Progressive Field & Q Arena). The kiosks are 3 sided with an informational city map on one face and advertising posters on the other 2 faces. The average daily circulation is estimated to be 25,000 per face. The agency intends to negotiate the same rate as allocated since 2010, which included a 20% discount to book 3 periods in advance. The 3 periods recommended line up with national "impaired driving" periods June 7-July 5 (bonus July 5-August 8); August 9-September 5 (bonus September 6-October 3); and December 6 January 12 (bonus November 8-December 5). The annual cost of 20 locations is \$16,800 and will be equally divided between the Summer, Fall and Holiday Impaired campaigns.
- .A contingency allowance is included for any production, traffic or other media opportunities (i.e. football playoffs) or other requirements to meet the media goals.

MEDIA	BUDGET
RADIO (:30)	
ONN Radio Network	\$11,200.00
Hispanic	\$3,400.00
TELEVISION (:30)	
FOXSPORTSOHIO Cable	\$17,500.00
Hispanic	\$3,100.00
DIGITAL	\$50,000.00
OUTDOOR	\$5,600.00
CONTINGENCY	\$9,800.00
GRAND TOTAL	\$100,000.00

• Media Budget \$100,000

*Budget includes agency fee.

Client Approved: _____ Date: ____



Ohio Department of Public Safety

Media Recommendation 1st Quarter 2015 Sustained Super Bowl Saint Patrick's Day

January-March 2014

January 27, 2014

The following recommends a media investment strategy to support an advertising program on behalf of the Ohio Public Safety's "responsible alcohol" campaigns.

The general objective of the advertising program is create awareness of enforcement efforts to reduce impaired driving statewide leading up to and including the Super Bowl and through the March 17th St. Patrick's Day celebrations.

Givens

The following parameters have been agreed to:

- The total budget will not exceed \$205,000
- The advertising should provide coverage throughout the state of Ohio
- Flight dates are January 1 March 17, 2015
- Creative units available include a: 30 television spot; :30 radio spot and 728x90 animated banners.
- PSA units (unpaid media) will be negotiated to at least match the paid schedule
- Media will complement the national NHTSA media buy once made available as best as possible.

Target Audience

The target audience has been identified as Men 18-34 years of age throughout the state of Ohio. Qualitative research information has generally identified the **younger men** (16-24 years) within this **demographic as the most "at risk" impaired drivers and passengers.**

<u>Markets</u>

There are 9 television markets (Nielsen DMAs) that cover every county in Ohio.

The major markets of Cleveland (32%), Columbus (20%) and Cincinnati (20%) comprise <u>73%</u> of the television homes in Ohio. The smaller markets will only be included as budget permits since the national media plan will provides umbrella throughout Ohio,

Media Strategy/Tactics

0

SUPER BOWL

- <u>Television</u> is emotionally stimulating. It allows for the high degree of creativity; sight, sound and action necessary for influencing or shaping viewpoints and attitudes toward seat belt safety. A combination of spot television and statewide cable is recommended.
 - This medium will provide a good opportunity to extend the reach of this campaign in Ohio, both geographically and demographically.
 - <u>Spot TV</u> is recommended on the station in the major metro markets broadcasting the Super Bowl. A min. 100 GRP packaged buy will include programming up to and including the Super Bowl. (Market budgets may fluctuate depending on the success of the NFL teams in either Cleveland or Cincinnati.)

TV Market	Budget Recommended
Cincinnati	\$ 50,000
Cleveland	\$ 50,000
Columbus	\$ 30,000
Spot TV Total	\$130,000

ST. PATRICK'S DAY

- <u>Cable Television</u> provides the best opportunity to deliver frequency of exposure to our target in <u>local sports</u> programming. To extend the reach statewide and include the more rural areas that may not be reached through spot television, schedules on FOXSPORTSOHIO is recommended leading up to St. Patrick's Day.
 - FOXSPORTSOHIO reaches 3.7 million homes in Ohio (with some additional coverage in northern Kentucky and South Indiana). This cable network broadcasts the Cleveland Cavaliers (NBA), Columbus Blue Jackets (NHL). Additionally, statewide, it carries other well-known pertinent programming for this target, such as coach's shows, automotive and other major local, regional and national sports events. 40 GRPS equates to approx. 42 pre/in/post games and 42 Bonus :30's.

Television	Budget Recommended
FOXSPORTSOHIO	\$15,000
Cable TV Total	\$15,000

- <u>Radio</u> is an excellent support or reminder medium (since there can be no visual treatment). Radio is also a very effective means to reach a <u>"mobile"</u> audience – offering the potential to immediately impact or affect seat belt behavior. It is efficiently priced to help build frequency in a selected "lifestyle" programming format in a market and provides an opportunity to participate in local promotions or advertise on regionally owned stations that may not be part of a national radio network. We recommend a combination of local spot market radio and ONN Network radio leading up to St. Patrick's Day.
 - Radio spot buys (:30) are planned in the 3 major metro markets in Ohio. A 100 Total Paid GRP goal is recommended per market. The daypart mix planned is 25% Morning Drive; 25% Midday,: 25% Afternoon Drive; 10% in Evenings and 15% on Weekends. Primary formats planned are Active Rock, Classic Rock and Sports.
 - ONN is a statewide news, weather and sports network with one or two affiliate (AM and/or FM) stations in small rural, medium and major markets in Ohio. ONN currently has 75+ radio station affiliates reaching over 1.1 million adults in all 88 counties in Ohio. Station formats cannot be cherry picked within the ONN Network. It is purchased as a whole and will provide umbrella coverage throughout the state. A majority of their affiliates are in small towns where their network station is the major, if not only, source of information for that community. Historically, this has been an efficient radio buy for Ohio Public Safety messages. A minimum schedule of 15 spots over the flight week (M-Sa 6a-7p) and matching PSA schedule is recommended.

Radio Market	Budget Recommended
Cincinnati	\$4,500
Cleveland	\$7,000
Columbus	\$6,500
ONN Network	\$5,500
Radio Total	\$23,500

0

• Digital advertising is recommended this year to support the national effort targeting the highest at risk segment of young men 18-34 with an emphasis on 16-24 throughout Ohio. As consumer acceptance of mobile ads continue to increase, a mixture of targeted display awareness banners

(35-40%) and mobile (60-65%) are recommended. Tracking reports will be available to monitor and adjust this campaign. The plan (minimum 3.2 million impressions/\$35,000 budget) includes EA.com, ESPN.com and MobileFuse.com and Yahoo Mobile.

- EA.com is #1 in mobile gaming. Mobile and Tablet banners and interstitials will run on Mobile, Tablet and DIGA (Digital In-Game ads) in contextually relevant games in Ohio.
- ESPN.com is an American Sports portal covering the NFL, NBA, MLB, MLS and more. Desktop and Mobile ads will rotate run of network statewide.
- MobileFuse.com is a premium Smartphone network that offers brand safe content as well as aggressive optimizations with sufficient inventory to run interstitial ads efficiently and as value added statewide.
- Yahoo Mobile available through Dispatch Digital provides the opportunity to reach users of Yahoo web pages on mobile devices. The agency recommends focusing on the major DMA markets of Cleveland, Columbus and Cincinnati.
- Creative recommended include a mixture of 300x50; 216x36; 168x28; 120x20; 728x90; 320x50; 924x50; 512x128; 512x512 as available by the state.

Media Budget: \$205,000

Following is a budget summary for the paid media schedule recommended for these two campaigns in 1st quarter 2015:

Media	Super Bowl	St. Patrick's Day
	Media \$ *	Media \$ *
Television		
Spot TV	\$130,000.00	
Regional Sports Cable		\$15,000
Radio		
Spot Radio		\$18,000
Regional Network Radio		\$ 5.500
Digital		\$35,000
Contingency		\$1,500
GRAND TOTAL	\$130,000	\$75,000
	,	· · · · · ·

*Includes Agency Fee

Client Approval:	Date:
Client Approval:	Date:

Appendix E – Loca Benefit

SC-2015-00-00-00 Safe Communities \$2.400,000 402 SA \$2.800,000 4100 CP-2015-00-00-00 Saat Beit Materials \$150,000 402 PT \$0 0 PT-2015-00-00-00 Selective Traffic Enforcement \$1,800,000 402 PT \$1,800,000 100 PT-2015-00-00-00 Selective Traffic Enforcement \$1,800,000 402 PT \$1,800,000 100 PT-2015-00-00-00 Statewide STEP and Training \$600,000 402 PT \$54,000 100 PT-2015-00-00-00 Officer Training \$54,000 402 PT \$50,000 100 PT-2015-00-00-00 Motorcycles Safety Paid Media \$400,000 402 PM \$30 0 DD-2015-00-00-00 Traffic Safety Program \$150,000 402 PA \$30 0 PA-2015-00-00-00 Traffic Safety Program \$315,000 402 CP \$30 0 PA-2015-00-00-00 Traffic Safety Program \$345,000 402 CP \$30 0 CP-2015-00-00-00 Traffic Safety Program \$345,000 402 CP \$0						
RS-2015-00-00-00 Roadway Safety Training \$156,000 402 PS \$156,000 400 OP-2015-00-00-00 CIOT Mobilization \$300,000 402 PT \$0 00 PT-2015-00-00-00 Statewide STEP and Training \$600,000 402 PT \$0 00 PT-2015-00-00-00 Statewide STEP and Training \$560,000 402 PT \$54,000 100 MC-2015-00-00-00 Motorcycles Safety Paid Media \$400,000 402 PT \$54,000 100 MC-2015-00-00-00 Motorcycles Safety Paid Media \$400,000 402 PM \$0 0 DP-2015-00-00-00 Statewide Youth Program \$150,000 402 PM \$0 0 DP-2015-00-00-00 Traffic Safety Program \$315,000 402 CP \$0 0 DP-2015-00-00-00 Traffic Safety Program \$315,000 402 CP \$0 0 DP-2015-00-00-00 TSR-2015-00-00-00 TSR-2015-00-00-00 TSR-2015-00-00-00 TSR-2015-00-00-00 TSR-2015-00-00-00 124 DP \$2250,000 140 PM \$0 0 <t< td=""><td></td><td>Project Title</td><td>Funding</td><td>Source</td><td>Local Benefit</td><td></td></t<>		Project Title	Funding	Source	Local Benefit	
OP-2015-00-00-00 CiOY Mubbilization \$\$30,000 402 CP \$\$1,800,000 402 PT \$\$0 PT-2015-00-00-00 Selective Traffic Enforcement \$\$1,800,000 402 PT \$\$0 0 PT-2015-00-00-00 Selective Traffic Enforcement \$\$1,800,000 402 PT \$\$0 0 PT-2015-00-00-00 Statewide STEP and Training \$\$64,000 402 PT \$\$64,000 402 PT \$\$64,000 402 PT \$\$64,000 402 PM \$\$0 0 DP-2015-00-00-00 Motorcycle Safety Paid Media \$400,000 402 PM \$\$0 0 DP-2015-00-00-00 Traffic Safety Program \$\$150,000 402 CP \$\$0 0 PA-2015-00-00-00 Traffic Safety Program \$\$150,000 402 CP \$\$0 0 PA-2015-00-00-00 TSRP \$\$225,000 402 CP \$\$0 0 PA-2015-00-00-00 TSRP \$\$226,000 402 CP \$\$0 0 PA-2015-00-00-00 LEL \$\$382,000 402 CP \$\$0 0 0 PA-2015-00-00						
PT-2015-00-00-00 CIOT Mobilization \$300,000 402 PT \$1,800,000 100 PT-2015-00-00-00 Statewide STEP and Training \$600,000 402 PT \$5,4000 100 PT-2015-00-00-00 Offerer Training \$54,000 402 PT \$54,000 100 MC-2015-00-00-00 Motorcycles Safety Paid Media \$40,000 402 PT \$50,000 100 MC-2015-00-00-00 Motorcycles Safety Paid Media \$40,000 402 PK \$0 0 DP-2015-00-00-00 Statewide Youth Program \$150,000 402 PA \$0 0 DP-2015-00-00-00 Traffic Safety Program \$315,000 402 PA \$0 0 PA-2015-00-00-00 Traffic Safety Program \$315,000 402 PA \$0 0 PA-2015-00-00-00 LEL \$382,000 402 PA \$0 0 PA-2015-00-00-00 LEL \$382,000 402 PA \$0 0 PA-2015-00-00-00 LEL \$382,000 410 PM \$0 0 PA-2015-00-00-00 Distric						
PT-2015-00-00-00 Selective Traffic Enforcement \$1,800,000 402 PT \$1,800,000 100 PT-2015-00-00-00 Statewide STEP and Training \$600,000 402 PT \$0 0 PT-2015-00-00-00 Matorcyclist Safety \$550,000 402 PT \$54,000 100 PM-2015-00-00-00 Matorcyclist Safety \$500,000 402 PM \$0 0 PT-2015-00-00-00 Distracted Driving Materials \$150,000 402 PM \$0 0 PM-2015-00-00-00 Tistific Safety Program \$300,000 402 PA \$0 0 PA-2015-00-00-00 Tistific Safety Program \$315,000 402 PA \$0 0 PA-2015-00-00-00 Tistific Safety Program \$315,000 402 PA \$0 0 PA-2015-00-00-00 LEL \$382,000 402 PA \$0 0 PA-2015-00-00-00 LEL \$382,000 402 PA \$0 0 PA-2015-00-00-00 Uhiversity Evaluation \$24,000 402 PA \$0 0 R64AL-2015-00-00-00					· · ·	100
Program PT-2015-00-00 Stewide STEP and Training \$600,000 402 PT \$54,000 100 MC-2015-00-00-00 Motorcyclis Safety S56,000 402 PM \$50,000 100 MC-2015-00-00-00 Statewide Youth Program \$150,000 402 PM \$0 0 TSP-2015-00-00-00 Statewide Youth Program \$150,000 402 DD \$150,000 100 PA-2015-00-00-00 Traffic Safety Program \$300,000 402 PA \$0 0 Management S315,000 402 CP \$0 0 0 CP-2015-00-00-00 Traffic Safety Program \$315,000 402 CP \$0 0 PA-2015-00-00-00 Traffic Safety Program \$315,000 402 PA \$0 0 CP-2015-00-00-00 TSRP \$225,000 402 PA \$0 0 PA-2015-00-00-00 LEL \$384,77,500 \$4,760,000 \$56% \$66,000 100 R64AL-2015-00-00-00 District Impaired Driving Model \$1,000,000 410 \$2,500,000 100%			. ,		· · · · · · · · · · · · · · · · · · ·	-
PT-2015-00-00-00 Officer Training \$\$4,000 402 PT \$\$4,000 100 PM-2015-00-00-00 Motorcycles Safety Paid Media \$400,000 402 PM \$0 0 DP-2015-00-00-00 Statewide Youth Program \$150,000 402 DD \$150,000 100 DP-2015-00-00-00 Distated Driving Materials \$150,000 402 DD \$150,000 100 PA-2015-00-00-00 Traffic Safety Program \$300,000 402 PA \$0 0 CP-2015-00-00-00 Traffic Safety Program \$315,000 402 PA \$0 0 PA-2015-00-00-00 Web-Based Grants Management \$109,500 402 PT \$0 0 PA-2015-00-00-00 LEL \$382,000 402 PA \$0 0 PA-2015-00-00-00 LEL \$384,77,500 \$70 0 0 PA-2015-00-00-00 LEL \$38,477,500 \$22,500,000 164 AL \$22,500,000 164 AL \$22,500,000 100% K8PM-2015-00-00-00 District Impaired Driving Model \$1,00,000 410 PM	PT-2015-00-00-00		\$1,800,000	402 PT	\$1,800,000	100
MC-2015-00-00-00 Motorcyclest Safety \$50,000 402 MC \$50,000 402 MC \$50,000 400 TSP-2015-00-00-00 Distracted Driving Materials \$150,000 402 TSP \$0 0 DP-2015-00-00-00 Distracted Driving Materials \$150,000 402 DD \$150,000 402 DD \$150,000 00 PA-2015-00-00-00 Traffic Safety Program \$315,000 402 CP \$0 0 PA-2015-00-00-00 Web-Based Grants Management \$109,500 402 CP \$0 0 PA-2015-00-00-00 LEL \$382,000 402 PA \$0 0 PA-2015-00-00-00 LEL \$382,000 402 PA \$0 0 PA-2015-00-00-00 LEL \$382,000 402 PA \$0 0 PA-2015-00-00-00 Uelk EX \$2,500,000 \$4,760,000 \$57% 164AL-2015-00-00-00 District Impaired Driving Model \$1,000,000 410 PM \$0 0 K8PM-2015-00-00-00 Distroct Impaired Driving Materials \$150,000 410 PM	PT-2015-00-00-00		· ·			-
PM-2015-00-000 Motorcycle Safety Paid Media \$400,000 402 TSP \$50 0 TSP-2015-00-00-00 Statewide Youth Program \$150,000 402 DD \$150,000 100 PA-2015-00-00-00 Traftic Safety Program \$900,000 402 PA \$0 0 CP-2015-00-00-00 Traftic Safety Program \$315,000 402 CP \$0 0 CP-2015-00-00-00 Traftic Safety Program \$315,000 402 PA \$0 0 PA-2015-00-00-00 Traftic Safety Program \$315,000 402 PA \$0 0 PA-2015-00-00-00 TSRP \$225,000 402 PT \$0 0 PA-2015-00-00-00 LEL \$382,000 402 PA \$0 0 CP-2015-00-00-00 Distric Impaired Driving Model \$1,000,000 \$2,500,000 \$2,500,000 100% K8PM-2015-00-00-00 District Impaired Driving Model \$150,000 410 PM \$0 0 K8PM-2015-00-00-00 District Impaired Driving Materials \$150,000 410 PM \$0 0 0					· · · ·	
TSP-2015-00-00-00 Statewide Youth Program \$150,000 402 DD \$150,000 400 DD-2015-00-00-00 Traffic Safety Program \$900,000 402 PA \$0 0 PA-2015-00-00-00 Traffic Safety Program \$315,000 402 CP \$0 0 PA-2015-00-00-00 Traffic Safety Program \$315,000 402 CP \$0 0 PA-2015-00-00-00 TSRP \$225,000 402 CP \$0 0 PA-2015-00-00-00 LEL \$382,000 402 PA \$0 0 PA-2015-00-00-00 LEL \$382,000 402 PA \$0 0 PA-2015-00-00-00 ULI \$325,00,000 164 AL \$2,500,000 100 Total 402 Funding \$8,477,500 \$4,760,000 56% \$42,600,000 100 K8-2015-00-00-00 District Impaired Driving Model \$1,000,000 410 \$700,000 70 K8PM-2015-00-00-00 DSGPO Paid Media \$100,000 400 PM \$0 0 K8PM-2015-00-00-00 Impaired Driving Materials<						100
DD-2015-00-00-00 Distracted Driving Materials \$150,000 402 DD \$150,000 100 PA-2015-00-00-00 Traffic Safety Program \$900,000 402 PA \$0 0 CP-2015-00-00-00 Traffic Safety Program \$315,000 402 CP \$0 0 PA-2015-00-00-00 Web-Based Grants Management \$109,500 402 PA \$0 0 PA-2015-00-00-00 LEL \$382,000 402 PT \$0 0 PA-2015-00-00-00 LEL \$382,000 402 PT \$0 0 PA-2015-00-00-00 LEL \$382,000 402 PF \$0 0 PA-2015-00-00-00 University Evaluation \$240,000 402 PA \$0 0 Total 402 Funding \$2,500,000 164 AL \$2,500,000 169/ \$16,00,000 100% K8PM-2015-00-00-00 District Impaired Driving Model \$1,00,000 410 PM \$0 0 K8PM-2015-00-00-00 Sustained Paid Media \$160,000 410 PM \$0 0 0 K8PM-		· · ·	. ,			-
PA-2015-00-00-00 Management Traffic Safety Program Management \$900,000 402 PA \$0 0 CP-2015-00-00-00 Traffic Safety Program Management \$315,000 402 CP \$0 0 CP-2015-00-00-00 Traffic Safety Program Management \$109,500 402 CP \$0 0 CP-2015-00-00-00 LEL \$382,000 402 PA \$0 0 PA-2015-00-00-00 LEL \$384,000 402 PA \$0 0 CP-2015-00-00-00 LEL \$384,000 402 PA \$0 0 CP-2015-00-00-00 University Evaluation \$240,000 402 PA \$0 0 CP-2015-00-00-00 DVI Task Force \$2,500,000 164 AL \$2,500,000 100 K8-2015-00-00-00 District Impaired Driving Model \$10,000,00 410 PM \$0 0 K8PM-2015-00-00-00 Ibridy Materials \$150,000 410 PM \$0 0 K8PM-2015-00-00-00 Impaired Driving Materials \$150,000 405d \$2700,000 33% M6OT-2015-0					· · · · · · · · · · · · · · · · · · ·	
Management \$315,000 402 CP \$0 0 PA-2015-00-000 Web-Based Grants Management \$109,500 402 PA \$0 0 PA-2015-00-00-00 TSRP \$225,000 402 PT \$0 0 PT-2015-00-00-00 LEL \$382,000 402 PT \$0 0 PA-2015-00-00-00 LEL \$382,000 402 PT \$0 0 CP-2015-00-00-00 LEL \$386,000 402 PT \$0 0 CP-2015-00-00-00 Let \$240,000 402 PZ \$0 0 Total 402 Funding \$8,477,500 \$4,760,000 56% 164AL-2015-00-000 District Impaired Driving Model \$1,000,000 410 PM \$0 0 K8PM-2015-00-000 District Impaired Driving Model \$100,000 410 PM \$0 0 K8PM-2015-00-000 Sustained Paid Media \$100,000 4405 \$100,000 405d \$100,000 100 M60T-2015-00-0000 Impaired Driving Materials \$150,000 405d \$0 0						-
Management PA-2015-00-00-00 Web-Based Grants Management \$109,500 402 PA \$0 0 CP-2015-00-00-00 LEL \$322,000 402 PT \$0 0 PA-2015-00-00-00 LEL \$382,000 402 PA \$0 0 CP-2015-00-00-00 LEL \$384,000 402 CP \$0 0 CP-2015-00-00-00 University Evaluation \$24,000 402 CP \$0 0 I64AL-2015-00-00-00 OVI Task Force \$2,500,000 164 AL \$2,500,000 100% K8-2015-00-00-00 District Impaired Driving Model \$100,000 410 \$700,000 70 K8PM-2015-00-00-00 DSOGPO Paid Media \$150,000 410 PM \$0 0 K8PM-2015-00-00-00 Sustained Paid Media \$150,000 410 PM \$0 0 K8DT-2015-00-00-00 Impaired Driving Materials \$150,000 405d \$0 0 M6OT-2015-00-00-00 Impaired Driving Enforcement \$22,500,000 405d \$0 0 <	PA-2015-00-00-00		\$900,000	402 PA		0
CP-2015-00-000 TSRP \$225,000 402 CP \$0 0 PT-2015-00-00-00 LEL \$382,000 402 PT \$0 0 PA-2015-00-00-00 University Evaluation \$240,000 402 CP \$0 0 CP-2015-00-00-00 University Evaluation \$240,000 402 CP \$0 0 Total 164 AL Funding \$2,500,000 164 AL \$2,500,000 100% K8-2015-00-00-00 District Impaired Driving Model \$1,000,000 410 \$700,000 70 K8PM-2015-00-00-00 District Impaired Driving Model \$100,000 410 PM \$0 0 K8PM-2015-00-00-00 Holiday Paid Media \$150,000 410 PM \$0 0 K8PM-2015-00-00-00 Impaired Driving Materials \$150,000 405d \$100,000 33% M6OT-2015-00-00-00 Impaired Driving Materials \$150,000 405d \$20,000 100 M6OT-2015-00-00-00 Impaired Driving Materials \$150,000 405d \$20,000 100 M6OT-2015-00-00-00	CP-2015-00-00-00		\$315,000	402 CP	\$0	0
PT-2015-00-00 LEL \$382,000 402 PT \$0 0 PA-2015-00-00 LEL \$96,000 402 PA \$0 0 CP-2015-00-000 University Evaluation \$240,000 402 CP \$0 0 164AL-2015-00-00-00 OVI Task Force \$2,500,000 164 AL \$2,500,000 164 AL \$2,500,000 100% K8-2015-00-00-00 District Impaired Driving Model \$1,000,000 410 \$700,000 70 K8PM-2015-00-00-00 BSOGPO Paid Media \$150,000 410 PM \$0 0 K8PM-2015-00-00-00 BSOGPO Mobilization \$150,000 410 PM \$0 0 K8PM-2015-00-00-00 Impaired Driving Materials \$150,000 405d \$150,000 100 M6OT-2015-00-00-00 Impaired Driving Enforcement \$2,700,000 405d \$20,000 100 M6OT-2015-00-00-00 Impaired Driving Model \$2,500,000 405d \$0 0 M6OT-2015-00-00-00 Impaired Driving Materials \$10,000 405d \$0 0 <td>PA-2015-00-00-00</td> <td></td> <td>\$109,500</td> <td>402 PA</td> <td>\$0</td> <td>0</td>	PA-2015-00-00-00		\$109,500	402 PA	\$0	0
PA-2015-00-00-00 LEL \$96,000 402 PA \$0 0 CP-2015-00-00-00 University Evaluation \$240,000 402 CP \$0 0 164AL-2015-00-00-00 OVI Task Force \$2,500,000 164 AL \$2,500,000 164 AL \$2,500,000 100% K8-2015-00-00-00 District Impaired Driving Model \$1,000,000 410 \$700,000 70 K8PM-2015-00-00-00 Bodday Paid Media \$150,000 410 PM \$0 0 K8PM-2015-00-00-00 Bodday Paid Media \$150,000 410 PM \$0 0 K8PM-2015-00-00-00 Impaired Driving Materials \$150,000 \$700,000 33% M6OT-2015-00-00-00 Impaired Driving Materials \$150,000 405d \$150,000 100 M6OT-2015-00-00-00 Metro Checkpoint Grant \$22,500,000 405d \$225,000 100 M6OT-2015-00-00-00 District Impaired Driving Model \$2,700,000 405d \$0 0 M6OT-2015-00-00-00 District Impaired Driving Model \$2,500,000 405d	CP-2015-00-00-00		\$225,000	402 CP	\$0	0
CP-2015-00-00 University Evaluation \$240,000 402 CP \$0 0 164AL-2015-00-00 OVI Task Force \$2,500,000 164 AL \$2,500,000 164 AL \$2,500,000 100% K8-2015-00-00-00 District Impaired Driving Model \$1,000,000 410 \$700,000 70 K8PM-2015-00-00-00 DSOGPO Paid Media \$400,000 410 PM \$0 0 K8PM-2015-00-00-00 Holiday Paid Media \$150,000 410 PM \$0 0 K8PM-2015-00-00-00 Sustained Paid Media \$600,000 410 PM \$0 0 K8PM-2015-00-00-00 Impaired Driving Materials \$150,000 405d \$150,000 100 M6OT-2015-00-00-00 Impaired Driving Enforcement \$2,700,000 405d \$2,700,000 100 M6OT-2015-00-00-00 District Impaired Driving Model \$2,700,000 405d \$2,700,000 28 M6OT-2015-00-00-00 Impaired Driving Model \$2,700,000 405d \$2,000 0 M6OT-2015-00-00-00 District Impaired Driving Model <td< td=""><td>PT-2015-00-00-00</td><td>LEL</td><td>\$382,000</td><td>402 PT</td><td>\$0</td><td>0</td></td<>	PT-2015-00-00-00	LEL	\$382,000	402 PT	\$0	0
Total 402 Funding \$8,477,500 \$4,760,000 56% 164AL-2015-00-000 OVI Task Force \$2,500,000 164 AL \$2,500,000 100% K8-2015-00-000 District Impaired Driving Model \$1,000,000 410 \$700,000 70 K8PM-2015-00-00-00 DSOGPO Paid Media \$400,000 410 PM \$0 0 K8PM-2015-00-00-00 Bustained Paid Media \$150,000 410 PM \$0 0 K8PM-2015-00-00-00 Sustained Paid Media \$150,000 410 PM \$0 0 M6OT-2015-00-00-00 Impaired Driving Materials \$150,000 405d \$100,000 405d \$0 0 M6OT-2015-00-00-00 DSOGPO Mobilization \$100,000 405d \$225,000 100 M6OT-2015-00-00-00 Impaired Driving Enforcement \$2,700,000 405d \$270,000 28 M6OT-2015-00-00-00 District Impaired Driving Model \$2,500,000 405d \$0 0 M6OT-2015-00-00-00 District Impaired Driving \$1,100,000 405d \$0 0	PA-2015-00-00-00	LEL	\$96,000	402 PA	\$0	0
164AL-2015-00-00-00 OVI Task Force \$2,500,000 164 AL \$2,500,000 100 Total 164 AL Funding \$2,500,000 410 \$700,000 70 K8-2015-00-00-00 District Impaired Driving Model \$1,000,000 410 PM \$0 0 K8PM-2015-00-00-00 Holiday Paid Media \$150,000 410 PM \$0 0 K8PM-2015-00-00-00 Bustained Paid Media \$150,000 410 PM \$0 0 K8PM-2015-00-00-00 Sustained Paid Media \$160,000 410 PM \$0 0 M60T-2015-00-00-00 Impaired Driving Materials \$150,000 405d \$150,000 100 M60T-2015-00-00-00 Metor Checkpoint Grant \$22,50,00 405d \$22,00 100 M60T-2015-00-00-00 Impaired Driving Model \$2,500,000 405d \$20 0 M60T-2015-00-00-00 District Impaired Driving Model \$2,500,000 405d \$0 0 M60T-2015-00-00-00 Distree Training \$66,000 405d \$0 0 <	CP-2015-00-00-00	University Evaluation	\$240,000	402 CP	\$0	0
Total 164 AL Funding \$2,500,000 \$2,500,000 100% K8-2015-00-000 District Impaired Driving Model \$1,000,000 410 \$700,000 70 K8PM-2015-00-000 DSOGPO Paid Media \$400,000 410 PM \$0 0 K8PM-2015-00-000 Bustained Paid Media \$150,000 410 PM \$0 0 K8PM-2015-00-000 Sustained Paid Media \$600,000 410 PM \$0 0 K8PM-2015-00-000 Impaired Driving Materials \$150,000 405d \$150,000 100 M6OT-2015-00-000 DSGPO Mobilization \$100,000 405d \$225,000 100 M6OT-2015-00-000 Impaired Driving Model \$2,700,000 405d \$27,00,000 28 M6OT-2015-00-000 District Impaired Driving Model \$2,700,000 405d \$0 0 M6OT-2015-00-000 District Impaired Driving Model \$2,700,000 405d \$0 0 M6OT-2015-00-0000 Statewide Impaired Driving Model \$2,700,000 405d \$0 0 M6OT-2015-00-0		Total 402 Funding	\$8,477,500		\$4,760,000	56%
K8-2015-00-00 District Impaired Driving Model \$1,000,000 410 \$700,000 70 K8PM-2015-00-00-00 DSOGPO Paid Media \$400,000 410 PM \$0 0 K8PM-2015-00-00-00 Boliday Paid Media \$150,000 410 PM \$0 0 K8PM-2015-00-00-00 Sustained Paid Media \$600,000 410 PM \$0 0 K8PM-2015-00-00-00 Impaired Driving Materials \$150,000 405d \$100,000 33% M6OT-2015-00-00-00 DSOGPO Mobilization \$100,000 405d \$0 0 M6OT-2015-00-00-00 Impaired Driving Enforcement \$2,700,000 405d \$27,00,000 100 M6OT-2015-00-00-00 District Impaired Driving Model \$2,500,000 405d \$700,000 28 M6OT-2015-00-00-00 District Impaired Driving Model \$2,500,000 405d \$0 0 M6OT-2015-00-00-00 District Impaired Driving \$86,000 405d \$0 0 M6OT-2015-00-00-00 DRE Program \$860,000 405d \$0 0 <td>164AL-2015-00-00-00</td> <td>OVI Task Force</td> <td>\$2,500,000</td> <td>164 AL</td> <td>\$2,500,000</td> <td>100</td>	164AL-2015-00-00-00	OVI Task Force	\$2,500,000	164 AL	\$2,500,000	100
K8PM-2015-00-00 DSOGPO Paid Media \$400,000 410 PM \$0 0 K8PM-2015-00-00-00 Holiday Paid Media \$150,000 410 PM \$0 0 K8PM-2015-00-00-00 Sustained Paid Media \$600,000 410 PM \$0 0 K8PM-2015-00-00-00 Sustained Paid Media \$600,000 405d \$150,000 33% M6OT-2015-00-00-00 DSCGPO Mobilization \$100,000 405d \$225,000 100 M6OT-2015-00-00-00 Metro Checkpoint Grant \$225,000 405d \$227,00,000 100 M6OT-2015-00-00-00 Impaired Driving Inforcement \$2,700,000 405d \$27,00,000 28 M6OT-2015-00-00-00 Statewide Impaired Driving Model \$2,500,000 405d \$700,000 28 M6OT-2015-00-00-00 Statewide Impaired Driving Model \$2,500,000 405d \$0 0 M6OT-2015-00-00-00 Trace Back Program \$86,000 405d \$0 0 M6OT-2015-00-00-00 DRE Program \$180,000 405d \$0 0 </td <td></td> <td>Total 164 AL Funding</td> <td>\$2,500,000</td> <td></td> <td>\$2,500,000</td> <td>100%</td>		Total 164 AL Funding	\$2,500,000		\$2,500,000	100%
K8PM-2015-00-00 Holiday Paid Media \$150,000 410 PM \$0 0 K8PM-2015-00-00 Sustained Paid Media \$600,000 410 PM \$0 0 M6DT-2015-00-00-00 Impaired Driving Materials \$150,000 405d \$150,000 100 M6OT-2015-00-00-00 DSOGPO Mobilization \$1100,000 405d \$225,000 100 M6OT-2015-00-00-00 Impaired Driving Enforcement \$2,700,000 405d \$2,700,000 100 M6OT-2015-00-00-00 Impaired Driving Enforcement \$2,700,000 405d \$2,700,000 28 M6OT-2015-00-00-00 Statewide Impaired Driving \$1,100,000 405d \$700,000 28 M6OT-2015-00-00-00 Statewide Impaired Driving \$1,100,000 405d \$0 0 M6OT-2015-00-00-00 Trace Back Program \$80,000 405d \$0 0 M6OT-2015-00-00-00 DRE Program \$180,000 405d \$0 0 M6OT-2015-00-00-00 DRE Program \$180,000 405d \$0 0 <	K8-2015-00-00-00		\$1,000,000		· · · · · · · · · · · · · · · · · · ·	70
K8PM-2015-00-000 Sustained Paid Media \$600,000 410 PM \$0 0 MGOT-2015-00-000 Impaired Driving Materials \$150,000 405d \$150,000 100 MGOT-2015-00-000 DSOGPO Mobilization \$100,000 405d \$20 0 MGOT-2015-00-000 Metro Checkpoint Grant \$225,000 405d \$225,000 100 M6OT-2015-00-00-00 Impaired Driving Enforcement \$2,700,000 405d \$2,700,000 100 M6OT-2015-00-00-00 District Impaired Driving Model \$2,500,000 405d \$27,00,000 28 M6OT-2015-00-00-00 Statewide Impaired Driving \$1,100,000 405d \$0 0 M6OT-2015-00-00-00 Trace Back Program \$80,000 405d \$0 0 M6OT-2015-00-00-00 DRE Program \$180,000 405d \$0 0 M6OT-2015-00-00-00 DRE Conference \$100,000 405d \$0 0 M6OT-2015-00-00-00 DRE Conference \$100,000 405b \$0 0 <td< td=""><td>K8PM-2015-00-00-00</td><td>DSOGPO Paid Media</td><td>\$400,000</td><td>410 PM</td><td>\$0</td><td>0</td></td<>	K8PM-2015-00-00-00	DSOGPO Paid Media	\$400,000	410 PM	\$0	0
Total 410 \$2,150,000 \$700,000 33% M6OT-2015-00-000 DSOGPO Mobilization \$1150,000 405d \$150,000 100 M6OT-2015-00-000 DSOGPO Mobilization \$100,000 405d \$20 00 M6OT-2015-00-000 Metro Checkpoint Grant \$225,000 405d \$227,00,000 100 M6OT-2015-00-000 Impaired Driving Enforcement \$2,700,000 405d \$2,700,000 28 M6OT-2015-00-000 District Impaired Driving Model \$2,500,000 405d \$700,000 28 M6OT-2015-00-000 Statewide Impaired Driving \$1,100,000 405d \$60,000 0 M6OT-2015-00-000 Officer Training \$66,000 405d \$60,000 100 M6OT-2015-00-000 DRE Program \$180,000 405d \$0 0 M6OT-2015-00-000 DRE Program \$180,000 405d \$0 0 M6OT-2015-00-0000 DRE Conference \$100,000 405d \$0 0 M2X-2015-00-00-00 CIOT Paid Media \$					· · · · · · · · · · · · · · · · · · ·	0
M6OT-2015-00-00-00 Impaired Driving Materials \$150,000 405d \$150,000 100 M6OT-2015-00-00-00 DSOGPO Mobilization \$100,000 405d \$0 0 M6OT-2015-00-00-00 Metro Checkpoint Grant \$225,000 405d \$225,000 100 M6OT-2015-00-00-00 Impaired Driving Enforcement \$2,700,000 405d \$2,700,000 28 M6OT-2015-00-00-00 District Impaired Driving Model \$2,500,000 405d \$0 0 M6OT-2015-00-00-00 District Impaired Driving Model \$2,500,000 405d \$0 0 M6OT-2015-00-00-00 District Impaired Driving \$1,100,000 405d \$0 0 M6OT-2015-00-00-00 Officer Training \$66,000 405d \$0 0 M6OT-2015-00-00-00 DRE Program \$180,000 405d \$0 0 M6OT-2015-00-00-00 DRE Conference \$100,000 405d \$0 0 M6OT-2015-00-00-00 CIOT Paid Media \$250,000 405b \$0 0	K8PM-2015-00-00-00			410 PM		
M6OT-2015-00-000 DSOGPO Mobilization \$100,000 405d \$0 0 M6OT-2015-00-000 Metro Checkpoint Grant \$225,000 405d \$225,000 100 M6OT-2015-00-000 Impaired Driving Enforcement \$2,700,000 405d \$2,700,000 100 Program \$2,500,000 405d \$2,700,000 100 M6OT-2015-00-000 District Impaired Driving Model \$2,500,000 405d \$700,000 28 M6OT-2015-00-000 Statewide Impaired Driving \$1,100,000 405d \$0 0 M6OT-2015-00-000 Officer Training \$66,000 405d \$0 0 M6OT-2015-00-000 DRE Program \$180,000 405d \$0 0 M6OT-2015-00-00-00 DRE Program \$180,000 405d \$0 0 M6OT-2015-00-00-00 DRE Conference \$100,000 405d \$0 0 M2X-2015-00-00-00 CIOT Paid Media \$250,000 405b \$36 0 M2X-2015-00-00-00 OPC Program \$428,00						
M6OT-2015-00-00-00 Metro Checkpoint Grant \$225,000 405d \$225,000 100 M6OT-2015-00-00-00 Impaired Driving Enforcement Program \$2,700,000 405d \$2,700,000 100 M6OT-2015-00-00-00 District Impaired Driving Model \$2,500,000 405d \$700,000 28 M6OT-2015-00-00-00 Statewide Impaired Driving Enforcement \$1,100,000 405d \$0 0 M6OT-2015-00-00-00 Officer Training \$66,000 405d \$0 0 M6OT-2015-00-00-00 DRE Program \$180,000 405d \$0 0 M6OT-2015-00-00-00 DRE Conference \$100,000 405d \$0 0 M6OT-2015-00-00-00 DRE Conference \$100,000 405d \$0 0 M6OT-2015-00-00-00 Mothers Against Drunk Driving \$28,000 405d \$0 0 M6OT-2015-00-00-00 Statewide Impaired Driving \$28,000 405b \$0 0 M2X-2015-00-00-00 Sustained CIOT Paid Media \$260,000 405b \$0 0 <						100
M6OT-2015-00-00-00 Impaired Driving Enforcement Program \$2,700,000 405d \$2,700,000 100 M6OT-2015-00-00-00 District Impaired Driving Model \$2,500,000 405d \$700,000 28 M6OT-2015-00-00-00 Statewide Impaired Driving Enforcement \$1,100,000 405d \$60,000 100 M6OT-2015-00-00-00 Officer Training \$66,000 405d \$66,000 100 M6OT-2015-00-00-00 Trace Back Program \$80,000 405d \$0 0 M6OT-2015-00-00-00 DRE Program \$180,000 405d \$0 0 M6OT-2015-00-00-00 DRE Conference \$100,000 405d \$0 0 M6OT-2015-00-00-00 Methers Against Drunk Driving \$28,000 405d \$0 0 M2X-2015-00-00-00 CIOT Paid Media \$250,000 405d \$0 0 M2X-2015-00-00-00 Sustained CIOT Paid Media \$250,000 405b \$0 0 M2X-2015-00-00-00 OPC Program \$428,000 405b \$0 0					· · · · · · · · · · · · · · · · · · ·	-
Program M6OT-2015-00-00-00 District Impaired Driving Model \$2,500,000 405d \$700,000 28 M6OT-2015-00-00-00 Statewide Impaired Driving Enforcement \$1,100,000 405d \$0 0 M6OT-2015-00-00-00 Officer Training \$66,000 405d \$66,000 100 M6OT-2015-00-00-00 DRE Program \$80,000 405d \$0 0 M6OT-2015-00-00-00 DRE Program \$180,000 405d \$0 0 M6OT-2015-00-00-00 DRE Conference \$100,000 405d \$0 0 M6OT-2015-00-00-00 Methers Against Drunk Driving \$28,000 405d \$0 0 M6OT-2015-00-00-00 CIOT Paid Media \$600,000 405b \$0 0 M2X-2015-00-00-00 Sustained CIOT Paid Media \$250,000 405b \$0 0 M2X-2015-00-00-00 OPC Program \$428,000 405b \$0 0 M2X-2015-00-00-00 Observational Seat Belt Survey \$240,000 405b \$0 0 <td></td> <td></td> <td></td> <td></td> <td></td> <td></td>						
M6OT-2015-00-000 Statewide Impaired Driving Enforcement \$1,100,000 405d \$0 0 M6OT-2015-00-000 Officer Training \$66,000 405d \$66,000 100 M6OT-2015-00-000 Trace Back Program \$80,000 405d \$0 0 M6OT-2015-00-000 DRE Program \$180,000 405d \$0 0 M6OT-2015-00-000 DRE Conference \$100,000 405d \$0 0 M6OT-2015-00-00-00 DRE Conference \$100,000 405d \$0 0 M6OT-2015-00-00-00 Mothers Against Drunk Driving \$28,000 405d \$0 0 M2X-2015-00-00-00 CIOT Paid Media \$660,000 405b \$0 0 M2X-2015-00-00-00 Sustained CIOT Paid Media \$250,000 405b \$367,500 86 M2X-2015-00-00-00 OPC Program \$428,000 405b \$367,500 86 M2X-2015-00-00-00 Observational Seat Belt Survey \$240,000 405b \$30 0 Media	M6OT-2015-00-00-00	Program	\$2,700,000	405d	\$2,700,000	
Enforcement M6OT-2015-00-000 Officer Training \$66,000 405d \$66,000 100 M6OT-2015-00-000 Trace Back Program \$80,000 405d \$0 0 M6OT-2015-00-000 DRE Program \$180,000 405d \$0 0 M6OT-2015-00-000 DRE Conference \$100,000 405d \$0 0 M6OT-2015-00-000 DRE Conference \$100,000 405d \$0 0 M6OT-2015-00-000 DRE Conference \$100,000 405d \$0 0 M6OT-2015-00-000 Mothers Against Drunk Driving \$28,000 405d \$0 0 M2X-2015-00-00-00 CIOT Paid Media \$250,000 405b \$0 0 M2X-2015-00-00-00 Sustained CIOT Paid Media \$250,000 405b \$367,500 86 M2X-2015-00-00-00 Observational Seat Belt Survey \$240,000 405b \$0 0 M2X-2015-00-00-00 Motorcycle Awareness \$150,000 2010 \$150,000 100 K6-2015-	M6OT-2015-00-00-00	District Impaired Driving Model	\$2,500,000	405d	\$700,000	28
M6OT-2015-00-000 Trace Back Program \$80,000 405d \$0 0 M6OT-2015-00-000 DRE Program \$180,000 405d \$0 0 M6OT-2015-00-000 DRE Conference \$100,000 405d \$0 0 M6OT-2015-00-000 DRE Conference \$100,000 405d \$0 0 M6OT-2015-00-00-00 Mothers Against Drunk Driving \$28,000 405d \$0 0 M6OT-2015-00-00-00 Mothers Against Drunk Driving \$28,000 405d \$0 0 M2X-2015-00-00-00 CIOT Paid Media \$600,000 405b \$0 0 M2X-2015-00-00-00 Sustained CIOT Paid Media \$250,000 405b \$0 0 M2X-2015-00-00-00 OPC Program \$428,000 405b \$367,500 86 M2X-2015-00-00-00 OPC Program \$428,000 405b \$0 0 M2X-2015-00-00-00 Observational Seat Belt Survey \$240,000 405b \$0 0 K6-2015-00-00-00 Motorcycle Awareness	M6OT-2015-00-00-00		\$1,100,000	405d	\$0	0
M6OT-2015-00-00 DRE Program \$180,000 405d \$0 0 M6OT-2015-00-000 DRE Conference \$100,000 405d \$0 0 M6OT-2015-00-000 Mothers Against Drunk Driving \$28,000 405d \$0 0 M6OT-2015-00-00-00 Mothers Against Drunk Driving \$28,000 405d \$0 0 M2X-2015-00-00-00 CIOT Paid Media \$600,000 405b \$0 0 M2X-2015-00-00-00 Sustained CIOT Paid Media \$250,000 405b \$0 0 M2X-2015-00-00-00 OPC Program \$428,000 405b \$367,500 86 M2X-2015-00-00-00 Observational Seat Belt Survey \$240,000 405b \$367,500 24% K6-2015-00-00-00 Motorcycle Awareness \$150,000 2010 \$150,000 100 M9MA-2015-00-00-00 Motorcycle Awareness \$319,799 405f \$319,799 100% K9-2015-00-00-00 LBRS \$350,000 408 \$350,000 100 K9-2015-00-00-00 <td< td=""><td>M6OT-2015-00-00-00</td><td>Officer Training</td><td>\$66,000</td><td>405d</td><td>\$66,000</td><td>100</td></td<>	M6OT-2015-00-00-00	Officer Training	\$66,000	405d	\$66,000	100
M6OT-2015-00-000 DRE Conference \$100,000 405d \$0 0 M6OT-2015-00-000 Mothers Against Drunk Driving \$28,000 405d \$0 0 M2X-2015-00-000 CIOT Paid Media \$600,000 405b \$0 0 M2X-2015-00-00-00 CIOT Paid Media \$600,000 405b \$0 0 M2X-2015-00-00-00 Sustained CIOT Paid Media \$250,000 405b \$0 0 M2X-2015-00-00-00 OPC Program \$428,000 405b \$367,500 86 M2X-2015-00-00-00 Observational Seat Belt Survey \$240,000 405b \$0 0 M2X-2015-00-00-00 Motorcycle Awareness \$150,000 405b \$0 0 K6-2015-00-00-00 Motorcycle Awareness \$150,000 100 \$150,000 100 M9MA-2015-00-00-00 Motorcycle Awareness \$319,799 405f \$319,799 100% K9-2015-00-00-00 LBRS \$350,000 408 \$350,000 100 K9-2015-00-00-00 TRCC Projects	M6OT-2015-00-00-00	Trace Back Program	\$80,000	405d	\$0	0
M6OT-2015-00-00 Mothers Against Drunk Driving \$28,000 405d \$0 0 M2X-2015-00-00-00 CIOT Paid Media \$600,000 405b \$0 0 M2X-2015-00-00-00 Sustained CIOT Paid Media \$600,000 405b \$0 0 M2X-2015-00-00-00 Sustained CIOT Paid Media \$250,000 405b \$0 0 M2X-2015-00-00-00 Sustained CIOT Paid Media \$220,000 405b \$367,500 86 M2X-2015-00-00-00 OPC Program \$428,000 405b \$367,500 86 M2X-2015-00-00-00 Observational Seat Belt Survey \$240,000 405b \$30 0 M2X-2015-00-00-00 Observational Seat Belt Survey \$240,000 405b \$0 0 M6C-2015-00-00-00 Motorcycle Awareness \$150,000 2010 \$150,000 100 M9MA-2015-00-00-00 Motorcycle Awareness \$319,799 405f \$319,799 100% K9-2015-00-00-00 LBRS \$350,000 408 \$350,000 408 \$0 0 </td <td></td> <td></td> <td></td> <td></td> <td></td> <td>0</td>						0
Total 405d\$7,229,000\$3,841,00053%M2X-2015-00-00CIOT Paid Media\$600,000405b\$00M2X-2015-00-00Sustained CIOT Paid Media\$250,000405b\$367,50086M2X-2015-00-00-00OPC Program\$428,000405b\$367,50086M2X-2015-00-00-00Observational Seat Belt Survey\$240,000405b\$00Total 405b\$1,518,000\$000Total 405b\$1,518,000\$150,000100Total 2010\$150,0002010\$150,000100Motorcycle Awareness\$150,000\$100100%M9MA-2015-00-00-00Motorcycle Awareness\$319,799405f\$319,799100K9-2015-00-00-00LBRS\$350,000408\$350,000100K9-2015-00-00-00TRCC Projects\$650,000408\$00	M6OT-2015-00-00-00		. ,	405d	· · · · · · · · · · · · · · · · · · ·	0
M2X-2015-00-00CIOT Paid Media\$600,000405b\$00M2X-2015-00-00Sustained CIOT Paid Media\$250,000405b\$00M2X-2015-00-00OPC Program\$428,000405b\$367,50086M2X-2015-00-00Observational Seat Belt Survey\$240,000405b\$00Total 405b\$1,518,000405b\$00K6-2015-00-00Motorcycle Awareness\$150,0002010\$150,000100Total 2010\$150,0002010\$150,000100%M9MA-2015-00-00Motorcycle Awareness\$319,799405f\$319,799100K9-2015-00-00-00LBRS\$350,000408\$350,000100K9-2015-00-00-00TRCC Projects\$650,000408\$00	M6OT-2015-00-00-00	Mothers Against Drunk Driving	\$28,000	405d		
M2X-2015-00-00 Sustained CIOT Paid Media \$250,000 405b \$0 0 M2X-2015-00-00 OPC Program \$428,000 405b \$367,500 86 M2X-2015-00-00 Observational Seat Belt Survey \$240,000 405b \$0 0 M2X-2015-00-00 Observational Seat Belt Survey \$240,000 405b \$0 0 M2X-2015-00-00-00 Motorcycle Awareness \$1,518,000 2010 \$150,000 100 K6-2015-00-00-00 Motorcycle Awareness \$150,000 2010 \$150,000 100 M9MA-2015-00-00-00 Motorcycle Awareness \$319,799 405f \$319,799 100 K9-2015-00-00-00 LBRS \$350,000 408 \$350,000 100 K9-2015-00-00-00 TRCC Projects \$650,000 408 \$0 0					. , ,	53%
M2X-2015-00-00 OPC Program \$428,000 405b \$367,500 86 M2X-2015-00-00 Observational Seat Belt Survey \$240,000 405b \$0 0 Total 405b \$1,518,000 405b \$367,500 24% K6-2015-00-00 Motorcycle Awareness \$150,000 2010 \$150,000 100 M9MA-2015-00-00 Motorcycle Awareness \$319,799 405f \$319,799 100 K9-2015-00-00-00 LBRS \$350,000 408 \$350,000 100 K9-2015-00-00-00 TRCC Projects \$650,000 408 \$0 0						0
M2X-2015-00-00 Observational Seat Belt Survey \$240,000 405b \$0 M2X-2015-00-00 Motorcycle Awareness \$1,518,000 2010 \$367,500 24% K6-2015-00-00 Motorcycle Awareness \$150,000 2010 \$150,000 100 M9MA-2015-00-00 Motorcycle Awareness \$319,799 405f \$319,799 100 M9MA-2015-00-00 Motorcycle Awareness \$319,799 405f \$319,799 100% K9-2015-00-00-00 LBRS \$350,000 408 \$350,000 100 K9-2015-00-00-00 LBRS \$350,000 408 \$350,000 100 K9-2015-00-00-00 TRCC Projects \$650,000 408 \$0 0						
Total 405b \$1,518,000 \$367,500 24% K6-2015-00-00 Motorcycle Awareness \$150,000 2010 \$150,000 100 Total 2010 \$150,000 \$150,000 \$100% \$100% M9MA-2015-00-000 Motorcycle Awareness \$319,799 405f \$319,799 100 M9MA-2015-00-000 LBRS Total 405f \$319,799 408 \$350,000 100 K9-2015-00-00-00 LBRS \$350,000 408 \$350,000 100 K9-2015-00-00-00 TRCC Projects \$650,000 408 \$0 0						
K6-2015-00-00 Motorcycle Awareness \$150,000 2010 \$150,000 100 Total 2010 \$150,000 \$150,000 \$150,000 100% M9MA-2015-00-000 Motorcycle Awareness \$319,799 405f \$319,799 100 K9-2015-00-00-00 LBRS \$350,000 408 \$350,000 100 K9-2015-00-00-00 TRCC Projects \$650,000 408 \$0 0	M2X-2015-00-00-00	· · · · · · · · · · · · · · · · · · ·		405b		-
Total 2010 \$150,000 \$150,000 100% M9MA-2015-00-00 Motorcycle Awareness \$319,799 405f \$319,799 100 From the system Total 405f \$319,799 405f \$319,799 100% K9-2015-00-00 LBRS \$350,000 408 \$350,000 100 K9-2015-00-00 TRCC Projects \$650,000 408 \$0 0						
M9MA-2015-00-00 Motorcycle Awareness \$319,799 405f \$319,799 100 Total 405f \$319,799 405f \$319,799 100% K9-2015-00-00 LBRS \$350,000 408 \$350,000 100 K9-2015-00-00 TRCC Projects \$650,000 408 \$0 0	K6-2015-00-00-00			2010		
Total 405f\$319,799\$319,799100%K9-2015-00-00LBRS\$350,000408\$350,000100K9-2015-00-00TRCC Projects\$650,000408\$00						
K9-2015-00-00LBRS\$350,000408\$350,000100K9-2015-00-00TRCC Projects\$650,000408\$00	M9MA-2015-00-00-00	-		405f		
K9-2015-00-00TRCC Projects\$650,000408\$00				400		
· · ·						
Obio FEY2015 Highway Safety Plan 229		· · · · · · · · · · · · · · · · · · ·		408	\$0	-

		Total 408	\$1,000,000		\$350,000	35%
M3DA-2015-00-00-00	TRCC Projects		\$4,106,560	405c	\$0	0
		Total 405c	\$4,106,560		\$0	0
		Total Programs	\$27,450,859		\$12,988,299	47%

Acronyms and Definitions

AER	Annual Evaluation Report
AMA	American Motorcycle Association
ARIDE	Advanced Roadside Impaired Driving Enforcement
BAC	Blood Alcohol Content
BSSA	Buckeye State Sheriff's Association
CIOT	Click It or Ticket
CODES	Crash Outcome Data Evaluation System
CPS	Child Passenger Safety
DEC	Drug Evaluation and Classification
DRE	Drug Evaluation Expert
DSOGPO	Drive Sober or Get Pulled Over
DUI	Driving Under the Influence
EMS	Emergency Medical Services
ESMD	Electronic Speed Measuring Device
FARS	Fatality Analysis Reporting System
FHWA	Federal Highway Administration
HSM	Highway Safety Manual
HSP	Highway Safety Plan
HVEO	High Visibility Enforcement Overtime
LBRS	Location Based Response System
LEL	Law Enforcement Liaison
MAP-21	Moving Ahead for Progress in the 21 st Century
MO	Motorcycle Ohio
MORPC	Mid-Ohio Regional Planning Committee
NHTSA	National Highway Traffic Safety Administration
OACP	Ohio Association of Chiefs of Police
OCJS	Office of Criminal Justice Services
ODH	Ohio Department of Health
ODOT	Ohio Department of Transportation
ODPS	Ohio Department of Public Safety
OIU	Ohio Investigative Unit
OLEG	Ohio Law Enforcement Gateway
OPC	Occupant Protection Coordinator
OPOTA	Ohio Peace Officer Training Academy
OPTS	Ohio Partnership for Traffic Safety
OSHP	Ohio State Highway Patrol
OTSO	Ohio Traffic Safety Office
OVI	Operating a Vehicle Impaired
PUCO	Public Utilities Commission
SFST	Standardized Field Sobriety Testing
SHSP	Strategic Highway Safety Plan
SMART	Sober, Motorcycle endorsed, Alert, Right gear, Trained
TRCC	Traffic Records Coordinating Committee
TSRP	Traffic Safety Resource Prosecutor
VMT	Vehicle Miles Traveled
WHYB	What's Holding You Back