Docket: 01-022N11-B

Comment Number	umber Received Submitter/Firm/Subject		Pages	Date of Document
09404	04/24/2003	WALTER J. LEWIS PORSCHE	7	09/09/2002
09405	04/24/2003	EL DORADO FOUNDRY MACHINE & SUPF	l PLY CO.	01/14/2002
09406	04/24/2003	CORBIN MOTORS	1	00/00/0000
09407	04/24/2003	BLUE THUNDER CUSTOM MOTORCYCLE	s 0	11/27/2002
09408	04/24/2003	KAR FABRICATION	1	12/05/2002
09409	04/24/2003	JEFFREY L. LINK SUZUKI	7	12/12/2002
09410	04/24/2003	JOHNSON FARM MACHINERY CO. INC.	1	11/21/2002
09411	04/24/2003	J. D. SUTHERLAND CUSTOMS	1	11/21/2002
09412	04/24/2003	TSE INTERNATIONAL	1	00/00/0000
09413	04/24/2003 RE: MANC	RANDALL S. ROYER RANDALL S. ROYER ATTORNEY AT LAW O PRODUCTS INC.	2	12/17/2002
09414	04/24/2003	CORULLO FOREST PRODUCTS CORP.	1	12/18/2002
09415	04/24/2003	DAZON (ARIZONA) INC.	1	12/28/2002
09416	04/24/2003	LITTLE STANLEY CYCLES	1	11/08/2003
09417	04/24/2003	VALERIE L. TWEEDIE WINDWARD CAMPERS INC.	2	11/08/2002
09418	04/24/2003	PANOZ AUTO DEVELOPMENT	1	10/22/2002
09419	04/24/2003	RICK G. WALSTAD SPLASH MARINE, L. L. C.	1	10/29/2002
09420	04/24/2003	EZ DRAW TRAILERS INC.	2	12/18/2002

072-N/IB

AMERICAN SUZUKI MOTOR CORPORATION

December 12, 2002



N5884VTT.WMI.doc

Administrator National Highway Traffic Safety Administration 400 Seventh Street, S.W. Washington DC 20590

> Attn: VIN Coordinator Re: Part 565 Update for Motorcycles

Pursuant to the requirements of Part 565 we are updating the VIN encoding for Suzuki motorcycle products imported into the USA and its territories. Attached are copies of Suzuki's VIN encoding for model years 2002 and 2003. The first section describes the encoding used by Suzuki. The second section of the attachments describes VINs that used for Suzuki street motorcycles. You will note that Suzuki now imports some motorcycles that are manufactured in Spain (Suzuki Motors España, S.A.). The WMI code for the Spain plant is **VTT**.

Also included as part of this submission are the VIN encoding for all other Suzuki motorcycle (off-road motorcycles and competition motorcycles) and All-Terrain Vehicle (ATV) products sold in the U.S. and Canada for the 2002 and 2003 model years. All Suzuki motorcycle and ATV products share a 17-digit VIN patterned after the requirements in Part 565.

To confirm conversations with NHTSA staff, beginning with the 2003 model year Suzuki and Kawasaki entered into a production alliance. Both companies produce some products for the other; mostly off-road motorcycles and ATVs. Suzuki does produce one street motorcycle for Kawasaki. The alliance products are duly described in the attached 2003 encoding. For convenience the VINs of the alliance products, as a group, are duplicated at the end of the 2003 VIN encoding attachment.


We trust this meets with your approval. Should you have any questions regarding Suzuki VINs, please contact this office.

Sincerely,

Teffrey L. Link Certification Manager Government Relations Department

Attachment. j1

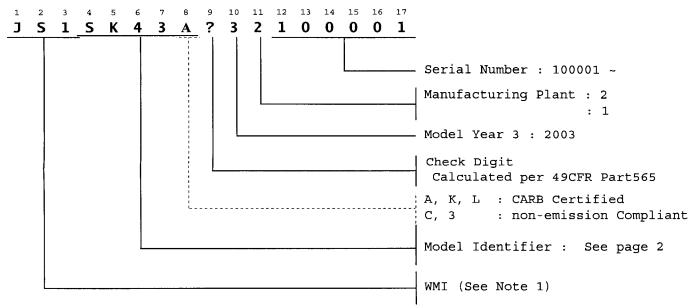
H:\CERT\MC2003\VIN\N5884VTT.WMI.doc



## <u>Vehicle Identification Number Coding System for</u> 2003 Model Year SUZUKI Motorcycles and All Terrain Vehicles

SUZUKI VIN system is constructed in accordance with Part 565 - Vehicle Identification Number Requirements, Title 49 Code of Federal Regulations, and consists of 17 characters of arabic numbers and roman letters.

Each decipherable content of characters and SUZUKI's own information are described as follows.



Note	:	1.	JS1:	Make	code	for	SUZU	ΚI	(Su	zuki,	, Japan	production)
				Motorc	ycle fo	or sa	ale i	n U	.s.	and	Canada	

- 2. JSA: Make code for SUZUKI (Suzuki, Japan production) ATV for sale in U.S. and Canada
- 3. LM1: Make code for SUZUKI (Suzuki , Taiwan production) Motorcycle for sale in U.S. and Canada
- 4. LM4: Make code for SUZUKI (Suzuki , Taiwan production) ATV for sale in U.S. and Canada
- 5. KM4: Make code for SUZUKI (Suzuki , Korea production) ATV for sale in U.S. and Canada
- 6. VTT: Make code for SUZUKI (Suzuki , Spain production) Motorcycle for sale in U.S. and Canada
- 7. **5SA:** Make code for SUZUKI (Suzuki , USA production) Motorcycle for sale in U.S. and Canada

	VINs	FOR 2003(K3) M	IODEL YEAI	R MOTORCY	CLES and ATVs
			49-state, 50	)-state	A A A A A A A A A A A A A A A A A A A
MC	DDEL	VIN *	ENG. NO.	Cyl-Disp	Remark
On-Road					
	DR200SE	JS1 <b>SH42A_</b> 32	H402	L1-199	
	GZ250	VTT <b>NJ48A_</b> 32	J430	L1-249	
	AN400	JS1 <b>CK43A_</b> 32	K429	L1-385	NEW
	DR-Z400S	JS1 <b>SK43A_</b> 32	K419	L1-398	
	KLX400A	JS1 <b>SK43B_</b> 32	K419	L1-398	Produced by Suzuki for Kawasaki
	GS500	VTT <b>GM51A_</b> 32	M501	L2-487	Canada only
	GSX600F	JS1 <b>GN79A_</b> 32	N717	L4-600	
	GSX-R600	JS1 <b>GN7BA_</b> 32	N723	L4-599	· · · · · · · · · · · · · · · · · · ·
	GSF600S	JS1 <b>GN7AA_</b> 32	N721	L4-600	
	AN650	JS1 <b>CP51A_</b> 32	P506	L2-638	NEW
	DR650SE	JS1 <b>SP46A_</b> 32	P409	L1-644	
	SV650	JS1 <b>VP53A_</b> 32	P507	V2-645	
	SV650S	JS1 <b>VP53A_</b> 32	P507	V2-645	
	LS650P	JS1 <b>NP41A_</b> 32	P401	L1-652	
	GSX750F	JS1 <b>GR7GA_</b> 32	R736	L4-750	
	GSX-R750	JS1 <b>GR7HA_</b> 32	R737	L4-749	
	VS800GL	JS1 <b>VS52A_</b> 32	S503	V2-805	
	VZ800	JS1 <b>VS53A_</b> 32	S506	V2-805	
	VL800	JS1 <b>VS54A_</b> 32	S509	V2-805	
	TL1000R	JS1 <b>VT52A_</b> 32	T504	V2-996	
	DL1000	JS1 <b>VT53A_</b> 32	T507	V2-996	
	SV1000	JS1 <b>VT54A_</b> 32	T508	V2-996	NEW
	SV1000S	JS1 <b>VT54A_</b> 32	T508	V2-996	NEW
	GSX-R1000	JS1 <b>GT75A_</b> 32	T711	L4-988	
	GSF1200	JS1 <b>GV77A_</b> 32	V720	L4-1157	
	GSF1200S	JS1 <b>GV77A_</b> 32	V720	L4-1157	
	GSX1300R	JS1 <b>GW71A_</b> 32	W701	L4-1298	
	VS1400GLP	JS1 <b>VX51L_</b> 32	X501	V2-1360	
	VL1500	JS1 <b>VY51A_</b> 32	Y501	V2-1462	

\*VIN = WMI + MODEL IDENTIFIER + MODEL YEAR DESIGNATE + ASSEMBLY PLANT + SEQUENTIAL PRODUCTION NUMBER

VINs	FOR 2003(K3) M	IODEL YEAR	<b>MOTORCY</b>	CLES and ATVs
	<del></del>			
DEL	VIN *	ENG. NO.	Cyl-Disp	Remark
JR50	LM1 <b>JA143_</b> 31	A102	L1-49	
KDX50A	LM1 <b>JA14C_</b> 31	A102	L1-49	Produced by Suzuki for Kawasaki
JR80	LM1 <b>DC143_</b> 31	C106	L1-79	
DR-Z110	JKALXSB1	LX110BE	L1-112	PRODUCED BY KAWASAKI
DR-Z125	JS1 <b>DF43A_</b> 32	F445	L1-124	
DR-Z125L	JS1 <b>DF43B_</b> 32	F445	L1-124	
KLX125A	JS1 <b>DF43D_</b> 32	F445	L1-124	Produced by Suzuki for Kawasaki
KLX125B	JS1 <b>DF43E_</b> 32	F445	L1-124	Produced by Suzuki for Kawasaki
DR-Z250	JS1 <b>DJ43A_</b> 32	J428	L1-249	
DR-Z400	JS1 <b>DK423_</b> 32	K416	L1-398	
DR-Z400E	JS1 <b>DK433_</b> 32	K417		
KLX400B	JS1 <b>DK43C_</b> 32	K417	L1-398	Produced by Suzuki for Kawasaki
RM60	JKAKXXCC 3D	KX060CE	L1-60	PRODUCED BY KAWASAKI
RM65	JKBKXEBC_3A	KX065AE	L1-64	PRODUCED BY KAWASAKI
RM85	LM1 <b>RD16C_</b> 31	D107	L1-85	
RM85L	LM1 <b>RD17C_</b> 31	D107	L1-85	••••••••••••••••••••••••••••••••••••••
RM100	JKAKXTEC_3A	KX100CE	L1-99	PRODUCED BY KAWASAKI
RM125	JS1 <b>RF16C_</b> 32	F134	L1-124	
RM250	JS1 <b>RJ18C_</b> 32	J119	L1-249	
				and the second
LT-A50	LM4 <b>AA123_</b> 31	A110	L1-49	· · · · · · · · · · · · · · · · · · ·
KSF50A	LM4 <b>AA12C_</b> 31	A110	L1-49	Produced by Suzuki for Kawasaki
LT80	LM4 <b>AC113_</b> 31	C113	L1-82	
KSF80A	LM4 <b>AC11C_</b> 31	C113	L1-82	Produced by Suzuki for Kawasaki
LT-F160	KM4 <b>AG43A_</b> 31	G402	L1-158	······
LT-F250		J434	L1-246	
			the second s	<u>.</u>
				· · · · · · · · · · · · · · · · · · ·
				······································
				Produced by Suzuki for Kawasaki
				TOULCO OF GUZUNI IOT NAWASAN
LT-A500F	JSAAM43A_32	M409	L1-493	
	DEL JR50 KDX50A JR80 DR-Z110 DR-Z125 DR-Z125L KLX125A KLX125A KLX125B DR-Z250 DR-Z400 DR-Z400 DR-Z400 DR-Z400 CR-Z400 EX KLX400B RM65 RM85 RM85 RM85L RM100 RM125 RM85L RM100 RM125 RM250 LT-A50 KSF50A LT-A50 KSF50A LT-F160 LT-F250 LT-F40 LT-F400 LT-F400 LT-F400 LT-F400 LT-F400 LT-F400 LT-F400 LT-F400 L	DEL VIN *   JR50 LM1JA143_31   KDX50A LM1JA14C_31   JR80 LM1DC143_31   DR-Z110 JKALXSB1   DR-Z125 JS1DF43A_32   DR-Z125 JS1DF43B_32   KLX125A JS1DF43B_32   KLX125B JS1DF43E_32   DR-Z250 JS1DF43E_32   DR-Z400 JS1DK423_32   DR-Z400 JS1DK433_32   DR-Z400E JS1DK433_32   DR-Z400E JS1DK43C_32   DR-Z400E JS1DK43C_32   DR-Z400E JS1DK43C_32   RM60 JKAKXXCC_3D   RM65 JKBKXEBC_3A   RM65 JKBKXEBC_3A   RM65 JKBKXEBC_3A   RM100 JKAKXTEC_3A   RM125 JS1RF16C_32   RM125 JS1RF16C_32   RM125 JS1RJ18C_32   LT-A50 LM4AA123_31   KSF50A LM4AC113_31   KSF80A LM4AC113_31   LT-F160 KM4AG43A_31   LT-F400	49-state, 50   DDEL VIN * ENG. NO.   JR50 LM1JA143_31 A102   KDX50A LM1JA14C_31 A102   JR80 LM1DC143_31 C106   DR-Z110 JKALXSB1 LX110BE   DR-Z125 JS1DF43A_32 F445   DR-Z125 JS1DF43B_32 F445   KLX125A JS1DF43E_32 F445   KLX125B JS1DF43E_32 F445   DR-Z100 JS1DF43E_32 F445   DR-Z100 JS1DF43E_32 F445   DR-Z250 JS1DF43E_32 K416   DR-Z400E JS1DK43C_32 K417   KLX400B JS1DK43C_32 K417   KLX400B JS1DK43C_32 K417   RM60 JKAKXXCC_3D KX060CE   RM65 JKBKXEBC_3A KX060CE   RM65 JKBKXEBC_3A KX060CE   RM55 LM1RD17C_31 D107   RM50 JS1RJ18C_32 J119   - - -   LT-A50	JR50 LM1JA143_31 A102 L1-49   KDX50A LM1JA14C_31 A102 L1-49   JR80 LM1DC143_31 C106 L1-79   DR-Z110 JKALXSB1 LX110BE L1-112   DR-Z125 JS1DF43A_32 F445 L1-124   DR-Z125 JS1DF43B_32 F445 L1-124   KLX125A JS1DF43B_32 F445 L1-124   KLX125B JS1DF43B_32 F445 L1-124   DR-Z250 JS1DJ43A_32 J428 L1-249   DR-Z400E JS1DK433_32 K416 L1-398   DR-Z400E JS1DK43C_32 K417 L1-398   RKLX400B JS1DK43C_32 K417 L1-398   RM60 JKAKXXCC_3D KX060CE L1-60   RM65 JKBKXEBC_3A KX065AE L1-64   RM85 LM1RD16C_31 D107 L1-85   RM100 JKAKXXCC_3A KX100CE L1-99   RM125 JS1RF16C_32 F134 L1-124   RM250

\*VIN = WMI + MODEL IDENTIFIER + MODEL YEAR DESIGNATE + ASSEMBLY PLANT + SEQUENTIAL PRODUCTION NUMBER NEC = Non-Emission Compliant

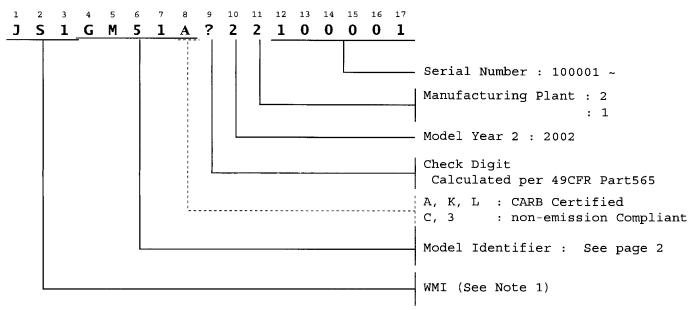
			49-state, 50-	-state		
MC	DDEL	VIN	ENG. NO.	Cyl-Disp	Remark	
Off-Road						
	KDX50A	LM1 <b>JA14C_</b> 31	A102	L1-49	Produced by Suzuki for Kawasaki	
	DR-Z110	JKALXSB1_3D	LX110BE	L1-112	PRODUCED BY KAWASAKI	
	KLX125A	JS1 <b>DF43D_</b> 32	F445	L1-124	Produced by Suzuki for Kawasaki	
	KLX125B	JS1 <b>DF43E_</b> 32	F445	L1-124	Produced by Suzuki for Kawasaki	
	KLX400B	JS1 <b>DK43C_</b> 32	K417	L1-398	Produced by Suzuki for Kawasaki	
Competition						
	RM60	JKAKXXCC_3D	KX060CE	L1-60	PRODUCED BY KAWASAKI	
	RM65	JKBKXEBC_3A	KX065AE	L1-64	PRODUCED BY KAWASAKI	
	RM100	JKAKXTEC_3A	KX100CE	L1-99	PRODUCED BY KAWASAKI	
ATV						
	KSF50A	LM4 <b>AA12C_</b> 31	A110	L1-49	Produced by Suzuki for Kawasaki	

AIV					
	KSF50A	LM4 <b>AA12C_</b> 31	A110	L1-49	Produced by Suzuki for Kawasaki
	KSF80A	LM4 <b>AC11C_</b> 31	C113	L1-82	Produced by Suzuki for Kawasaki
	KSF400A	JSA <b>AK47B_</b> 32	K428	L1-398	Produced by Suzuki for Kawasaki
On-Road	2				
	KLX400A	JS1 <b>SK43B_</b> 32	K419	L1-398	Produced by Suzuki for Kawasaki

## Vehicle Identification Number Coding System for 2002 Model Year SUZUKI Motorcycles and All Terrain Vehicles

SUZUKI VIN system is constructed in accordance with Part 565 - Vehicle Identification Number Requirements, Title 49 Code of Federal Regulations, and consists of 17 characters of arabic numbers and roman letters.

Each decipherable content of characters and SUZUKI's own information are described as follows.



Note : 1.	JS1: Make code for SUZUKI (Suzuki, Japan production)
	Motorcycle for sale in U.S. and Canada
2.	JSA: Make code for SUZUKI (Suzuki, Japan production)
	ATV for sale in U.S. and Canada
3.	LM1: Make code for SUZUKI (Suzuki , Taiwan production)
	Motorcycle for sale in U.S. and Canada
4.	LM4: Make code for SUZUKI (Suzuki , Taiwan production)
	ATV for sale in U.S. and Canada
5.	KM4: Make code for SUZUKI (Suzuki , Korea production)
	ATV for sale in U.S. and Canada
6.	VTT: Make code for SUZUKI (Suzuki , Spain production)
	Motorcycle for sale in U.S. and Canada
7.	5S1: Make code for SUZUKI (Suzuki , USA production)
	Motorcycle for sale in U.S. and Canada
8.	5SA: Make code for SUZUKI (Suzuki , USA production)
	ATV for sale in U.S. and Canada

Revised: 29may2002 jL

					LES and ATVs
			49-state, 50-		· · · · · · · · · · · · · · · · · · ·
MODEL		VIN *	ENG. NO.	Cyl-Disp	Remark
On-Road					
	DR200SE	JS1 <b>SH42A_</b> 22	H402	L1-199	
	GZ250	VTT <b>NJ48A_</b> 22	J430	L1-249	
	DR-Z400S	JS1 <b>SK43A_</b> 22	K419	L1-398	
	GS500	JS1 <b>GM51A_</b> 22	M501	L2-487	
	GSX600F	JS1 <b>GN79A_</b> 22	N717	L4-600	
	GSX-R600	JS1 <b>GN7BA_</b> 22	N723	L4-599	
	GSF600S	JS1 <b>GN7AA_</b> 22	N721	L4-600	
	DR650SE	JS1 <b>SP46A_</b> 22	P409	L1-644	
	SV650	JS1 <b>VP52A_</b> 22	P503	V2-645	
	SV650S	JS1 <b>VP52A_</b> 22	P503	V2-645	
	LS650P	JS1 <b>NP41A_</b> 22	P401	L1-652	
	GSX750F	JS1 <b>GR7GA_</b> 22	R736	L4-750	
	GSX-R750	JS1 <b>GR7HA_</b> 22	R737	L4-749	
	VS800GL	JS1 <b>VS52A_</b> 22	S503	V2-805	
	VZ800	JS1 <b>VS53A_</b> 22	S506	V2-805	
	VL800	JS1 <b>VS54A_</b> 22	S509	V2-805	
	TL1000R	JS1 <b>VT52A_</b> 22	T504	V2-996	
	DL1000	JS1 <b>VT53A_</b> 22	T507	V2-996	new
	GSX-R1000	JS1 <b>GT74A_</b> 22	T708	L4-988	
	GSF1200	JS1 <b>GV77A_</b> 22	V720	L4-1157	
	GSF1200S	JS1 <b>GV77A_</b> 22	V720	L4-1157	
	GSX1300R	JS1 <b>GW71A_</b> 22	W701	L4-1298	
	VS1400GLP	JS1 <b>VX51L_</b> 22	X501	V2-1360	
	VL1500	JS1 <b>VY51A_</b> 22	Y501	V2-1462	
Off-Road					
	JR50	LM1 <b>JA143_</b> 21	A102	L1-49	
	JR80	LM1 <b>DC143_</b> 21	C106	L1-79	
	DR-Z250	JS1 <b>DJ43A_</b> 22	J428	L1-249	
	DR-Z400	JS1 <b>DK423_</b> 22	K416	L1-398	
	DR-Z400E	JS1 <b>DK433</b> _22	K417	L1-398	
Competition					
	RM85	LM1 <b>RD16C_</b> 21	D107	L1-85	
	RM125	JS1 <b>RF16C_</b> 22	F134	L1-124	
	RM250	JS1 <b>RJ18C_</b> 22	J119	L1-249	
ATV					
	LT-A50	LM4 <b>AA123_</b> 21	A110	L1-49	
	LT80	LM4 <b>AC113_</b> 21	C113	L1-82	
	LT-F160	KM4 <b>AG43A_</b> 21	G402	L1-158	
	LT-F250	JSA <b>AJ51A_</b> 22	J434	L1-246	
	LT-F250F	JSA <b>AJ50A_</b> 22	J413	L1-246	
	LT-F300F	JSA <b>AK43A_</b> 22	К403	L1-280	
	LT-F400	JSA <b>AK45A_</b> 22	K422	L1-376	
	LT-F400F	JSA <b>AK46A_</b> 22	K423	L1-376	
	LT-A400	JSA <b>AK45K_</b> 22	K420	L1-376	
	LT-A400F	JSA <b>AK46K_</b> 22	K421	L1-376	
	LT-F500F	JSA <b>AM41A_</b> 22	M405	L1-493	· · · · · · · · · · · · · · · · · · ·

\*VIN = WMI + MODEL IDENTIFIER + MODEL YEAR DESIGNATE + ASSEMBLY PLANT + SEQUENTIAL PRODUCTION NUMBER