# Louisiana Highway Safety Plan

# Federal Fiscal Year 2021

prepared for

**National Highway Traffic Safety Administration** 

prepared by

Louisiana Highway Safety Commission 7919 Independence Boulevard, Suite 2100 Baton Rouge, LA 70806 http://www.lahighwaysafety.org

date

July 31, 2020

# **Table of Contents**

1.0	Loui	siana's Highway Safety Planning Process	1
	1.1	Introduction	1
	1.2	Overview of the Planning Process	3
	1.3	Problem Identification Process	8
	1.4	Performance Measures and Targets	18
	1.5	Evidence-Based Traffic Safety Enforcement Program	35
2.0	High	ıway Safety Plan	38
	2.1	Impaired Driving	38
	2.2	Occupant Protection	54
	2.3	Traffic Records	62
	2.4	Motorcycle Safety	66
	2.5	Police Traffic Services	69
	2.6	Railroad/Highway Crossings	74
	2.7	Community Traffic Safety Program	76
	2.8	Non-motorized Safety	80
	2.9	Teen Traffic Safety Program	82
	2.10	Distracted Driving	88
	2.11	Hazard Elimination/Highway Safety Improvement Program (HSIP)	92
	2.12	Planning and Administration	92
3.0	Perf	ormance Report	97
4.0	Prog	ram Funding	99
	4.1	FFY 2021 Available Funding	99
	4.2	FFY 2021 Funding Distribution by Program Area	100
	4.3	FFY 2021 Match / Local Benefit / MOE	101
5.0	Stat	e Certifications and Assurances	106
	5.1	Appendix A to Part 1300 – Certification and Assurances for Highway Safety Grants	106
6.0	Stat	e Certifications and Assurances	119
	6.1	Appendix B to Part 1300 – Application Requirements for Section 405 and Section 1906 Grants	119
	6.2	Appendix C to Part 1300 – Assurances for Teen Traffic Safety Program (23 CFR 1300.11(e))	135

# List of Tables

Table 1.1	Annual HSP Planning Calendar	5
Table 1.2	Traffic Information Overview	9
Table 1.3	Louisiana Population Demographics 2019	12
Table 1.4	FFY 2021 Louisiana Core Performance Measures 2014 to 2019	14
Table 1.5	Seat Belts, Speeding, and Impaired Driving Attitudinal Survey <i>Louisiana</i> Drivers	16
Table 1.6	Program Area Targets and Performance Measures	19
Table 2.1	General Statistics	39
Table 2.2	Traffic Impairment Cases	40
Table 2.3	Drugs Detected in Traffic Impairment Cases	41
Table 2.4	Number of Vehicles Involved in Fatal, Injury or Property Damage Crash Due to Most Common Distraction Types	88
Table 2.5	Related Factors for Drivers Involved in Fatal Crashes	89
Table 2.6	Age Breakdown Responding to "How often do you text while driving?"	90
Table 2.7	Positions and Funding Source	96
Table 3.1	Progress in Meeting FFY 2020 Performance Targets	97
Table 3.2	Progress in Statewide Observed Seat Belt Use Rate	98
Table 4.1	Available Funding	99

# List of Figures

Figure 1.1	Organizational Chart	1
Figure 1.2	Fatalities Trend Line Analysis	. 22
Figure 1.3	Serious Injuries Trend Line Analysis	. 23
Figure 1.4	Fatality Rate per 100 MVMT Trend Line Analysis	. 24
Figure 1.5	Unrestrained Fatalities Trend Line Analysis	. 25
Figure 1.6	Observed Usage Rate Trend Line Analysis	. 26
Figure 1.7	Alcohol-Impaired Fatalities Trend Line Analysis	. 27
Figure 1.8	Speeding-Related Fatalities Trend Line Analysis	. 28
Figure 1.9	Motorcyclist Fatalities Trend Line Analysis	. 29
Figure 1.10	Unhelmeted Motorcyclist Fatalities Trend Line Analysis	. 30
Figure 1.11	Young Drivers Fatalities Trend Line Analysis	. 31
Figure 1.12	Pedestrian Fatalities Trend Line Analysis	. 32
Figure 1.13	Bicyclist Fatalities Trend Line Analysis	. 33
Figure 1.14	Rail-Highway Fatalities Trend Line Analysis	. 34
Figure 1.15	Distracted Driving Fatalities Trend Line Analysis	. 35
Figure 2.1	Unbelted Fatalities as a Percentage of Total Fatalities, by Age Group 2019	. 55
Figure 2.2	Motorcycle/Motor Vehicle Crashes	. 67

# List of Acronyms

BAC Blood Alcohol Concentration

CDS Crash Data System

CTW Countermeasures That Work

CMV Commercial Motor Vehicle

CPS Child Passenger Safety

DOTD Louisiana Department of Transportation and Development

DPS Department of Public Safety

DRE Drug Recognition Expert

DWI Driving While Intoxicated

FARS Fatality Analysis Reporting System

FAST Act Fixing America's Surface Transportation Act

FFY Federal Fiscal Year

FHWA Federal Highway Administration

GIS Geographic Information Systems

HSIP Highway Safety Improvement Program

ISDS Information Systems and Decision Sciences (at LSU)

JUDE Juvenile Underage Drinking Enforcement

LaHEC Louisiana Higher Education Coalition to Reduce Alcohol, Tobacco, and Other

Drugs

LEL Law Enforcement Liaison

LHSC Louisiana Highway Safety Commission

LSP Louisiana State Police

LSU Louisiana State University

MAC Motorcycle Awareness Campaign

MADD Mothers Against Drunk Driving

MAP-21 Moving Ahead for Progress in the 21st Century

MPO Metropolitan Planning Organizations

MMUCC Model Minimum Uniform Crash Criteria

NHTSA National Highway Traffic Safety Administration

NPSP National Priority Safety Programs

OLA Office of Legal Affairs (DPS)

OP Occupant Protection

P&A Planning and Administration

PDO Property Damage Only

PI&E Public Information and Education

PIO Public Information Officer

PTS Police Traffic Services

SCPDC South Central Planning and Development Commission

SFST Standardized Field Sobriety Test

SHSP Strategic Highway Safety Plan

TRCC Traffic Records Coordinating Committee

VIP Victim Impact Panels

VIN Vehicle Identification Number

VMT Vehicle Miles Traveled

# A Message from Lisa Freeman

Governor's Representative for Highway Safety

The human and economic consequences of motor vehicle crashes in Louisiana are unacceptable. The Louisiana Highway Safety Commission (LHSC) recognizes that future improvements can only be attained through increased collaboration and the expansion of partnerships with multiple State and Federal agencies; municipal, parish, and state law enforcement agencies; and nonprofit organizations throughout Louisiana. This Highway Safety plan serves as our strategic foundation for the upcoming Federal Fiscal Year, and we are pleased to include a host of partners to help carry out this work.

Notably each year since 2012, Louisiana has exceeded the Strategic Highway Safety Plan (SHSP) goal to halve fatalities by 2030. Over the last ten years, traffic fatalities and serious injuries have decreased nearly 12 and 10 percent, respectively. We've seen encouraging improvements in some safety areas, such as a historic high seat belt use rate, a model child safety seat law enacted, a 37 percent decrease in fatalities among drivers under age 21, and a 53 percent decrease in speeding-related fatalities since 2009. However, some areas, such as impaired driving that represent 28 percent of our fatalities, continue to be a safety concern on our roadways. While Louisiana has experienced an overall 25 percent decrease in alcohol-impaired driving fatalities, we continue to focus on this critical issue and address the additional issue of drug impaired driving. Overall, in 2018 a total of 771 lives were lost on Louisiana roadways, after seeing fatalities decrease to 680 in 2011. In 2018, Louisiana recorded 164 pedestrian fatalities, 79 motorcyclist fatalities, and 29 bicyclist fatalities among these vulnerable road users. In 2018, the motor vehicle fatality crash rate per 100 million vehicle miles traveled (VMT) was 1.54 as compared to the national average of 1.12. Louisiana highway safety partners and stakeholders recognize the need to coordinate activities and resources to achieve safer roadways for all of our state's travelers.

This year the LHSC is expanding delivery of our program by increasing our virtual educational initiatives and outreach. We have forged new partnerships with organizations who are dedicated to the traffic safety cause. We have also extended our commitment to Louisiana's Strategic Highway Safety Plan (SHSP) and our shared traffic safety vision for reducing traffic-related deaths and serious injuries known as Destination Zero Deaths, by designating a LHSC liaison to work directly with the nine SHSP regional coalitions.

The LHSC remains committed to working with our partners and stakeholders to identify the State's most serious traffic safety problems and implement the most effective approaches to solve them.

# Legislative Summary

The 2020 Regular Session of the Louisiana Legislature was an anomaly, in that in convened on March 9 for only 5 days before adjourning due to the COVID-19 virus. When the session reconvened on May 11, it was with a very limited agenda, as the constitutionally mandated adjournment date was merely 20 days away. While the original agenda contained over 50 bills that directly or tangentially affected traffic safety, only 9 such bills were ultimately heard. Their outcomes are as follows:

# 2020 Regular Session of the Legislature

	WHAT PASSED					
ACT #	Author	Effec	tive	ive Description		
10	James	8/1/	/20	Adds substances to the list of controlled		
				dangerous substances		
40	G. Smith	6/4/	/20	Makes numerous technical changes to the		
				statute governing tests for suspected		
4.4		0.44	100	impaired drivers		
41	Henry	8/1/	/20	Authorizes judge to order second and		
				subsequent DWI offenders to undergo a substance use disorder assessment by a		
				physician and receive medically assisted		
				treatment (MAT)		
65	Marino	8/1/	/20	Prohibits vaping with a child in the vehicle		
78	James	8/1/	/20	Repeals current limitation on expungement		
				of once every ten years for misdemeanor		
			DWI and 15 years for felony DWI			
132	W. Carter	8/1/	/20 Allows expungement of arrest upon			
			,	completion of pre-trial diversion		
152	Willard	8/1/	/20	Affords electric bicycles same rights as		
				bicycles, and excludes them from definition of motor vehicle, ATV, or motorcycle		
			\/\H/	AT FAILED		
Bill #	Auth	or	70117	Description		
HB 127	Villi		Would remove from DWI statute the condition that			
			the operator of a vehicle knowingly consume drugs			
			in quantity that substantially exceeds dosage			
			prescribed by physician or recommended by			
				acturer		
SB 50	McMa	ath		prohibit the use of handheld communications		
			devices while driving			

# 1.0 Louisiana's Highway Safety Planning Process

#### 1.1 Introduction

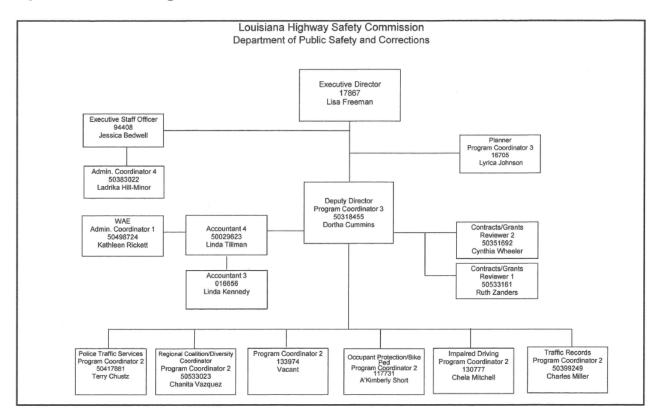
#### Mission Statement

The LHSC administers the State's highway safety grant program that is designed to reduce traffic crashes and the resulting deaths, injuries, and property damage associated with them. Programs and projects are administered in accordance with uniform guidelines promulgated by the National Highway Traffic Safety Administration (NHTSA) and Federal Highway Administration (FHWA).

## Organization

The following organizational chart provides the working title of each position in the LHSC and its placement within this organization.

Figure 1.1 Organizational Chart



## Governor's Appointed Commission

The LHSC is supported by a 21-member Commission appointed by the Governor, which includes:

Jim Craft, Chairman, 3<sup>rd</sup> Congressional District;

Lt. Col. Mark Oxley, Vice-Chairman, 6th Congressional District;

Sheriff Rodney Arbuckle, 4th Congressional District, At-Large;

Cherie Ausberry, 6th Congressional District, At-Large;

Fabian Blache, Jr., 6th Congressional District, At-Large;

**Andy Brown**, 6<sup>th</sup> Congressional District;

Karleen Green, 6<sup>th</sup> Congressional District, At-Large;

Russell Haman, 3<sup>rd</sup> Congressional District, At-Large;

**Jeffery McKneely**, 1<sup>st</sup> Congressional District, At-Large;

Wally McMakin, 6th Congressional District, At-Large;

**Dennis Pevey**, 1st Congressional District, At-Large;

**Sheriff Jimmy Pohlmann**, 1st Congressional District;

**Dustin Reynolds**, 4<sup>th</sup> Congressional District, At-Large;

Mayor Reggie Skains, 4th Congressional District, At-Large;

**John Snow**, 6<sup>th</sup> Congressional District, At-Large;

Christopher Tyson, 6th Congressional District, At-Large;

**Vacant**, 1<sup>st</sup> Congressional District, At-Large;

Vacant, 2<sup>nd</sup> Congressional District, At-Large;

Vacant, 2<sup>nd</sup> Congressional District;

Vacant, 3rd Congressional District; and

**Vacant**, 4<sup>th</sup> Congressional District

The LHSC administers projects in accordance with the Highway Safety Act of 1966 (Public Law 89 564) and guidelines promulgated by the NHTSA and the FHWA. Louisiana projects support the seven National Priority Safety Programs identified by NHTSA and Railroad Safety.

The State of Louisiana operates under the provisions of the Highway Safety Act of 1966, (23 U.S.C. 402). TITLE 23 – HIGHWAYS. Additionally, the State of Louisiana has enacted R.S. 48:1351-1357 to provide guidance for administration, commission terms, meetings, expenses, Executive Director, Executive Committees, powers, and duties.

## 1.2 Overview of the Planning Process

This HSP contains the goals, performance measures, and strategies Louisiana has set for Federal Fiscal Year (FFY) 2021 and is provided as part of the Louisiana application for FFY 2021 Federal highway safety funds.

LHSC staff is integrally involved in Louisiana's Strategic Highway Safety Plan (SHSP) planning and implementation process. Staff serves on the Executive Committee, Implementation Team, Impaired Driving Emphasis Area Team, Young Driver Emphasis Area Team, and co-chairs the Occupant Protection and Distracted Driving Emphasis Area Teams. The LHSC utilizes the various SHSP meetings to obtain partner input and feedback. Additional data analysis, stakeholder meetings, and opportunities for partner feedback occur throughout the year to reassess areas of need and identify potential solutions.

## **Planning Partners**

LHSC collaborates with numerous partners throughout the development and implementation of its highway safety program. LHSC staff regularly participates in local projects whenever possible to learn about program successes or shortcomings, and to identify future programming needs and potential adjustments. Staff also participates in meetings and events throughout the year to collect information on trends and emerging issues, including the SHSP state and regional events. Partners who influence and provide input into the development of the HSP include, but are not limited to the following:

- Acadiana Planning Commission
- Baton Rouge Alcohol and Drug Abuse Council
- Baton Rouge Mayor's Office
- Baton Rouge Safety Council
- Bayou Classic/NOCCI
- Board of Regents-Council of Student Body Presidents
- Capitol Region Planning Commission
- Department of Health and Hospitals, Office of Behavioral Health

- Louisiana Motor Transport Association
- Louisiana Office of Alcohol and Tobacco Control
- Louisiana Office of the Governor
- Louisiana Office of Motor Vehicles
- Louisiana Police Jury Association
- Louisiana Property and Causality Insurance Commission
- Louisiana Sheriffs Association
- Louisiana Supreme Court

- Department of Insurance
- East Baton Rouge Alcoholic Beverage Control
- East Baton Rouge Parish I CARE
- Faith-Based Communities
- Federal Highway Administration
- Federal Motor Carrier Safety Administration
- Federal Railroad Administration
- Governor's Highway Safety Association
- · Grambling State University
- Imperial Calcasieu Regional Planning and Development Commission
- Legislators
- Louisiana Association of Chiefs of Police
- Louisiana Center for Analytics and Research in Transportation Safety
- Louisiana Legislative Black Caucus Foundation
- Louisiana Department of Transportation and Development
- Louisiana District Attorneys Association
- Louisiana Mothers Against Drunk Driving
- · Louisiana State Police
- Louisiana State University
- Louisiana Supreme Court

- Louisiana Traffic Records Coordinating Committee
- Louisiana Technical Assistance Program
- Louisiana Transportation Research Center
- National Organization of Black Law Enforcement Executives
- New Orleans Regional Planning Commission
- New Orleans Safety Council
- Nicholls State University
- North Delta Regional Planning and Development Commission
- Northwest Louisiana Council of Governments
- Northwestern University
- Rapides Area Planning Commission
- Southern University and A&M College
- South Central Planning and Development Commission
- South East Louisiana DWI Task Force
- Southern University and A&M College
- Southeastern Louisiana University
- University of Louisiana Lafayette
- University of Louisiana Monroe

#### **Data Sources**

Louisiana's program is based on a complete and detailed problem analysis that precedes the selection of projects. The LHSC's problem identification method is based on the most current reliable data available that recognizes state, parish, and municipality needs. Motor vehicle crash data, survey data, and other data on traffic safety problems are analyzed. Analysis of problem identification is conducted to determine the priority problem areas. Projected funding allocations are planned to address identified problem areas.

Performance targets for the identified NHTSA Core Performance Measures are established by the LHSC utilizing the most recent available data from the Fatality Analysis Reporting System (FARS) and the Louisiana State University (LSU) Center for Analytics and Research in Transportation Safety (CARTS).

## Steps in the Planning Process

Project selection begins with a request for proposals process inviting eligible state, parish, and local public and nonprofit agencies, along with organizations involved in traffic safety, to submit project and funding proposals to address the identified problems. The problem identification process is posted on the LHSC web site with the call for proposals, and each grant proposal must reference the appropriate problem identification data to support the proposed project. The LHSC program coordinators review the proposals and provide recommendations for funding to a review panel consisting of the Executive Director, Deputy Director, Planner, Fiscal Manager, and other program coordinators. All proposals for highway safety grants must be data driven, address critical safety needs, and utilize proven safety countermeasures to address the identified problems. NHTSA's Countermeasures That Work, Ninth Edition, 2017, DOT HS 812 478 is utilized by LHSC program coordinators to aid in selecting projects. Projects are identified, approved by the Commission, and will be awarded for FFY 2021 project activity following NHTSA's approval of the HSP.

The LHSC utilizes a cyclical planning process that is in constant review, assessment, and modification. The process is reflected in the annual planning calendar in Table 1.1.

Table 1.1 Annual HSP Planning Calendar

Activity	Completion Date	Responsible
Gain information and insight on trends, issues, and future programming needs through regular meetings with planning partners, participation in local projects whenever possible, and participation in SHSP state and regional meetings and events.	Continuous	Program Coordinators/ Planner/Executive Director
Assigned LHSC program coordinators meet to debrief previous year's programs strategies. Problem identification review. LHSC management set annual performance targets. Make project recommendations to Executive Director for next fiscal year funding.	January/February	LHSC Staff
Solicit requests for proposals via website, email, and newspaper ads.	February/March	LHSC Staff
Quarterly meeting with Commission	February/March	Executive Director/LHSC Staff
Assess previous year carry forward and reallocate funds where necessary. Receive proposals from potential contractors. Send proposals to appropriate program coordinator.	March	Fiscal Staff/ LHSC Staff
Proposal review. Determine Federal funding estimates and gain input from partner agencies and stakeholders on program direction to create specific plans and projects within each program area. Assemble funding recommendations for three-day proposal review workshop.	March/April	Fiscal Manager/ Planner/LHSC Program Coordinators

Activity	Completion Date	Responsible
Three-day Grant Review Workshop held. Coordinators provide an analysis of proposals including problem ID, past performance (if applicable) and funding recommendation. Budgets are assembled per funding source	April	LHSC Staff/Executive Director
Prepare list of staff recommendations for the June Commission meeting.	May	LHSC Staff
Executive Director meets with Executive Committee of the Commission if requested by Chairman.	May	Executive Director
Draft the Highway Safety Plan.	May/June	Deputy Director/Planner
Project recommendations are made to LHSC Commission for consideration. Staff then send award letters and begin drafting contracts.	June	Executive Director/LHSC Staff
Gain approval for programs and projects from the appropriate officials.	July/August	Planner/Deputy Director/Fiscal Staff/Executive Director
Submit final HSP to NHTSA.	July	Planner/Deputy Director/Executive Director
Negotiate and approve contracts.	August	LHSC Planner/Staff
Present traffic crash data report	August/September	Executive Director/Statistician
Quarterly Commission meeting	August/September	Executive Director/LHSC Staff
Implement programs and projects. Begin work on Annual Report.	October	LHSC Program Coordinators/Planner
Quarterly meeting with Commission	December	Planner/Executive Director
Process claims as stipulated by contract and conduct desk audits at time of claim processing. Conduct additional project reviews throughout grant period based on the policy and procedures of the LHSC.	Continuous	LHSC Program Coordinators/Deputy Director/Executive Director

## Coordination with the Strategic Highway Safety Plan

In 2009, LHSC and the Louisiana Department of Transportation and Development (DOTD) teamed up to identify consistent goals to be adopted by both agencies and to meet regularly to assess progress. The two agencies agreed to adopt the AASHTO goal of halving fatalities by 2030. Furthermore, Louisiana has adopted a strategic vision for reducing traffic-related deaths and severe injuries – Destination Zero Deaths. The vehicle for reaching this destination is the Strategic Highway Safety Plan (SHSP), which uses a comprehensive, data-driven, multidisciplinary approach to identify the State's most serious traffic safety problems and the most effective approaches to solve them. The Louisiana DOTD, State Police, and the LHSC lead the SHSP. Louisiana's SHSP, updated in 2017, can be found at <u>Destination Zero Deaths</u>.

In the spring of 2017, the LHSC and DOTD staff met, reviewed data, and discussed aligning the fatality, serious injury, and fatality rate performance targets in the HSP and Highway Safety Improvement Program (HSIP).

Coordination between LHSC and DOTD is further enhanced by use of the same data sources in the development of the targets and performance measures from the CARTS when FARS data are unavailable (e.g., injury data). Additional information on CARTS, examples of the data it provides, and the data users can be found at <u>LSU/CARTS</u>.

Providing oversight of the SHSP process is the Executive Committee and Implementation Team, the LHSC plays a critical role in both groups with the Executive Director serving as an active member of the Executive Committee with leadership from the DOTD, and LSP, and the Implementation Team includes representatives from key Federal, state, and local agencies; private-sector representatives; leaders of the statewide emphasis area teams; and the coordinators of each regional safety coalition.

SHSP coordination is enhanced by the Regional Traffic Safety Coalitions which includes local governments, local law enforcement, metropolitan planning organizations (MPOs), and other traffic safety advocates who share a common goal of achieving statewide targets at the regional-level utilizing local solutions to improve safety. The Regional Traffic Safety Coalitions focus on the five SHSP emphasis areas, four of which are behavioral (occupant protection, impaired driving, distracted driving, and young drivers). Depending upon the project, the coalitions may receive funding from the LHSC or DOTD. The Regional Traffic Safety Coalitions also share strategies and initiatives for improving safety with LHSC such as No Refusal weekends and the Sudden Impact teen program.

#### 1.3 Problem Identification Process

### **Participants**

In addition to gathering input from the partners referenced in Section 1.2, the LHSC also conducts multiple assessments and surveys each year. The Louisiana State University (LSU) Information Systems and Decision Sciences (ISDS) and the CARTS collect and analyze data, host a web-accessible database, and publish the annual Louisiana Traffic Records Data Report. All of these resources are used to determine Louisiana's most serious highway safety problems and develop the problem identification section of the Highway Safety Plan.



#### **Data Sources**

The Highway Safety Plan (HSP) is based upon the most recent published data available at CARTS Data Reports, in addition to the most recent FARS data, which is available at <a href="NHTSA FARS">NHTSA FARS</a>. The LHSC utilizes the Louisiana Traffic Records Data Report and the STSI web site to analyze, down to the parish-level, data on licensed driver populations, and compares crash data to ensure specific programs are being conducted within the identified parishes to address their traffic safety needs.

As an example, Table 1.2 from the Louisiana Traffic Records Data Report provides an overview of Louisiana's vehicle miles traveled, licensed drivers, population, and crash trends from 2006 to 2019. For each category one-year and five-year differences are also shown.

Per the Louisiana FARS staff, the final number of fatalities in 2019 was 727. This fatality total was reported to NHTSA for updating the 2019 FARS ARF data file, but at the time of this publication it had not been updated on NHTSA's State Traffic Safety Information (STSI) web site.

Louisiana Highway Safety Plan

**Table 1.2 Traffic Information Overview** 

Year	Vehicle Miles Traveled (100 Million Miles)	Licensed Drivers (1,000)	Population (1,000)	Injury Crashes (1,000)	All Injuries (1,000)	Fatal Crashes	Fatalities	Driver Fatalities	Number of Vehicles Involved in Fatal Crashes	Property Damage- Only Crashes (1,000)
2006	454	2,856	4,288	48.8	80.1	890	987	688	1,385	112.5
2007	454	2,838	4,293	48.1	78.9	900	993	662	1,363	110.4
2008	450	2,851	4,300	46.6	76.0	822	917	597	1,217	110.3
2009	449	2,860	4,492	45.4	73.9	729	824	556	1,096	109.9
2010	455	2,869	4,533	42.5	68.8	643	720	469	977	104.6
2011	465	2,902	4,575	43.4	70.4	630	677	468	1,020	105.8
2012	468	2,927	4,602	44.6	72.5	654	724	458	992	108.0
2013	478	2,941	4,625	43.6	70.7	652	704	491	1,003	109.9
2014	483	2,941	4,650	44.8	72.7	665	740	488	994	111.5
2015	482	2,958	4,670	48.4	78.9	698	752	523	1,094	119.5
2016	490	2,972	4,682	49.8	81.5	704	757	492	1,131	123.2
2017	492	2,983	4,684	47.5	76.5	706	771	517	1,113	117.8
2018	500	2,962	4,660	46.0	74.9	717	769	491	1,140	117.1
2019	500	2,968	4,649	44.6	72.5	676	722	471	1,095	115.1
1-Year	0.0%	0.2%	-0.2%	-3.1%	-3.3%	-5.7%	-6.1%	-3.3%	-3.9%	-1.7%
5-Year	3.7%	0.9%	0.0%	-0.5%	-0.4%	1.7%	-2.4%	-2.7%	10.2%	3.2%

Source: NHTSA STSI/FARS; Highway Safety Research Group at Louisiana State University. Accessed July 6, 2020.

Note: Injury, Property Damage, and all 2019 Crash Statistics are from <u>CARTS Data Reports</u>.

The Traffic Records Data Report also provides data on trends, where, when, crash type, roadway elements, age, gender, roadway type, rural and urban data, Interstate, alcohol-related, safety belts, pedestrian, youth involvement, and senior involvement among Louisiana crashes.

The following web sites are additional resources utilized by the LHSC throughout the year to identify needs and develop programs:

- http://www.lahighwaysafety.org/;
- <a href="https://carts.lsu.edu/">https://carts.lsu.edu/</a>;
   <a href="https://lacrash.lsu.edu/">http://lacrash.lsu.edu/</a>;
- http://www-fars.nhtsa.dot.gov/Main/index.aspx;
- <a href="http://www.nhtsa.gov">http://www.nhtsa.gov</a>/; and
- http://www-nrd.nhtsa.dot.gov/departments/nrd-30/ncsa/STSI/22\_LA/2014/22\_LA\_2014.htm.

In addition to the specific data mentioned and these web sites, the LHSC utilizes the most current U.S. Census information, Crime Lab's toxicology data (for drugged driving), Computer On-Line Breath Records Archive (COBRA) data (for alcohol-impaired driving), Office of Motor Vehicle's driver's license file data, and grantee performance data from previous years.

The LHSC also conducts multiple assessments and surveys each year. The LHSC has routinely conducted Observational Safety Belt Usage surveys since 1986 and Child Passenger Safety Usage surveys since 1991. Both surveys provide additional data sources for the LHSC to utilize in reviewing progress and setting future objectives. In 2012, 2013, 2015, 2017, 2018, and 2019 the LHSC also conducted Nighttime Adult Seat Belt Observational Usage surveys to better understand the behaviors of high-risk users.

The LHSC conducts annual attitudinal surveys to assess self-reported behavior, campaign recognition, and judge effective messaging of various campaigns. These surveys assist the LHSC in determining appropriate messaging for our target demographics and judge effectiveness on the LHSC's ability to affect social marketing of traffic safety issues. These assessments and evaluations can be accessed at the <u>Louisiana Highway Safety Commission</u>.

## Steps in the Problem Identification Process

Data analysis is initially completed by the Louisiana State University's ISDS and the CARTS and provided to the LHSC in an annual publication. The Louisiana Traffic Records Data Report provided the basis for additional data analysis by LHSC. Data used by the LHSC staff are subsequently provided to sub grantees during the contract negotiating process. With the exception of the available FARS data for the core performance measures all crash data used throughout this report reflects state data (provided by the Louisiana State University Center for Analytics and Research in Transportation Research), unless noted otherwise.

The following steps were used in the problem identification process for the FFY 2021 highway safety programs:

- **Step 1** The most recent available data (2018 FARS ARF and 2019 state data) were used to compare parishes using total population, total fatal and injury crashes, number of fatalities, urban and rural crash distinction, alcohol-related fatal and injury crashes, pedestrian fatalities, bicycle fatalities, motorcycle fatalities, railroad fatalities, large truck and bus fatalities, youth involved crashes, and costs associated with traffic crashes.
- Step 2 Although numerous parishes have specific traffic needs, the LHSC chooses parishes with multiple needs concerning injury crashes, fatal crashes, and total fatalities. Data from the Louisiana Traffic Records Data Report are used to evaluate each parish within population groupings and evaluate a five-year trend in each identified category. A five-year trend analysis, with emphasis on population outreach, assists in determining the selected parishes. The LHSC's goal is to consistently reach 85 percent of the State's population and a minimum of 70 percent of the State problem in each category.
- **Step 3** A five-year trend is used for an additional analysis of prominent issues, i.e., motorcycle helmet usage, railroad, and pedestrian issues. Allocations to program areas are based on the magnitude of each problem based on the analysis. Survey results (belt use and public perception) are also analyzed.

#### **Selection Process Steps**

The following steps are used to develop evidence-based strategies and select projects for the highway safety program:

- Step 1 Assigned LHSC program coordinators discuss each of the expected NHTSA grant awards for the next fiscal year distribution, determine current contractors' feasibility (including program analysis and fiscal performance), and discuss potential new resources that will further assist the LHSC in attaining set goals. Analysis of anticipated funding amounts for the next fiscal year are reviewed from Sections 402, 405, 154AL, and 164AL, to determine potential funding available.
- Step 2 The LHSC program coordinators, through consensus, then recommend
  performance targets, strategies, and specific projects/programs for funding approval to the
  Executive Director for consideration. Projects/programs are selected using criteria that
  include response to identified problems, potential for impacting performance targets,
  innovation, evidence-based countermeasures, adequate evaluation plans, and input provided
  by partners.
- **Step 3** The LHSC Executive Director may present the recommendations to the Executive Committee, if requested, and subsequently presents the recommended projects to the LHSC Commission for approval.

- **Step 4** Upon Commission approval, the LHSC staff creates contracts and solicits participation from the agency identified in the plan.
- Step 5 All approved contract agencies and individuals are contacted to begin the sub grant development phase with a starting date of October 1, 2020 or immediately upon receipt if after that date, subject to the availability of Federal funds.

## Statewide Demographics

#### Louisiana State Demographics

Louisiana covers 43,204 square miles; its capital is Baton Rouge. It can be divided physically into the Mississippi River flood plain and delta, and the low hills of the Gulf of Mexico coastal plain. It is the only U.S. state to be governed under the Napoleonic Code.

Official population estimates for 2019 list Louisiana as having a population of 4,648,794 individuals. Out of this population, over half of them reside in urbanized areas while the remainder of the population resides in rural areas. Much of the population is concentrated around major urban centers including New Orleans, Baton Rouge, the Shreveport-Bossier City metropolitan area, Lafayette, and Lake Charles.

The median household income in Louisiana is \$47,942 in contrast with a median income of \$61,937 for the U.S. overall. The State's poverty rate is 18.6 percent in comparison to a national rate of 13.1 percent.

The majority of Louisiana's population identifies as White (62.9 percent) while the next largest racial group identifies as Black or African American (32.7 percent) American Indian, Asians, and multiracial people make up the remaining amount of the population in the State.

Table 1.3 Louisiana Population Demographics 2019

Group	Percentage	
White	62.9%	
Black or African American	32.7%	
Hispanic or Latino	5.2%	
Asian	1.8%	
Persons Reporting Two or More Races	1.7%	
American Indian and Alaska Native	0.8%	
Native Hawaiian and Other Pacific Islander	0.1%	

Source: U.S. Census Bureau, 2019.

#### Performance Trends and Data

Data for the Highway Safety Plan were extracted from the Louisiana Traffic Records Report for nonfatal injury data as well as fatality data for the year 2018 unless otherwise noted. All other fatality data was extracted from the Fatality Analysis Reporting System (FARS) from 2018 and prior years where noted. The on-line data from Louisiana for 2018 was pulled on July 5, 2020 but may otherwise change throughout the year as crash data are submitted by law enforcement.

Three national activity measures are also noted that track citations issued and arrests made were during grant-funded enforcement activities only. The data below are collected by the Louisiana Highway Safety Commission from annual grant reports. States are required to track, but are not required to set annual performance targets, for these activity measures.

State data shows that in 2018 there were:

- 717 fatal crashes, a 1.6 percent increase from 2017;
- 769 people killed, a 0.3 percent decrease from 771 in 2017;
- 45,982 injury crashes, which represents a decrease of 3.1 percent from 2017;
- 74,929 injuries in motor vehicle crashes, a decrease of 2.1 percent from 2017; and
- 117,075 property damage only (PDO) crashes, a decrease of 0.6 percent from 2017.

Of the fatal crashes in 2018:

- The percentage of all unrestrained occupants killed (six years and older) decreased by 10.9 percent from 255 in 2017 to 227 in 2018;
- Alcohol-impaired fatalities were 40 percent of all fatalities in 2018;
- Fatal crash rate involving drivers 15- to 17-year olds decreased by 41 percent from 2017 to 2018;
- 10.3 percent of fatalities involved a motorcycle, a 0.18 percent decrease from 2017 to 2018.

Table 1.4 shows the performance targets for the FFY 2021 HSP. These targets were established based on reviewing five-year average trends from 2006 to 2019, as well understanding the overall long-term objective of reducing fatalities by half by 2030. Except for core outcome measures C-2 and B-1, all figures reflect the most recent FARS figures as shown on the NHTSA State Traffic Safety Information (STSI) web site (NHTSA STSI).

Table 1.4 FFY 2021 Louisiana Core Performance Measures 2014 to 2019

	CORE OUTCO	ME MEASURES	2014	2015	2016	2017	2018	2019
C-1	Traffic Fatalities (FARS)	Annual	740.0	752.0	757.0	771.0	771.0	727.0
		5-Year Moving Average	713.0	720.0	735.0	746.0	758.0	756.0
	Reduce traffic fatalities 1	percent per year from 756.0	(2015-2	2019 aver	age) to 7	41.0 in 20	21.	
C-2	Serious Injuries <sup>a</sup> in Traffic Crashes (State Crash File)	Annual	1,346	1,396.0	1,398.0	1,327.0	1,262.0	1,346.0
		5-Year Moving Average	1,386	1,377.0	1,373.0	1,359.0	1,346.0	1,346.0
	Reduce serious traffic inju 2021.	uries 1 percent per year fron	า 1,346.0	) (2015-2	019 avera	nge) to 1,3	319.0 in	
C-3	Fatalities/VMT (FARS/FHWA)	Annual	1.532	1.560	1.545	1.566	1.542	1.454
		5-Year Moving Average	1.520	1.514	1.531	1.535	1.549	1.533
	Reduce fatalities rate per in 2021.	100 MVMT 1 percent per ye	ar from 1	1.533 (20	15-2019 a	average) t	o 1.503	
	Rural Fatalities/VMT	Annual	1.94	1.99	1.94	1.97	1.56	n/a
	Urban Fatalities/VMT	Annual	1.24	1.27	1.27	1.31	1.52	n/a
C-4	Unrestrained Passenger Vehicle Occupant Fatalities, All Seat Positions (FARS)	Annual	284	262	225	246	222	234
		5-Year Moving Average	265	261	252	253	248	238
	Reduce unrestrained pass	senger fatalities by 3 percent	from 248	3 (2014-2	018 avera	ige) to 233	3 in 2021.	
C-5	Alcohol-Impaired Driving Fatalities (FARS)	Annual	247	244	228	213	216	294
		5-Year Moving Average	232	235	237	233	230	239
		(BAC of 0.08 or above for d 2018 average) to 223 in 202		nd motorc	yclists) dr	iving fatal	ities by 1	
C-6	Speeding-Related Fatalities (FARS)	Annual	204	171	173	181	136	n/a
		5-Year Moving Average	212	199	190	184	173	165
_	Reduce speeding-related fatalities by 1 percent from 173 (2014-2018 average) to 168 in 2021.							
C-7	Motorcyclist Fatalities (FARS)	Annual	83	91	94	97	79	87
		5-Year Moving Average	80	84	86	90	89	90
	Reduce motorcyclist fatal	ities by 1 percent from 89 (2	2014-201	18 averag	e) to 86 ir	า 2021.		
C-8	Unhelmeted Motorcyclist Fatalities (FARS)	Annual	10	12	11	13	2	15

	CORE OUTCO	ME MEASURE	s	2014	2015	2016	2017	2018	2019
		5-Year Moving	Average	11	12	11	13	10	10
	Reduce unhelmeted motor	orcyclist fatalitie	s by 3 perce	ent from 1	10 (2014-:	2018 aver	age) to 9 i	n 2021.	
C-9	Drivers Age 20 or Younger Involved in Fatal Crashes (FARS)	Annual		81	80	99	88	87	78
		5-Year Moving	Average	94	88	89	87	87	86
	Reduce drivers age 20 or younger involved in fatal c average) to 84 in 2021.			rashes by	2 percen	t from 87	(2014-201	8	
C-10	Pedestrian Fatalities (FARS)	Annual		105	106	127	115	164	122
		5-Year Moving	Average	98	103	111	110	123	127
	Reduce pedestrian fataliti	es by 1 percent	from 123 (	(2014-201	8 average	e) to 121 i	n 2021.		
C-11	Bicyclist Fatalities (FARS)	Annual		13	34	22	23	29	22
		5-Year Moving	Average	16	21	21	21	24	26
	Reduce bicyclist fatalities	by 3 percent fr	om 24 (201	4-2018 a	verage) to	23 in 202	21. 		
	CORE BEHAVIOR MEASURE		2013	2014	2015	2016	2017	2018	2019
B-1	Observed Seat Belt Use for Passenger Vehicles, Front Seat Outboard Occupants (State Survey)	Annual	82.5%	84.1%	85.9%	87.8%	87.1%	86.9%	87.5%
	Increase observed seatbe						nicles 1		
	ACTIVITY MEASURE 2014		2015	2016	2017	2018	2019		
A-1	Seat Belt Citations	Annual	74,979	60,174	63,012	52,710	51,244	45,537	
A-2	Impaired Driving Arrests		9,499	7,594	3,679	5,529	3,393	2,277	
A-3	Speeding Citations		7,961	20,300	20,263	11,045	13,325	16,469	

Source: NHTSA STSI/FARS; Louisiana State University Center for Analytics & Research in Transportation Safety. Accessed July 15, 2020.

Suspected Serious Injury "Code B": A suspected serious injury is any injury other than fatal which results in one or more of the following: • Severe laceration resulting in exposure of underlying tissues/muscle/organs or resulting in significant loss of blood • Broken or distorted extremity(s) (arm or leg) • Crush injuries • Suspected skull, chest, or abdominal injury other than bruises or minor lacerations • Significant burns (second and third degree burns over 10% or more of the body) • Unconsciousness when taken from the crash scene • Paralysis

<sup>&</sup>lt;sup>a</sup> Serious injuries are comprised of "Code B" injuries, defined as follows:

The 2019 attitudinal survey data provided in Table 1.5 is from the Seat Belts, Speeding, Electronic Device Use, and Impaired Driving Attitudinal Survey conducted for the LHSC by Presseur Research Group. There is a 95 percent certainty that the statistics presented for the results are not more than 3.5 percentage points above or below the figure that would have been obtained if all of the licensed motorists would have been interviewed.

Table 1.5 Seat Belts, Speeding, and Impaired Driving Attitudinal Survey

Louisiana Drivers

	2015	2016	2017	2018	2019
How often do you use safety belts when you drive or ride in a car, van, sport utility vehicle, or pick up? "Always" and "Nearly Always"	95.3%	96.0%	94.3%	95.3%	95.8%
What do you think the chances are of getting a ticket if you do not wear your safety belt? "Very likely" and "Somewhat likely"	75.5%	77.2%	74.3%	73.3%	73.9%
In the past 30 days, have you read, seen or heard anything about seat belt enforcement by police? "Yes"	37.9%	28.8%	30.3%	30.5%	34.2%
What do you think the chances are of getting a ticket if you drive over the speed limit? "Very Likely" and "Somewhat Likely"	86.8%	89.1%	85.7%	85.7%	88.9%
In the past 30 days, have you read, seen or heard anything about speed enforcement by police? "Yes"	38.2%	32.3%	35.6%	33.3%	32.5%
On a local road with a speed limit of 30 miles per hour, how often do you drive faster than 35 miles per hour? "Always" and "Nearly Always"	15.9%	16.3%	17.9%	21.6%	15.2%
On a road with a speed limit of 65 miles per hour, how often do you drive faster than 70 miles per hour? "Always" and "Nearly Always"	11.3%	11.2%	14.3%	15.4%	13.2%
What do you think the chances are of someone being arrested if they drive after drinking? "Very Likely" and "Somewhat Likely"	83.1%	84.2%	84.0%	82.8%	84.2%
In the past 30 days, have you read, seen or heard anything about drunk driving enforcement? "Yes"	69.2%	56.0%	56.2%	55.8%	50.8%
In the past 30 days, how many times have you driven a motor vehicle within 2 hours after drinking alcoholic beverages? "None"	57.6%	67.0%	63.8%	66.4%	57.0%

Note: Telephone surveys were of 800 licensed motorists statewide per year.

#### Louisiana Highway Safety Problem ID Parishes

Like all states, Louisiana has a limited amount of available highway safety funding, therefore, it is necessary to identify problem locations or parishes to dedicate limited resources to the areas of greatest need. Data from the Louisiana Traffic Records Data Report is used to evaluate each parish within population groupings and evaluate a five-year trend. The CARTS provides a list of road fatalities by parish, and most of the parishes with the highest amounts of traffic-related fatalities are also some of the largest by population. Throughout this plan, these parishes will be referred to as the "Problem ID (identification) Parishes"; they include the following parishes:

1. East Baton Rouge	5. Lafayette	9. Tangipahoa	13. Terrebonne
2. Orleans	6. Calcasieu	10. Livingston	14. Lafourche
3. Jefferson	7. St. Tammany	11. Ascension	15. St. Landry
4. Caddo	8. Ouachita	12. Rapides	16. Iberia
			17. Bossier

In 2019, Louisiana's problem ID parishes account for:

- 72 percent of the State's total licensed driver population;
- 82 percent of total fatal and injury crashes; and
- 67 percent of motor vehicle crash-related fatalities.

Louisiana identified the 17 parishes that account for the greatest portion of the State's alcohol-related fatal and injury crashes. In 2019, the 17 parishes below account for 77 percent of all alcohol-related fatal and injury crashes.

1. Orleans	5. Lafayette	9. Tangipahoa	13. Terrebonne
2. East Baton Rouge	6. Calcasieu	10. Rapides	14. St. Landry
3. Jefferson	7. St. Tammany	11. Livingston	15. Lafourche
4. Caddo	8. Ascension	12. Ouachita	16. Iberia
			17. Bossier

Louisiana's entire problem identification file can be accessed at LHSC Problem Identification.

#### Highest Priorities for FFY 2021

Based upon the problem identification conducted, the following program areas will be pursued in FFY 2021: impaired driving, occupant protection, traffic records, motorcycle safety, police traffic services (speeding, and aggressive driving), young drivers, community traffic safety

programs, distracted driving, railroad/highway crossing safety, and hazard elimination (Highway Safety Improvement Program).

## 1.4 Performance Measures and Targets

#### Overview

The LHSC used the following process to identify realistic and measurable single-year performance targets, and identify performance measures for each program area. The LHSC reviewed actual fatalities and linear trends for five-year periods. Trends were evaluated to determine if a linear target for 2021 was realistic. In most cases, a linear trend-derived target was adopted. In a few cases, maintenance of the most recent low number was selected as the target or another target is chosen. The rationale for the selected targets is included in Table 1.6. The targets will be revised from year to year based on the previous year's accomplishments. While the LHSC reports on three grant activity-based performance measures (i.e., the number of seat belt citations, impaired driving arrests, and speeding citations issued during grant funded enforcement activities) each year, these are not included in Table 1.6 because annual targets are not set for these measures.

#### **Performance Targets**

The overall goal of the LHSC is to reduce fatal and serious injury crashes on Louisiana roadways. As mentioned previously, LHSC and the DOTD teamed up to identify consistent goals to be adopted by both agencies. The two agencies agreed to adopt the AASHTO goal of halving fatalities by 2030. Louisiana's Strategic Highway Safety Plan (SHSP), which the DOTD oversees, reflects this overall goal as well. The LHSC and DOTD have adopted common performance targets for fatalities, fatality rate, and serious injuries. A one percent annual reduction for these three targets, based on the five-year average, was chosen. In setting the one percent reduction target, the LHSC and DOTD considered that recent fatalities have trended upwards. Recent fluctuations in observed seat belt usage rates were considered when establishing the serious injury target. Fluctuations in the VMT and a climbing VMT rate in recent years, plus the passage of no new safety legislation, were considered in setting the fatality rate per 100 MVMT target.

Table 1.6 identifies the program areas that will be emphasized in Louisiana's highway safety program in FFY 2021, with related performance targets and measures.

Louisiana Highway Salety Plan

 Table 1.6
 Program Area Targets and Performance Measures

Program Area	Performance Targets	Rationale	Performance Measures
Overall	Reduce traffic fatalities 1 percent per year from 756.0 (2015-2019 average) to 741.0 in 2021. (C-1)	1 percent annual reduction based on five-year average, recent upward trends in fatalities.	Number of motor vehicle- related fatalities.
	Reduce serious traffic injuries 1 percent per year from 1,346.0 (2015-2019 average) to 1,319.0 in 2021. (C-2)	1 percent annual reduction based on five-year average and recent fluctuations in observed seat belt usage rates.	Number of motor vehicle- related serious injuries.
	Reduce fatalities rate per 100 MVMT 1 percent per year from 1.533 (2015-2019 average) to 1.503 in 2021. (C-3)	1 percent annual reduction based on five-year average, VMT fluctuations in recent years, climbing VMT rate, and no new safety laws implemented.	Fatality rate per 100 million VMT.
Occupant Protection	Reduce unrestrained passenger fatalities by 3 percent from 248 (2014-2018 average) to 233 in 2021. (C-4)	3 percent annual reduction based on five-year average.	Number of unrestrained passenger vehicle occupant fatalities, all seating positions.
	Increase observed seatbelt use of front seat outboard occupants in passenger vehicles 1 percentage point annually from 87.5 percent in 2019 to 89.2 percent in 2021. (B-1)		Observed seat belt use of front seat outboard occupants.
Alcohol Impaired Driving	Reduce alcohol-impaired (BAC of 0.08 or above for drivers and motorcyclists) driving fatalities by 1 percent from 230 (2014-2018 average) to 225 in 2021. (C-5)	1 percent annual reduction based on five-year average.	Number of fatalities involving a driver or motorcycle operator with BAC at 0.08 and greater.
Police Traffic Services	Reduce speeding-related fatalities by 1 percent from 173 (2014-2018 average) to 170 in 2021. (C-6)		Number of speeding-related fatalities.
Motorcycles	Reduce motorcyclist fatalities by 1 percent from 89 (2014-2018 average) to 87 in 2021. (C-7)	1 percent annual reduction based on five-year average.	Number of motorcyclist fatalities.
	Reduce unhelmeted motorcyclist fatalities by 5 percent from 10 (2014-2018 average) to 9 in 2021. (C-8)	5 percent annual reduction based on five-year average.	Number of unhelmeted motorcyclist fatalities.

Program Area	Performance Targets	Rationale	Performance Measures
Young Drivers	Reduce drivers age 20 or younger involved in fatal crashes by 2 percent from 87 (2014-2018 average) to 84 in 2021. (C-9)	2 percent annual reduction based on five-year average.	Number of drivers age 20 or younger involved in fatal crashes.
Bicycle and Pedestrian	Reduce pedestrian fatalities by 1 percent from 123 (2014-2018 average) to 121 in 2021. (C-10)	1 percent annual reduction based on five-year average.	Number of pedestrian fatalities.
	Reduce bicyclist fatalities by 3 percent from 24 (2014-2018 average) to 23 in 2021. (C-11)	3 percent annual reduction based on five-year average.	Number of bicycle fatalities.
Rail-Highway	Reduce rail-highway fatalities by 28 percent from 4 (2014 to 2018 average) to 2 in 2021.	28 percent annual reduction based on five-year average. Based on maintenance of linear trend downward.	Number of rail- highway fatalities.
Distracted/Inattentive Driving	Reduce distracted and inattentive driving fatalities by 1 percent from 148 (2014 to 2018 average) to 145 in 2021.	1 percent annual reduction based on five-year average.	Number of distracted and inattentive driving related fatalities.

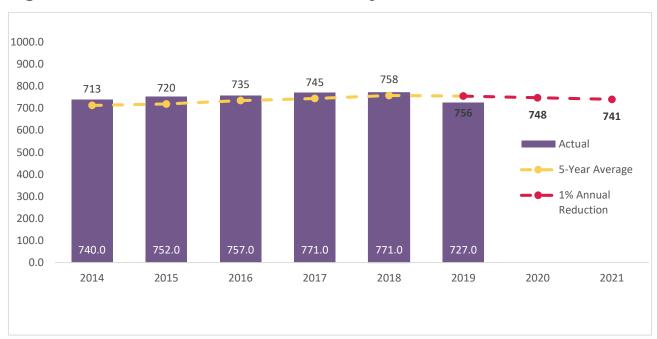


Figure 1.2 Fatalities Trend Line Analysis

Source: NHTSA, STSI (2014 through 2018 data) and CARTS (2019 data)

The number of fatalities has fluctuated over the last six years from 740 in 2014 to 771 in 2017 and 2018 to 727 in 2019. A five-year average trend line was chosen as the most practical justification for determining the 2021 target based on the upward trend in fatalities. To achieve the 2021 target and reverse the upward trend, fatalities will have to decrease 1 percent from 756.0 (2015 to 2019 average) to 741.0 in 2021.

The 2019 data is considered preliminary State data.



Figure 1.3 Serious Injuries Trend Line Analysis

Source: CARTS

The number of serious injuries has remained relatively steady from 2014 to 2019 with only slight fluctuations. A five-year trend line was chosen as the most practical justification for determining the 2021 target based in part on recent increases in observed seat belt usage rates and current countermeasure programs enacted to address the overall injuries. Louisiana is expecting to see additional changes in the number of serious injuries due to federal compliance criteria which required Louisiana to adopt the Model Minimum Uniform Crash Criteria (MMUCC) 4<sup>th</sup> Edition definition for suspected serious injuries. Louisiana was deemed compliant in April of 2019. To achieve the 2021 target, serious injuries must be reduced by 1 percent from 1,346.0 (2015 to 2019 average) to 1,319.0 in 2021.

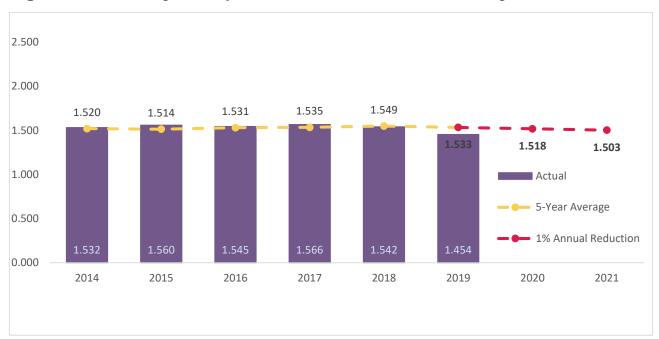


Figure 1.4 Fatality Rate per 100 MVMT Trend Line Analysis

The State's fatality rate per 100 MVMT has fluctuated slightly over the last six years but has trended downward since 2017. A five-year trend line was chosen as the most practical justification for determining the 2021 target based on trends, current countermeasure programs being implemented and that fact that no new safety legislation has passed. To achieve the 2021 target, the fatality rate needs to be reduced by 1 percent from 1.533 (2015 to 2019 average) to 1.503 in 2021.

The 2019 data is considered preliminary State data.

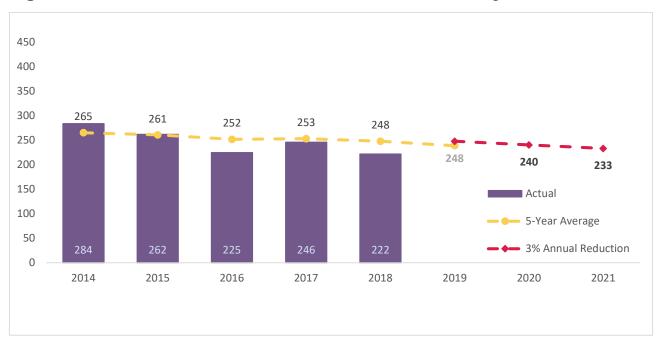


Figure 1.5 Unrestrained Fatalities Trend Line Analysis

Unrestrained fatalities in Louisiana have varied in the last six years with an overall downward trend. To fully account for the range of changes, a five-year trend line was chosen to determine the 2021 target based on trends and countermeasure programs implemented to address unrestrained fatalities. To achieve the 2021 target, unrestrained fatalities must be reduced by 3 percent from 238 (2015 to 2019 average) to 224 in 2021.

The 2019 data is considered preliminary State data; it was not considered in target-setting by the LHSC.



Figure 1.6 Observed Usage Rate Trend Line Analysis

Source: LHSC, 2019

The observed seat belt usage rate has increased steadily over recent years from 77.7 percent in 2011 to an all-time high of 87.8 percent in 2016. In 2019, Louisiana's observed seat belt usage rate was 87.5%. The past increases have been in spite of a lack of new occupant protection legislation and a modest \$50 seat belt fine as a deterrent. The goal for 2021 is to maintain the current linear trend through a 1 percent increase to 89.2%.

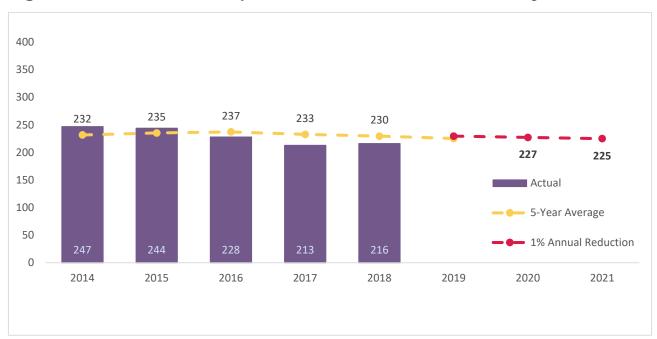


Figure 1.7 Alcohol-Impaired Fatalities Trend Line Analysis

Source: NHTSA, STSI (2014 through 2018 data)

The number of alcohol-impaired fatalities has been on a decreasing trend since 2014, but it had a slight increase in 2018. A five-year trend line was chosen as the most practical justification for determining the 2021 target. To achieve the 2021 target, alcohol-impaired fatalities need to be reduced by 1 percent from 230 (2014 to 2018 average) to 225 in 2021.

The data above is from FARS and is only available through 2018. Data from the CARTS website was not used because the state uses "alcohol-related fatalities" that do not meet NHTSA's definition of alcohol-impaired (fatalities involving a driver or motorcycle operator with BAC at .08 and greater).

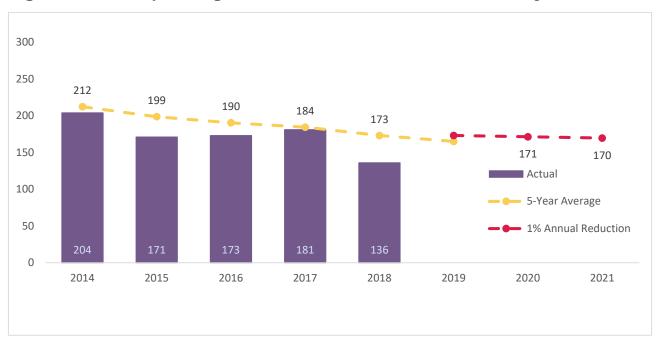


Figure 1.8 Speeding-Related Fatalities Trend Line Analysis

Source: NHTSA, STSI (2014 through 2018 data)

The number of speeding-related fatalities in Louisiana has flattened out over the last five years with an overall downward trend. There was a brief increase as of 2014, yet that number dropped fairly substantially in 2015 and increased again in 2017. A five-year trend line was chosen as the most practical justification for determining the 2021 target based on trends and current countermeasure programs implemented to address speeding-related fatalities. To achieve the 2021 target, speeding-related fatalities need to be reduced by 1 percent from 173 (2014 to 2018 average) to 170 in 2021.

The data above is from FARS and is only available through 2018. Speed-related data is not available from the CARTS.

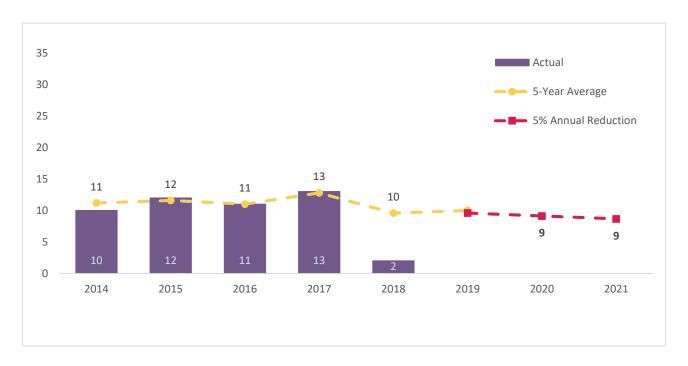


Figure 1.9 Motorcyclist Fatalities Trend Line Analysis

The number of motorcycle fatalities which has experienced yearly increases since 2014 saw a substantial decrease in 2018. Preliminary estimates for 2019 indicate an increase in motorcycle fatalities. In order to account for the ever-changing trends, a five-year trend line was chosen. To achieve the 2021 target, motorcycle-involved fatalities need to be reduced by 1 percent from 89 (2014 to 2018 average) to 87 in 2021.

2019 data is considered preliminary State data; it was not considered in target-setting by the LHSC.

Figure 1.10 Unhelmeted Motorcyclist Fatalities Trend Line Analysis



The number of unhelmeted motorcyclist fatalities in the State has fluctuated considerably. Since the relative number of unhelmeted fatalities is low, it is challenging to account for fluctuations from one year to the next. Due to the high amount of variance, a five-year trend line was chosen in setting the target for 2021. To achieve this target, unhelmeted motorcyclist fatalities need to be reduced by 5 percent from 10 (2014 to 2018 average) to 9 in 2021.

2019 data is considered preliminary State data; it was not considered in target-setting by the LHSC.

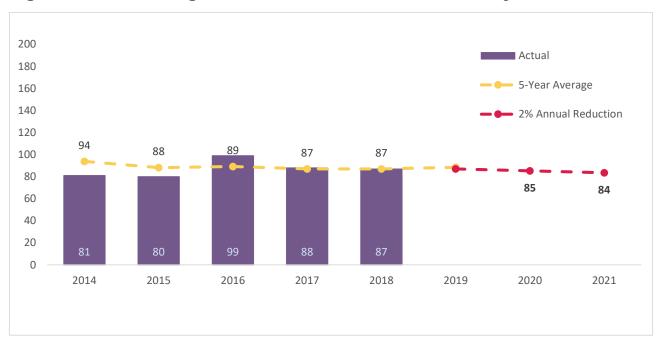


Figure 1.11 Young Drivers Fatalities Trend Line Analysis

Based on historical FARS data, the number of drivers fatally injured in crashes under the age of 21 has generally trended downwards in the past five years. A five-year trend line was selected as the most practical justification for selecting the 2021 target based on trends and current countermeasure programs implemented to address young driver fatalities. To achieve the 2021 target, it is necessary to reduce young driver fatalities by 2 percent from 87 (2014 to 2018 average) to 84 in 2021.

2019 data is preliminary State data; it was not considered in target-setting by the LHSC.



Figure 1.12 Pedestrian Fatalities Trend Line Analysis

The number of pedestrian fatalities has varied significantly over the last five years with large increases in the last three years. To achieve the 2021 target, it is necessary to reduce pedestrian fatalities by 1 percent from 123 (2014 to 2018 average) to 121 in 2021.

2019 data is considered preliminary State data; it was not considered in target-setting by the LHSC.

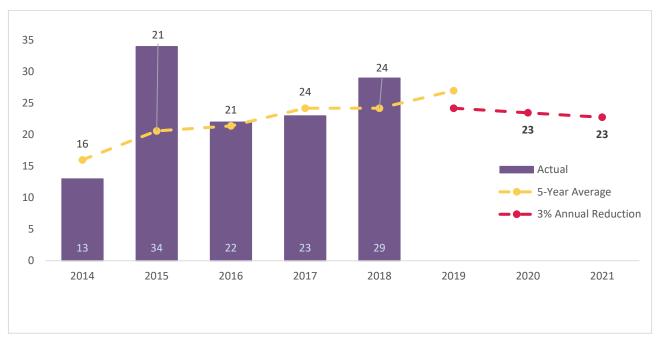


Figure 1.13 Bicyclist Fatalities Trend Line Analysis

Bicyclist fatalities have remained low relative to other modal fatalities and shifts significantly from year to year in most cases. 2015 was the most dangerous year in recent years for bicyclists as evidenced by the jump from 13 fatalities in 2014 to 34 fatalities the next year. The following years have seen fatality numbers range from 22 to 29. Because an annual reduction of one percent is not sufficient in seeing any whole number reduction in fatalities, it is necessary to continue reducing the number of bicyclist fatalities by 1 percent annually with the goal of zero by 2030. To achieve the 2021 target, it is necessary to reduce bicycle fatalities by 3 percent from 24 (2014 to 2018 average) to 23 in 2021.

2019 data is considered preliminary State data; it was not considered in target-setting by the LHSC.

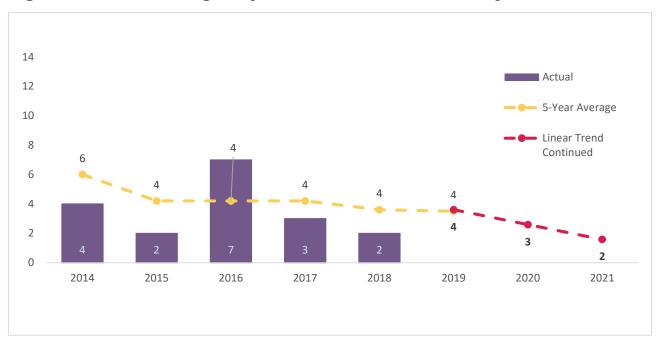


Figure 1.14 Rail-Highway Fatalities Trend Line Analysis

Rail-highway fatalities are relatively low to begin with, and so the number of fatalities varies greatly from year to year. Due to this, the 2021 target was derived by using a five-year moving average and the continuation of that downward-sloping linear trend was chosen as the trajectory since it would result in a whole number reduction. To achieve the 2021 target, rail-highway fatalities need to be decreased by 28 percent from 4 (2014 to 2018 average) to 2 in 2021.

2019 data is not derived from FARS and is considered preliminary State data; it was not considered in target-setting by the LHSC.



Figure 1.15 Distracted Driving Fatalities Trend Line Analysis

Historical data illustrated that the number of fatalities related to distracted and inattentive driving have trended downward before 2015, which saw a jump from 128 in 2014 to 160. A five-year trend line was selected as the most practical justification for determining the 2021 target based on trends, current countermeasures implemented in order to address distracted and inattentive driving fatalities and Louisiana not having a hands free law for all drivers. To achieve the 2021 target, distracted driving fatalities need to be reduced by 1 percent from 148 (2014 to 2018 average) to 145 in 2021.

2019 data is not derived from FARS and is considered preliminary State data; it was not considered in target-setting by the LHSC.

## 1.5 Evidence-Based Traffic Safety Enforcement Program



The LHSC has developed policies and procedures to ensure that enforcement resources are used efficiently and effectively to support the goals of the State's highway safety program. Louisiana incorporates an evidence-based data-driven approach in its statewide Traffic Safety Enforcement Program (TSEP) through the following components.

# Participants Involved

Section 1.2 provides substantial detail regarding the participants involved in the selection process for evidence-based traffic safety countermeasures. The comprehensive and diverse list

of participants involved covers a large array of disciplines. The participants involved are further enhanced by the program staff at LHSC.

#### **Data Sources**

The statewide problem identification process used in the development of the HSP has been described earlier; the data analyses are designed to identify who is overrepresented in crashes as well as when, where, and why crashes are occurring. Section 1.4 noted how the LHSC identified 17 parishes that account for the State's greatest portion of highway safety problems. These parishes also are the top 17 parishes in terms of population and special emphasis is given to law enforcement agencies in these identified Top Tier parishes to implement proven countermeasures to enhance traffic safety. Data analyses also are conducted to identify high-risk populations that may require additional or alternative responses to address traffic safety concerns. Key results summarizing the problems identified are presented in the statewide and individual program area sections of the HSP.

All enforcement agencies receiving grant funding must also use a data-driven approach to identify the enforcement issues in their jurisdictions. Data are provided to local law enforcement agencies as part of a statewide problem identification. Furthermore, local crash information is available through the HSRG website to law enforcement continuously. The HSRG website provides specific and detailed data such as location, time of day, and day of week crash information that law enforcement uses to identify strategies to improve traffic safety in their communities. Agencies use local data for resource allocation and evidence-based enforcement to address their specific problem(s).

To ensure enforcement resources are deployed effectively, law enforcement agencies are The LHSC uses the NHTSA publication directed to implement evidence-based strategies. Countermeasures That Work: A Highway Safety Countermeasure Guide for State Highway Safety Offices, Ninth Edition, 2017 as a guide for developing evidenced-based enforcement strategies. The HSP narrative outlines Louisiana's broad approach to address key problem enforcement areas and guides the local jurisdictions to examine local data, or utilize the data provided by CARTS (CARTS Crash Reports), to develop appropriate countermeasures for their problem areas. Examples of proven strategies include targeted enforcement focusing on specific violations, such as impaired driving, failure to wear seatbelts, and speeding. strategies deployed include enforcement during specific times of day when more crashes occur, nighttime impaired driving checkpoints, and enforcement of high-risk occupant protection populations, such as at night, with additional focus on occupant protection of pickup truck occupants. High-visibility enforcement, including participation in national seat belt and impaired driving mobilizations, is also required. The Data-Driven Approach to Crime and Traffic Safety (DDACTS) model and other strategies that use data to identify high-crash locations are also proven strategies. By implementing strategies that research has shown to be effective, more efficient use is made of the available resources and the success of enforcement efforts is enhanced.

#### **Continuous Monitoring**

Continuous monitoring of the implementation of enforcement programs is another important element of the enforcement program. Enforcement agencies' deployment strategies are continuously evaluated and adjusted to accommodate shifts and changes in their local highway safety problems. Several methods are used to follow-up on programs funded by LHSC. The law enforcement agencies receiving grant funding are required to report on the progress of their programs in their activity reports. These reports must include data on the activities conducted, such as the area and times worked and the number of tickets issued. Funding decisions for subsequent years are based on the effectiveness of the implementation and performance of the enforcement project.

The LHSC Program Coordinators oversee and manage law enforcement grants. In addition, the LHSC has a staff of nine Law Enforcement Liaisons (LEL) who maintain constant field coordination with their assigned agencies. Contact with enforcement agencies is maintained through meetings, conferences, grant monitoring sessions, phone calls, and press events. Enforcement deployment strategies are continuously evaluated for their impact, effectiveness and modifications are made where warranted.

#### High Visibility Enforcement Strategies

LHSC will provide sub grants to local police departments and sheriff's offices for high-visibility and sustained overtime enforcement of traffic safety laws. Each agency will provide enforcement in support of impaired driving, occupant protection, and child passenger safety laws. Participating agencies conduct sobriety checkpoints and saturation patrols which will be coordinated with the annual "Click It or Ticket" (CIOT) and "Drive Sober or Get Pulled Over" (DSGPO) national mobilizations in addition to other identified state enforcement waves. All law enforcement agencies participating in this targeted overtime enforcement program utilize data to identify areas of critical need. The local agencies conduct patrols based on their evidence-based enforcement plan, deploy resources based on crash analysis, and make adjustments throughout the year as needed. LHSC normally contracts with between 50 and 125 agencies. The 2021 CIOT enforcement period is May 24 to June 6, 2021 and the DSGPO dates are December 18, 2020 to January 1, 2021 and August 20 to September 6, 2021.

LHSC also will support overtime enforcement for the LSP to work DWI, speed, and occupant protection activities. High fatal and injury crash locations, days, and times will be a priority for enforcement activities; and adjustments will be made throughout the year based on resources and crash analysis.

As required by 23 CFR Part 1300 (d)(5), the projects that collectively are a part of the evidence –based traffic safety enforcement program (TSEP) are identified by the blue badge logo throughout Section 2.0 where they are discussed in more detail.



# 2.0 Highway Safety Plan

The following sections describe the LHSC's program areas for FFY 2021 and provide details on the program areas, performance targets and measures, strategies, programs, and projects planned for the upcoming year. A comprehensive table of all projects is provided at Table 5.3.

The project descriptions at the end of each program area include citations referencing the performance targets and evidence of effectiveness. The LHSC used the Countermeasures That Work (CTW): A Highway Safety Countermeasure Guide for State Highway Safety Offices, Ninth Edition, 2017 as a reference to aid in the selection of effective, evidence-based countermeasure strategies for the FFY 2021 HSP program areas. Evidence of effectiveness citations, which reference CTW, followed by the chapter and related countermeasure section (e.g., CTW, Chapter 2, and Section 2.1), is identified in the project descriptions, and denotes the effectiveness of the related countermeasure strategy where appropriate. Note that CTW is not referenced for projects such as LHSC administrative functions and activities. The 2017 edition of Countermeasures That Work can be viewed in its entirety on the NHTSA web site at: Countermeasures That Work: A Highway Safety Countermeasure Guide For State Highway Safety Offices Ninth Edition, 2017.

#### 2.1 Impaired Driving

## **Problem Identification and Analysis**

Louisiana's alcohol-related fatal crash percentage fell from 47 percent in 2014 to 40 percent in 2018. The alcohol-impaired fatal crash percentage, .08 and above, decreased from 33 percent in 2014 to 28 percent in 2018. The 2018 FARS data for alcohol-impaired driving fatalities with a BAC 0.08 or greater indicates 216. According to CARTS from 2014 to 2018, there were 1,707 alcohol-involved fatalities and injuries between 6 p.m. and 12 a.m., followed by 1,291 from 12 a.m. to 6 a.m., 538 from 12 p.m. to 6 p.m., and 281 from 6 a.m. to 12 p.m. During this same five-year period, data indicated that Friday, Saturday, and Sunday were the top three days when alcohol-involved fatalities occurred. The 25-34-year-old age group, followed by 35-44 age group together accounted for 48 percent of all drivers involved in impaired driving crashes. Nearly 60 percent of the BAC test results during this same five-year period were .08 or above. While impaired driving continues to be a concern, Louisiana now ranks as a Section 405d midrange state. Driving after drinking continues to be taken too lightly in Louisiana. A cultural shift toward understanding the realities and consequences of drinking and driving must take place.

Louisiana has a Zero Tolerance law (0.02 blood alcohol concentration (BAC)) for drivers less than 21 years of age. However, 18- to 20-year olds are allowed to enter bars in Louisiana. According to HSRG, among the drivers age 18 to 20 there were 123 alcohol-involved fatal and injury crashes in Louisiana in 2019. In FFY 2019, Louisiana conducted attitudinal surveys to track driver attitudes and awareness of impaired driving enforcement and found when asked "What do you think the chances are of someone getting arrested if they drive after drinking?" 84.2 percent of respondents noted 'Very Likely' and 'Somewhat Likely'. However, when asked, "In

the past 30 days, how many times have you driven a motor vehicle within 2 hours after drinking alcoholic beverages?" 57.0 percent of respondents indicated 'None'.

Impaired driving is not solely limited to alcohol impairment. In Louisiana, drugs also are prominent in the toxicology reports provided by the State Crime Laboratory. Of the traffic impairment reports identified in Table 2.1, over two-thirds of drivers tested had drugs or drug metabolites in their system and, perhaps more alarming, the drivers had an average of three drugs in their system.

Table 2.1 General Statistics

	2015	2016	2017	2018	2019
Total traffic impairment TOX/BAC reports released <sup>a</sup>	5,042	4,620	3,797	4,345	4,092
BAC reports (BAC >0.08%)	2,037 (40.4%)	1,921 (41.5%)	1,818 (47.9%)	1,075 (60.7%)	1,157 (60.2%)
TOX reports (BAC < 0.08%)	3,006 (59.6%)	2,699 (58.5%)	1,979 (58.5%)	696 (39.3%)	762 (39.8%)
Traffic/Impairment Only					
Toxicology reports released	3,006	2,546	1,815	2,574	2171
Reports that had no drugs of toxicological significance	930 (30.9%)	730 (28.7%)	458 (25.2%)	844 (32.8%)	613 (28.2%)
Reports that had insufficient sample to process	68 (2.3%)	20 (0.8%)	19 (1.0%)	11 (0.4%)	32 (1.0%)
Remaining reports that yielded drugs or drug metabolites	2,008 (66.8%)	1,855 (72.8%)	1,341 (73.8%)	1,719 (66.8%)	1,158 (71.7%)
Drugs or drug metabolites identified	5,616	4,850	4,331	6,532	5,163
Average drugs per case	2.8	2.7	3.2	3.8	2.4

Source: Louisiana State Police Crime Lab, 2019.

According to the Crime Lab, cases may not always fall in one of the above three categories, insufficient, no drugs detected and/or drugs detected. Case overlap- some cases can be either both no drugs and insufficient OR identify one or more drugs and be insufficient.

Table 2.2 details the percentages of all traffic impairment cases in which the driver was at or above the legal limit for alcohol and had at least one drug of impairment in their system. Only 15 to 22 percent of the drivers in the cases reported had no drugs or an insufficient sample in their system. All data is derived from both blood and urine samples; therefore, no inference of drug impairment can be made.

In 2019, of the 1,919 BAC reports released, 1,157 of them had a BAC of 0.08g% or higher, that is 60.2% of kits analyzed.

<sup>&</sup>lt;sup>a</sup> Total released (coroner, etc.).

Table 2.2 Traffic Impairment Cases

What percentage of all traffic impairment cases reported?	2016	2017	2018	2019
at or above the legal limit for alcohol?	54.2%	57.6%	60.7%	60.2%
at least one drug of impairment?	70.5%	73.8%	67.2%	71.7%
no drugs and/or insufficient sample?	29.5%	26.2%	32.8%	29.3%

Source: Louisiana State Police Crime Lab, 2019.

Table 2.3 provides a breakdown of the top 5 drugs detected in **blood** samples collected in traffic impairment cases and the percent of all results each specific drug was detected. The number of reports released per year are as follows: 2016-644 reports, 2017-561 reports, and 2018-993 reports.

**Table 2.3 Drugs Detected in Traffic Impairment Cases** 

	2016		2017		2018		2019	
Toxicology/Drug	Times Detected	Percent	Times Detected	Percent	Times Detected	Percent	Times Detected	Percent
THC – COOH/THC/THC-OH*	239	36.0%	199	22.8%	845	45.5%	1212	38.1%
Diazepam (Valium)	158	12.3%	193	22.1%	553	29.8%	232	16.2%
Carisoprodol	129	10.0%	147	16.8%	445	24.0%	167	11.7%
Methamphetamine	100	7.8%	141	16.2%	207	11.1%	135	9.5%
Cocaine	995	7.4%	112	12.8%	151	8.1%	106	7.4%

Source: Louisiana State Police Crime Lab, 2019.

<sup>\*</sup>Notes: THC-COOH is the carboxy metabolite of THC, it is the only non-active drug or metabolite LSPCL reports. In July 2018, the LSPCL added THC and THC-H metabolite to their confirmatory list.

## Impaired Driving Assessment of Overall Traffic Safety Impact

Louisiana has a comprehensive impaired driving program that incorporates broad-ranging strategies and actions designed to reduce impaired driving fatalities and injuries. The LHSC utilizes data analysis and strategic planning to guide all funding decisions outlined in the HSP with the intention that the comprehensive nature of the impaired driving program will achieve the overall impaired driving goal. The LHSC used input collected throughout the year from planning partners identified in Section 1.0 and the Countermeasures That Work (CTW): A Highway Safety Countermeasure Guide for State Highway Safety Offices, Ninth Edition, 2017 in the selection of effective, evidence-based countermeasure strategies for the FFY 2021 impaired driving program area. Whenever possible the most effective proven strategies, such as those with two stars or greater, are selected and implemented. Although several of these impaired driving projects address prevention programs for young adults and for underage drinking, they are coordinated by LHSC assigned program coordinators to ensure the projects contribute to the effectiveness of our overall highway safety impaired driving program.

## Performance Target

• Reduce alcohol-impaired (BAC of 0.08 or above for drivers and motorcyclists) driving fatalities by 1 percent from 230 (2014-2018 average) to 225 in 2021. (C-5)

#### Performance Measures

- Number of fatalities involving a driver or motorcycle operator with BAC 0.08 and greater.
- Number of impaired driving arrests issued during grant funded enforcement activities.

#### **Strategies**

- 1. Provide sustained enforcement of statutes addressing impaired driving/riding.
- 2. Support the National "Drive Sober or Get Pulled Over" campaign with specific overtime enforcement and paid media based on data-driven demographic and geographic locations. LHSC will measure the Gross Rating Point average for the impaired driving campaign network buys and evaluate the paid media via attitudinal surveys.
- 3. Promote Juvenile Underage Drinking Enforcement (JUDE) enforcement with local law enforcement agencies.
- 4. Identify, fund, and assist in the implementation of impaired driving prevention programs for young adults and underage drinking prevention programs for 15- to 24-year olds.
- 5. Produce and distribute public information and educational materials to combat impaired driving/riding and underage drinking and provide paid media outreach for state-planned impaired driving education.
- 6. Develop new, and strengthen existing, impaired driving prevention networks and associations.

- 7. Address repeat offenders through legislation, education, public information, and support of DWI Courts.
- 8. Streamline the electronic DWI processing system to reduce the time needed to process a DWI arrest.
- 9. Provide Drug Recognition Expert (DRE) training to revitalize the DRE program, and conduct SFST Instructor, SFST Training Field Courses.

#### **Programs and Projects**

Note: Multiple funding sources are provided for some projects listed below. The LHSC will utilize the appropriate funding source as applicable to the program area. Other impaired driving projects are included in other program areas such as Police Traffic Services, Community Traffic Safety Program, and the Teen Traffic Safety Program.

Project Number: 2021-10-10

**Project Title:** Tangipahoa Reshaping Attitudes for Community Change (TRACC) Coalition- No Refusal Support Program Tangipahoa

**Project Description:** This regional impaired driving program is designed to support 'No Refusal' sobriety enforcement efforts through the use of certified medical technicians who will provide evidence collection (blood draws) to assist in prosecution when search warrants are issued having certified medical personnel readily available reducing the time needed to draw blood. (CTW, Chapter 1, Section 2.3)

Project Budget/Source: \$40,975.00/Section 405d

Project Number: 2021-10-16

**Project Title:** North Shore Planning Commission (SBIRT Training)

**Project Description:** This project aims to provide multiple trainings by nationally registered SBIRT (Screening, Brief, Intervention, and Referral to Treatment) trainers to individuals employed by the Southeastern Louisiana University Health Center and Counseling Center. This training will equip the necessary personnel with the tools to screen for alcohol dependency in young drivers and try to motivate a change in their patient's substance usage and any related impaired driving. (CTW, Chapter 5: Section 5.1)

Project Budget/Source: \$9,360.00/Section 164AL

Project Number: 2021-10-11

Project Title: Impaired Driving Policy Specialist

**Project Description**: The Impaired Driving Policy Specialist will assist LHSC with the implementation of research-based impaired driving policies, programs, and practices aimed at providing court support of high-visibility enforcement efforts and reducing impaired driving and the number of related fatalities. The Impaired Driving Policy Specialist is also responsible for establishing DWI courts, assisting in management and operation of three of the LHSC-funded DWI Courts (4th JDC, 14th JDC, and Terrebonne DWI Court) and ensuring that new and existing DWI court personnel, such as probation officers, receive the training needed to operate successfully. The Specialist also collaborates with the Louisiana Supreme Court regarding the DWI courts under their management. (CTW, Chapter 1: Section 1.5 and 3.1)

Project Budget/Source: \$49,900.00/Section 405d

Project Number: 2021-10-13

Project Title: Prosecutor/Law Enforcement Training Program

**Project Description:** Through the Louisiana District Attorneys Association (LDAA), the LHSC provides funding for a Traffic Safety Resource Prosecutor (TSRP) to help law enforcement, prosecutors, and judges align their efforts to prosecute DWI cases. The grant funds will be used to host and facilitate trainings; funding for participants to attend is not included. The LDAA plans to facilitate and present impaired driving courses to a minimum of 250 prosecutors and 100 law enforcement officers during FFY 2021. This training is offered statewide. (CTW, Chapter 1: Section 1.1, 1.3, 1.4, 1.5; Chapter 3: 3.2, 3.4)

Project Budget/Source: \$249,999.00/Section 405d

**Project Number: 2021-10-15** 

Project Title: Louisiana Impaired Driving Assessment Coordinator

**Project Description:** The Impaired Driving Assessment Coordinator is responsible for the State's activities to address the enforcement and adjudication of laws regarding driving while impaired by alcohol. The Coordinator implements the priority recommendations of the 2009 and 2013 Impaired Driving Assessment Reports, including activities to establish and maintain alcohol ignition interlock programs. This contractor works in conjunction with the many agencies throughout Louisiana who share the mission to reduce alcohol impaired driving on Louisiana's roadways. (CTW, Chapter 1: Section 1.5)

Project Budget/Source: \$49,900/Section 405d

Project Number: 2021-10-17

**Project Title:** Mothers Against Drunk Driving – Court Monitoring

**Project Description:** This program monitors courts in East Baton Rouge Parish, Jefferson, St. Tammany, Lafayette, Livingston, Tangipahoa, St. Charles, Bossier, and Ouachita. The Court Monitors attend assigned court(s), observe DWI cases, collect pertinent data to generate trends in Handling DWI cases, enter case information into the court monitoring database, train and supervise program volunteers, manage monitor ("watchdog") calls and cases, compile reports, and complete monthly progress reports. (CTW, Chapter 1: Section 3.3)

Project Budget/Source: \$75,000.00/Section 405d

Project Number: TBD

**Project Title:** Judicial Outreach Liaison (JOL)

**Project Description:** The JOL will serve as a liaison between courts and policy-makers, provide training and continued education to judges within throughout the State, share information, and coordinate with other justice professionals; promote evidence-based and promising practices; and communicate highway safety issues. (CTW, Chapter 1: Section 3.1)

Project Budget/Source: \$75,000.00/through NHTSA and ABA partnership agreement

Project Number: 2021-10-19

Project Title: Forensic Analysis of DWI Cases- North Louisiana Criminalistics Laboratory

**Project Description:** This project provides salary and related benefits for one full-time Forensic Analyst in North Louisiana to perform forensic analysis of DWI cases. Having a DWI case specific Forensic Analyst position in the northern region of Louisiana will significantly increase the accuracy of the states DWI data collection. (CTW, Chapter 1, Section 2.3)

Project Budget/Source: \$80,750.00/Section 402

Project Number: 2021-10-20

Project Title: DWI Court Management Program

**Project Description:** The Supreme Court Drug Court Office (SCDCO) will provide oversight, administration, and monitoring to six Louisiana DWI Courts (15th JDC Lafayette Parish DWI Court, 16th JDC St. Mary Parish DWI Court, 22nd JDC St. Tammany DWI Court, 24th JDC Jefferson Parish DWI Court, Baton Rouge DWI Court, and 27<sup>th</sup> St. Landry DWI Court). All courts are required to adhere to the 10 Guiding Principles for DWI Courts, set forth by the National Center for DWI Courts. The grant funds pay for 10 percent FTE for Supreme Court

oversight of DWI courts, and contractual costs with the six DWI courts for program management, and training programs and supplies. (CTW, Chapter 1: Section 3.1)

Project Budget/Source: \$572,000.00/Section 405d

Project Number: 2021-10-21

**Project Title:** 14<sup>th</sup> Judicial District DWI Court

**Project Description:** The 14th Judicial District DWI Court serves Calcasieu Parish and accepts DWI offenders into a minimum 12-month, or maximum 3-year, treatment program in an effort to reduce recidivism. The court adheres to the 10 Guiding Principles for DWI Courts, set forth by the National Center for DWI Courts. This project provides funds for lab testing and counseling services for DWI offenders participating in the DWI court program. This DWI Court is not under the administration of the SCDCO. (CTW, Chapter 1: Section 3.1)

Project Budget/Source: \$70,000.00/Section 402

Project Number: 2021-10-22

Project Title: 4th Judicial District DWI Court

**Project Description:** The 4th Judicial District DWI Court serves Ouachita and Morehouse Parishes and accepts third-offense DWI offenders into a minimum 12-month, or maximum 3-year, treatment program in an effort to reduce recidivism. Other DWI offenders may be accepted if it is deemed beneficial to public safety. The court adheres to the 10 Guiding Principles for DWI Courts, set forth by the National Center for DWI Courts. This project provides funds for lab testing (blood and urine), alcohol monitoring services, and counseling services for DWI offenders participating in the DWI court program. This DWI Court is not under the administration of the SCDCO. (CTW, Chapter 1: Section 3.1)

Project Budget/Source: \$70,000.00/Section 402

Project Number: 2021-10-23

**Project Title:** Terrebonne Parish DWI Court

**Project Description:** The 32nd Judicial District DWI Court serves Terrebonne Parish and accepts first offenders and second offenders into a minimum 12-month treatment program in an effort to reduce recidivism. DWI offenders receiving a first DWI are placed into a probation program and the charge is dismissed, but if a second first offense is committed, the offender is then accepted into the DWI court. Other DWI offenders may be accepted if it is deemed beneficial to public safety. The court adheres to the 10 Guiding Principles for DWI Courts, set forth by the National Center for DWI Courts. This project provides funds for counseling services

and salaries for Treatment Director and DWI Administrator. This DWI Court is not under the administration of the SCDCO. (CTW, Chapter 1: Section 3.1)

Project Budget/Source: \$70,000.00/Section 405d

Project Number: 2021-55-24

Project Title: DAPP (Drugs and Alcohol Prevention Program) Safe Driving Coalition

**Project Description:** This program will provide impaired driving education to the youth of Concordia Parish that are enrolled in "Life Skills Courses", which is a community based afterschool care program. In addition to providing educational courses, social media messaging will be utilized to create positive attitudes and behavior related to impaired driving. Program effectiveness will be measured by pre/post-tests. (CTW, Chapter 1: Section 5.2, 6.5, 7.3)

Project Budget/Source: \$3,000.00/Section 154AL

Project Number: 2021-10-30

Project Title: Alcohol Beverage Control Juvenile Underage Drinking Enforcement (J.U.D.E.)

Task Force

**Project Description:** The J.U.D.E. Task Force attacks underage drinking and impaired driving in East Baton Rouge Parish. The Task Force will work to reduce the number of individuals who use, possess, or manufacture fake or fraudulent identifications for the purpose of entering a bar/lounge, or to purchase, possess, and consume alcoholic beverages. This project will also work to reduce serving of alcohol to juveniles, reduce the underage purchase of alcohol, and improve compliance checks. (CTW, Chapter 1: Section 6.1, 6.3)

Project Budget/Source: \$83,556.00/Section 154AL

Project Number: 2021-10-31

Project Title: Louisiana Cops in Shops Program

**Project Description:** The Louisiana Office of Alcohol Tobacco Control (ATC) Cops in Shops project utilizes ATC enforcement agents to conduct extensive underage alcohol enforcement efforts. The Cops in Shops project works to reduce the number of individuals who use, possess, or manufacture fake or fraudulent identifications for the purpose of entering a bar/lounge, or to purchase, possess, and consume alcoholic beverages statewide. (CTW, Chapter 1: Section 6.1, 6.3)

Project Budget/Source: \$165,402.00/Section 154AL

Project Number: 2021-10-32

Project Title: Capital Region Transportation Safety Coalition – No Refusal Support Program

**Project Description:** This regional impaired driving program is designed to support 'No Refusal' sobriety enforcement efforts through the use of certified medical technicians who will provide evidence collection (blood draws) when warrants are issued. (CTW, Chapter 1, Section 2.3).

Project Budget/Source: \$38,600.00/Section 154AL

Project Number: 2021-55-20

Project Title: Bayou Council Behavior – Lafourche SADD

**Project Description:** Bayou Council Behavior Health Services, Inc. will partner with two high schools within Lafourche Parish to create peer –to-peer video messages aimed at teaching students the dangers of impaired driving. Printed educational materials, such as flyers highlighting local statistics involving young driver serious and fatal injuries, will also be provided in conjunction with the video message. The Program will measure effectiveness with pre- and post-tests that will be administered to participating schools to measure the program effectiveness. (CTW, Chapter 1: Section 6.5,)

Project Budget/Source: \$4,500.00/Section 402

Project Number: 2021-10-34

Project Title: DWI Enforcement Training Specialist

**Project Description:** This enforcement training specialist will assist LHSC in FY 2021 with additional law enforcement training, including LADRIVING, courtroom testimony and other impaired driving issues. (CTW, Chapter 1: Sections 2.1, 2.2, 6.1, 7.1)

Project Budget/Source: \$49,900.00/Section 154AL

Project Number: 2021-10-01

Project Title: Travel/Training Funds for Impaired Driving

**Project Description:** Funds set aside to send law enforcement and other partners to training and conferences directly related to support planned impaired driving strategies and projects. This training will improve attendees' knowledge of new methods to reduce impaired driving and improve safety on our roadways. Each request will be submitted to the LHSC and must be approved by the Executive Director.

Project Budget/Source: \$5,000.00/Section 402

Project Number: 2021-10-42

Project Title: LADRIVING DWI Automation Project

**Project Description:** Interagency agreement with the LA Office of Technology Services (OTS)/DPS Data to provide implementation, oversight, technical support, and supervision of the Electronic DWI Arrest Report project (LADRIVING). This project will help to improve the ability for analysis of DWI arrests for decision-making for current and future impaired driving programs.

(CTW, Chapter 1: Sections 2.1, 2.2, 6.1, 7.1)

Project Budget/Source: \$100,000.00/Section 154AL

Project Number: 2021-10-44

Project Title: LA Voz de la Comunidad

**Project Description:** The LA Voz de la Comunidad will conduct culturally competent community outreach to raise awareness and educate Latinos of the dangers of impaired driving. They will utilize effective local communication strategies incorporating multiple sectors of the Latino community to reduce the number of alcohol-impaired fatalities and injuries in Latino communities. They will also conduct surveys of Latinos regarding impaired driving norms within Latino communities and utilize resulting data to enhance media outreach.

Project Budget/Source: \$25,000/Section 164AL

Project Number: 2021-30-80

Project Title: Louisiana State Police (LSP) Crash Reduction Grant



**Project Description:** The project will support LSP overtime enforcement work in DWI, speed, and occupant protection and Public Information Officer (PIO) overtime activities. High fatal and injury crash locations, days, and times will be a priority for enforcement activities; and adjustments will be made throughout the year based on resources and crash analysis.

The LSP will plan and conduct two SFST Instructor Development Course, one Radar Instructor Development Course, two DRE Courses, four SFST Training Field Courses, two DRE training courses, and four ARIDE Field Courses. Officers working the PIO overtime activities will conduct Public Information Presentations. These presentations will be used to inform the public of traffic safety issues. Pre- and post-enforcement efforts and statistics will be publicized through print, TV, and/or radio media throughout the duration of the grant. The two LSP Rollovers will be used at college and high school sporting events, industrial plants, safety fairs, etc., at least twice per month per Rollover.

The LHSC will reimburse the LSP for radio communication overtime activities and clerical overtime activities. (CTW, Chapter 1: Sections 2.1, 2.2, 6.1, 7.1 and Chapter 2: Sections 2.1, 2.2, 5.1)

**Project Budget/Source:** \$595,415.00/Section 405d; \$27,579.00/Section 402; \$269,577.00/Section 405b

**Project Number**: 2021-30-10 through 2021-30-63

**Project Title:** Overtime Traffic Safety Enforcement – Local Law Enforcement (Not including State Police)



**Project Description:** LHSC will provide sub grants to local police departments and sheriff's offices for high-visibility and sustained overtime enforcement of traffic safety laws. Each agency will provide enforcement in support of impaired driving, occupant protection, and child passenger safety laws, which will be coordinated with the annual "Drive Sober or Get Pulled Over" (DSGPO) and "Click It or Ticket" (CIOT) national mobilizations in addition to other identified state enforcement waves. All law enforcement agencies participating in this targeted overtime enforcement program utilize data to identify areas of critical need. The local agencies conduct patrols based on their evidence-based enforcement plan, deploy resources based on crash analysis, and make adjustments throughout the year as needed. (CTW, Chapter 1: Sections 2.1, 2.2, 6.1, 7.1 and Chapter 2: Sections 2.1, 2.2, 5.1)

Following is a list of local law enforcement sub grantee agencies for FFY 2021.

#### **Year Long Law Enforcement Agencies**

- Abbeville Police Department
- Alexandria Police Department
- Allen Parish Sheriff's Office
- Ascension Sheriff's Office
- Baton Rouge Police Department
- Bogalusa Police Department
- Bossier Police Department
- Bossier Sheriff's Office
- Caddo Sheriff's Office
- Calcasieu Sheriff's Office
- Denham Springs Police Department
- East Baton Rouge Sheriff's Office
- Franklinton Police Department

- Gonzales Police Department
- Greater NO Expressway
- Greenwood Police Department
- Hammond Police Department
- Houma Police Department
- Iberia Parish Sheriff's Office
- Jefferson Parish Sheriff's Office
- Kenner Police Department
- Lafayette Sheriff's Office
- Lafourche Parish Sheriff's Office
- Lake Charles Sheriff's Office
- Livingston Parish Sheriff's Office
- Mandeville Police Department

- Monroe Police Department
- New Orleans Police Department
- Pineville Police Department
- Shreveport Police Department
- Slidell Police Department
- St. Bernard Sheriff's Office
- St. Charles Sheriff's Office
- St. Tammany Sheriff's Office
- Southern University and A&M College at New Orleans
- Southeastern Louisiana University
- Tangipahoa Sheriff's Office
- Terrebonne Sheriff's Office
- Thibodaux Police Department
- Washington Sheriff's Office
- West Baton Rouge Parish Sheriff's Office
- West Monroe Police Department
- Westwego Police Department

**Project Budget/Source:** \$1,560,374.30/Section 402; \$304,497.00/Section 405b; \$1,905,513.00/ Section 405d; \$65,000.00/Section 405h; \$366,500.00/Section 154; \$763,447.00/Section 164AL

**Project Number:** 2021-35-TBD (Projects will be numbered sequentially)

Project Title: Special Waves Enforcement -Drive Sober



**Project Description:** LHSC will provide sub grants to local police departments and sheriff's offices for high-visibility and sustained enforcement overtime enforcement of traffic safety laws. The agencies will provide enforcement in support of impaired driving to be coordinated with the NHTSA/LHSC annual Drive Sober or Get Pulled Over campaign. Prior to DSGPO, a solicitation will be sent to all law enforcement agencies to announce the availability of small contracts up to \$2,500 with the LHSC to participate in DSGPO. Interested agencies respond with their overtime rate, and number of hours they can work for each wave. The PTS Coordinator along with the Executive Director decides if the amount requested is appropriate and allowable within the LHSC budget for the overall project. (CTW, Chapter 1: Sections 2.1, 2.2, 5.1, 7.1 and Chapter 2: Sections 2.1, 2.2, 5.1)

Project Budget/Source: \$50,000.00/Section 154AL

Project Number: 2021-55-10

Project Title: Sudden Impact Comprehensive Statewide Project

**Project Description:** This is a statewide comprehensive injury prevention program for adolescents to decrease the number of alcohol-impaired traffic fatalities and participating in high-risk behavior that accompanies driving intoxicated and includes information on distracted driving and occupant protection. The program increases knowledge, creates positive attitudes, and influences healthy decisions related to driving under the influence of alcohol through a multidisciplinary, multi-tiered approach. The program is a partnership with the Louisiana State Police, the Trauma Team, and Trauma Victims. Program effectiveness is measured through pre- and post-tests. (CTW, Chapter 1: Section 6.5)

**Project Budget/Source:** \$122,500.00/Section 154AL; \$52,500.00/Section 402

Project Number: 2021-55-11

Project Title: Ready, Set, DRIVE!

**Project Description:** The project will fund the "Ready, Set, DRIVE!" Teen Driver Safety Program in the East Baton Rouge, East Feliciana, Iberville, Point Coupee, and West Baton Rouge parishes. "Ready, Set, DRIVE!" is an educational program focused on traffic laws, driver education, and other strategies. The program teaches participants how to recognize, assess and change their risky driving behaviors, such as driving while impaired, in an effort to decrease the number of teen driver related motor vehicle crashes on our roads. The program

measures effectiveness through pre- and post-tests. (CTW, Chapter 1: Sections 6.5 and

Chapter 2: Sections 7.1)

**Project Budget/Source:** \$13,500.00/Section 402

Project Number: 2021-55-12

**Project Title:** ThinkFirst for Teens Program

**Project Description:** This project will provide for coordination and implementation of a minimum of 72 one to two hours ThinkFirst programs on underage drinking and impaired driving for youth and young adults to reduce the number of alcohol-related fatalities. These programs will be conducted through schools, colleges/universities, corporate/community traffic safety programs, churches, DWI classes, Juvenile Court, etc., in Northwest Louisiana. A social media component will reinforce the message of the program. Program participants will have an opporunity to engage with indivuals who have significant injuries from being involved in car crashes. This allows the participants first hand knowledge of the dangers and effects of their potiental decisions. Program effectiveness is measured through pre- and post-tests. (CTW, Chapter 1: Section 6.5)

Project Budget/Source: \$ 60,000.00 Section 154AL; \$54,000.00/Section 402

Project Number: 2021-55-15

Project Title: Social Norms and Marketing Project (SNAP)

**Project Description:** The Social Norms and Marketing Project will combine social norms and social marketing theory to reduce alcohol-impaired fatal traffic fatalities at five high schools and four colleges in alcohol-impaired Tier 1 parishes in southwest Louisiana. A unique social norms campaign focused on impaired driving will be implemented within each school. The project evaluation will consist of both process and outcome measures. (CTW, Chapter 1: Section 6.5 and <a href="http://www.alanberkowitz.com/articles/social\_norms.pdf">http://www.alanberkowitz.com/articles/social\_norms.pdf</a>)

Project Budget/Source: \$158,000.00/Section 164AL

Project Number: 2021-80-01

Project Title: Paid Media for Impaired Driving

**Project Description:** The paid media campaign directly supports the enforcement activities and informs the public about impaired driving high visibility enforcement campaigns and laws. Paid media outreach (television, radio, print, billboards, and sporting events) is based on data-driven demographic and geographic locations and an analysis of Louisiana traffic crash data. The media outlets utilized may vary slightly by demographic area and campaign in order to reach the targeted audiences. The media contractor will research and develop a year-long

media buy plan, implement approved media purchases, and provide all post reporting and affidavits of performance on media purchases. Message recognition will be measured through attitudinal surveys. (CTW, Chapter 1: Section 5.2)

**Project Budget/Source:** \$32,000.00/Section 405b; \$100,000.00/Section 402; \$36,713.00/Section 405d; \$150,000.00/Section154AL; \$79,588.00/Section 164AL;

\$500,000.00/ Section 405h

Project Number: 2021-80-03

**Project Title:** LHSC Public Relations

**Project Description:** LHSC will contract with a Public Relations firm to provide press releases, opinion editorials, press event coordination, and overall support of the earned and paid media and the national mobilizations on Impaired Driving, Occupant Protection, and the topics of the National Priority Safety Programs. Message recognition will be measured through attitudinal surveys. (CTW, Chapter 1: Section 5.2)

Project Budget/Source: \$49,900.00/Section 402

#### 2.2 Occupant Protection

#### **Problem Identification and Analysis**

Louisiana has a primary seat belt law but still falls below the national average for seat belt use. As shown in Figure 2.1, in 2019, the 35 to 54 age group had the largest percentage of unbelted fatalities of any age group, while those 75 and older tended to have a higher belt use rate. According to CARTS in 2019, 56 percent of all occupants killed were not wearing a seat belt and Friday, Saturday, and Sunday were also shown to be the top three days when unrestrained fatalities occurred. In FFY 2019, Louisiana conducted attitudinal surveys to track driver attitudes and awareness of occupant protection enforcement and communication activities. When asked: "How often do you use safety belts when you drive or ride in a car, van, sport utility vehicle, or pick up?", 95.8 percent of respondents said either 'Always' or 'Nearly Always'. However, when respondents were asked: What do you think the chances are of getting a ticket if you don't wear your safety belt?" 73.9 percent noted either 'Very Likely' or 'Somewhat likely'.

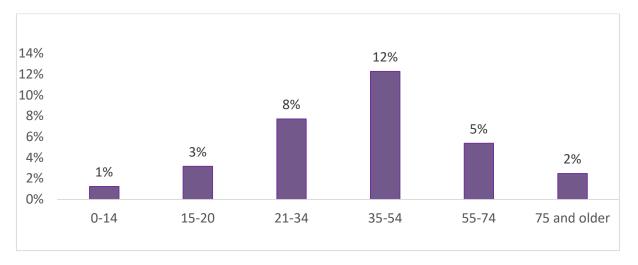
Hispanic/Latino fatalities were approximately 3% of all fatalities from 2014-2018 (most recent available from STSI). From the 2019 Observational seatbelt use study, Hispanic occupants seat belt usage rate is 85.9%.

# Occupant Protection Assessment of Overall Traffic Safety Impact

As mentioned previously in Section 1.2, Louisiana utilizes data driven decision-making to select, assess, and monitor projects that in combination with the totality of our safety planning will lead toward safer roadways. To provide the maximum impact and likelihood for increasing restraint use, the LHSC provides leadership, training, and technical assistance to other state

agencies, law enforcement agencies, and to local occupant protection projects. The LHSC conducts problem identification to identify the areas and populations that have the highest rate of unrestrained fatalities and lowest usage rates. Louisiana's occupant protection program is comprehensive in its geographic coverage, reach to high-risk populations, engagement with a strong network of safety partners and advocates who implement evidence-based countermeasures, and the funding support to ensure success. The LHSC uses input collected throughout the year from planning partners identified in Section 1.0 and the Countermeasures That Work (CTW): A Highway Safety Countermeasure Guide for State Highway Safety Offices, Ninth Edition, 2017 in the selection of effective, evidence-based countermeasure strategies for the FFY 2021 occupant protection program area. Whenever possible the most effective proven strategies, such as those with two stars or greater, are selected and implemented. By using these evidence-based selection strategies for occupant protection countermeasures, the likelihood of our strategies reaching our goals increases in reducing unrestrained fatalities. The State considers the recommendations from previous NHTSA assessments and all other assessments when planning legislative and programmatic strategies, based on the State's priorities, staffing, and other factors.

Figure 2.1 Unbelted Fatalities as a Percentage of Total Fatalities, by Age Group
2019



Source: Louisiana State University Center for Analytics & Research in Transportation Safety (state data).

## Performance Targets

- Reduce unrestrained passenger fatalities by 3 percent from 248 (2014-2018 average) to 233 in 2021. (C-4)
- Increase observed seatbelt use of front seat outboard occupants in passenger vehicles 1 percentage point annually from 87.5 percent in 2019 to 88.5 percent in 2021. (B-1)

#### Performance Measures

- Number of unrestrained passenger vehicle occupant fatalities, all seating positions.
- Statewide seat belt use, front seat outboard occupants, rate as determined by the 2019 seat belt observation survey.
- Number of seat belt citations issued during grant funded enforcement activities.

## Strategies

- 1. Provide sustained enforcement of statutes addressing occupant protection by contracting with law enforcement agencies for occupant protection enforcement overtime.
- 2. Support the National seat belt mobilization, "Click It or Ticket," with specific overtime enforcement, and paid and earned media outreach based on data-driven demographic and geographic locations. LHSC will measure the Gross Rating Point average for the occupant protection campaign network buys and evaluate the paid media via attitudinal surveys.
- 3. Provide technical assistance to local, parish, and state agencies, as well as organizations to conduct occupant protection programs.
- 4. Conduct a comprehensive high-risk countermeasures program to reduce unrestrained fatalities during nighttime hours and to increase occupant protection usage rates in pickup trucks.
- 5. Conduct a "Buckle Up In Your Truck" campaign with specific overtime enforcement, and paid and earned media outreach based on data-driven demographic and geographic locations.
- 6. Provide safety belt restraints, child safety seat restraints, safety enforcement information, and educational materials to the public.
- 7. Provide training opportunities to potential and existing child passenger safety (CPS) technicians and instructors.
- 8. Provide training opportunity on providing safe travel for children with special needs.
- 9. Maintain a CPS seat distribution program for low-income families.
- 10. Conduct annual observational surveys on occupant protection usage, including a nighttime survey.

#### **Programs and Projects**

Note: Multiple funding sources are provided for some projects listed below. The LHSC will utilize the appropriate funding source as applicable to the program area. Other occupant protection projects are included in other program areas such as Police Traffic Services, Community Traffic Safety Program, and Young Driver Traffic Safety Program.

Project Number: 2021-20-10

Project Title: Preusser Research Group

**Project Description:** Preusser Research Group (PRG) conduct observational surveys and provide reports using the data collected as required by NHTSA to determine adult safety belt (daytime and nighttime) and child passenger safety restraint usage. This allows the LHSC to focus on the problematic targeted areas by increasing funding and resources.

Project Budget/Source: \$212,000.00/Section 402

Project Number: 2021-20-11

Project Title: Louisiana Passenger Safety Task Force

**Project Description:** The University Medical Center Medical Corporation maintains the Louisiana Passenger Safety Task Force (LPSTF), which will provide a centralized resource for all OP/CPS activities and education, maintain a database of all Louisiana CPS technicians, promote recertification of technicians, conduct quarterly regional meetings, provide five Standardized CPS Instructor/Technician Courses, and support certified fitting stations in each region. The project will also focus on CarFit. CarFit community based program that promotes continued safe driving among older drivers. (CTW, Chapter 2: Sections 3.2, 7.1, 7.2)

Project Budget/Source: \$230,500.00/Section 405b

Project Number: 2021-20-13

Project Title: YMCA Highway Safety Initiative: Hispanic Outreach Occupant Protection

Program (New Orleans area)

**Project Description:** Funds will be used to educate the Hispanic population in the Greater New Orleans area to raise awareness of the importance of wearing a seat belt and using child passenger safety restraints. The YMCA will raise awareness through community outreach, partner with the Louisiana Passenger Safety Task Force (LPSTF) to host two car seat events, participate in at least six community events to promote occupant protection, and distribute language appropriate materials targeting specific populations (such as young adults, pregnant moms, churches, and clinics), etc. This project will build upon their existing services to reach additional clients throughout the year. (CTW, Chapter 2: Sections 3.2, 7.2 and Chapter 7: Section 1.2)

Project Budget/Source: \$58,800.00/Section 405b

Project Number: 2021-20-01

**Project Title:** Travel/Training Funds for Occupant Protection

**Project Description:** Funds set aside to send law enforcement and other partners to training and conferences directly related to support of planned occupant protection strategies and projects. Each request will be submitted to the LHSC and must be approved by the Director.

Project Budget/Source: \$5,000.00/Section 402

Project Number: 2021-30-80

Project Title: Louisiana State Police (LSP) Crash Reduction Grant



**Project Description:** The project will support LSP overtime enforcement work in occupant protection DWI, and speed, and Public Information Officer (PIO) overtime activities. High fatal and injury crash locations, days, and times will be a priority for enforcement activities; and adjustments will be made throughout the year based on resources and crash analysis.

The two LSP Rollovers will be used at college and high school sporting events, industrial plants, safety fairs, etc., at least twice per month per Rollover. Officers working the PIO overtime activities will conduct Public Information Presentations. These presentations will be used to inform the public of traffic safety issues. Pre- and post-enforcement efforts and statistics will be publicized through print, TV, and/or radio media throughout the duration of the grant.

The LHSC will reimburse the LSP for radio communication overtime activities and clerical overtime activities. (CTW, Chapter 1: Sections 2.1, 2.2, 6.1, 7.1 and Chapter 2: Sections 2.1, 2.2, 5.1)

**Project Budget/Source:** \$595,415.00/Section 405d; \$27,579.00/Section 402;

\$269,577.00/Section 405b

**Project Number:** 2021-30-10 through 2021-30-63

Project Title: Overtime Traffic Safety Enforcement – Local Law Enforcement



**Project Description:** LHSC will provide sub grants to local police departments and sheriff's offices for high-visibility and sustained overtime enforcement of traffic safety laws. Each agency will provide enforcement in support of occupant protection and child passenger safety, which will be coordinated with the annual CIOT campaign in addition to other identified state enforcement waves. All law enforcement agencies participating in this targeted overtime enforcement program utilize data to identify areas of critical need. The local agencies conduct patrols based on their evidence-based enforcement plan, deploy resources based on crash analysis, and make adjustments throughout the year as needed. Refer to Table 2.5 (the program area budget table) to identify the budget for this enforcement program. (CTW, Chapter 1: Sections 2.1, 2.2, 6.1, 7.1 and Chapter 2: Sections 2.1, 2.2, 5.1)

For the list of yearlong law enforcement agencies see pages 50 and 51.

**Project Budget/Source:** \$1,560,374.30/Section 402; \$304,497.00/Section 405b; \$1,905,513.00/ Section 405d; \$65,000.00/Section 405h; \$366,500.00/Section 154; \$763,447.00/Section 164AL

**Project Number:** 2021-35-TBD (Projects will be numbered sequentially)

Project Title: Special Waves Enforcement – CIOT/Buckle Up in Your Truck



**Project Description:** LHSC will provide sub grants to local police departments and sheriff's offices for high-visibility and sustained enforcement overtime enforcement of traffic safety laws. The agencies will provide enforcement in support of occupant protection to be coordinated with the NHTSA/LHSC annual CIOT and Buckle Up in Your Truck campaigns. Prior to CIOT, a solicitation will be sent to all law enforcement agencies to announce the availability of small contracts up to \$2,500 with the LHSC to participate in CIOT and Buckle Up in Your Truck. Interested agencies respond with their overtime rate, and number of hours they can work for each wave. The PTS Coordinator along with the Executive Director decides if the amount requested is appropriate and allowable within the LHSC budget for the overall project. (CTW, Chapter 1: Sections 2.1, 2.2, 5.1, 7.1 and Chapter 2: Sections 2.1, 2.2, 5.1)

Project Budget/Source: \$50,000.00/Section 402

Project Number: 2021-55-10

Project Title: Sudden Impact Comprehensive Statewide Project

**Project Description:** This is a statewide comprehensive injury prevention program for adolescents to decrease the number of alcohol-impaired traffic fatalities and participating in high-risk behavior that accompanies driving intoxicated and includes information on distracted driving and occupant protection. The program increases knowledge, creates positive attitudes, and influences healthy decisions related to driving under the influence of alcohol through a multidisciplinary, multi-tiered approach. The program is a partnership with the Louisiana State Police, the Trauma Team, and Trauma Victims. Program effectiveness is measured through pre- and post-tests. (CTW, Chapter 1: Section 6.5)

**Project Budget/Source:** \$122,500.00/Section 154AL; \$52,500.00/Section 402;

Project Number: 2021-55-11

Project Title: Ready, Set, DRIVE!

**Project Description:** The project will fund the "Ready, Set, DRIVE!" Teen Driver Safety Program in the East Baton Rouge, East Feliciana, Iberville, Point Coupee, and West Baton Rouge parishes. "Ready, Set, DRIVE!" is an educational program focused on traffic laws, driver education, and other strategies. The program teaches participants how to recognize, assess and change their risky driving behaviors, such as driving while impaired, in an effort to decrease the number of teen driver related motor vehicle crashes on our roads.

The program measures effectiveness through pre- and post-tests. (CTW, Chapter 1: Sections 6.5 and Chapter 2: Sections 7.1)

**Project Budget/Source:** \$13,500.00/Section 402

Project Number: 2021-55-14

**Project Title:** Tangipahoa Parish Government – TRACC Coalition – BRAKES

**Project Description**: The Tangipahoa Parish Government – TRACC Coalition will work to create a safer community by encouraging positive attitudes and behavior among teen drivers regarding traffic safety. The BRAKES (Be Responsible and Keep Everyone Safe) Program addresses occupant protection, distracted driving, speed, and impaired driving for young drivers. Program effectiveness and knowledge gain will be measured by pre- and post-tests. (CTW Chapter 1: Section 6.5)

Project Budget/Source: \$15,300.00/Section 402

Project Number: 2021-55-16

Project Title: Students Against Destructive Decisions (SADD) - Rock the Belt

**Project Description:** SADD provide education to high schools, middle schools and elementary schools throughout the state of Louisiana specific to the importance of proper seat belt usage. Students will be exposed to occupant protection PSAs, posters, flyers, participate in occupant safety contests, and contribute to occupant safety social media campaigns. The Program will measure effectiveness with pre- and post-tests and observational seat belt surveys. The State has funds and will consider expanding this local project into other parishes through the regional safety coalitions if schools want to offer the program. The project and any expansion are coordinated through LHSC's youth project coordinator to ensure consistency across the program area. (CTW, Chapter 2: Sections 3.2, 7.1)

Project Budget/Source: \$99,000.00/Section 402

Project Number: 2021-55-20

Project Title: Bayou Council Behavior – Lafourche SADD

**Project Description:** Bayou Council Behavior Health Services, Inc. will partner with two high schools within Lafourche Parish to create peer –to-peer video messages aimed at teaching students the dangers of impaired driving. Printed educational materials, such as flyers highlighting local statistics involving young driver serious and fatal injuries, will also be provided in conjunction with the video message. The Program will measure effectiveness with pre- and post-tests that will be administered to participating schools to measure the program effectiveness. (CTW, Chapter 1: Section 6.5)

Project Budget/Source: \$4,500.00/Section 402

Project Number: 2021-55-22

**Project Title:** Mothers Against Drunk Driving (MADD)

**Project Description:** This project will conduct "Power of Parents", "Power of Youth", and "Power Talk 21" workshops that will influence parenting behavior, prevent underage drinking and continue the mission of ending drunk driving, help fight drugged driving, support the victims of these violent crimes and prevent underage drinking by educating and equipping parents to talk with their teens about alcohol using a research-based parent handbook. (CTW, Chapter 1: Section 6.5)

Project Budget/Source: \$45,000/Section 154AL

Project Number: 2021-55-23

Project Title: You Are Worth It, Inc.

**Project Description:** You Are Worth It works with high school students in Northeast Louisiana to educate young drivers about the negative effects of impaired driving. The program utilizes victim testimonies along with PowerPoint presentations and engaging videos to share the real-life consequences of impaired driving. (CTW, Chapter 1: Section 6.5)

Project Budget/Source: \$10,800/Section 402

Project Number: 2021-80-01

Project Title: Paid Media for Occupant Protection

**Project Description:** The paid media campaign directly supports the enforcement activities and informs the public about occupant protection high visibility enforcement and laws. Paid media outreach (television, radio, print, billboards, and sporting events) is based on data-driven demographic and geographic locations and an analysis of Louisiana traffic crash data. The media outlets utilized may vary slightly by demographic area and campaign in order to reach the targeted audiences. The media contractor will research and develop a year-long media buy plan, implement approved media purchases, and provide all post reporting and affidavits of performance on media purchases. Message recognition will be measured through attitudinal surveys. (CTW, Chapter 1: Section 5.2)

**Project Budget/Source:** \$32,000.00/Section 405b; \$100,000.00/Section 402; \$36,713.00/Section 405d; \$150,000.00/Section154AL; \$79,588.00/Section 164AL;

\$500,000.00/ Section 405h

Project Number: 2021-80-03

**Project Title:** LHSC Public Relations

**Project Description:** LHSC will contract with a Public Relations firm to provide press releases, opinion editorials, press event coordination, and overall support of the earned and paid media and the national mobilizations on occupant protection, impaired driving, and the topics of the National Priority Safety Programs. Message recognition will be measured through attitudinal surveys. (CTW, Chapter 1: Section 5.2)

**Project Budget/Source:** \$49,900.00/Section 402

Project Number: SRM Number

Project Title: Bayou Classic Outreach

**Project Description:** This project will provide outreach at the largest African American sporting event within the state of Louisiana. There will be a press event prior to the Bayou Classic focusing on reducing impaired driving and the related serious injury and fatal crashes. Educational material promoting traffic safety will be distributed on game day specific to impaired driving. There will be PA announcements, traffic safety messaging will be displayed during the sporting event and the traffic safety message will be displayed on the ribbon and message boards during the sporting event.

Project Budget/Source: \$20,000/Section 154AL

#### 2.3 Traffic Records

#### Overview

The Department of Public Safety (DPS) is responsible under state statute to receive all crash reports from investigating agencies. The DPS, via the LHSC, has entered into an interagency agreement with the Louisiana Department of Transportation and Development (DOTD) to capture traffic crash data. The DOTD is the repository of all Motor Vehicle Crash data in the State of Louisiana. LSU, via a contract with the DOTD, administers the crash database. The LHSC is a partner and user of this data.

The Traffic Safety Information System Strategic Plan is the guiding document for the statewide Traffic Records Coordinating Committee (TRCC), a body composed of members from the different data owners, and stakeholders involved in collecting and using data related to highway safety. Section 405c funds provide guidance for traffic records projects planned, implemented, and managed by the TRCC. The Plan is based on expert recommendations from the last traffic records assessment conducted in Louisiana. By following the assessment recommendations many of the planned strategies will help achieve our goals. The plan is the committee's charter, and provides guidance and monitors progress. In Louisiana, the TRCC is chaired by the Assistant Secretary of the Office of Planning of the Louisiana DOTD. The DOTD Highway Safety Section is included in the Office of Planning.

# Traffic Records Assessment of Overall Traffic Safety Impact

As mentioned previously in Section 1.2, Louisiana utilizes data driven decision-making to select, assess, and monitor projects that in combination with the totality of our safety planning will lead toward safer roadways. The LHSC will continue to partner with the TRCC to address areas like timeliness, accuracy, completeness, and accessibility because traffic records impacts all areas of safety programming. The performance targets and performance measures noted below support the State's Section 405c grant application. The projects identified for FFY 2021 were chosen to support the Traffic Safety Information System Strategic Plan strategies, strengthen Louisiana traffic records information systems, and improve the quality of data used by partners and stakeholders to make safety investment decisions and safety improvements. In turn, these strategies and projects will combine to improve the quality and accessibility of traffic records throughout Louisiana. All proposed strategies will aid in the identification of traffic safety problem areas in the State and help in the development of countermeasures to address them.

### Performance Targets

- Increase the percentage records that are entered within 10 days or less of days from the date of disposition/conviction to entry into the driver database for commercial drivers (CDL) from 50% on April 1, 2020 to 60% by March 31, 2021.
- Increase the percentage of records that are entered within 10 days or less of days from the date of convictions (which also qualify) to entry into the driver database for commercial drivers (CDL) from 56.5% on April 1, 2020, to 59% by March 31, 2021.
- Reduce the percentage of conviction records missing driver license class from 9.4% on April 1, 2020, to 6% by March 31, 2021.
- To increase the percentage of CDL convictions received to the Louisiana Supreme Court from 4% on April 1, 2020, to 9% by March 31, 2021.
- Increase the percentage of EMS Agencies submitting data to the State Registry that are NEMSIS 3 compliant from 41% on April 1, 2020, to 43% by March 31, 2021. (awaiting update from data system)
- To increase the completeness of latitude and longitude fields on crash reports submitted electronically from 77% on March 31, 2020 to 78% by April 1, 2021.
- To increase the accuracy of latitude and longitude measured as the number of crashes located within 150 feet of a road from 70.5% on March 31, 2020 to 71% by April 1, 2021.
- Increase the number of courts reporting the disposition of traffic related cases from 98 courts on April 1, 2020 to 108 courts by March 31, 2021.
- To monitor the State's progress in training and adoption of the FHWA MMUCC 4 definition of "Suspected Serious Injury", the Center for Analytics and Research in Transportation Safety will be developing baseline numbers of reporting of Suspected Serious Injury in

motor vehicle crashes. Baseline percentages will be developed and can be broken down by highest injury code per crash and by injury codes assigned to each person in a crash.

## Performance Measures

- Timeliness of driver records system
- Completeness of the citation system
- Completeness of the Injury Surveillance/EMS system
- Completeness of the Crash Report system
- Accuracy of the Crash System

### **Strategies**

- Maintain membership in the Louisiana TRCC Executive Committee, Technical Committee, and Working Groups
- Support the TRCC and its data custodians as they implement projects, which support the identified performance measures
- Recommend legislative changes as needed to support an improved traffic records information system
- Continue to support the collection and submission of accurate traffic crash data to Fatality Analysis Reporting System (FARS)
- Identify and implement traffic records stakeholder training as needed

# **Programs and Initiatives**

Note: LHSC will submit one or more HSP modifications to NHTSA for prior approval when projects are selected by the TRCC under project number 2021-40-TBD. Individual projects would be added sequentially to the project number, each with a unique project number.

Project Number: 2021-40-11

Project Title: Center for Analytics & Research in Transportation Safety Programming

**Project Description:** The Louisiana State University Center for Analytics & Research in Transportation Safety (CARTS) will support state law enforcement agencies with LaCrash software installation and support, used by the agencies to submit crash data to the State. Louisiana is receiving over 95% of the crash data electronically, which enables the CARTS data quality team to switch their primary focus from electronic crash reporting to accuracy and

completeness of the data. These projects increase the quality of crash data the State uses to report crash-related information, which is used for research and to improve the dissemination of crash data to decision-makers.

Project Budget/Source: \$850,000.00/Section 405c

Project Number: 2021-40-15

Project Title: Louisiana Emergency Response Network (LERN) Contractor

**Project Description:** This project will provide for a contract with an individual to recruit and educate ambulance providers in the state to submit electronic injury surveillance data to LERN on a regular basis. This third-party contract or agreement shall be submitted to LHSC for review and approval prior to any work being performed. This project shall coordinate with the LA Ambulance Alliance, who represents the majority of the ambulance providers in the state. A NEMSIS – compliant database shall be maintained with pertinent crash injury data elements obtained from the ambulance providers. (Timeliness, completeness, and accuracy)

**Project Budget/Source**: \$40,000/Section 405c

Project Number: 2021-40-16

**Project Title:** Northwestern University Center for Public Safety – NCPS Crash Reconstruction

Training

**Project Description:** This will consist of the final section for in the Northwestern University Traffic Institute (NUTI) Crash Investigation series – Vehicle Dynamics and Reconstruction 1 and 2. These classes will train local law enforcement officers from around the state who have successfully completed the first two portions of the NUTI series – Crash Investigation 1 and 2. This training is critical due to the ever-necessary need to spread this training to law enforcement so that serious injury and fatal crashes especially can be investigated with a high level of competence (these crashes account for one third of the statewide total). (Accuracy and completeness)

Project Budget/Source: \$303,700.00/Section 405c

Project Number: 2021-40-17

Project Title: Louisiana Rural Ambulance Alliance

**Project Description:** This project will maintain and support the LHSC EMS Traffic Crash Data Support System which will contain real-time injury surveillance data obtained by rural ambulance providers/personnel at the scenes of traffic crashes around the state. This data shall be NEMSIS-compliant in accordance with the guidelines established by the National Highway Traffic Safety Administration. The project will also purchase software that will allow

providers to submit data. Without the software there would not be able to submit NEMSIS data to LERN.

Project Budget/Source: \$200,000.00/Section 405c of which \$17,070.00 for software

Project Number: 2021-40-20

**Project Title:** Travel/Training for Traffic Records

**Project Description:** Funds set aside to law enforcement, Traffic Records Coordinating Committee members and other partners to attend traffic records conferences and training (such as the ATSIP Traffic Records Forum). This serves to directly support planned strategies and projects. These requests are submitted and approved by the LHSC Executive Director. The number of conferences and training opportunities are unknown until the requests are received.

Project Budget/Source: \$30,000.00/Section 405c

### 2.4 Motorcycle Safety

### **Problem Identification and Analysis**

Overall, motorcycle crashes in Louisiana decreased 0.03 percent to 1,594 in 2019 from 1,645 in 2018. From 2014 to 2018, motorcycle fatalities decreased 4.8 percent; however, 2019 data indicate a slight increase of 0.1 in these fatalities from 2018. Motorcyclist injuries have continued to decrease since 2013. The most recent five-year reduction indicated a decrease of 22.3 percent. Thirty-five and thirty-seven percent of motorcyclist fatalities involved alcohol in 2018 and 2019, respectively, a one-year increase of 0.04 percent.

Unhelmeted motorcyclist fatalities decreased from 13 in 2017 to 4 in 2018. Louisiana's helmet law has changed several time over the years. The state's first universal (all rider) motorcycle helmet law became effective in 1968. That law was amended in 1976 to require helmet use only by riders under the age of 18 and followed by reenactment of the universal helmet law again in 1982. In 1999, the law was amended to require helmet use only by riders under the age of 18 and riders over 18 who did not have at least \$10,000 in medical insurance coverage. In 2004 the universal helmet law was enacted again for all motorcyclists. Louisiana maintained its universal motorcycle helmet law in the 2020 legislative session. Safety stakeholders will likely need to sustain the same vigorous educational and informational efforts again in FFY 2021.

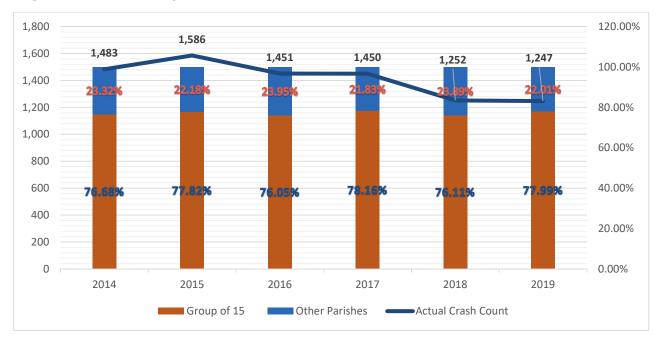
Multi-vehicle crashes that involve a motorcycle have remained relatively steady over the last five years (Figure 2.2) and averaged 1,809 over this time period. Seventy-eight percent of these crashes occurred in the following 15 parishes in 2018.

- 1. Orleans
- 2. East Baton Rouge
- 3. Jefferson
- 4. Lafayette
- 5. Calcasieu

- 6. Caddo
- 7. St. Tammany
- 8. Rapides
- 9. Ascension
- 10. Terrebonne

- 11. Tangipahoa
- 12. Bossier
- 13. Ouachita
- 14. Lafourche
- 15. St. Landry

Figure 2.2 Motorcycle/Motor Vehicle Crashes



Source: LSU Center for Analytics and Research in Transportation Safety

# Motorcycle Assessment of Overall Traffic Safety Impact

As mentioned previously in Section 1.2, Louisiana utilizes data driven decision-making to select, assess, and monitor projects that in combination with the totality of our safety planning will lead toward safer roadways. The LHSC continues to support strategies, which are cornerstones for improving motorcyclist safety and reducing crashes, including support of the motorcycle helmet law, rider training, educating motorists about sharing the roadway with motorcycles, and reducing impaired riding. The LHSC assesses motorcycle crash data to identify parishes with a high number of motorcycle crashes by crash type in problem identification and focuses resources to those parishes to address the particular motorcyclist or motorist population. The LHSC uses input collected throughout the year from planning partners identified in Section 1.0 and the Countermeasures That Work (CTW): A Highway Safety Countermeasure Guide for State Highway Safety Offices, Ninth Edition, 2017 in the selection of effective, evidence-based countermeasure strategies for the FFY 2021 motorcycle safety program area. Whenever possible the most effective proven strategies, such as those with two stars or greater, are selected and implemented. By using these evidence-based selection strategies for motorcycle safety countermeasures, the likelihood of our strategies reaching our goals increases. All proposed strategies are evidence-based and have been shown to be effective measures for impacting and reducing the number of motorcycle crashes.

### Performance Targets

- Reduce motorcyclist fatalities by 1 percent from 89 (2014-2018 average) to 87 in 2021. (C-7)
- Reduce unhelmeted motorcyclist fatalities by 5 percent from 10 (2014-2018 average) to 9 in 2021. (C-8)

#### Performance Measures

- Number of motorcyclist fatalities.
- Number of unhelmeted motorcyclist fatalities.
- Number of fatalities involving a motorcycle operator with BAC of 0.08 and greater.

### **Strategies**

- Support the Department of Public Safety, Louisiana State Police in administration of the motorcycle operator-training program.
- Support and promote the existing universal motorcycle helmet law.
- Provide a public information and education program to raise awareness of motorcycle riders by the motoring public and prevent impaired riding by motorcyclists.
- Provide sustained enforcement of statutes addressing impaired driving/riding.
- Support the National "Drive Sober or Get Pulled Over" campaign with specific overtime enforcement and paid media based on data-driven demographic and geographic locations.

## **Programs and Projects**

Note: Although not replicated here in their entirety, the following impaired driving sub grants will also address impaired riding: 2021-30-80, Louisiana State Police (LSP) Crash Reduction Grant; 2021-30-10 through 2021-30-63 Local Law Enforcement; and 2021-35-TBD, Special Waves Enforcement.

Project Number: 2021-50-11

**Project Title:** Motorcycle Awareness Campaign

**Project Description:** The Motorcycle Awareness Committee (MAC) has new leadership (President and other board members) whose goal is to reach statewide chapter participation in FFY 2021. MAC will continue to produce informational materials and conduct motorcycle awareness activities that promote a "Share the Road" message focused on raising the awareness of all motorists to watch for motorcyclists. MAC's efforts will be focused on the parishes with the highest number of motor vehicle/motorcycle crashes in the state. (CTW, Chapter 5: Sections 2.2, 4.1, 4.2)

Project Budget/Source: \$49,900.00/Section 405f

#### 2.5 Police Traffic Services

### Problem Identification and Analysis

In FFY 2021, Police Traffic Services (PTS) will be funded under Sections 402, 405, and Section 154/164 for overtime enforcement related to occupant protection, speeding, and alcohol-impaired driving. According to CARTS, in 2019, 56 percent of passengers six years of age and older killed in crashes were not restrained. In 2018, 216 alcohol-impaired driving fatal crashes occurred in the state. In 2018, there were 136 speeding-related fatal crashes. According to CARTS most fatal crashes involving speed occurred where roadways had a speed limit of at least 70 MPH (63 fatalities) versus 38 fatalities on roads with a speed limit less than 70 MPH in 2017. However, for injury related crashes the opposite was true, 3,294 injuries were seen on roadways with a speed limit less than 70 MPH versus 2,244 injuries on roadways with a speed limit of at least 70 MPH.

Data from the LSU Center for Analytics & Research in Transportation Safety (CARTS) reveal very few fatal or injury crashes include a violation for "over safe speed limit" or "over stated speed limit". The majority of violations reported in injury (15 percent) and fatal (19 percent) crashes in 2019, however, are for "careless driving." Careless driving is defined by LRS 32:58 as: "Any person operating a motor vehicle on the public roads of this State shall drive in a careful and prudent manner, so as not to endanger the life, limb, or property of any person. Failure to drive in such a manner shall constitute careless operation." This may be interpreted by law enforcement to include speeding. Outreach to law enforcement, possibly through the State's TRCC or Strategic Highway Safety Plan Management Team, of which LHSC is a member, should be conducted to determine how better to identify and/or report speed involvement in Louisiana crashes.

According to the FARS, Louisiana continues to fall below the U.S. average for fatalities involving speed, however, due to the information above, improvements to data collection regarding speed may result in significant changes to these statistics. In FY 2019, Louisiana conducted attitudinal surveys to track driver attitudes and awareness of enforcement and communication activities. When asked: "What do you think the chances are of getting a ticket if you drive over the speed limit?" 88.9 percent of respondents indicated that it was 'Very Likely' or 'Somewhat Likely'. When respondents were asked: "On a local road with a speed limit of 30 miles per hour, how often do you drive faster than 35 miles per hour?," 15.2 percent of respondents indicated that it was 'Always' or 'Nearly Always'.

# Police Traffic Services Assessment of Overall Traffic Safety Impact

As mentioned previously in Section 1.2, Louisiana utilizes data driven decision-making to select, assess, and monitor projects that in combination with the totality of our safety planning will lead toward safer roadways. Louisiana's Police Traffic Services Program is an evidence-based effort that begins with an analysis of relevant data to form problem identification;

deployment of proven countermeasures targeted at the problems identified during the analysis; and continuous follow-up and necessary adjustments to programs and projects. The LHSC uses input collected throughout the year from planning partners identified in Section 1.0 and the Countermeasures That Work (CTW): A Highway Safety Countermeasure Guide for State Highway Safety Offices, Ninth Edition, 2017 in the selection of effective, evidence-based countermeasure strategies for the FFY 2021 Police Traffic Services program area. Whenever possible the most effective proven



strategies, such as those with two stars or greater, are selected and implemented. By using these evidence-based selection strategies for Police Traffic Services countermeasures, the likelihood of our strategies reaching our goals increases. Enforcement efforts for impaired driving, non-restraint use, and speeding are based on available data and focused on problem locations. In addition, after enforcement waves are completed, crash-reduction data is analyzed to understand enforcement's effectiveness and enhance future campaigns. The projects in this section identified with a blue badge align with the requirements of 23 CFR Part 1300 (d)(5) and are collectively a part of our state's evidence—based traffic safety enforcement program (TSEP).

# **Performance Targets**

- Reduce speeding-related fatalities by 1 percent from 173 (2014-2018 average) to 170 in 2021.
   (C-6)
- Reduce alcohol-impaired (BAC of 0.08 or above for drivers and motorcyclists) driving fatalities by 1 percent from 230 (2014-2018 average) to 225 in 2021. (C-5)
- Reduce unrestrained passenger fatalities by 3 percent from 248 (2014-2018 average) to 233 in 2021. (C-4)

#### Performance Measures

- Number of speeding-related fatalities.
- Number of fatalities involving a driver or motorcycle operator with BAC of 0.08 or greater.
- Number of unrestrained fatalities all seating positions.
- Number of speeding citations issued during grant funded enforcement activities.

- Number of impaired driving arrests issued during grant funded enforcement activities.
- Number of seat belt citations issued during grant funded enforcement activities.

## **Strategies**

- Provide sustained enforcement of statutes addressing impaired driving, occupant protection, and driving in excess of posted speed limits.
- Support NHTSA campaigns: "Drive Sober or Get Pulled Over" and "Click it or Ticket" with specific overtime enforcement and paid media outreach based on data-driven demographic and geographic locations. The enforcement contracts will include impaired driving, occupant protection, and speed overtime hours.
- The LHSC will contract with the expectation that each participating law enforcement agency
  will conduct checkpoints and/or saturation patrols on at least four nights during the
  National impaired driving campaign and will conduct checkpoints and/or saturation patrols
  on a quarterly basis throughout the remainder of the year.
- Encourage nighttime occupant protection enforcement for both contracted (15 percent minimum required by LHSC) and non-contracted law enforcement agencies.
- Recruit law enforcement agencies, in addition to the agencies participating in LHSC overtime, to support the "Drive Sober or Get Pulled Over" and "Click it or Ticket" campaigns.
- Contract with the Louisiana State Police and other law enforcement agencies to conduct speed enforcement.
- Conduct enforcement operations to prevent underage drinking.
- Contract with Louisiana State Police to conduct traffic safety law enforcement training for local, parish and state law enforcement offices.
- Conduct two SFST Instructor, four SFST Training Field Courses, and two DRE courses, two radar-LIDAR instructor course, one SFST Certification Practicum, one Advanced Roadside Impairment Detection Course (ARIDE), four ARIDE field courses, and one DRE Subject Matter Expert recertification in 2021.
- Assess the paid media outreach via attitudinal surveys using the NHTSA/GHSA questions as a guide for speeding enforcement program.

# **Programs and Projects**

Note: Multiple funding sources are provided for some projects listed below. The LHSC will utilize the appropriate funding source as applicable to the program area.

Project Number: 2021-30-09

**Project Title:** Traffic Safety Consultant

**Project Description:** This individual, who will be hired under contract, is responsible for providing expert opinions of traffic safety issues, as well as maintaining a database of traffic enforcement activities used in completing the NHTSA required tracking system. (CTW,

Chapter 1: Sections 2.1, 2.2, 6.1, 7.1)

Project Budget/Source: \$49,900.00/Section 402

**Project Number:** 2021-30-10 through 2021-30-63

**Project Title:** Overtime Traffic Safety Enforcement – Local Law Enforcement



**Project Description:** LHSC will provide sub grants to local police departments and sheriff's offices for high-visibility and sustained overtime enforcement of traffic safety laws. Each agency will provide enforcement in support of occupant protection and child passenger safety, which will be coordinated with the annual CIOT campaign in addition to other identified state enforcement waves. All law enforcement agencies participating in this targeted overtime enforcement program utilize data to identify areas of critical need. The local agencies conduct patrols based on their evidence-based enforcement plan, deploy resources based on crash analysis, and make adjustments throughout the year as needed. Refer to Table 2.5 (the program area budget table) to identify the budget for this enforcement program. (CTW, Chapter 1: Sections 2.1, 2.2, 6.1, 7.1 and Chapter 2: Sections 2.1, 2.2, 5.1)

For the list of yearlong law enforcement agencies see pages 50 and 51.

**Project Budget/Source:** \$1,560,374.30/Section 402; \$304,497.00/Section 405b; \$1,905,513.00/ Section 405d; \$65,000.00/Section 405h; \$366,500.00/Section 154; \$763,447.00/Section 164AL

Project Number: 2021-30-80

Project Title: Louisiana State Police (LSP) Crash Reduction Grant



**Project Description:** The project will support LSP overtime enforcement work in DWI, speed, and occupant protection and Public Information Officer (PIO) overtime activities. High fatal and injury crash locations, days, and times will be a priority for enforcement activities; and adjustments will be made throughout the year based on resources and crash analysis.

The LSP will plan and conduct two SFST Instructor Development Course, one Radar Instructor Development Course, two DRE Courses, four SFST Training Field Courses, two DRE training courses, and four ARIDE Field Courses. Officers working the PIO overtime activities will conduct Public Information Presentations. These presentations will be used to inform the public of traffic safety issues. Pre- and post-enforcement efforts and statistics will be publicized through print, TV, and/or radio media throughout the duration of the grant. The two LSP

Rollovers will be used at college and high school sporting events, industrial plants, safety fairs, etc., at least twice per month per Rollover.

The LHSC will reimburse the LSP for radio communication overtime activities and clerical overtime activities. (CTW, Chapter 1: Sections 2.1, 2.2, 6.1, 7.1 and Chapter 2: Sections 2.1, 2.2, 5.1)

Project Budget/Source: \$595,415.00/Section 405d; \$27,579.00/Section 402;

\$269,577.00/Section 405b

**Project Number:** 2021-30-89 and 2021-30-91

**Project Title:** Police Traffic Safety Contract Program Coordinators – Troops D, E and I, and

Troops B, C and L

**Project Description:** The Police Traffic Safety Contract Program Coordinators will oversee and manage PTS grants in the Troop D, Troop E, Troop I, and Troop B, Troop C and L areas. Duties will include the following, oversight of LELs in those assigned areas, and ensure they perform all LHSC assigned duties; manage law enforcement agency contracts and encourage them to fulfill requirements of their contracts; process monthly claims; work with other agencies in their enforcement efforts; attend and participate in required traffic safety programs, conferences, and meetings; and provide technical assistance to law enforcement

agencies to so they can effectively participate in all NHTSA/LHSC sponsored traffic safety enforcement mobilization periods and provide required data and documentation. (CTW,

Chapter 1: Sections 2.1, 2.2, 6.1, 7.1)

Project Budget/Source: \$49,900.00 per Contractor/Section 402

**Project Number:** 2021-30-87/88 and 2021-30-92 through 2021-30-97 and 99

Project Title: Law Enforcement Liaison (LEL)

Project Title. Law Enforcement Liaison (LEL)

**Project Description:** LELs will assist all law enforcement agencies in the Troop A, B, C, D, E, F, G, I, and L areas with top priority given to LHSC law enforcement agency sub grantees. These nine LELs will attend national, State, and regional LEL and traffic safety program meetings, as well as monthly SHSP coalition meetings in the relevant geographical area, as directed by LHSC; gather and compile traffic safety statistics from law enforcement agencies and assist with analysis of this data; conduct at least two site visits to assigned law enforcement agencies each month to educate the agency on the impaired driving and occupant protection mobilizations and campaigns and other NHTSA/LHSC traffic safety programs; perform contract monitoring as assigned by LHSC management; and promote No Refusal weekends. (Highway Safety Program Guidelines No. 20)

Project Budget/Source: \$49,000.00 per Contractor/Section 402



**Project Number:** 2021-35-TBD (Projects will be numbered sequentially)

Project Title: Special Waves Enforcement – CIOT and Drive Sober Get Pulled Over



**Project Description:** LHSC will provide sub grants to local police departments and sheriff's offices for high-visibility and sustained enforcement overtime enforcement of traffic safety laws. The agencies will provide enforcement in support of impaired driving and occupant protection to be coordinated with the NHTSA/LHSC annual DSGPO and CIOT campaigns. Participating agencies conduct sobriety checkpoints and saturation patrols in support of the two National mobilizations. Prior to CIOT, a solicitation will be sent to all law enforcement agencies to announce the availability of small contracts up to \$2,500 each with the LHSC to participate in CIOT and DSGPO. Interested agencies respond with their overtime rate, and number of hours they can work for each wave. The PTS Coordinator along with the Executive Director decides if the amount requested is appropriate and allowable within the LHSC budget for the overall project. (CTW, Chapter 1: Sections 2.1, 2.2, 5.1, 7.1 and Chapter 2: Sections 2.1, 2.2, 5.1)

Project Budget/Source: \$50,000.00/Section 402; \$50,000.00/Section 154AL

# 2.6 Railroad/Highway Crossings

### Problem Identification and Analysis

Between 2014 and 2019, there were a total of 18 railroad/highway crossing fatalities and 133 injuries reported involving a train in Louisiana. Although on average, the number of railroad traffic fatalities equate less than one percent of all traffic fatalities in any given year, they still must be addressed if Louisiana is to reach Destination Zero Deaths. According to CARTS the parishes with the most train-vehicle crashes in 2018 were East Baton Rouge (15), Jefferson (7), Ouachita (5) and DeSoto (4). Even with the combined number of incidents, injuries, and fatalities related to highway rail crossings have declined since 1981, due in large part to the effective education and awareness programs led by Louisiana Operation Lifesaver (LOL). The LOL team tracks railroad/highway crossing deaths and injuries each year, and targets education efforts by Parish based upon the problem identification analysis.

# Railroad Assessment of Overall Traffic Safety Impact

As mentioned previously in Section 1.2, Louisiana utilizes data driven decision-making to select, assess, and monitor projects that in combination with the totality of our safety planning will lead toward safer roadways. The Railroad/Highway Crossings program is an evidence-based effort that begins with an analysis of relevant data to form problem identification; deployment of proven countermeasures targeted at the problems identified during the analysis; and continuous follow-up and necessary adjustments to programs and projects. The LHSC uses input collected throughout the year from planning partners identified in Section 1.0 and the Countermeasures That Work (CTW): A Highway Safety Countermeasure Guide for State Highway Safety Offices in the selection of effective, evidence-based countermeasure strategies for the FFY 2021 Railroad/Highway Crossings program area. LHSC also works

closely with Louisiana Operation Lifesaver to implement new evidence-based strategies. Whenever possible the most effective proven strategies, such as those with two stars or greater, are selected and implemented. By using these evidence-based selection strategies for Railroad/Highway Crossing countermeasures, the likelihood of our strategies reaching our goals increases. Enforcement efforts are based on available data and focused on problem locations. In addition, after enforcement waves are completed, crash-reduction data is analyzed to understand enforcement's effectiveness and enhance future campaigns. All proposed strategies are evidence-based, and have been shown to be effective measures for impacting and reducing the number of railroad/highway crossing crashes.

### Performance Target

• Reduce rail-highway fatalities by 28 percent from 4 (2014 to 2019 average) to 2 in 2021.

#### Performance Measures

Number of railroad/highway-crossing fatalities.

# **Strategies**

- Support Louisiana Operation Lifesaver.
- Establish a legislative framework for the LHSC program throughout 2021.
- Conduct highway-rail at-grade crossing public education programs.
- Conduct highway-rail at-grade crossing officer training programs.
- Support Officer on a train educational program.
- Encourage strict enforcement of rail crossing violations.

# Programs and Projects

Project Number: 2021-60-10

Project Title: Louisiana Operation Lifesaver

**Project Description:** The Louisiana Operation Lifesaver (LOL) seeks to saves lives, reduce crashes and injuries at rail grade crossing and railroad's rights-of-way. This will be done through safety education presentations to individuals of all ages. The program will plan, organize, and conduct meetings, workshops, and presentations to support rail-grade safety; maintain, and utilize the LOL "presenters" database; coordinate the maintenance of the LOL website; train volunteers; and promote Operation Lifesaver programs in parishes with high railroad-grade collision rates. (<a href="http://www.oli.org">http://www.oli.org</a>, CTW, Section 1: 6.5)

Project Budget/Source: \$36,000.00/Section 402

# 2.7 Community Traffic Safety Program

# **Problem Identification and Analysis**

Louisiana has a robust Strategic Highway Safety Plan (SHSP) infrastructure comprised of leadership committees, state-level emphasis areas teams, and regional coalitions, which provide local support to the plan's implementation. In working with local partners, LHSC will have greater impact at local levels in developing the most effective approaches to improving traffic safety issues. Two of the emphasis areas noted in the SHSP which are also priorities for the HSP are occupant protection and impaired driving, both previously noted. Another priority of the SHSP is vulnerable users, which for purposes of the HSP are generally considered bicycles and pedestrians.

In 2019, pedestrian fatalities accounted for 17 percent of all fatalities on Louisiana roadways. Of those fatalities 44 percent of occurred during the evening hours between 6 p.m. and 12 a.m., while 17 percent occurred during the early morning hours of 12 a.m. to 6 a.m. Twenty-five percent occurred during the afternoon hours between 12 p.m. to 6 p.m., and the remaining fourteen percent occurred during the morning hours of 6 a.m. to 12 p.m.

Between 2014 and 2018 an average of 22 bicycle fatalities occurred every year. During this same time, an average of 37 percent of all bicycle fatalities was alcohol-related. Also between 2014 and 2018 the average number of injuries involving a bicycle was 702.

# Community Traffic Safety Assessment of Overall Traffic Safety Impact

As mentioned previously in Section 1.2, Louisiana utilizes data driven decision-making to select, assess, and monitor projects that in combination with the totality of our safety planning will lead toward safer roadways. The programs and projects identified by the SHSP Regional Traffic Safety Coalitions are chosen through a data-driven, collaborative approach. Each coalition consists of local representation from the 4Es of safety planning, the FHWA Division Office, Department of Transportation and Development (DOTD) safety staff, and LHSC. Together, crash data and proven countermeasures are reviewed to determine the most effective programs to be implemented in each region for the chosen emphasis areas. The LHSC uses input collected throughout the year from planning partners identified in Section 1.0 and the Countermeasures That Work (CTW): A Highway Safety Countermeasure Guide for State Highway Safety Offices Ninth Edition, 2017 in the selection of effective, evidence-based countermeasure strategies for the FFY 2021 Community Traffic Safety program area. Whenever possible the most effective proven strategies, such as those with two stars or greater, are selected and implemented. By using these evidence-based selection strategies for Community Traffic Safety countermeasures, the likelihood of our strategies reaching our goals increases. Any behavioral programs or projects not proven effective according to the NHTSA Countermeasures That Work or DOTD must include a pre/post evaluation plan to be eligible for funding. All proposed strategies are evidence-based and have been shown to be effective measures for impacting and reducing the number of crashes statewide.

This section also contains DOTD pedestrian safety activities which are critical to achieving the LHSC pedestrian and bicycle safety performance targets.

### Performance Targets

- Reduce alcohol-impaired (BAC of 0.08 or above for drivers and motorcyclists) driving fatalities by 1 percent from 230 (2014-2018 average) to 225 in 2021. (C-5)
- Reduce unrestrained passenger fatalities by 3 percent from 248 (2014-2018 average) to 233 in 2021. (C-4)
- Increase observed seatbelt use of front seat outboard occupants in passenger vehicles 1 percentage point annually from 87.5 percent in 2019 to 89.2 percent in 2021. (B-1)
- Reduce pedestrian fatalities by 1 percent from 123 (2014-2018 average) to 121 in 2021. (C-10)
- Reduce bicyclist fatalities by 3 percent from 24 (2014-2018 average) to 23 in 2021. (C-11)

#### Performance Measures

- Number of fatalities involving a driver or motorcycle operator with BAC at 0.08 or greater.
- Number of unrestrained passenger vehicle occupant fatalities, all seating positions.
- Observed seat belt use of front seat outboard occupants.
- Number of pedestrian fatalities.
- Number of bicycle fatalities.

#### Strategies

- 1. Assess and fund eligible SHSP Regional Coalition projects which support implementation of their action plans as appropriate.
- 2. Assess and fund other eligible coalition-based projects which support the FFY 2021 HSP performance targets and strategies.

# **Programs and Projects**

Note: Multiple funding sources are provided for some projects listed below. The LHSC will utilize the appropriate funding source as applicable to the program area.

Project Number: 2021-10-44

Project Title: LA Voz de la Comunidad

**Project Description:** The LA Voz de la Comunidad will conduct culturally competent community outreach to raise awareness and educate Latinos of the dangers of impaired driving. They will utilize effective local communication strategies incorporating multiple sectors of the Latino community to reduce the number of alcohol-impaired fatalities and injuries in Latino communities. They will also conduct surveys of Latinos regarding impaired driving norms within Latino communities and utilize resulting data to enhance media outreach. (CTW: Chapter 5: Section 5.2)

**Project Budget/Source**: \$25,000/Section 164AL

Project Number: 2021-70-11

**Project Title:** UMOJA – Traffic Safety Diversity Outreach Program

**Project Description:** This program will provide outreach to community leaders, HBCU campuses in East Baton Rouge, Caddo, and Lincoln Parishes to reduce the number of serious injury and fatal crashes caused by impaired driving. Educational materials promoting traffic safety will be distributed at all traffic safety outreach activities traffic safety programs will be established on HBCU campuses in Lincoln Parish and East Baton Rouge Parishes. Efforts will be sustained year-long and will be coordinated with LHSC and NHTSA during national campaigns. (CTW, Chapter 1: Section 6.5)

Project Budget/Source: \$49,900.00/Section 154AL

Project Number: SRM Number

Project Title: Bayou Classic Outreach

**Project Description:** This project will provide outreach at the largest African American sporting event within the state of Louisiana. There will be a press event prior to the Bayou Classic focusing on reducing impaired driving and the related serious injury and fatal crashes. Educational material promoting traffic safety will be distributed on game day specific to impaired driving. There will be PA announcements, traffic safety messaging will be displayed during the sporting event and the traffic safety message will be displayed on the ribbon and message boards during the sporting event. (CTW: Chapter 1: Section 6.5)

Project Budget/Source: \$20,000/Section 154AL

Project Number: 2021-10-49

Project Title: LeSanctuary Traffic Safety Diversity Outreach Program

**Project Description:** This program will provide outreach to clergy, and middle and high schools to reduce the number of serious injury and fatal crashes specific to impaired driving. Educational material promoting traffic safety will be distributed in and around diversity outreach activities that will focus on educating minorities on the importance of not drinking

and driving. Traffic safety programs will be established in, Orleans, Jefferson and St. John Parishes. Efforts will be sustained year-long and will be coordinated with the LHSC and NHTSA during national campaigns. This project will also educate the citizens on the current bicycle laws and best practices as it relates to bicycle safety. (CTW, Chapter 1: Section 6.5, Chapter 9: Section 1.4 and 2.2)

Project Budget/Source: \$44,900.00/Section 164AL; \$4,500.00/Section 402

Project Number: 2021-65-12

**Project Title:** Metro Bicycle Coalition (DBA Bike Easy)

**Project Description:** The Bike Easy outreach initiative is a public education and awareness program that focuses on young road users, including young motorists, pedestrians, and bike riders, teaching each participant applicable traffic laws to ensure they are aware of their responsibilities regarding non-motorized road users. The purpose of the Orleans Parish project is to decrease young road users' involvement in motor vehicle crashes. (CTW, Chapter 8: Sections 4.5, Chapter 9: Section 1.4 and 2.2)

Project Budget/Source: \$45,000.00/Section 402

Project Number: 2021-65-13

Project Title: YMCA Bike Safety Initiative

**Project Description:** The YMCA Bike Safety initiative will educate third through fifth graders in Jefferson Parish on the best practices as it relates to bicycle safety. The program will train the students via monthly enrichment activities during the school year. Students will engage in interactive presentations by participating in both classroom and on the bike training. (CTW, Chapter 9: Section 1.3 and 1.4)

Project Budget/Source: \$9,000.00/Section 402

**Project Number: 2021-65-15** 

Project Title: Title 32: New Perspectives

**Project Description:** The Title 32: New Perspectives initiative will educate law enforcement officers on what the law says versus how the law is often interpreted. Emphasis on safe operations, principles of traffic law for bicyclist and pedestrians. The program will be taught to law enforcement officers in a classroom setting that will allow the officers to engage in interactive presentations. (CTW, Chapter 8: Sections 4.4, and Chapter 9: Section 3.3

Project Budget/Source: \$13,400.00/Section 405h

### 2.8 Non-motorized Safety

# Problem Identification and Analysis

For FY 2021 LHSC is utilizing Section 402 funding to address pedestrian and bicyclist safety. The Community Traffic Safety Program Problem Identification previously noted some data in this area from CARTS. According to FARS, in 2018, Louisiana saw 165 pedestrian fatalities and 30 cyclist fatalities. Louisiana is also addressing pedestrian safety in a number of ways that do not include NHTSA funding. The Louisiana DOTD manages two comprehensive pedestrian safety programs. The first is a \$1.5 million project with the Metropolitan Planning Organizations in New Orleans, Baton Rouge, and Lafayette. This project includes awareness and education activities and public service announcements. The other major project is the FHWA Safe Routes to Public Places for approximately \$2.5 million involving education, awareness, and sidewalk construction. Safe Routes to Public Places also impacts younger bicyclists' safety. The DOTD's Complete Streets Policy is also a big part of the agency's emerging focus on pedestrian safety and incorporates pedestrian and bicycle facility improvements where warranted on a wide range of state projects that would not have been done even a few years ago.

### Pedestrian and Bicyclist Assessment of Overall Traffic Safety Impact

As mentioned previously in Section 1.2, Louisiana utilizes data driven decision-making to select, assess, and monitor projects that in combination with the totality of our safety planning will lead toward safer roadways. To provide the maximum impact and likelihood for increasing pedestrian and bicyclist safety, the LHSC provides leadership, training, data, and technical assistance to other state agencies, law enforcement agencies, and to local pedestrian and bicyclist safety projects. The LHSC conducts problem identification to identify the areas and populations that have the highest rate of pedestrian and bicyclist crashes. Louisiana's pedestrian and bicyclist safety program is comprehensive in its geographic coverage, reach to high-risk populations, engagement with a strong network of safety partners and advocates who implement evidence-based countermeasures, and the funding support to ensure success. The LHSC uses input collected throughout the year from planning partners identified in Section 1.0 and the Countermeasures That Work (CTW): A Highway Safety Countermeasure Guide for State Highway Safety Offices, 2017 in the selection of effective, evidence-based countermeasure strategies for the FFY 2021 pedestrian and bicyclist safety program area. Whenever possible the most effective proven strategies, such as those with two stars or greater, are selected and implemented. By using these evidence-based selection strategies for pedestrian and bicyclist safety countermeasures, the likelihood of our strategies reaching our goals increase in reducing pedestrian and bicyclist fatalities and injuries.

#### Performance Targets

- Reduce pedestrian fatalities by 1 percent from 123 (2014-2018 average) to 121 in 2021. (C-10)
- Reduce bicyclist fatalities by 3 percent from 24 (2014-2018 average) to 23 in 2021. (C-11)

#### Performance Measures

- Number of pedestrian fatalities.
- Number of bicyclist fatalities.

### Performance Strategies

- 1. Support educational and outreach activities that promote safer bicycle and pedestrian communities.
- 2. Assess and fund eligible SHSP Regional Coalition projects which support implementation of their action plans to improve bicycle and pedestrian safety as appropriate.
- 3. Assess and fund other eligible coalition-based projects which support the FFY 2021 HSP performance targets and strategies to improve bicycle and pedestrian safety.
- 4. Fund a paid media campaign focused on non-motorized safety.

# Programs and Projects

Project Number: 2021-65-10
Project Title: Stroll into Safety

**Project Description:** The Stroll into Safety program educates children, caregivers and community members about the importance of pedestrian and bicyclist skills, the rules of the road and personal safety. This program is designed to bring attention to bike and pedestrian issues that surround the Greater Baton Rouge Area, in an effort to reduce non-motorized/motor vehicle crashes and create safer, more bike/pedestrian-friendly communities. (CTW, Chapter 8: Section 1.2 and 4.1, Chapter 9: Section 1.3 and 2.2)

Project Budget/Source: \$45,180.00/Section 402

Project Number: 2021-65-16
Project Title: Front Yard Bikes

**Project Description:** This project will educate the citizens of East Baton Rouge Parish on the current bicycle laws and best practices as it relates to bicycle safety. The program will reach the intended audience via monthly enrichment activities. Participants will engage in interactive presentations by participating in weekly community bicycle rides to gain an understanding of best practices. (CTW, Chapter 8: Section 1.2 and 4.1, Chapter 9: Section 1.3 and 2.2)

Project Budget/Source: \$9,000.00/Section 402

Project Number: 2021-65-12

**Project Title:** Metro Bicycle Coalition (DBA Bike Easy)

**Project Description:** The Bike Easy outreach initiative is a public education and awareness program that focuses on young road users, including young motorists, pedestrians, and bike riders, teaching each participant applicable traffic laws to ensure they are aware of their responsibilities regarding non-motorized road users. The purpose of the Orleans Parish project is to decrease young road users' involvement in motor vehicle crashes. (CTW, Chapter 8: Sections 4.5, Chapter 9: Section 1.4 and 2.2)

Project Budget/Source: \$45,000.00/Section 402

Project Number: 2021-65-13

Project Title: YMCA Bike Safety Initiative

**Project Description:** The YMCA Bike Safety initiative will educate third through fifth graders in Jefferson Parish on the best practices as it relates to bicycle safety. The program will train the students via monthly enrichment activities during the school year. Students will engage in interactive presentations by participating in both classroom and on the bike training. (CTW, Chapter 9: Section 1.3 and 1.4)

Project Budget/Source: \$9,000.00/Section 402

Project Number: 2021-65-15

Project Title: Title 32: New Perspectives

**Project Description:** The Title 32: New Perspectives initiative will educate law enforcement officers on what the law says versus how the law is often interpreted. Emphasis on safe operations, principles of traffic law for bicyclist and pedestrians. The program will be taught to law enforcement officers in a classroom setting that will allow the officers to engage in interactive presentations. (CTW, Chapter 8: Sections 4.4, and Chapter 9: Section 3.3

Project Budget/Source: \$13,400.00/Section 405h

#### 2.9 Teen Traffic Safety Program

### Problem Identification and Analysis

According to CARTS, of fatal crashes in 2018, less than 9 percent of the drivers involved were young drivers (age 20 or younger). This is significant, because drivers age 15 to 20 make up 7 percent of all licensed drivers in the State so they are closer to having a normal representation in crashes again in 2018 after being highly overrepresented in crashes in previous years. Of the 84 fatal crashes involving drivers age 15 to 20 that were tested, 20 percent (17) were alcohol involved. Novice drivers under 20 years of age have the highest crash risk of any age group on the road. Teen crash risk is impacted by developmental and behavioral issues coupled with inexperience. While many teens crash because of risk-taking,

most crashes occur because the teen behind the wheel does not have the skills or experience needed to recognize a hazard and take corrective action.

Under the State's graduated driver's license program (GDL), teens 17 years of age or younger must satisfy the Office of Motor Vehicles (OMV) requirements to obtain a driver's license. Eligibility for a learner's permit requires the teen be at least 15 years old, present a driver's education completion certificate (proving completion of 8 hours of behind the wheel and 30 hours of classroom instruction), present a school certificate of required attendance or a home study approval notification letter, and pass a vision exam and a written exam. Learner's permit holders must hold the permit for a minimum of 180 days, complete at least 50 hours of supervised driving of which 15 hours must be at night. In addition, learner's permit holders can drive only when accompanied by a licensed adult at least 21 years of age, or an 18-year-old or older sibling who is also licensed.

To progress from the learner's to provisional (unsupervised) stage of Louisiana's GDL, the teen must be at least 16 years of age; have held the learner's permit for at least 180 days; submit a signed statement confirming completion of 50 hours supervised driving, including 15 hours completed at night, with a licensed parent, legal guardian or adult 21 or older; and pass an on-road test. After passing the on-road test, the teen must present a school certificate of required attendance or a home study approval notification letter and pass a vision exam. Provisional license holders can drive unsupervised between 5 a.m. and 11 p.m. or at any hour if accompanied by a licensed adult. Between 6 p.m. and 5 a.m., the provisional license holder may carry no more than one passenger under 21 unless they are immediate family members, except when accompanied by a licensed adult.

To progress to a full, unrestricted license the teen must be 17 years old and present the intermediate driver's license and a school certificate of required attendance or a home study approval notification letter at the OMV.

# Teen Traffic Safety Program Assessment of Overall Impact

As mentioned previously in Section 1.2, Louisiana utilizes data driven decision-making to select, assess, and monitor projects that in combination with the totality of our safety planning will lead toward safer roadways. The youth-based programs statewide efforts that include peer-to-peer education and prevention strategies funded for FFY 2021 are targeted towards novice drivers, under 20, who are the most likely to take risks on the road, including drinking and driving. The LHSC uses the Countermeasures That Work (CTW): A Highway Safety Countermeasure Guide for State Highway Safety Offices in the selection of effective, evidence-based countermeasure strategies for the FFY 2021 young driver program area. Whenever possible the most effective proven strategies, such as those with two stars or greater, are selected and implemented. By using these evidence-based selection strategies for young driver countermeasures, the likelihood of our strategies reaching our goals increases. With a highly effective GDL law in place in Louisiana, these evidence-based education programs were chosen to compliment and support the law which will lead to fewer young driver crashes.

# **Performance Targets**

- Reduce fatal crashes involving drivers age 20 or younger by 2 percent from 87 (2014-2018 average) to 84 in 2021. (C-9)
- Reduce distracted and inattentive driving fatalities by 1 percent from 148 (2014 to 2018 average) to 145 in 2021.
- Reduce unrestrained passenger fatalities by 3 percent from 248 (2014-2018 average) to 233 in 2021. (C-4)
- Increase observed seatbelt use of front seat outboard occupants in passenger vehicles 1 percentage point annually from 87.5 percent in 2019 to 88.5 percent in 2021. (B-1)
- Reduce alcohol-impaired (BAC of 0.08 or above for drivers and motorcyclists) driving fatalities by 1 percent from 230 (2014-2018 average) to 225 in 2021. (C-5)

#### Performance Measures

- Number of drivers age 20 or younger involved in fatal crashes.
- Number of fatalities involving a distracted driver.
- Number of unrestrained passenger vehicle occupant fatalities, all seating positions.
- Observed seat belt use of front seat outboard occupants.
- Number of fatalities involving a driver or motorcycle operator with BAC at 0.08 or greater.

#### **Strategies**

- Assess and fund eligible youth-based projects which support the FFY 2021 HSP performance targets and strategies.
- Assess and fund eligible youth-based projects that provide education, outreach, and enforcement to counter underage drinking.

#### **Programs and Projects**

Note: Multiple funding sources are provided for some projects listed on the following pages. The LHSC will utilize the appropriate funding source as applicable to the program area.

Project Number: 2021-10-30

Project Title: Alcohol Beverage Control Juvenile Underage Drinking Enforcement (J.U.D.E.)

Task Force

**Project Description:** The J.U.D.E. Task Force attacks underage drinking and impaired driving in East Baton Rouge Parish. The Task Force will work to reduce the number of individuals who use, possess, or manufacture fake or fraudulent identifications for the purpose of entering a bar/lounge, or to purchase, possess, and consume alcoholic beverages. This project will also work to reduce serving of alcohol to juveniles, reduce the underage purchase of alcohol, and improve compliance checks. (CTW, Chapter 1: Section 6.1, 6.3)

Project Budget/Source: \$83,556.00/Section 154AL

Project Number: 2021-10-31

**Project Title:** Louisiana Cops in Shops Program

**Project Description:** The Louisiana Office of Alcohol Tobacco Control (ATC) Cops in Shops project utilizes ATC enforcement agents to conduct extensive underage alcohol enforcement efforts. The Cops in Shops project works to reduce the number of individuals who use, possess, or manufacture fake or fraudulent identifications for the purpose of entering a bar/lounge, or to purchase, possess, and consume alcoholic beverages statewide. (CTW, Chapter 1: Section 6.1, 6.3)

Project Budget/Source: \$165,402.00/Section 154AL

Project Number: 2021-55-10

**Project Title:** Sudden Impact Comprehensive Statewide Project

**Project Description:** This is a statewide comprehensive injury prevention program for adolescents to decrease the number of alcohol-impaired traffic fatalities and participating in high-risk behavior that accompanies driving intoxicated and includes information on distracted driving and occupant protection. The program increases knowledge, creates positive attitudes, and influences healthy decisions related to driving under the influence of alcohol through a multidisciplinary, multi-tiered approach. The program is a partnership with the Louisiana State Police, the Trauma Team, and Trauma Victims. Program effectiveness is measured through pre- and post-tests. (CTW, Chapter 1: Section 6.5)

**Project Budget/Source:** \$122,500.00/Section 154AL; \$52,500.00/Section 402

Project Number: 2021-55-11

Project Title: Ready Set DRIVE!

**Project Description:** The project will fund the "Ready, Set, DRIVE!" Teen Driver Safety Program in the East Baton Rouge, East Feliciana, Iberville, Point Coupee, and West Baton Rouge parishes. "Ready, Set, DRIVE!" is an educational program focused on traffic laws, driver education, and other strategies. The program teaches participants how to recognize, assess and change their risky driving behaviors, such as driving while impaired, in an effort to decrease the number of teen driver related motor vehicle crashes on our roads.

The program measures effectiveness through pre- and post-tests. (CTW, Chapter 1: Sections 6.5 and Chapter 2: Sections 7.1)

**Project Budget/Source:** \$13,500.00/Section 402

Project Number: 2021-55-12

Project Title: ThinkFirst for Teens Program

**Project Description:** This project will provide for coordination and implementation of a minimum of 72 one to two hours ThinkFirst programs on underage drinking and impaired driving for youth and young adults to reduce the number of alcohol-related fatalities. These programs will be conducted through schools, colleges/universities, corporate/community traffic safety programs, churches, DWI classes, Juvenile Court, etc., in Northwest Louisiana. A social media component will reinforce the message of the program. Program participants will have an opporunity to engage with indivuals who have significant injuries from being involved in car crashes. This allows the participants first hand knowledge of the dangers and effects of their potiental decisions. Program effectiveness is measured through pre- and post-tests. (CTW, Chapter 1: Section 6.5)

**Project Budget/Source:** \$ 60,000.00 Section 154AL; \$54,000.00/Section 402

Project Number: 2021-55-24

Project Title: DAPP (Drugs and Alcohol Prevention Program) Safe Driving Coalition

**Project Description:** This program will provide impaired driving education to the youth of Concordia Parish that are enrolled in "Life Skills Courses", which is a community based afterschool care program. In addition to providing educational courses, social media messaging will be utilized to create positive attitudes and behavior related to impaired driving. Program effectiveness will be measured by pre/post-tests. (CTW, Chapter 1: Section 5.2, 6.5, 7.3)

Project Budget/Source: \$3,000.00/Section 154AL

Project Number: 2021-65-12

**Project Title:** Metro Bicycle Coalition (DBA Bike Easy)

**Project Description:** The Bike Easy outreach initiative is a public education and awareness program that focuses on young road users, including young motorists, pedestrians, and bike riders, teaching each participant applicable traffic laws to ensure they are aware of their responsibilities regarding non-motorized road users. The purpose of the Orleans Parish project is to decrease young road users' involvement in motor vehicle crashes. (CTW, Chapter 8: Sections 4.5, Chapter 9: Section 1.4 and 2.2)

Project Budget/Source: \$45,000.00/Section 402

Project Number: 2021-55-15

**Project Title:** Social Norms and Marketing Project (SNAP)

**Project Description:** The Social Norms and Marketing Project will combine social norms and social marketing theory to reduce alcohol-impaired fatal traffic fatalities at five high schools and four colleges in alcohol-impaired Tier 1 parishes in southwest Louisiana. A unique social norms campaign focused on impaired driving will be implemented within each school. The project evaluation will consist of both process and outcome measures. (CTW, Chapter 1: Section 6.5 and <a href="http://www.alanberkowitz.com/articles/social\_norms.pdf">http://www.alanberkowitz.com/articles/social\_norms.pdf</a>)

Project Budget/Source: \$158,000.00/Section 164AL

**Project Number:** 2021-30-10 through 2021-30-63

Project Title: Overtime Traffic Safety Enforcement – Local Law Enforcement



**Project Description:** LHSC will provide sub grants to local police departments and sheriff's offices for high-visibility and sustained overtime enforcement of traffic safety laws. Each agency will provide enforcement in support of occupant protection and child passenger safety, which will be coordinated with the annual CIOT campaign in addition to other identified state enforcement waves. All law enforcement agencies participating in this targeted overtime enforcement program utilize data to identify areas of critical need. The local agencies conduct patrols based on their evidence-based enforcement plan, deploy resources based on crash analysis, and make adjustments throughout the year as needed. Refer to Table 2.5 (the program area budget table) to identify the budget for this enforcement program. (CTW, Chapter 1: Sections 2.1, 2.2, 6.1, 7.1 and Chapter 2: Sections 2.1, 2.2, 5.1)

For the list of yearlong law enforcement agencies see pages 50 and 51.

**Project Budget/Source:** \$1,560,374.30/Section 402; \$304,497.00/Section 405b; \$1,905,513.00/ Section 405d; \$65,000.00/Section 405h; \$366,500.00/Section 154; \$763,447.00/Section 164AL

Project Number: 2021-30-80

Project Title: Louisiana State Police (LSP) Crash Reduction Grant



**Project Description:** The project will support LSP overtime enforcement work in DWI, speed, and occupant protection and Public Information Officer (PIO) overtime activities. High fatal and injury crash locations, days, and times will be a priority for enforcement activities; and adjustments will be made throughout the year based on resources and crash analysis.

The LSP will plan and conduct two SFST Instructor Development Course, one Radar Instructor Development Course, two DRE Courses, four SFST Training Field Courses, two DRE training courses, and four ARIDE Field Courses. Officers working the PIO overtime activities will conduct Public Information Presentations. These presentations will be used to inform the public

of traffic safety issues. Pre- and post-enforcement efforts and statistics will be publicized through print, TV, and/or radio media throughout the duration of the grant. The two LSP Rollovers will be used at college and high school sporting events, industrial plants, safety fairs, etc., at least twice per month per Rollover.

The LHSC will reimburse the LSP for radio communication overtime activities and clerical overtime activities. (CTW, Chapter 1: Sections 2.1, 2.2, 6.1, 7.1 and Chapter 2: Sections 2.1, 2.2, 5.1)

**Project Budget/Source:** \$595,415.00/Section 405d; \$27,579.00/Section 402; \$269,577.00/Section 405b

### 2.10 Distracted Driving

### **Problem Identification and Analysis**

Louisiana's current distracted driving law consists of a hand held ban for drivers with a learner or intermediate license regardless of age, a primary cell phone ban for bus drivers, a primary cell phone ban for novice drivers during their first year of licensure, and a primary texting ban on all drivers.

# Distracted Driving Assessment of Overall Traffic Safety Impact

As mentioned previously in Section 1.2, Louisiana utilizes data driven decision-making and input collected throughout the year from planning partners identified in Section 1.0 to select, assess, and monitor projects that in combination with the totality of our safety planning will lead toward safer roadways. Taking into account Louisiana's available data and laws regarding distracted driving, a multi-pronged approach for developing the problem identification and analysis is being utilized. For example, looking at distractions that occurred in the vehicle versus those that occurred outside the vehicle. These data are looked at along with crash reports that also note the "Condition of Driver/Ped" as inattentive, distracted, fatigued, and apparently asleep. From analysis of these data such as that seen in Table 2.4 and Table 2.5 below, strategies and locations of needed enforcement and infrastructure to address distracted driving are considered.

Table 2.4 Number of Vehicles Involved in Fatal, Injury or Property Damage Crash Due to Most Common Distraction Types

Year	Cell Phone	Other Electronic device	Other Inside Vehicle	Other Outside Vehicle
2013	2,177	566	7,254	7,316

2014	2,239	656	7,226	6,889
2015	2,340	637	7,266	6,851
2016	2,413	767	7,581	6,720
2017	2,416	702	6,984	6,620
2018	2,174	660	6,856	6,969
2019	2,277	611	6,737	6,699
Total	16,036	4,599	49,904	48,064

Source: Center for Analytics & Research in Transportation Safety's Data Reporting Querying Tool, Section F Number of Vehicles Involved in Fatal, Injury, or Property Damage Crash Due to Most Common Distraction Types; <a href="Mailto:CARTS Data Reports">CARTS Data Reports</a>.

Table 2.5 Related Factors for Drivers Involved in Fatal Crashes

Year	Failure to Keep in Proper Lane	Distracted (phone, talking, eating, object, etc.)	Drowsy, Asleep, Fatigued, III or Blackout	Total Drivers
2012	61/ 6.5%	138/ 14.6%	33/ 3.5%	232/ 24.6%
2013	56/ 5.9%	139/ 14.6%	25/ 2.6%	220/ 23.1%
2014	59/ 6.3%	116/ 12.4%	19/ 2.0%	194/ 20.7%
2015	59/ 5.8%	251/ 24.9%	0/ 0.0%	310/ 30.8%
2016	77/ 7.2%	125/ 11.7%	32/ 3.0%	234/ 21.9%
2017	42/ 4.0%	139/ 13.1%	27/ 2.6%	208/ 19.7%
2018	56/5.3%	109/10.2%	21/2.0%	186/17.5%

Source: NHTSA FARS Encyclopedia; NHTSA FARS People/Drivers and NHTSA FARS FTP, 2018.

In addition, the Highway Safety Issues Attitudinal Telephone Survey was reviewed to provide a breakdown of the respondents' answers by region of the state, vehicle type, age, sex, and race. Specific enforcement and educational efforts to address these groups can be developed. For example, respondents age 25 and under are more prone to texting while driving (see Table 2.6). Further, by law it may not be legal for some of these drivers to drive and talk on

the phone if they are a new driver. A preponderance of this behavior in the young driver age group led to LHSC providing leadership to inform and award projects to counter distracted driving through the use of educational efforts to address the behavior.

The LHSC uses the Countermeasures That Work (CTW): A Highway Safety Countermeasure Guide for State Highway Safety Offices, Ninth Edition, 2017 in the selection of effective, evidence-based countermeasure strategies for the FFY 2021 distracted driving program area. Whenever possible the most effective proven strategies, such as those with two stars or greater, are selected and implemented. By using these evidence-based selection strategies for distracted driving countermeasures, the likelihood of our strategies reaching our goals increase in reducing distracted driving fatalities and injuries.

Table 2.6 Age Breakdown Responding to "How often do you text while driving?"

Age	Always	Nearly Always	Sometimes	Seldom	Never
Under 25	0.0%	2.2%	22.6%	23.7%	51.6%
25-34	1.4%	3.6%	9.3%	23.6%	62.1%
35-49	0.0%	2.0%	17.0%	23.5%	57.0%
50-64	0.0%	0.0%	6.3%	18.0%	75.2%
65 or over	0.0%	0.0%	2.5%	2.5%	94.4%

Source: Highway Safety Issues Attitudinal Survey Louisiana Drivers 2019.

### **Performance Targets**

• Reduce distracted and inattentive driving fatalities by 1 percent from 148 (2014 to 2018 average) to 145 in 2021.

#### Performance Measures

Number of fatalities involving a distracted driver.

### **Strategies**

- 1. Support training and educational resources, as well as contracting to organizations, to increase understanding of the dangers of distracted driving.
- 2. Assess and fund eligible SHSP Regional Coalition projects which support implementation of their action plans to improve distracted driving as appropriate.
- 3. Conduct an annual statewide attitudinal telephone survey and observational survey on distracted driving.

# **Programs and Projects**

Note: Multiple funding sources are provided for some projects listed below. The LHSC will utilize the appropriate funding source as applicable to the program area.

Project Number: 2021-55-10

**Project Title:** Sudden Impact Comprehensive Statewide Project

**Project Description:** This is a statewide comprehensive injury prevention program for adolescents to decrease the number of alcohol-impaired traffic fatalities and participating in high-risk behavior that accompanies driving intoxicated and includes information on distracted driving and occupant protection. The program increases knowledge, creates positive attitudes, and influences healthy decisions related to driving under the influence of alcohol through a multidisciplinary, multi-tiered approach. The program is a partnership with the Louisiana State Police, the Trauma Team, and Trauma Victims. Program effectiveness is measured through pre- and post-tests. (CTW, Chapter 1: Section 6.5)

**Project Budget/Source:** \$122,500.00/Section 154AL; \$52,500.00/Section 402

Project Number: 2021-55-11

Project Title: Ready, Set, DRIVE!

**Project Description:** Project Description: The project will fund the "Ready, Set, DRIVE!" Teen Driver Safety Program in the East Baton Rouge, East Feliciana, Iberville, Point Coupee, and West Baton Rouge parishes. "Ready, Set, DRIVE!" is an educational program focused on traffic laws, driver education, and other strategies. The program teaches participants how to recognize, assess and change their risky driving behaviors, such as driving while impaired, in an effort to decrease the number of teen driver related motor vehicle crashes on our roads. The program measures effectiveness through pre- and post-tests. (CTW, Chapter 1: Sections 6.5 and Chapter 2: Sections 7.1)

Project Budget/Source: \$13,500.00/Section 402

Project Number: 2021-55-14

Project Title: Tangipahoa Parish Government – TRACC Coalition – BRAKES

**Project Description**: The Tangipahoa Parish Government – TRACC Coalition will work to create a safer community by encouraging positive attitudes and behavior among teen drivers regarding traffic safety. The BRAKES (Be Responsible and Keep Everyone Safe) Program addresses occupant protection, distracted driving, speed, and impaired driving for young drivers. Program effectiveness and knowledge gain will be measured by pre- and post-tests. (CTW Chapter 1: Section 6.5)

Project Budget/Source: \$15,300.00/Section 402

Project Number: 2021-80-01

Project Title: Paid Media for Occupant Protection/Impaired Driving

**Project Description:** The paid media campaign directly supports the enforcement activities and informs the public about occupant protection laws. Paid media outreach (television, radio, print, billboards, and sporting events) is based on data-driven demographic and geographic locations and an analysis of Louisiana traffic crash data. The media outlets utilized may vary slightly by demographic area and campaign in order to reach the targeted audiences. The media contractor will research and develop a year-long media buy plan, implement approved media purchases, and provide all post reporting and affidavits of performance on media purchases. Message recognition will be measured through attitudinal surveys. (CTW, Chapter 1: Section 5.2)

**Project Budget/Source:** \$32,000.00/Section 405b; \$100,000.00/Section 402; \$36,713.00/Section 405d; \$150,000.00/Section154AL; \$79,588.00/Section 164AL; \$500,000.00/ Section 405h

## 2.11 Hazard Elimination/Highway Safety Improvement Program (HSIP)

The Louisiana DOTD manages the State's Hazard Elimination Program/Highway Safety Improvement Program (HSIP), not the LHSC. The following projects are planned for FFY 2021.

# Programs and Projects

Project Number: 2021-90-00

Project Title: Hazard Elimination

**Project Description**: LHSC will participate as a Safety team member in the recommendation and prioritization of Hazard Elimination projects. LA Department of Transportation and Development (DOTD) will provide LHSC with a 154/164 Hazard Elimination Plan outlining project numbers, project periods, names, contracting agencies, brief project descriptions and budget costs.

**Project Budget/Source**: \$7,643,477.15/Section 154HE; \$7,643,824.30/Section 164HE

## 2.12 Planning and Administration

#### Overview

Planning and Administration (P&A) costs are direct and indirect expenses that are attributable to the overall management of the LHSC State and Community Highway Safety Grant Program. Costs include salaries and related personnel benefits for the Governor's Representative and for other technical, administrative, and clerical staff in the LHSC, as shown in Tables 2.19,

2.20 and 2.21. P&A costs also include office expenses such as travel, equipment, supplies, rent, and utilities necessary to carry out the functions of the LHSC.

A program cost summary for all program areas can be found in Table 10 at the end of this section. All costs identified are allowable and match comes from State self-generated funds. In FY 2021, the LHSC is not proposing to fund any equipment purchases.

# Performance Target

 Provide management, supervision, and support services for the activities necessary to operate the State and Community Highway Safety Grant Program and other state- and Federal-funded highway safety programs.

#### Performance Measures

- Quality and timeliness of annual programs, plans, and evaluation reports.
- Develop, coordinate, and monitor traffic safety projects identified in this plan.

# Strategies

- Provide staff the opportunity to receive training and attend various traffic safety conferences to improve skills and knowledge.
- Follow guidance provided by the LHSC Fiscal Manager to limit planning and administration costs.

# **Programs and Projects**

Project Number: 2021-01-00

Project Title: Planning and Administration

**Project Description**: Program provides for the management of the LHSC programs, including employment of personnel to manage programs, associated travel, conference fees, operating expenses, and the expenses of Commission meetings and travel associated with Commission members. Also includes a project to initiate development of an electronic grants tracking system.

Project Budget/Source: \$ 476,924.00/ Section 402

Project Number: 2021-10-00

**Project Title:** Program Management (Alcohol)

**Project Description:** Provides for salaries, benefits, travel, operation, and supplies for administration of the LHSC impaired driving program.

Project Budget/Source: \$ 180,000.00/ Section 402

Project Number: 2021-20-00

**Project Title:** Program Management (Occupant Protection)

Project Description: Provides for salaries, benefits, travel, operation, and supplies for

administration of the LHSC occupant protection program.

Project Budget/Source: \$ 75,000.00/ Section 402

Project Number: 2021-30-00

**Project Title:** Program Management (Police Traffic Services)

Project Description: Provides for salaries, benefits, travel, operation, and supplies for

administration of the LHSC police traffic services program.

Project Budget/Source: \$ 182,500.00/ Section 402

Project Number: 2021-40-00

**Project Title:** Program Management (Traffic Records)

Project Description: Provides for salaries, benefits, travel, operation, and supplies for

administration of the LHSC traffic records program.

Project Budget/Source: \$ 75,000.00/Section 402

Project Number: 2021-40-03

Project Title: TRCC Statewide Data Management

Project Description: Provides for salaries, benefits, travel, operation, and supplies for

administration of the LHSC traffic records program.

Project Budget/Source: \$950,300.00/Section 405c

Project Number: 2021-50-00

**Project Title:** Program Management (Motorcycle)

Project Description: Provides for salaries, benefits, travel, operation, and supplies for

administration of the LHSC motorcycle program.

Project Budget/Source: \$50,000.00/ Section 402

Project Number: 2021-55-00

**Project Title:** Program Management (Teen Safety Program)

Project Description: Provides for salaries, benefits, travel, operation, and supplies for

administration of the LHSC teen safety program

Project Budget/Source: \$55,000.00/ Section 402

Project Number: 2021-60-00

**Project Title:** Program Management (Railroad/Highways)

Project Description: Provides for salaries, benefits, travel, operation, and supplies for

administration of the LHSC railroads/highway program.

Project Budget/Source: \$ 30,000.00/ Section 402

**Project Number:** 2021-65-00

**Project Title:** Program Management (Pedestrian Safety Program)

Project Description: Provides for salaries, benefits, travel, operation, and supplies for

administration of the LHSC community traffic safety programs.

Project Budget/Source: \$ 10,000.00/ Section 402

Project Number: 2021-70-00

**Project Title:** Program Management (Community Safety Program)

Project Description: Provides for salaries, benefits, travel, operation, and supplies for

administration of the LHSC community traffic safety programs.

Project Budget/Source: \$ 20,000.00/ Section 402

Project Number: 2021-01-00

Project Title: H & M Consulting

**Project Description:** This contractor provides statistical analysis on the seat belt survey results to traffic safety stakeholders from around the state of Louisiana. In addition, the contractor prepares several ad hoc reports for the LHSC executive director and staff regarding highway safety issues that arise during the year, particularly during the legislative session.

Project Budget/Source: \$49,800.00/Section 402

Table 2.7 Positions and Funding Source

Position	Current Staff		Federal	State	AL	ОР	PT	TR	MC	PS	RH	СР	TSP	DD
Executive Director	Lisa Freeman	Planning and Administration	50%	50%	_	_	_	_	-	_	_	-	_	_
Deputy Director	Dortha Cummins	Planning and Administration	35%	35%	10%	10%	_	10%	_	_	_	_	_	_
Accountant 4	Linda Tillman	Planning and Administration	50%	50%	_	_	_	_	_	_	_	_	_	_
Accountant 3	Linda Kennedy	Planning and Administration	50%	50%	_	_	_	_	_	_	_	_	_	_
Program Coordinator 3	Lyrica C. Johnson	Planning and Administration	50%	50%	_	_	_	_	_	_	_	_	_	_
Program Coordinator 2	A'Kimberly Short	Program Management	100%	_	5%	75%	_	_	5%	10%	5%	_	_	_
Program Coordinator 2	Terry Chustz	Program Management	100%	_	_	_	100%	_	_	_	_		_	_
Program Coordinator 2	Chuck Miller	Section 154AL/Section 405(c)	100%	_	45%	_	_	55%	_	_	_		_	_
Executive Staff Officer	Jessica Bedwell	Planning and Administration	35%	35%	-	10%	_	_	_	_	-	-	20%	_
Program Coordinator 2	Chela Mitchell	Section 405(d)	100%	_	100%	_	_	_	_		_		_	_
Program Coordinator 2	Vacant	Program Management	100%	_	5%	5%	-	-	-	-	-	20%	70%	-
Program Coordinator 2	Chanita Vazquez	Program Management	100%		30%	_	_	_	_	_	_	70%	_	_
Administrative Coordinator 4	Ladricka Hill Minor	Planning and Administration	50%	50%	_	_	_	_	_	_	_		_	_
Grants/Reviewer 2ª	Cindy Wheeler	Planning and Administration	50%	50%	_	_	_	_	_	_	_		_	_
Grants/Reviewer 1ª	Ruth Zanders	Planning and Administration	50%	50%	_	_	_	_	_	_	_		_	_
Administrative Coordinator (WAE)	Kathleen Rickett	Planning and Administration	50%	50%	_	_	_	_	_	_	_		_	_

Percentages are based on all LHSC projects – these positions support all LHSC projects. Projects will be monitored and adjustments made to percentages if necessary.

# 3.0 Performance Report

Louisiana's progress in meeting the 11 core performance measures and one behavioral measure is shown in Table 3.1. These performance measures, developed by NHTSA and the GHSA, are documented in the publication: DOT HS 811 025. Performance targets for FFY 2014 thru 2018 are shown under the actual number for each performance measure; FFY 2019 and 2020 targets are shown in the "Target" column.

Table 3.1 Progress in Meeting FFY 2020 Performance Targets

	Actual					Tarç	get
Core Performance Measure	2014	2015	2016	2017	2018	2019	2020
Traffic Fatalities	740	752	757	771	771		
2014 through 2018 targets	655	720	735	746	739	730.0	743.0
Serious Injuries <sup>a</sup>	1,346	1,396	1,398	1,327	1,262		
2014 through 2018 targets		1,375	1,372	1,361	1,347	1,332.0	1,319.0
Fatalities/VMT	1.532	1.560	1.545	1.566	1.542		
2014 through 2018 targets	1.41	1.51	1.52	1.538	1.523	1.506	1.518
Unrestrained Passenger	284	262	225	246	222		
Vehicle Occupant Fatalities All Seating Positions	263	247	250	256	247	244	231
2014 through 2018 targets						211	201
Alcohol-Impaired Driving	247	244	227	213	216		
Fatalities (BAC = $0.08 + )^{b} +$	220	236	233	238	237	236	225
2014 through 2018 targets							
Speeding-Related Fatalities	204	171	173	181	136		
2014 through 2018 targets	204	197	195	190	189	188	178
Motorcyclist Fatalities	83	91	94	97	79		
2014 through 2018 targets	76	84	86	86	85	85	87
Unhelmeted Motorcyclist	10	12	11	13	2		
Fatalities	12	12	11	11	10	10	11
2014 through 2018 targets							
Drivers Age 20 or Younger	81	80	99	88	87		
Involved in Fatal Crashes 2014 through 2018 targets	92	87	89	88	88	87	82
						<i>.</i>	
Pedestrian Fatalities	105	106	127	115	164		
2014 through 2018 targets	84	103	111	109	110	110	106
Bicyclist Fatalities	13	34	22	23	29		
2014 through 2018 targets		21	21	21	20	20	19

<sup>&</sup>lt;sup>a</sup> Serious injury data are from Center for Research and Analytics and Research in Transportation Safety at Louisiana State University (state data).

b Based on the BAC of all involved drivers and motorcycle operators only.

Note that up to and including FFY 2017, serious injuries were "B" and "C" injuries. To conform to the FAST Act, serious injuries after FFY 2017 consist solely of "B" injuries. Targets included in Table 3.1 are current as of FFY 2017, hence the large difference between targets and actual numbers. The 2015 number for serious injuries is much lower than for the other years because HSRG computed 2015 using the new definition and 1,388 was the only available data at the time of this report.

The one national behavioral measure, observed seat belt use (front seat outboard occupants), is collected annually from observational surveys. The statewide observational seat belt use data is from studies conducted for the Louisiana Highway Safety Commission. The numbers below represent the actual observed rate for each year and the performance targets for FFY 2012 to 2019.

Table 3.2 Progress in Statewide Observed Seat Belt Use Rate

Behavioral Measure	2012	2013	2014	2015	2016	2017	2018	2019
Observed Seat Belt Use	79.3%	82.5%	84.1%	85.9%	87.8%	87.1%	86.9%	87.5%
2012 to 2019 Target	77.9%	79.7%	81.3%	84.5%	86.2%	87.6%	90.0%	90.0%

When comparing the targets against the actual FARS numbers for 2018, Louisiana exceeded the targets set for alcohol-impaired driving fatalities and speeding-related fatalities. Louisiana met the targets for unrestrained passenger fatalities and drivers age 20 or younger involved in fatal crashes. Notably each year since 2012, Louisiana has also exceeded the Strategic Highway Safety Plan (SHSP) goal to halve fatalities by 2030. For the behavioral target of observed seat belt use rate Louisiana has exceeded that target every year from 2012 to 2016, which has led to an all-time high observed usage rate of 87.8 percent. Increasing seat belt use among motorists is one of the most effective tools to reduce fatalities and LHSC remains committed to continuing this trend with our countermeasure strategies. Louisiana will continue working to increase our seat belt use rate among motorists.

The priority areas detailed in the FFY 2021 and past HSPs align with NHTSA's priorities. Data supports that these problem areas are consistent throughout Louisiana so we will continue to address them statewide through a multi-faceted approach of enforcement and education. Louisiana has consistently set aspirational targets in all priority areas in an effort to reach Destination Zero Deaths, which is outlined and planned for in our SHSP, and the HSP plays a strong part in achieving. Given Louisiana's inability to maintain the planned targets for fatalities, serious injuries, fatalities VMT, motorcyclist fatalities, unhelmeted motorcycle fatalities, bicyclist fatalities and pedestrian fatalities LHSC will work more closely with our program partners, the SHSP Regional Coalitions, and Implementation Team to conduct and review programs in their area to develop strategies that will reduce serious injuries and fatalities in their region. In addition, LHSC has continued our commitment to address distracted driving in the FFY 2021 HSP to use as another countermeasure to address fatalities and injuries on our roadways.

# 4.0 Program Funding

## 4.1 FFY 2021 Available Funding

Table 4.1 Available Funding

Grant Program	FY 2021 Anticipated CF	FY 2021 Anticipated New Appropriation	FY 2021 Total Planned Funds
Section 402	\$368,728.30	\$ 3,975,000.00	\$ 343,728.30
Section 154 AL	\$546,805.00	\$ 770,000.00	\$ 1,316,805.00
Section 154 HE	\$7,643,477.15	\$0.00	\$7,643,477.15
Section 164 AL	\$327,848.00	\$ 770,000.00	\$1,097,848.00
Section 164 HE	\$7,643,824.30	\$0.00	\$7,643,824.30
FAST Act 405b Low	\$74,997.00	\$550,000.00	\$624,997.00
FAST Act 405c	\$1,744,000.00	\$600,000.00	\$2,344,000.00
FAST Act 405d Mid	\$950,000.00	\$2,100,000.00	\$3,050,000.00
FAST Act 405f	\$53,000.00	\$0.00	\$53,000.00
FAST Act 405h	\$1,100,000.00	\$335,000.00	\$1,435,000.00
Total	\$ 20,452,679.75	\$ 9,100,000.00	\$ 29,552,679.75

CF = Carryforward from prior fiscal year.

## 4.2 FFY 2021 Funding Distribution by Program Area

Table 4.2 Available Funding

Funding Source	Allocation of Funds
Planning and Administration	\$476,924.00
Alcohol/Impaired Driving	\$5,584,328.00
Occupant Protection	\$2,351,543.30
Police Traffic Services	\$1,416,903.00
Traffic Records	\$2,449,000.00
Motorcycle Safety	\$103,000.00
Teen Safety Program	\$201,100.00
Railroad/Highway Safety	\$66,000.00
Pedestrian/Bicycle Safety	\$1,596,580.00
Community Traffic Safety Program	\$20,000.00
Distracted Driving	\$90,624.38
Hazard Elimination	\$15,287,301.45
All Funds	\$29,552,679.75

## 4.3 FFY 2021 Match / Local Benefit / MOE

Table 4.3 State Match/Local Benefit/MOE

Project Number	Project Title	FUND	State Match	Local Benefit	МОЕ
2021-01-SG	Planning and Administration State Match	402	\$476,924.00	\$80,750.00	
2021-10-19	Forensic Analysis of DWI Cases	402		\$80,750.00	
2021-10-21	14th Judicial District DWI Court Program	402		\$70,000.00	
2021-10-22	4th Judicial District DWI Court Program	402		\$70,000.00	
2021-30-10	Overtime Traffic Safety Enforcement	402		\$7,125.00	
2021-30-11	Overtime Traffic Safety Enforcement	402		\$15,200.00	
2021-30-12	Overtime Traffic Safety Enforcement	402		\$15,550.00	
2021-30-13	Overtime Traffic Safety Enforcement	402		\$244,500.00	
2021-30-14	Overtime Traffic Safety Enforcement	402		\$14,250.00	
2021-30-16	Overtime Traffic Safety Enforcement	402		\$39,974.00	
2021-30-17	Overtime Traffic Safety Enforcement	402		\$40.350.00	
2021-30-18	Overtime Traffic Safety Enforcement	402		\$153,100.00	
2021-30-20	Overtime Traffic Safety Enforcement	402		\$6,156.00	
2021-30-21	Overtime Traffic Safety Enforcement	402		\$17,280.00	
2021-30-24	Overtime Traffic safety Enforcement	402		\$26,600.00	
2021-30-26	Overtime Traffic Safety Enforcement	402		\$25,729.80	

2021-30-28	Overtime Traffic Safety Enforcement	402	\$12,502.00
2021-30-30	Overtime Traffic Safety Enforcement	402	\$57,000.00
2021-30-31	Overtime Traffic Safety Enforcement	402	\$19,000.00
2021-30-33	Overtime Traffic Safety Enforcement	402	\$49,400.00
2021-30-34	Overtime Traffic Safety Enforcement	402	\$76,000.00
2021-30-35	Overtime Traffic Safety Enforcement	402	\$14,440.00
2021-30-37	Overtime Traffic Safety Enforcement	402	\$52,250.00
2021-30-39	Overtime Traffic Safety Enforcement	402	\$23,740.50
2021-30-40	Overtime Traffic Safety Enforcement	402	\$19,000.00
2021-30-42	Overtime Traffic Safety Enforcement	402	\$187,500.00
2021-30-47	Overtime Traffic Safety Enforcement	402	\$3,800.00
2021-30-48	Overtime Traffic Safety Enforcement	402	\$76,539.00
2021-30-49	Overtime Traffic Safety Enforcement	402	\$23,750.00
2021-30-50	Overtime Traffic Safety Enforcement	402	\$9,975.00
2021-30-51	Overtime Traffic Safety Enforcement	402	\$12,540.00
2021-30-52	Overtime Traffic Safety Enforcement	402	\$42,750.00
2021-30-53	Overtime Traffic Safety Enforcement	402	\$19,000.00
2021-30-55	Overtime Traffic Safety Enforcement	402	\$17,100.00

2021-30-56	Overtime Traffic Safety Enforcement	402	\$10,944.00
2021-30-57	Overtime Traffic Safety Enforcement	402	\$2,850.00
2021-30-58	Overtime Traffic Safety Enforcement	402	\$39,900.00
2021-30-59	Overtime Traffic Safety Enforcement	402	\$14,250.00
2021-30-60	Overtime Traffic Safety Enforcement	402	\$3,800.00
2021-60-61	Overtime Traffic Safety Enforcement	402	\$9,500.00
2021-30-62	Overtime Traffic Safety Enforcement	402	\$15,200.00
2021-30-63	Overtime Traffic Safety Enforcement	402	\$14,250.00
2021-35-##	Special Waves Total - OP	402	\$50,000.00

Project Number	Project Title	FUND	State Match	Local Benefit	МОЕ
2021-55-14	B.R.A.K.E.S. Program	402		\$15,300.00	
2021-30-99	LSP State Match	402	\$1,085,932.08	\$15,300.00	
		402 Total	\$1,562,856.08	\$1,717,845.30	
2021-10-42	LA Driving	154AL		\$100,000.00	
2021-30-10	Overtime Traffic Safety Enforcement	154AL		\$7,500.00	
		154AL Total	\$0.00	\$107,500.00	
2021-30-12	Overtime Traffic Safety Enforcement	164AL		\$20,000.00	

2021-30-13	Overtime Traffic Safety Enforcement	164AL		\$176.000.00	
2021-30-15	Overtime Traffic Safety Enforcement	164AL		\$18,000.00	
2021-30-17	Overtime Traffic Safety Enforcement	164AL		\$44,000.00	
2021-30-18	Overtime Traffic Safety Enforcement	164AL		\$200,000.00	
2021-30-21	Overtime Traffic Safety Enforcement	164AL		\$26,397.00	
2021-30-22	Overtime Traffic Safety Enforcement	164AL		\$14,040.00	\$12,582,034.69
2021-30-25	Overtime Traffic Safety Enforcement	164AL		\$25,000.00	
2021-30-26	Overtime Traffic Safety Enforcement	164AL		\$55,900.00	\$21,461,335.94
2021-30-28	Overtime Traffic Safety Enforcement	164AL		\$30,000.00	
2021-30-31	Overtime Traffic Safety Enforcement	164AL		\$16,000.00	
2021-30-34	Overtime Traffic Safety Enforcement	164AL		\$129,000.00	
2021-30-39	Overtime Traffic Safety Enforcement	164AL		\$40,400.00	
2021-30-40	Overtime Traffic Safety Enforcement	164AL		\$19,200.00	
2021-30-47	Overtime Traffic Safety Enforcement	164AL		\$4,000.00	
2021-30-49	Overtime Traffic Safety Enforcement	164AL		\$85,000.00	
2021-30-55	Overtime Traffic Safety Enforcement	164AL		\$100,000.00	
2021-30-56	Overtime Traffic Safety Enforcement	164AL		\$21,510.00	
		164AL Total	\$0.00	\$1,122,447.00	

2021-99-00	Overtime Traffic Safety Enforcement	405b	\$156,249.25		\$12,582,034.69
		405b Total	\$156,249.25	\$0.00	
2021-99-00	Overtime Traffic Safety Enforcement	405d	\$762,500.00		\$21,461,335.94
Project Number	Project Title	FUND	State Match	Local Benefit	MOE
2021-99-00	LSP State Match	405f	\$13,250.00		
		405f Total	\$13,250.00	\$0.00	
2021-99-00	LSP State Match	405h	\$358,750.00		
2021-99-00	LSP State Match	405h 405h Total	\$358,750.00 \$358,750.00	\$0.00	

## 5.0 State Certifications and Assurances

5.1 Appendix A to Part 1300 – Certification and Assurances for Highway Safety Grants

APPENDIX A TO PART 1300 – CERTIFICATION AND ASSURANCES FOR HIGHWAY SAFETY GRANTS (23 U.S.C. CHAPTER 4; SEC. 1906, PUB. L. 109-59, AS AMENDED BY SEC. 4011, PUB. L. 114-94) begins on the next page.

Appendix A to Part 1300 – Certifications and Assurances for Fiscal Year 2021 Highway Safety Grants (23 U.S.C. Chapter 4; Sec. 1906, Pub. L. 109-59, As Amended By Sec. 4011, Pub. L. 114-94)

[Each fiscal year, the Governor's Representative for Highway Safety must sign these Certifications and Assurances affirming that the State complies with all requirements, including applicable Federal statutes and regulations, that are in effect during the grant period. Requirements that also apply to subrecipients are noted under the applicable caption.]

State: Louisiana Fiscal Year: 2021

By submitting an application for Federal grant funds under 23 U.S.C. Chapter 4 or Section 1906, the State Highway Safety Office acknowledges and agrees to the following conditions and requirements. In my capacity as the Governor's Representative for Highway Safety, I hereby provide the following Certifications and Assurances:

## GENERAL REQUIREMENTS

The State will comply with applicable statutes and regulations, including but not limited to:

- 23 U.S.C. Chapter 4 Highway Safety Act of 1966, as amended
- Sec. 1906, Pub. L. 109-59, as amended by Sec. 4011, Pub. L. 114-94
- 23 CFR part 1300 Uniform Procedures for State Highway Safety Grant Programs
- 2 CFR part 200 Uniform Administrative Requirements, Cost Principles, and Audit Requirements for Federal Awards
- 2 CFR part 1201 Department of Transportation, Uniform Administrative Requirements, Cost Principles, and Audit Requirements for Federal Awards

## INTERGOVERNMENTAL REVIEW OF FEDERAL PROGRAMS

The State has submitted appropriate documentation for review to the single point of contact designated by the Governor to review Federal programs, as required by Executive Order 12372 (Intergovernmental Review of Federal Programs).

## FEDERAL FUNDING ACCOUNTABILITY AND TRANSPARENCY ACT (FFATA)

The State will comply with FFATA guidance, <u>OMB Guidance on FFATA Subward and Executive Compensation Reporting</u>, August 27, 2010,

(https://www.fsrs.gov/documents/OMB Guidance on FFATA Subaward and Executive Compensation Reporting 08272010.pdf) by reporting to FSRS.gov for each sub-grant awarded:

- Name of the entity receiving the award;
- Amount of the award;

- Information on the award including transaction type, funding agency, the North American Industry Classification System code or Catalog of Federal Domestic Assistance number (where applicable), program source;
- Location of the entity receiving the award and the primary location of performance under the award, including the city, State, congressional district, and country, and an award title descriptive of the purpose of each funding action;
- A unique identifier (DUNS);
- The names and total compensation of the five most highly compensated officers of the entity if:
  - (i) the entity in the preceding fiscal year received-
    - (I) 80 percent or more of its annual gross revenues in Federal awards;
    - (II) \$25,000,000 or more in annual gross revenues from Federal awards; and
  - (ii) the public does not have access to information about the compensation of the senior executives of the entity through periodic reports filed under section 13(a) or 15(d) of the Securities Exchange Act of 1934 (15 U.S.C. 78m(a), 78o(d)) or section 6104 of the Internal Revenue Code of 1986:
- Other relevant information specified by OMB guidance.

#### NONDISCRIMINATION

(applies to subrecipients as well as States)

The State highway safety agency will comply with all Federal statutes and implementing regulations relating to nondiscrimination ("Federal Nondiscrimination Authorities"). These include but are not limited to:

- Title VI of the Civil Rights Act of 1964 (42 U.S.C. 2000d et seq., 78 stat. 252), (prohibits discrimination on the basis of race, color, national origin) and 49 CFR part 21;
- The Uniform Relocation Assistance and Real Property Acquisition Policies Act of 1970, (42 U.S.C. 4601), (prohibits unfair treatment of persons displaced or whose property has been acquired because of Federal or Federal-aid programs and projects);
- Federal-Aid Highway Act of 1973, (23 U.S.C. 324 et seq.), and Title IX of the Education Amendments of 1972, as amended (20 U.S.C. 1681-1683 and 1685-1686) (prohibit discrimination on the basis of sex);
- Section 504 of the Rehabilitation Act of 1973, (29 U.S.C. 794 et seq.), as amended, (prohibits discrimination on the basis of disability) and 49 CFR part 27;
- The Age Discrimination Act of 1975, as amended, (42 U.S.C. 6101 et seq.), (prohibits discrimination on the basis of age);
- The Civil Rights Restoration Act of 1987, (Pub. L. 100-209), (broadens scope, coverage and applicability of Title VI of the Civil Rights Act of 1964, The Age Discrimination Act of 1975 and Section 504 of the Rehabilitation Act of 1973, by expanding the definition of the terms "programs or activities" to include all of the programs or activities of the Federal aid recipients, subrecipients and contractors, whether such programs or activities are Federally-funded or not);
- Titles II and III of the Americans with Disabilities Act (42 U.S.C. 12131-12189) (prohibits discrimination on the basis of disability in the operation of public entities,

- public and private transportation systems, places of public accommodation, and certain testing) and 49 CFR parts 37 and 38;
- Executive Order 12898, Federal Actions to Address Environmental Justice in Minority Populations and Low-Income Populations (prevents discrimination against minority populations by discouraging programs, policies, and activities with disproportionately high and adverse human health or environmental effects on minority and low-income populations); and
- Executive Order 13166, Improving Access to Services for Persons with Limited English Proficiency (guards against Title VI national origin discrimination/discrimination because of limited English proficiency (LEP) by ensuring that funding recipients take reasonable steps to ensure that LEP persons have meaningful access to programs (70 FR 74087-74100).

## The State highway safety agency-

- Will take all measures necessary to ensure that no person in the United States shall, on
  the grounds of race, color, national origin, disability, sex, age, limited English
  proficiency, or membership in any other class protected by Federal Nondiscrimination
  Authorities, be excluded from participation in, be denied the benefits of, or be otherwise
  subjected to discrimination under any of its programs or activities, so long as any portion
  of the program is Federally-assisted;
- Will administer the program in a manner that reasonably ensures that any of its subrecipients, contractors, subcontractors, and consultants receiving Federal financial assistance under this program will comply with all requirements of the Non-Discrimination Authorities identified in this Assurance;
- Agrees to comply (and require its subrecipients, contractors, subcontractors, and consultants to comply) with all applicable provisions of law or regulation governing US DOT's or NHTSA's access to records, accounts, documents, information, facilities, and staff, and to cooperate and comply with any program or compliance reviews, and/or complaint investigations conducted by US DOT or NHTSA under any Federal Nondiscrimination Authority;
- Acknowledges that the United States has a right to seek judicial enforcement with regard to any matter arising under these Non-Discrimination Authorities and this Assurance;
- Agrees to insert in all contracts and funding agreements with other State or private entities the following clause:
  - "During the performance of this contract/funding agreement, the contractor/funding recipient agrees—
    - To comply with all Federal nondiscrimination laws and regulations, as may be amended from time to time;

- Not to participate directly or indirectly in the discrimination prohibited by any Federal non-discrimination law or regulation, as set forth in appendix B of 49 CFR part 21 and herein;
- To permit access to its books, records, accounts, other sources of information, and its facilities as required by the State highway safety office, US DOT or NHTSA;
- d. That, in event a contractor/funding recipient fails to comply with any nondiscrimination provisions in this contract/funding agreement, the State highway safety agency will have the right to impose such contract/agreement sanctions as it or NHTSA determine are appropriate, including but not limited to withholding payments to the contractor/funding recipient under the contract/agreement until the contractor/funding recipient complies; and/or cancelling, terminating, or suspending a contract or funding agreement, in whole or in part; and
- e. To insert this clause, including paragraphs (a) through (e), in every subcontract and subagreement and in every solicitation for a subcontract or sub-agreement, that receives Federal funds under this program.

## THE DRUG-FREE WORKPLACE ACT OF 1988 (41 U.S.C. 8103)

The State will provide a drug-free workplace by:

- a. Publishing a statement notifying employees that the unlawful manufacture, distribution, dispensing, possession or use of a controlled substance is prohibited in the grantee's workplace and specifying the actions that will be taken against employees for violation of such prohibition;
- b. Establishing a drug-free awareness program to inform employees about:
  - The dangers of drug abuse in the workplace;
  - The grantee's policy of maintaining a drug-free workplace;
  - Any available drug counseling, rehabilitation, and employee assistance programs;
  - The penalties that may be imposed upon employees for drug violations occurring in the workplace;
  - Making it a requirement that each employee engaged in the performance of the grant be given a copy of the statement required by paragraph (a);
- Notifying the employee in the statement required by paragraph (a) that, as a condition of
  employment under the grant, the employee will
  - Abide by the terms of the statement;
  - Notify the employer of any criminal drug statute conviction for a violation occurring in the workplace no later than five days after such conviction;
- Notifying the agency within ten days after receiving notice under subparagraph (c)(2) from an employee or otherwise receiving actual notice of such conviction;

- Taking one of the following actions, within 30 days of receiving notice under subparagraph (c)(2), with respect to any employee who is so convicted –
  - Taking appropriate personnel action against such an employee, up to and including termination;
  - Requiring such employee to participate satisfactorily in a drug abuse assistance or rehabilitation program approved for such purposes by a Federal, State, or local health, law enforcement, or other appropriate agency;
- f. Making a good faith effort to continue to maintain a drug-free workplace through implementation of all of the paragraphs above.

#### POLITICAL ACTIVITY (HATCH ACT)

(applies to subrecipients as well as States)

The State will comply with provisions of the Hatch Act (5 U.S.C. 1501-1508), which limits the political activities of employees whose principal employment activities are funded in whole or in part with Federal funds.

#### CERTIFICATION REGARDING FEDERAL LOBBYING

(applies to subrecipients as well as States)

Certification for Contracts, Grants, Loans, and Cooperative Agreements

The undersigned certifies, to the best of his or her knowledge and belief, that:

- 1. No Federal appropriated funds have been paid or will be paid, by or on behalf of the undersigned, to any person for influencing or attempting to influence an officer or employee of any agency, a Member of Congress, an officer or employee of Congress, or an employee of a Member of Congress in connection with the awarding of any Federal contract, the making of any Federal grant, the making of any Federal loan, the entering into of any cooperative agreement, and the extension, continuation, renewal, amendment, or modification of any Federal contract, grant, loan, or cooperative agreement;
- 2. If any funds other than Federal appropriated funds have been paid or will be paid to any person for influencing or attempting to influence an officer or employee of any agency, a Member of Congress, an officer or employee of Congress, or an employee of a Member of Congress in connection with this Federal contract, grant, loan, or cooperative agreement, the undersigned shall complete and submit Standard Form-LLL, "Disclosure Form to Report Lobbying," in accordance with its instructions;
- 3. The undersigned shall require that the language of this certification be included in the award documents for all sub-award at all tiers (including subcontracts, subgrants, and contracts under grant, loans, and cooperative agreements) and that all subrecipients shall certify and disclose accordingly.

This certification is a material representation of fact upon which reliance was placed when this transaction was made or entered into. Submission of this certification is a prerequisite for making or entering into this transaction imposed by section 1352, title 31, U.S. Code. Any person who fails to file the required certification shall be subject to a civil penalty of not less than \$10,000 and not more than \$100,000 for each such failure.

#### RESTRICTION ON STATE LOBBYING

(applies to subrecipients as well as States)

None of the funds under this program will be used for any activity specifically designed to urge or influence a State or local legislator to favor or oppose the adoption of any specific legislative proposal pending before any State or local legislative body. Such activities include both direct and indirect (e.g., "grassroots") lobbying activities, with one exception. This does not preclude a State official whose salary is supported with NHTSA funds from engaging in direct communications with State or local legislative officials, in accordance with customary State practice, even if such communications urge legislative officials to favor or oppose the adoption of a specific pending legislative proposal.

## CERTIFICATION REGARDING DEBARMENT AND SUSPENSION

(applies to subrecipients as well as States)

Instructions for Primary Tier Participant Certification (States)

- By signing and submitting this proposal, the prospective primary tier participant is providing the certification set out below and agrees to comply with the requirements of 2 CFR parts 180 and 1200.
- 2. The inability of a person to provide the certification required below will not necessarily result in denial of participation in this covered transaction. The prospective primary tier participant shall submit an explanation of why it cannot provide the certification set out below. The certification or explanation will be considered in connection with the department or agency's determination whether to enter into this transaction. However, failure of the prospective primary tier participant to furnish a certification or an explanation shall disqualify such person from participation in this transaction.
- 3. The certification in this clause is a material representation of fact upon which reliance was placed when the department or agency determined to enter into this transaction. If it is later determined that the prospective primary tier participant knowingly rendered an erroneous certification, in addition to other remedies available to the Federal Government, the department or agency may terminate this transaction for cause or default or may pursue suspension or debarment.
- 4. The prospective primary tier participant shall provide immediate written notice to the department or agency to which this proposal is submitted if at any time the prospective primary tier participant learns its certification was erroneous when submitted or has become erroneous by reason of changed circumstances.

- 5. The terms covered transaction, civil judgment, debarment, suspension, ineligible, participant, person, principal, and voluntarily excluded, as used in this clause, are defined in 2 CFR parts 180 and 1200. You may contact the department or agency to which this proposal is being submitted for assistance in obtaining a copy of those regulations.
- 6. The prospective primary tier participant agrees by submitting this proposal that, should the proposed covered transaction be entered into, it shall not knowingly enter into any lower tier covered transaction with a person who is proposed for debarment under 48 CFR part 9, subpart 9.4, debarred, suspended, declared ineligible, or voluntarily excluded from participation in this covered transaction, unless authorized by the department or agency entering into this transaction.
- 7. The prospective primary tier participant further agrees by submitting this proposal that it will include the clause titled "Instructions for Lower Tier Participant Certification" including the "Certification Regarding Debarment, Suspension, Ineligibility and Voluntary Exclusion—Lower Tier Covered Transaction," provided by the department or agency entering into this covered transaction, without modification, in all lower tier covered transactions and in all solicitations for lower tier covered transactions and will require lower tier participants to comply with 2 CFR parts 180 and 1200.
- 8. A participant in a covered transaction may rely upon a certification of a prospective participant in a lower tier covered transaction that it is not proposed for debarment under 48 CFR part 9, subpart 9.4, debarred, suspended, ineligible, or voluntarily excluded from the covered transaction, unless it knows that the certification is erroneous. A participant is responsible for ensuring that its principals are not suspended, debarred, or otherwise ineligible to participate in covered transactions. To verify the eligibility of its principals, as well as the eligibility of any prospective lower tier participants, each participant may, but is not required to, check the System for Award Management Exclusions website (https://www.sam.gov/).
- 9. Nothing contained in the foregoing shall be construed to require establishment of a system of records in order to render in good faith the certification required by this clause. The knowledge and information of a participant is not required to exceed that which is normally possessed by a prudent person in the ordinary course of business dealings.
- 10. Except for transactions authorized under paragraph 6 of these instructions, if a participant in a covered transaction knowingly enters into a lower tier covered transaction with a person who is proposed for debarment under 48 CFR part 9, subpart 9.4, suspended, debarred, ineligible, or voluntarily excluded from participation in this transaction, in addition to other remedies available to the Federal government, the department or agency may terminate the transaction for cause or default.

## Certification Regarding Debarment, Suspension, and Other Responsibility Matters-Primary Tier Covered Transactions

- (1) The prospective primary tier participant certifies to the best of its knowledge and belief, that it and its principals:
  - (a) Are not presently debarred, suspended, proposed for debarment, declared ineligible, or voluntarily excluded from participating in covered transactions by any Federal department or agency;
  - (b) Have not within a three-year period preceding this proposal been convicted of or had a civil judgment rendered against them for commission of fraud or a criminal offense in connection with obtaining, attempting to obtain, or performing a public (Federal, State or local) transaction or contract under a public transaction; violation of Federal or State antitrust statutes or commission of embezzlement, theft, forgery, bribery, falsification or destruction of records, making false statements, or receiving stolen property;
  - (c) Are not presently indicted for or otherwise criminally or civilly charged by a governmental entity (Federal, State or Local) with commission of any of the offenses enumerated in paragraph (1)(b) of this certification; and
  - (d) Have not within a three-year period preceding this application/proposal had one or more public transactions (Federal, State, or local) terminated for cause or default.
- (2) Where the prospective primary tier participant is unable to certify to any of the Statements in this certification, such prospective participant shall attach an explanation to this proposal.

## Instructions for Lower Tier Participant Certification

- By signing and submitting this proposal, the prospective lower tier participant is providing the certification set out below and agrees to comply with the requirements of 2 CFR parts 180 and 1200.
- 2. The certification in this clause is a material representation of fact upon which reliance was placed when this transaction was entered into. If it is later determined that the prospective lower tier participant knowingly rendered an erroneous certification, in addition to other remedies available to the Federal government, the department or agency with which this transaction originated may pursue available remedies, including suspension or debarment.
- 3. The prospective lower tier participant shall provide immediate written notice to the person to which this proposal is submitted if at any time the prospective lower tier participant learns that its certification was erroneous when submitted or has become erroneous by reason of changed circumstances.
- 4. The terms covered transaction, civil judgment, debarment, suspension, ineligible, participant, person, principal, and voluntarily excluded, as used in this clause, are defined in 2 CFR parts 180 and 1200. You may contact the person to whom this proposal is submitted for assistance in obtaining a copy of those regulations.

- 5. The prospective lower tier participant agrees by submitting this proposal that, should the proposed covered transaction be entered into, it shall not knowingly enter into any lower tier covered transaction with a person who is proposed for debarment under 48 CFR part 9, subpart 9.4, debarred, suspended, declared ineligible, or voluntarily excluded from participation in this covered transaction, unless authorized by the department or agency with which this transaction originated.
- 6. The prospective lower tier participant further agrees by submitting this proposal that it will include the clause titled "Instructions for Lower Tier Participant Certification" including the "Certification Regarding Debarment, Suspension, Ineligibility and Voluntary Exclusion Lower Tier Covered Transaction," without modification, in all lower tier covered transactions and in all solicitations for lower tier covered transactions and will require lower tier participants to comply with 2 CFR parts 180 and 1200.
- 7. A participant in a covered transaction may rely upon a certification of a prospective participant in a lower tier covered transaction that it is not proposed for debarment under 48 CFR part 9, subpart 9.4, debarred, suspended, ineligible, or voluntarily excluded from the covered transaction, unless it knows that the certification is erroneous. A participant is responsible for ensuring that its principals are not suspended, debarred, or otherwise ineligible to participate in covered transactions. To verify the eligibility of its principals, as well as the eligibility of any prospective lower tier participants, each participant may, but is not required to, check the System for Award Management Exclusions website (https://www.sam.gov/).
- 8. Nothing contained in the foregoing shall be construed to require establishment of a system of records in order to render in good faith the certification required by this clause. The knowledge and information of a participant is not required to exceed that which is normally possessed by a prudent person in the ordinary course of business dealings.
- 9. Except for transactions authorized under paragraph 5 of these instructions, if a participant in a covered transaction knowingly enters into a lower tier covered transaction with a person who is proposed for debarment under 48 CFR part 9, subpart 9.4, suspended, debarred, ineligible, or voluntarily excluded from participation in this transaction, in addition to other remedies available to the Federal government, the department or agency with which this transaction originated may pursue available remedies, including suspension or debarment.

Certification Regarding Debarment, Suspension, Ineligibility and Voluntary Exclusion -- Lower Tier Covered Transactions:

- The prospective lower tier participant certifies, by submission of this proposal, that neither it nor its principals is presently debarred, suspended, proposed for debarment, declared ineligible, or voluntarily excluded from participating in covered transactions by any Federal department or agency.
- Where the prospective lower tier participant is unable to certify to any of the statements in this certification, such prospective participant shall attach an explanation to this proposal.

## BUY AMERICA ACT

(applies to subrecipients as well as States)

The State and each subrecipient will comply with the Buy America requirement (23 U.S.C. 313) when purchasing items using Federal funds. Buy America requires a State, or subrecipient, to purchase with Federal funds only steel, iron and manufactured products produced in the United States, unless the Secretary of Transportation determines that such domestically produced items would be inconsistent with the public interest, that such materials are not reasonably available and of a satisfactory quality, or that inclusion of domestic materials will increase the cost of the overall project contract by more than 25 percent. In order to use Federal funds to purchase foreign produced items, the State must submit a waiver request that provides an adequate basis and justification for approval by the Secretary of Transportation.

# PROHIBITION ON USING GRANT FUNDS TO CHECK FOR HELMET USAGE (applies to subrecipients as well as States)

The State and each subrecipient will not use 23 U.S.C. Chapter 4 grant funds for programs to check helmet usage or to create checkpoints that specifically target motorcyclists.

#### POLICY ON SEAT BELT USE

In accordance with Executive Order 13043, Increasing Seat Belt Use in the United States, dated April 16, 1997, the Grantee is encouraged to adopt and enforce on-the-job seat belt use policies and programs for its employees when operating company-owned, rented, or personally-owned vehicles. The National Highway Traffic Safety Administration (NHTSA) is responsible for providing leadership and guidance in support of this Presidential initiative. For information and resources on traffic safety programs and policies for employers, please contact the Network of Employers for Traffic Safety (NETS), a public-private partnership dedicated to improving the traffic safety practices of employers and employees. You can download information on seat belt programs, costs of motor vehicle crashes to employers, and other traffic safety initiatives at www.trafficsafety.org. The NHTSA website (www.nhtsa.gov) also provides information on statistics, campaigns, and program evaluations and references.

## POLICY ON BANNING TEXT MESSAGING WHILE DRIVING

In accordance with Executive Order 13513, Federal Leadership On Reducing Text Messaging While Driving, and DOT Order 3902.10, Text Messaging While Driving, States are encouraged to adopt and enforce workplace safety policies to decrease crashes caused by distracted driving, including policies to ban text messaging while driving company-owned or rented vehicles, Government-owned, leased or rented vehicles, or privately-owned vehicles when on official Government business or when performing any work on or behalf of the Government. States are also encouraged to conduct workplace safety initiatives in a manner commensurate with the size of the business, such as establishment of new rules and programs or re-evaluation of existing programs to prohibit text messaging while driving, and education, awareness, and other outreach to employees about the safety risks associated with texting while driving.

#### SECTION 402 REQUIREMENTS

- To the best of my personal knowledge, the information submitted in the Highway Safety Plan in support of the State's application for a grant under 23 U.S.C. 402 is accurate and complete.
- 2. The Governor is the responsible official for the administration of the State highway safety program, by appointing a Governor's Representative for Highway Safety who shall be responsible for a State highway safety agency that has adequate powers and is suitably equipped and organized (as evidenced by appropriate oversight procedures governing such areas as procurement, financial administration, and the use, management, and disposition of equipment) to carry out the program. (23 U.S.C. 402(b)(1)(A))
- The political subdivisions of this State are authorized, as part of the State highway safety
  program, to carry out within their jurisdictions local highway safety programs which have
  been approved by the Governor and are in accordance with the uniform guidelines
  promulgated by the Secretary of Transportation. (23 U.S.C. 402(b)(1)(B))
- 4. At least 40 percent of all Federal funds apportioned to this State under 23 U.S.C. 402 for this fiscal year will be expended by or for the benefit of political subdivisions of the State in carrying out local highway safety programs (23 U.S.C. 402(b)(1)(C)) or 95 percent by and for the benefit of Indian tribes (23 U.S.C. 402(h)(2)), unless this requirement is waived in writing. (This provision is not applicable to the District of Columbia, Puerto Rico, the U.S. Virgin Islands, Guam, American Samoa, and the Commonwealth of the Northern Mariana Islands.)
- The State's highway safety program provides adequate and reasonable access for the safe and convenient movement of physically handicapped persons, including those in wheelchairs, across curbs constructed or replaced on or after July 1, 1976, at all pedestrian crosswalks. (23 U.S.C. 402(b)(1)(D))
- The State will provide for an evidenced-based traffic safety enforcement program to prevent traffic violations, crashes, and crash fatalities and injuries in areas most at risk for such incidents. (23 U.S.C. 402(b)(1)(E))
- 7. The State will implement activities in support of national highway safety goals to reduce motor vehicle related fatalities that also reflect the primary data-related crash factors within the State, as identified by the State highway safety planning process, including:
  - Participation in the National high-visibility law enforcement mobilizations as identified annually in the NHTSA Communications Calendar, including not less than 3 mobilization campaigns in each fiscal year to —
    - Reduce alcohol-impaired or drug-impaired operation of motor vehicles; and
    - Increase use of seat belts by occupants of motor vehicles;
  - Submission of information regarding mobilization participation into the HVE Database:
  - Sustained enforcement of statutes addressing impaired driving, occupant protection, and driving in excess of posted speed limits;

- An annual Statewide seat belt use survey in accordance with 23 CFR part 1340 for the measurement of State seat belt use rates, except for the Secretary of Interior on behalf of Indian tribes;
- Development of Statewide data systems to provide timely and effective data analysis to support allocation of highway safety resources;
- Coordination of Highway Safety Plan, data collection, and information systems with the State strategic highway safety plan, as defined in 23 U.S.C. 148(a).
   (23 U.S.C. 402(b)(1)(F))
- The State will actively encourage all relevant law enforcement agencies in the State to follow
  the guidelines established for vehicular pursuits issued by the International Association of
  Chiefs of Police that are currently in effect. (23 U.S.C. 402(j))
- The State will not expend Section 402 funds to carry out a program to purchase, operate, or maintain an automated traffic enforcement system. (23 U.S.C. 402(c)(4))

I understand that my statements in support of the State's application for Federal grant funds are statements upon which the Federal Government will rely in determining qualification for grant funds, and that knowing misstatements may be subject to civil or criminal penalties under 18 U.S.C. 1001. I sign these Certifications and Assurances based on personal knowledge, and after appropriate inquiry.

Signature Governor's Representative for Highway Safety

Date

Lisa Freeman

Printed name of Governor's Representative for Highway Safety

## 6.0 State Certifications and Assurances

6.1 Appendix B to Part 1300 – Application Requirements for Section 405 and Section 1906 Grants

For FFY 2021, Louisiana is applying for the following 405-incentive grants programs:

- Occupant Protection (23 CFR 1300.21);
- State Traffic Safety Information System Improvements (23 CFR 1300.22);
- Impaired Driving Countermeasures (23 CFR 1300.23);
- Alcohol-Ignition Interlock Law (23 CFR 1300.23(G));
- Distracted Driving (23 CFR 1300.24);
- Motorcyclist Safety (23 CFR 1300.25); and
- Non-motorized Safety (23 CFR 1300.27).

APPENDIX B TO PART 1300 – APPLICATION REQUIREMENTS FOR SECTION 405 AND SECTION 1906 GRANTS that is signed by Louisiana's Governor's Representative for Highway Safety begins on the next page.

## Appendix B to Part 1300 – Application Requirements for Section 405 and Section 1906 Grants

[Each fiscal year, to apply for a grant under 23 U.S.C. 405 or Section 1906, Pub. L. 109-59, as amended by Section 4011, Pub. L. 114-94, the State must complete and submit all required information in this appendix, and the Governor's Representative for Highway Safety must sign the Certifications and Assurances.]

State:	Louisiana	Fiscal Year: 2021
	<u> </u>	

Instructions: Check the box for each part for which the State is applying for a grant, fill in relevant blanks, and identify the attachment number or page numbers where the requested information appears in the HSP. Attachments may be submitted electronically.

## ■ PART 1: OCCUPANT PROTECTION GRANTS (23 CFR 1300.21)

[Check the box above only if applying for this grant.]

#### All States:

[Fill in all blanks below.]

- The lead State agency responsible for occupant protection programs will maintain its
  aggregate expenditures for occupant protection programs at or above the average level of
  such expenditures in fiscal years 2014 and 2015. (23 U.S.C. 405(a)(9))
- The State's occupant protection program area plan for the upcoming fiscal year is provided in the HSP at See OP Attachment 1, pages 1-17 (location)
- The State will participate in the Click it or Ticket national mobilization in the fiscal year
  of the grant. The description of the State's planned participation is provided in the HSP
  at See OP Attachment 1 pages 9-10 and 17-20 (location).

(location).

 Countermeasure strategies and planned activities, as provided in the HSP at See OP Attachment 1, page 4 - Table 1.1, pages 15-17 (location). that include estimates of the total number of classes and total number of technicians to be trained in the upcoming fiscal year to ensure coverage of child passenger safety inspection stations and inspection events by nationally Certified Child Passenger Safety Technicians. Lower Seat Belt Use States Only: [Check at least 3 boxes below and fill in all blanks under those checked boxes.] The State's primary seat belt use law, requiring all occupants riding in a passenger motor vehicle to be restrained in a seat belt or a child restraint, was enacted on (date) and last amended on (date), is in effect, and will be enforced during the fiscal year of the grant. Legal citation(s): The State's occupant protection law, requiring occupants to be secured in a seat belt or age-appropriate child restraint while in a passenger motor vehicle and a minimum fine of \$25, was enacted on \_\_\_\_\_ (date) and last amended on (date), is in effect, and will be enforced during the fiscal year of the grant. Legal citations: R.S. 32:295, 32:295.1 Requirement for all occupants to be secured in seat belt or age appropriate child restraint; Coverage of all passenger motor vehicles; R.S. 32:295.1G(1) Minimum fine of at least \$25; R.S. 32:295E, 32:295C Exemptions from restraint requirements. ■ The countermeasure strategies and planned activities demonstrating the State's seat belt enforcement plan are provided in the HSP at Sen CD Attachme 1 (gas 17-00) (location). The countermeasure strategies and planned activities demonstrating the State's high risk

population countermeasure program are provided in the HSP at

See OP Attachment 1 pages 21-33

The State's comprehensive occupant protection program is provided as follows	-
Date of NHTSA-facilitated program assessment conducted within 5 years prior application date	r to the (date);
Multi-year strategic plan: HSP at	cation);
<ul> <li>The name and title of the State's designated occupant protection coordinator is</li> </ul>	
List that contains the names, titles and organizations of the Statewide occupant protection task force membership: HSP at (location).	
The State's NHTSA-facilitated occupant protection program assessment of all elements of its occupant protection program was conducted on 3/10/2017 (within 3 years of the application due date);	_(date)
• The assessment planned for 2020 was postponed pursuant to NHTSA's April 9, 2020 waiver notice as a result of the COVID-19 public health en	nergency.

(location).

## ■ PART 2: STATE TRAFFIC SAFETY INFORMATION SYSTEM IMPROVEMENTS GRANTS (23 CFR 1300.22)

[Check the box above only if applying for this grant.]

#### All States:

 The lead State agency responsible for traffic safety information system improvement programs will maintain its aggregate expenditures for traffic safety information system improvements programs at or above the average level of such expenditures in fiscal years 2014 and 2015. (23 U.S.C. 405(a)(9))

## [Fill in all blank for each bullet below.]

- A list of at least 3 TRCC meeting dates during the 12 months preceding the application due date is provided in the HSP at See TRCC Attachment 1 (location). The name and title of the State's Traffic Records Coordinator is Karla Houston, Coordinator, LA Traffic Records Coordinating Committee A list of the TRCC members by name, title, home organization and the core safety database represented is provided in the HSP at See TRCC Attachment 1 (location). The State Strategic Plan is provided as follows: Description of specific, quantifiable and measurable improvements at See TRCC Attachment 2 Section 3.2, pages 20 - 21. (location); List of all recommendations from most recent assessment at: See TRCC Attachment 2 Section 3.5, Pages 36 - 53. (location); Recommendations to be addressed, including countermeasure strategies and planned activities and performance measures at See TRCC Attachment 2 Section 1.5, Pg 36-40 (Chalci), Pg 40-41 (Venicle); Pg 40-44 (Christ), Pg 44-48 (Roadway), Pg 46-47 (ChalcovilAquiclastics), 8-46-50 (Electricity Surveillance). (location): Recommendations not to be addressed, including reasons for not implementing: See TRCC Attachment 2 Section 1.5, Pg 38-40 (Chang, Pg 40-41 (Vehicle); Pg 40-44 (Chang, Pg 40-47 (Chadway), Pg 40-47 (Chadway Written description of the performance measures, and all supporting data, that the State is relying on to demonstrate achievement of the quantitative improvement in the preceding 12
- The State's most recent assessment or update of its highway safety data and traffic records system was completed on April 8, 2016

attributes is provided in the HSP at See TRCC Attachment 2 Section 3.2, Page 20

months of the application due date in relation to one or more of the significant data program

## ■ PART 3: IMPAIRED DRIVING COUNTERMEASURES (23 CFR 1300.23(D)-(F))

[Check the box above only if applying for this grant.]

## All States:

- The lead State agency responsible for impaired driving programs will maintain its aggregate expenditures for impaired driving programs at or above the average level of such expenditures in fiscal years 2014 and 2015.
- The State will use the funds awarded under 23 U.S.C. 405(d) only for the implementation of programs as provided in 23 CFR 1300.23(j).

## Mid-Range State Only:

[Check one box below and fill in all blanks under that checked box.]

□ The State submits its Statewide impaired driving plan approved by a Statewide impaired driving task force on(date).  Specifically –
<ul> <li>HSP at</li></ul>
contains the list of names, titles and organizations of all task force members;  HSP at
The State has previously submitted a Statewide impaired driving plan approved by a Statewide impaired driving task force on (date) and continues to use this plan.

## High-Range State Only:

[Check one box below and fill in all blanks under that checked box.]

The State submits its Statewide impaired driving plan approved by a Statewide	
driving task force on (date) that includes a revi	ew of a
driving task force on (date) that includes a revi NHTSA-facilitated assessment of the State's impaired driving program conducted (date). Specifically, –	d on
<ul> <li>HSP at</li></ul>	(location) driving task
<ul> <li>HSP at</li></ul>	(location)
<ul> <li>HSP at</li></ul>	
<ul> <li>HSP at</li></ul>	
<ul> <li>HSP at addresses any related recommendations from the assessment of the State's driving program;</li> </ul>	
HSP at	(location)
<ul> <li>HSP at</li></ul>	(location)
describes how the spending supports the State's impaired driving program achievement of its performance targets.	n and
☐ The State submits an updated Statewide impaired driving plan approved by a S	tatewide
impaired driving task force on (d	ate) and
impaired driving task force on(d updates its assessment review and spending plan provided in the HSP	-
	(location).

## ■ PART 4: ALCOHOL-IGNITION INTERLOCK LAWS (23 CFR 1300.23(G))

[Check the box above only if applying for this grant.]

[Fill in all blanks.]

The State provides citations to a law that requires all individuals convicted of driving under
the influence or of driving while intoxicated to drive only motor vehicles with alcohol-
ignition interlocks for a period of 6 months that was enacted on January 1, 1984 (date) and last
amended on August 1, 2019 (date), is in effect, and will be enforced during the fiscal year of
the grant.
T 1 1/2 / 23

Legal citation(s):

L.R.S. 32:667 I (2); 32:378.2; 32:415.1; 14:98.1: 14:98.2; 15:306; 15:307

## □ PART 5: 24-7 SOBRIETY PROGRAMS (23 CFR 1300.23(H))

[Check the box above only if applying for this grant.]

[Fill in all blanks.]

the influence or of driving while intoxicated to receive a restriction on driving privileges that was enacted on (date) and last amended on (date), is in effect, and will be enforced during the fiscal year of the grant.  Legal citation(s):		
[Check at least one of the boxes below and fill in all blanks under that checked box.]		
□ Law citation. The State provides citations to a law that authorizes a Statewide 24-7 sobriety program that was enacted on (date) and last amended on (date), is in effect, and will be enforced during the fiscal year of the grant.  Legal citation(s):		
□ Program information. The State provides program information that authorizes a Statewide 24-7 sobriety program. The program information is provided in the HSP at (location).		

## ■ PART 6: DISTRACTED DRIVING GRANTS (23 CFR 1300.24)

[Check the box above only if applying for this grant and fill in all blanks.]

## Comprehensive Distracted Driving Grant

 The State provides sample distracted driving questions from the State's driver's license examination in the HSP at See 405e attachment 1 (location).

## Prohibition on Texting While Driving

The State's texting ban statute, prohibiting texting while driving and requiring a minimum fine of at least \$25, was enacted on 07/01/2008 (date) and last amended on 08/13/2016 (date), is in effect, and will be enforced during the fiscal year of the grant.

## Legal citations:

- LRS N2 2000 E, 32 2000 E, 32 2000 F, Send 22 2000 B and LRS 322 eff-42 A (1)
   Prohibition on texting while driving;
- LRS 32:300.5 A (3) (a) Definition of covered wireless communication devices;
- LRS 32:300.5 C (1) (3)
   Minimum fine of at least \$25 for an offense;
- LRB 32/3000 5 B (T) (F), 22/3000 B (T) (F), 22/3000 T C (T) (F) and 22/3000 Exemptions from texting ban.

## Prohibition on Youth Cell Phone Use While Driving

The State's youth cell phone use ban statute, prohibiting youth cell phone use while driving, driver license testing of distracted driving issues and requiring a minimum fine of at least \$25, was enacted on <a href="https://doi.org/10.1008">https://doi.org/10.1008</a> (date) and last amended on <a href="https://doi.org/10.1008">108/13/2016</a> (date), is in effect, and will be enforced during the fiscal year of the grant.

## Legal citations:

- LRS 32:300.6; 32:300.7
   Prohibition on youth cell phone use while driving;
- Definition of covered wireless communication devices;
- LRB 32:300.5C (1) (0); 32:300.6 C (1) (0); 32:300.7 E (1) (0) (4); 8/42 Minimum fine of at least \$25 for an offense;
- LR8 32:300.6 B (1)-(4) and 32:300.7 C (1)-(4) Exemptions from youth cell phone use ban.
- The State has conformed its distracted driving data to the most recent Model Minimum Uniform Crash Criteria (MMUCC) and will provide supporting data (i.e., NHTSA-developed MMUCC Mapping spreadsheet) within 30 days after notification of award.

## ■ PART 7: MOTORCYCLIST SAFETY GRANTS (23 CFR 1300.25)

[Check the box above only if applying for this grant.]

neck at least 2 bo	oxes below and fill in all blanks under those checked boxes only.]	
□ Motorcycle r	riding training course:	
	ne and organization of the head of the designated State authority over clist safety issues is	er ·
approved	d of the designated State authority over motorcyclist safety issues he d and the State has adopted one of the following introductory rider at least one of the following boxes below and fill in any blanks.]	
□ TEAN	rcycle Safety Foundation Basic Rider Course; M OREGON Basic Rider Training; STAR Basic I;	
□ Other	omia Motorcyclist Safety Program Motorcyclist Training Course; curriculum that meets NHTSA's Model National Standards for Entycle Rider Training and that has been approved by NHTSA.	ry-Level
State wh of the gr	SP at (location), a list of counties or political subdivisionere motorcycle rider training courses will be conducted during the rant AND number of registered motorcycles in each such county or sion according to official State motor vehicle records.	fiscal year
■ Motorcyclist	awareness program:	
	ne and organization of the head of the designated State authority over clist safety issues is Lisa Freeman, Governor's Representative/Executive Director, LHS	
	te's motorcyclist awareness program was developed by or in coordi designated State authority having jurisdiction over motorcyclist sat	
performa motorcy subdivis	ISP at pg 18-20; pg 29-30; pg 66-68; 405f Attachment 1 - pg 2-5 ance measures and corresponding performance targets developed for the awareness that identify, using State crash data, the counties or posions within the State with the highest number of motorcycle crashes ag a motorcycle and another motor vehicle.	olitical
the coun	SP at pg 66-68; 405 f Attachment 1 - pg 1-7 ntermeasure strategies and planned activities demonstrating that the ent data-driven programs in a majority of counties or political subdi	

where the incidence of crashes involving a motorcycle and another motor vehicle is highest, and a list that identifies, using State crash data, the counties or political subdivisions within the State ranked in order of the highest to lowest number of crashes involving a motorcycle and another motor vehicle per county or political subdivision.

## □ Reduction of fatalities and crashes involving motorcycles:

	Data showing the total number of motor vehicle crashes involving motor provided in the HSP at	_ (location)
•	Description of the State's methods for collecting and analyzing data is pr HSP at	ovided in the

- In the HSP at pg 18-20; pg 29-30; pg 66-68; 405f Attachment 1 pg 7-8 (location) performance measures and corresponding performance targets developed to reduce impaired motorcycle operation.
- In the HSP at pg 66-88; 405f Attachment 1 pg 7-13 (location), countermeasure strategies and planned activities demonstrating that the State will implement data-driven programs designed to reach motorcyclists and motorists in those jurisdictions where the incidence of motorcycle crashes involving an impaired operator is highest (i.e., the majority of counties or political subdivisions in the State with the highest numbers of motorcycle crashes involving an impaired operator) based upon State data.

## ■ Reduction of fatalities and accidents involving impaired motorcyclists:

- Data showing the total number of reported crashes involving alcohol-impaired and drug-impaired motorcycle operators is provided in the HSP at 4098 Attachment 1 - 50 15 (location).
- Description of the State's methods for collecting and analyzing data is provided in the HSP at pg 3-17 (location).

## □ Use of fees collected from motorcyclists for motorcycle programs:

[Check one box only below and fill in all blanks under the checked box only.]

Applying as a Law State –

- The State law or regulation requires all fees collected by the State from motorcyclists for the purpose of funding motorcycle training and safety programs are to be used for motorcycle training and safety programs. AND
- The State's law appropriating funds for FY \_\_\_\_\_ demonstrates that all fees collected by the State from motorcyclists for the purpose of funding motorcycle training and safety programs are spent on motorcycle training and safety programs.

Legal citation(s):

## Applying as a Data State –

 Data and/or documentation from official State records from the previous fiscal year showing that all fees collected by the State from motorcyclists for the purpose of funding motorcycle training and safety programs were used for motorcycle training and safety programs is provided in the HSP at (location).

# □ PART 8: STATE GRADUATED DRIVER LICENSING INCENTIVE GRANTS (23 CFR 1300.26)

[Check the box above only if applying for this grant.]

[Fill in all applicable blanks below.]

The State's graduated driver's licensing statute, requiring both a learner's permit stage and intermediate stage prior to receiving an unrestricted driver's license, was last amended on (date), is in effect, and will be enforced during the fiscal year of the grant.

## Learner's Permit Stage -

## Legal citations:

•	Applies prior to receipt of any other permit,
	license, or endorsement by the State if applicant is
	younger than 18 years of age and has not been issued an
	intermediate license or unrestricted driver's license by
	any State;
•	Applicant must pass vision test and knowledge
	assessment;
•	In effect for at least 6 months;
•	In effect until driver is at least 16 years of age;
•	Must be accompanied and supervised at all times;
•	Requires completion of State-certified driver
	education or training course or at least 50 hours of
	behind-the-wheel training, with at least 10 of those hours
	at night;
•	Prohibits use of personal wireless
	communications device;
•	Extension of learner's permit stage if convicted of
	a driving-related offense;
•	Exemptions from learner's permit stage.

## Intermediate Stage -

## Legal citations:

•	Commences after applicant younger than 18 years
	of age successfully completes the learner's permit stage,
	but prior to receipt of any other permit, license, or
	endorsement by the State;
•	Applicant must pass behind-the-wheel driving
	skills assessment:

•	In effect for at least 6 months;
•	In effect until driver is at least 17 years of age;
•	Must be accompanied and supervised between hours of 10:00 p.m. and 5:00 a.m. during first 6 months
	of stage, except when operating a motor vehicle for the purposes of work, school, religious activities, or
	emergencies;
•	No more than 1 nonfamilial passenger younger than 21 years of age allowed;
•	Prohibits use of personal wireless
	communications device;
•	Extension of intermediate stage if convicted of a
	driving-related offense;
•	_ Exemptions from intermediate stage.

## ■ PART 9: NONMOTORIZED SAFETY GRANTS (23 CFR 1300.27)

[Check the box above only applying for this grant AND only if NHTSA has identified the State as eligible because the State annual combined pedestrian and bicyclist fatalities exceed 15 percent of the State's total annual crash fatalities based on the most recent calendar year final FARS data.]

The State affirms that it will use the funds awarded under 23 U.S.C. 405(h) only for the implementation of programs as provided in 23 CFR 1300.27(d).

## □ PART 10: RACIAL PROFILING DATA COLLECTION GRANTS (23 CFR 1300.28)

[Check the box above only if applying for this grant.]

[Check one box only below and fill in all blanks under the checked box only.]

□ In the HSP at

(location),

the State will undertake countermeasure strategies and planned activities during the fiscal year of the grant to maintain and allow public inspection of statistical information on the race and ethnicity of the driver for each motor vehicle stop made by a law enforcement officer on all public roads except those classified as local or minor rural roads. (A State may not receive a racial profiling data collection grant by checking this box for more than 2 fiscal years.)

In my capacity as the Governor's Representative for Highway Safety, I hereby provide the following certifications and assurances –

- I have reviewed the above information in support of the State's application for 23 U.S.C.
   405 and Section 1906 grants, and based on my review, the information is accurate and complete to the best of my personal knowledge.
- As condition of each grant awarded, the State will use these grant funds in accordance with the specific statutory and regulatory requirements of that grant, and will comply with all applicable laws, regulations, and financial and programmatic requirements for Federal grants.
- I understand and accept that incorrect, incomplete, or untimely information submitted in support of the State's application may result in the denial of a grant award.

I understand that my statements in support of the State's application for Federal grant funds are statements upon which the Federal Government will rely in determining qualification for grant funds, and that knowing misstatements may be subject to civil or criminal penalties under 18 U.S.C. 1001. I sign these Certifications and Assurances based on personal knowledge, and after appropriate inquiry.

Signature Governor's Representative for Highway Safety

07/31/2020 Date

## Lisa Freeman

Printed name of Governor's Representative for Highway Safety

# 6.2 Appendix C to Part 1300 – Assurances for Teen Traffic Safety Program (23 CFR 1300.11(e))

State: Louisiana Fiscal Year: 2021

The State has elected to implement a Teen Traffic Safety Program-a statewide program to improve traffic safety for teen drivers-in accordance with 23 U.S.C. 402(m).

In my capacity as the Governor's Representative for Highway Safety, I have verified that:

The Teen Traffic Safety Program is a separately described Program Area in the Highway Safety Plan, including a specific description of the strategies and projects, and appears in HSP page number(s) <u>82-87</u> as required under 23 U.S.C. 402(m), the statewide efforts described in the pages identified above include peer-to-peer education and prevention strategies the State will use in schools and communities that are designed to:

- Increase seat belt use;
- Reduce speeding;
- Reduce impaired and distracted driving;
- Reduce underage drinking; and
- Reduce other behaviors by teen drivers that lead to injuries and fatalities.



anging Eller to the ing Lives