Use of NASS CDS Data in Oblique Pole Side Impact Rulemaking SAE 2010

Thomas Kang Office of Regulatory Analysis and Evaluation National Center for Statistics and Analysis National Highway Traffic Safety Administration Department of Transportation





Type of NASS Data

- NASS National Automotive Sampling System
- Crashworthiness Data System (CDS):
 - ▲ Has detailed data on a representative, random sample of 4,000 – 5,000 tow-away crashes annually. Includes some with no injury, minor, serious and fatal injuries.
 - Trained crash investigators obtain data from crash site, vehicles involved, police report, and hospital records.



Use of NASS CDS Data

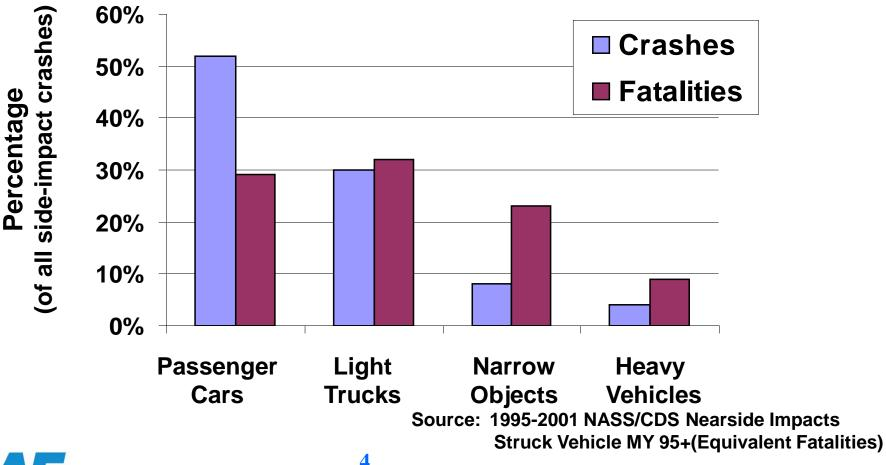
NASS CDS data related to occupant in Side Impacts

- What we have in CDS:
 - Collision partner vehicle or fixed objects including pole or tree
 - Injured body location

 - ▲ Degree of injury
 - ▲ Injured occupant size
 - ▲ Delta-V in side impacts



Distribution of Side-impact Crashes by Collision Partner





This is a work of the U.S. Government and is not subject to copyright in the United States; it may be used or

reprinted without permission

2000 – 2004 Annualized NASS CDS Data* Used by Injured Body Region


Body	Vehicle-to-Pole/tree		Vehicle-to-vehicle		Total, %
Region	Injury**	Fatal	Injury**	Fatal	
Head	266	298	903	651	25.8%
Chest	419	46	2,809	733	48.9%
Abdomen	0	0	128	146	3.3%
Pelvis	0	0	288	67	4.3%
Others	315	28	763	342	17.7%
Total	1,000	372	4,891	1,939	100.0%

•*delta-V of 12 -25 mph,

•**AIS 3 -5 serious injuries.









Why do we need a pole test?

- NASS CDS data show that head injuries are serious safety problem

 - With the pole test, vehicles would need to be equipped with a countermeasure to protect the head

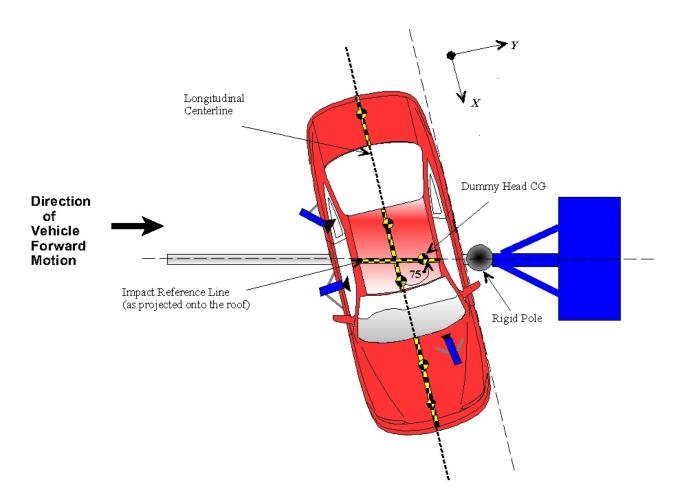


FMVSS No. 214 Oblique Pole Dynamic Crash Test





Oblique Pole Test





Side impact test injury requirements

Injury criteria

Body region	5 th female test dummy (SID-IIs)	50 th male test dummy (ES-2re)
Head	1,000 HIC	1,000 HIC
Chest	82 g lower spine acceleration	44 mm deflection
Abdomen	N/A	2.5 kN
Pelvis	5.5 kN	6.0 kN



10 This is a work of the U.S. Government and is not subject to copyright in the United States; it may be used or

reprinted without permission

How do manufacturers meet the pole test requirements?

- Head requirement
 - ▲ Installed head air bags
- Chest

 - ▲ Install thorax air bags
- Abdomen
 - Strengthen vehicle side structure or/and
 - ▲ Install thorax air bags
- Pelvis
 - Strengthen vehicle side structure



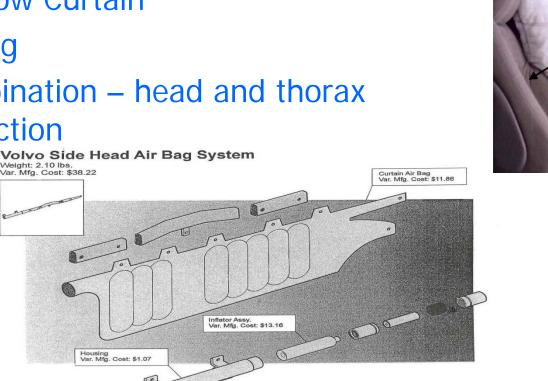
Air Bags Designed for Side Impacts

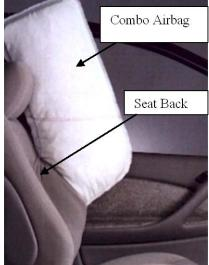
There are three types for head protection

Window Curtain

8 01

- ▲ Tubing
- Combination head and thorax protection







Air Bags Designed for Side Impacts (continued)

There are two types for thorax protection

- ∧ Thorax air bag







Pole test results with and without side air bag

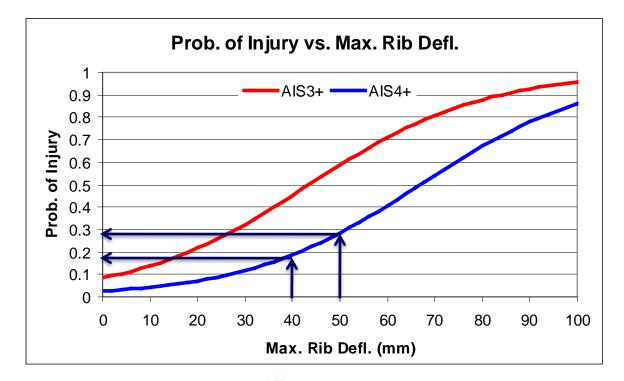
Test results

Body region	5 th female test dummy		50 th male test dummy	
Side air bag	W/o	With	W/o	With
Head	11,534 HIC	508 HIC	14,292 HIC	504 HIC
Chest	114 g	63 g	41 mm	38 mm
Abdomen	N/A	N/A	3.7 kN	1.3 kN
Pelvis	7.8 kN	6.9 kN	2.5 kN	2.3 kN



Effectiveness of Side Air Bag

- Based on risk of injury
- For example, probability of AIS 3+ and AIS 4+ injury as function of maximum rib deflection of the 50th male test dummy





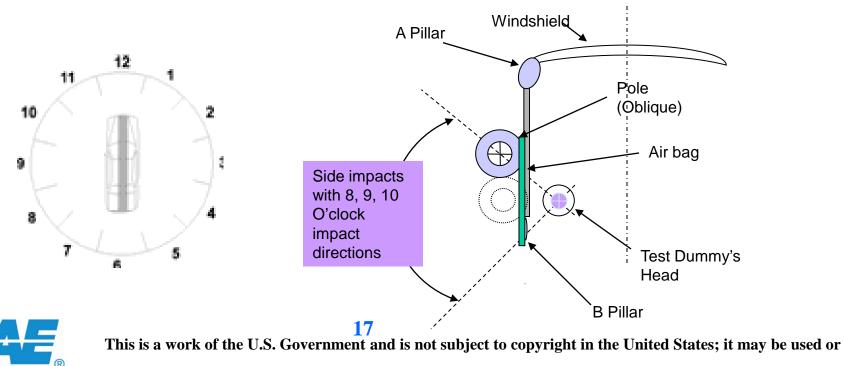
Characteristics of side air bag system meeting oblique pole test requirements

- Not necessarily effective in rollovers
 - ▲ No rollover sensors
- Relatively narrow range of operation
 - ▲ Lower range of 12 mph and Upper range of 25 mph
 - Based on side crash test results performed at different impact speeds
- Assumed side air bags are not wide enough to
 - ▲ Prevent complete ejections, and
 - ▲ Protect children from partial or complete ejections



Characteristics of side air bag system meeting oblique pole test requirements (continued)

- Effective for side impacts with 2, 3, 4 O'clock and 8, 9, 10 O'clock impact directions



reprinted without permission

Estimated benefits with side air bags

- Based on characteristics of side air bags, some side crashes were excluded from NASS data, such as:

 - ▲ Delta-V's lower than 12 mph and higher than 25 mph

 - ∧ Occupants in rear seat
- Side air bag effectiveness:
- Estimated benefits:
 - ▲ Apply the effectiveness to the target population
 - ▲ Estimated 311 lives and 361 serious injuries would be prevented when all light vehicles meet the test requirements



Summary of How We used NASS CDS for Side Impact Rule Making

